SCIENTIFIC **Reports**

Received: 17 March 2015 Accepted: 30 June 2015 Published: 24 July 2015

OPEN Large-mode-area single-modeoutput Neodymium-doped silicate glass all-solid photonic crystal fiber

Wentao Li^{1,2}, Danping Chen¹, Zhou Qinling¹ & Lili Hu¹

We have demonstrated a 45 μ m core diameter Neodymium-doped all-solid silicate glass photonic crystal fiber laser with a single mode laser output. The structure parameters and modes information of the fiber are both demonstrated by theoretical calculations using Finite Difference Time Domain (FDTD) method and experimental measurements. Maximum o.8W output power limited by launched pump power has been generated in 1064 nm with laser beam quality factor M² 1.18.

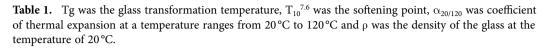
In the high power fiber laser, the large-mode-area (LMA) single mode optical fibers have attracted much attention regarding applications¹⁻⁵. In principle, LMA single-mode optical fibers can be achieved by using the conventional LMA step-index fiber. However LMA fibers require an extremely small numerical aperture to obtain single mode (SM) beam. The conventional LMA step-index fibers are difficult to fabricate with SM core diameters larger than $15\mu m$ in a $1\mu m$ wavelength region due to the difficulties in controlling of the refractive indices of core and cladding⁶. Since early 1996⁷, the PCFs have generated broad interest due to their unique guidance properties and applications in large mode-area structures fiber. The effective refractive index of the PCF cladding can be adjusted very precisely by controlling the air-hole diameters and the center-to-center distance between the two nearest air holes. It's useful for designing and fabricating such fibers with extremely large core diameter values. To date, the majority of LMA-PCFs are made of silica glass with air photonic crystal cladding because of their good thermal stability and mechanical properties⁸⁻¹⁰. Soft glasses, otherwise called as multicomponent glasses, can be classified into three categories, namely, oxides, fluorides, and chalcogenides. Contrary to silica glass, soft glasses have several advantages, which are presented as follows: First, they have a wide adjustable range of refractive index, lower melting and processing temperatures (usually below 1000 °C); second, the rare earth solubility is higher than that of silica, enabling higher and more homogeneous rare-earth doping concentration¹¹⁻¹³. Thus a shorter fiber length can be used for laser generation, which compensates the higher loss caused by the multicomponent glass compared to silica glass. Besides, compared to air hole-based PCFs, all-solid PCFs are the possibility of gluing or splicing with standard optical fibers easily. Moreover, the control of the fiber parameters during the drawing process is much simpler and the development of parameters similar to the designed ones is straightforward. Recently, there are some studies about all solid large mode area single mode phosphate glass fiber^{14,15}, but it seems that it was difficulty to get the single mode when the fiber core diameter exceed $40 \mu m$. As we know, it's the first time realize a 45µm core diameter single mode laser output in the all-solid Neodymium-doped (Nd-doped) silicate glass photonic crystal fiber.

In this paper, we designed and fabricated Nd-doped silicate glass all-solid photonic crystal with a single mode fiber laser output at the core diameter up to $45 \mu m$.

The two kinds of un-doped silicate glass G1 and G2 of fiber cladding were bought from CDGM Glass CO., Ltd and the core Nd-doped silicate glass N0312 was made by the factory of our laboratory using melting method. Ideally, refractive index of the active core glass in a large mode area mode PCF should be equal to that of the background glass¹⁶. The N0312 glass was made up of SiO2, B2O3, BaO, Na2O and K2O. The proportion of the composition of BaO, Na2O and K2O were slightly adjusted to make the

¹Shanghai Institute of Optics and Fine Mechanics, Chinese Academy of Science, Shanghai 201800, China. ²University of Chinese Academy of Sciences, Beijing, China. Correspondence and requests for materials should be addressed to D.C. (email: dpchen2008@aliyun.com)

Glass	Tg(°C)	T ₁₀ ^{7.6} (°C)	$lpha_{20/120}$ (10 ⁻⁷ /K)	ρ(g/cm ³)
G1	560		83	2.52
G2	564	736	82	2.52
N0312	590	660	80	2.51



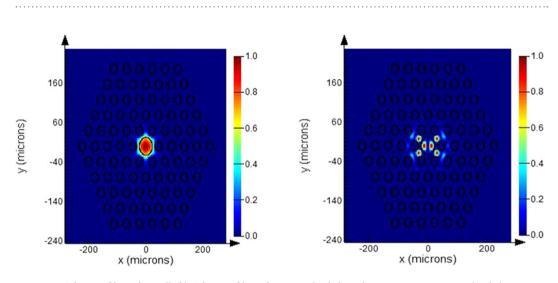


Figure 1. The profiles of FM (left); The profiles of HOM which has the maximum OF_{HOM} (right).

refractive index of N0312 equal to background glass G2 as far as possible. The rare-earth doped glass N0312 with active dopant level of 1.2 wt. %. The refractive indexes of the two kinds cladding glasses G1 and G2 were 1.50672 and 1.51230 in 1064 nm, respectively. The refractive index of the N0312 was 1.51223 in1060 nm. All refractive indices were measured using the traditional V prism method with accuracy of 5×10^{-5} . The difference of refractive index between the background material G2 and core material is about 0.0001 at 1064 nm, which was very suitable for large mode area photonic crystal fiber. The measured appropriate drawing temperatures of G1 and G2 are 810–840 °C and 820–850 °C, respectively. And the drawing temperature of N0312 was 830–860 °C. Some other physical parameters of G1, G2 and N0312 were provided in Table 1.

In order to qualify the quality of the beam emitted by an inherently slightly multimode fiber, we used the overlap factors (OF)^{17,18} of the guided modes in the theoretical calculation. The OF of the guided modes were computed using the following formula:

$$OF = \frac{\iint_{A_d} |E|^2 dS}{\iint_{A_p} |E|^2 dS}$$
(1)

 A_d and A_p represent the areas of gain region and the pump core respectively, E is the electric field distribution of the guided mode with $|E|^2$ as its intensity¹⁷. The difference value between the overlap factor of the fundamental mode (FM) and the most confined high-order mode (HOM) was defined as Δ OF. According to previous report that a Δ OF value larger than 30% can ensure the preferential amplification and emission of the sole fundamental mode¹⁷. According to this theory, our fiber was theoretically investigated using Finite Difference Time Domain (FDTD) method (Mode solution V6.5 of Lumerical Corp). The diameter of the low-index G1 glass rods in the fiber cladding was d and Λ was the distance between adjacent low-index G1 glass rods. For the accuracy of the Δ OF calculation method to achieve robust single mode transmission, we calculated the OF of the FM and the first two hundred HOMs in the fiber. We got the FM and the HOM mode which has the maximum OF in the two hundred HOMs.

In Fig. 1, the two pictures were FM profile (left) and the HOM profile (right) which has the maximum OF_{HOM} in the first two hundred HOMs. Calculation results show that the fiber has single mode laser output in 1064 nm when the parameter $d/\Lambda = 0.54$, $\Lambda = 45 \,\mu$ m and diameter of the fiber core was $45 \,\mu$ m. The


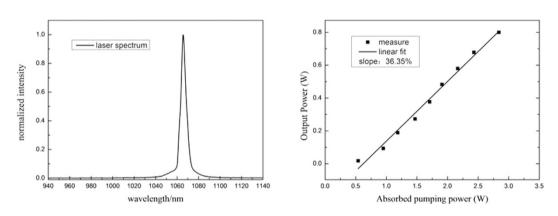
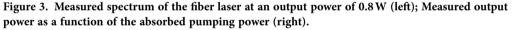


Figure 2. Cross section of the end face of fiber made from silicate glass under different magnification.





 OF_{FM} was 58.774% and the maximum OF_{HOM} was 27.629%, $\Delta OF = 31.145\% > 30\%$, which can ensure the preferential amplification and emission of the sole fundamental mode at 1064 nm.

The fiber was fabricated using the modified stack and draw technique. First, the background material G2 glass was made into a glass tube using a mechanical processing method. According to values of theoretical calculation about $d/\Lambda = 0.54$, the inner and outer diameters of the tube are 12.42 mm and 23 mm, respectively. G1 glass rod, with a diameter of 12.42 mm, was precisely inserted into the tube to generate a composite rod. Then, the composite rod was drawn into 1 mm-diameter thin composite rods using a fiber-drawing machine. Second, the thin rods were arranged in an inner hexagonal mould to obtain a preform that is in accordance with the structure from the calculations. One rod from the core was replaced by a 1 mm Nd-doped glass rod made from N0312 silicate glass and the peripheral three rings of thin composite rods were replaced by 1 mm pure G2 glass sticks to obtain the final fiber preform. Last, the preform was drawn into the fibers. Considering the stress at the glass surface, the final cross section of the fiber is quasi circular.

Figure 2 shows the optical micrograph of the cleaved end face of a cross section of the fiber under different magnifications. The fiber cladding is composed of a periodic arrangement of low-index rods from G1 glass appear dark in a high-index background from high index G2 glass. The number of cladding rings is 5 with diameter d of the low-index rods was $24.3 \mu m$. Corresponding to the $45 \mu m$ diameter of fiber core, the external diameter of the fiber was about $777 \mu m$.

A 97 cm length fiber was used straightened in optical experiment to avoid the blend loss. A plane-parallel Fabry–Perot resonator was constructed to test the laser efficiency of the fiber pumped by a diode laser at a wavelength of 793 nm. The pumped laser beam from a coupled transmission fiber was collimated by an aspherical lens with a NA of 0.25 and a focus length of 11 mm. After that, the beam was focused into the fiber by another aspherical lens with a NA of 0.3 and a focus length of 6.16 mm. A dichroic mirror (Transmission 99% @793 nm, Reflectivity 99% @1064 nm) was butt-coupled to the fiber.

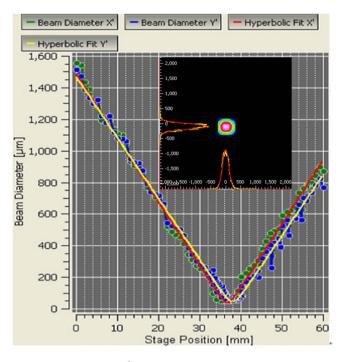


Figure 4. Measured M^2 factor at an output power of 0.8 W; Inset shows mode field distribution of the fiber.

A dichroic mirror (Reflectivity 50% @1064 nm) worked as another cavity mirror. A long wave filter with a transmission less than 0.5% at 793 nm was inserted before a spectrum meter or a power meter to make sure that only the emission light was detected. The pumping power has absorption coefficient about 10 dB/m, which measured by cut-back method. And the N0312 Nd-doped glass has 1 cm^{-1} intrinsic loss at the wavelength of 1064 nm. The fiber fluorescence spectrum was measured by a spectrum meter (Blue-Wave Miniature Spectrometers, StellarNet Inc.). The near field mode distribution across fiber facet was tested by a beam profiler (Thorlabs BP109-IR2).

Because of the single cladding structure (low coupling efficiency) and low pump power, only Maximum 0.8 W output laser in 1064 nm was achieved. The measured output laser spectrum and the output power as a function of the absorbed pumping power were shown in Fig. 3. The center wavelength of the fiber laser locates at 1064 nm and the full width at half maximum (FWHM) was 5 nm.

The near field intensity distribution of the mode displays two different profiles in the X and Y directions, corresponding to beam quality factors $M_x^2 = 1.1$ and $M_y^2 = 1.27$ respectively. The beam quality factor M^2 was 1.18. The Fig. 4 was the M^2 factor measured at output power of 0.8 W.

In conclusion, we demonstrate a large mode area Nd-doped silicate glass all-solid PCF with $45 \,\mu m$ core diameter. The PCF was theoretical designed by FDTD method and achieved 0.8 W single mode laser output in 1064 nm with laser beam quality factor M² 1.18.

References

- 1. Chen, Y. et al. Analysis of a novel dual-mode large-mode-area micro-structured fiber. Acta Phys Sin-Ch Ed 63 (2014) doi: 10.7498/Aps.63.014701.
- Chen, M. Y., Gong, T. Y., Gao, Y. F. & Zhou, J. Design of single-mode large-mode area bandgap fibre with microstructured-core. Optics Communications 330, 117–121 (2014).
- Barh, A., Ghosh, S., Varshney, R. K. & Pal, B. P. Ultra-large mode area microstructured core chalcogenide fiber design for mid-IR beam delivery. *Optics Communications* 311, 129–133 (2014).
- 4. Dahiya, V., Saini, T. S., Kumar, A., Rastogi, V. & Sinha, R. K. Large-core single-mode trench assisted leaky channel waveguide for high-power applications. *Photonic Fiber And Crystal Devices: Advances In Materials And Innovations In Device Applications Vii* 8847 (2013) doi: 10.1117/12.2023466.
- Cheng, G., D'Amico, C., Liu, X. & Stoian, R. Large mode area waveguides with polarization functions by volume ultrafast laser photoinscription of fused silica. Optics Letters 38, 1924–1926 (2013).
- 6. Tunnermann, A. et al. The renaissance and bright future of fibre lasers. J Phys B-at Mol Opt. 38, S681-S693 (2005).
- Knight, J. C., Birks, T. A., Russell, P. S. & Atkin, D. M. All-silica single-mode optical fiber with photonic crystal cladding. *Optics Letters* 21, 1547–1549 (1996).
- 8. Wang, Y. *et al.* Hollow-core photonic crystal fibre for high power laser beam delivery. *High Power Laser Science and Engineering* **1**, 17–28 (2013).
- 9. Napierala, M. *et al.* Large-mode-area photonic crystal fiber with double lattice constant structure and low bending loss. *Opt. Express* **19**, 22628–22636 (2011).
- Li, W. T. *et al.* Watt-level Yb-doped silica glass fiber laser with a core made by sol-gel method. *Chin Opt Lett* 11, 091601 (2013).
 Wang, X., Hu, L. L., Li, K. F., Tian, Y. & Fan, S. J. Spectroscopic properties of thulium ions in bismuth silicate glass. *Chin Opt Lett* 10, 101601–101601 (2012).

- 12. Jiang, X. et al. Single-mode hollow-core photonic crystal fiber made from soft glass. Opt. Express 19, 15438-15444 (2011).
- 13. Hu, L. et al. Large aperture N31 neodymium phosphate laser glass for use in a high power laser facility. High Power Laser Science and Engineering 2, e1 (2014).
- 14. Wang, L. F. et al. Yb/Er co-doped phosphate all-solid single-mode photonic crystal fiber. Sci Rep-Uk 4, 6139 (2014).
- 15. Wang, L. F. et al. Phosphate single mode large mode area all-solid photonic crystal fiber with multi-watt output power. Applied Physics Letters 104, 131111 (2014).
- 16. Jansen, F. et al. The influence of index-depressions in core-pumped Yb-doped large pitch fibers. Opt. Express 18, 26834–26842 (2010).
- 17. Dauliat, R. *et al.* Inner cladding microstructuration based on symmetry reduction for improvement of singlemode robustness in VLMA fiber. *Opt. Express* **21**, 18927–18936 (2013).
- Jauregui, C., Eidam, T., Limpert, J. & Tunnermann, A. The impact of modal interference on the beam quality of high-power fiber amplifiers. Opt. Express 19, 3258–3271 (2011).

Acknowledgments

This research was supported by the Chinese National Natural Science Foundation (No. 51272262).

Author Contributions

W.L. designed and performed experiments, analyzed data, created the figures and wrote the manuscript; D.C and Q.Z. gave the advices how to design and do experimental work in the laboratory;and the co-authors D.C., Q.Z. and L.H. reviewed the manuscript.

Additional Information

Competing financial interests: The authors declare no competing financial interests.

How to cite this article: Li, W. et al. Large-mode-area single-mode-output Neodymium-doped silicate glass all-solid photonic crystal fiber. *Sci. Rep.* 5, 12547; doi: 10.1038/srep12547 (2015).

This work is licensed under a Creative Commons Attribution 4.0 International License. The images or other third party material in this article are included in the article's Creative Commons license, unless indicated otherwise in the credit line; if the material is not included under the Creative Commons license, users will need to obtain permission from the license holder to reproduce the material. To view a copy of this license, visit http://creativecommons.org/licenses/by/4.0/