Sleep's role in the development and resolution of adolescent depression

Michael Gradisar^{1,2}^{\vee}, Michal Kahn^{3,4}, Gorica Micic³, Michelle Short³, Chelsea Reynolds³, Faith Orchard⁵, Serena Bauducco^{3,6}, Kate Bartel³ and Cele Richardson⁷

Abstract | Two adolescent mental health fields — sleep and depression — have advanced largely in parallel until about four years ago. Although sleep problems have been thought to be a symptom of adolescent depression, emerging evidence suggests that sleep difficulties arise before depression does. In this Review, we describe how the combination of adolescent sleep biology and psychology uniquely predispose adolescents to develop depression. We describe multiple pathways and contributors, including a delayed circadian rhythm, restricted sleep duration and greater opportunity for repetitive negative thinking while waiting for sleep. We match each contributor with evidence-based sleep interventions, including bright light therapy, exogenous melatonin and cognitive-behaviour therapy techniques. Such treatments improve sleep and alleviate depression symptoms, highlighting the utility of sleep treatment for comorbid disorders experienced by adolescents.

Adolescents (from pubertal onset to 21 years of age) are the most chronically sleep-restricted subpopulation across human development¹. Data from across the world suggest that adolescents sleep too late and too little². Such meta-analytical and descriptive data show similar patterns of adolescent sleep in Western and Eastern societies³⁻⁵. Sleep onset for adolescents becomes later as they age (both on weekdays and weekends)³⁻⁵, a phenomenon not observed during any other decade in life1. A lack of morning commitments allows adolescents to potentially obtain optimal sleep duration (9.0-9.3 hours)⁶ on weekends. However, they are not afforded the same sleep opportunity on weekdays owing to the need to rise earlier than their natural wake time to attend school7. This restricted sleep opportunity is especially pronounced in countries that implement an early school start (for example, 7:30 am in the USA)7. Increases in sleep duration on school nights occurs when school start times are delayed⁸. Indeed, the quarantine associated with the COVID-19 pandemic eliminated the need for morning travel and therefore provided an extended sleep opportunity for adolescents, who showed increased sleep duration accordingly⁹⁻¹¹. However, the return to in-person learning is accompanied by a return to restricted sleep for adolescents¹¹. Although the American Academy of Pediatrics and the US Centers for Disease Control and Prevention have recommended delaying school start times to match adolescents' natural tendency for delayed sleep timing, such policy changes have been largely unsuccessful - and are therefore not the solution¹².

The rapid cascade of events that uniquely affect adolescent sleep begin around the beginning of high school and puberty¹³. This coincides with a period of increased risk for the onset of low mood and depression in adolescents¹⁴. Approximately 2.6% of adolescents experience a depressive disorder at any given time¹⁵, with the cumulative frequency of depression rising to 20% by the end of adolescence¹⁶. Female adolescents are twice as likely as male adolescents to experience depression^{16,17}. Other risk factors include having a parent that has experienced depression^{18,19}, exposure to stressful life events^{20,21} and experiencing bullying²². Experiencing depression in youth can have long-term negative impacts, including an increased risk of further episodes of depression as an adult^{23,24}, and developing other mental health disorders25-27. Adolescence-onset depression has also been associated with educational underachievement, low income levels and unemployment²⁸⁻³⁰, and is a risk factor for suicidal behaviour³¹.

Depression is characterized by a diverse range of symptoms. From the nine symptom domains identified by the *Diagnostic and Statistical Manual of Mental Disorders* edition 5 (DSM-5; REF.³²), more than 1,000 symptom combinations can be computed that meet the diagnostic criteria³³. Little is known as to whether different combinations of symptoms at presentation are sufficient to form distinct subgroups³⁴. One study suggests that there might be subtypes of depression that are primarily characterized by severity, with less severe groups (for example, fewer symptoms and lower risk) still presenting with high levels of somatic symptoms, such as sleep disturbance³⁵. Among depressed adolescents, sleep problems (92%)

¹WINK Sleep Pty Ltd, Adelaide, Australia. ²Sleep Cycle AB, Gothenburg,

Sweden. ³School of Psychology, Flinders University, Adelaide, Australia.

⁴School of Psychological Sciences, Tel Aviv University, Tel Aviv, Israel.

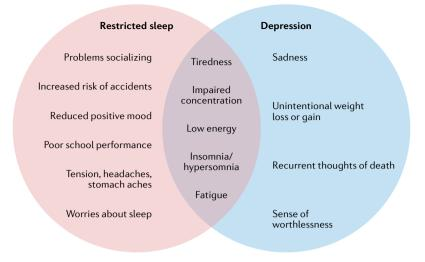
⁵School of Psychology, University of East Sussex,

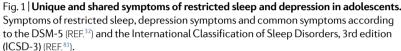
Brighton, United Kingdom. ⁶School of Law, Psychology and Social Work, Örebro University, Örebro, Sweden.

⁷School of Psychological Science, University of Western Australia, Perth. Australia.

[™]e-mail: grad0011.mg@ gmail.com

https://doi.org/10.1038/ s44159-022-00074-8





are more frequently reported than low mood (84%)³⁶. Indeed, there is overlap between symptoms of depression and those resulting from poor adolescent sleep (FIG. 1). However, rather than follow the notion that sleep problems are a symptom of depression, the scientific evidence suggests the reverse, especially during adolescence³⁷.

In this Review, we consider how adolescent sleep problems might contribute to the emergence of depression during this developmental stage. First, we describe the two main bioregulatory processes that drive sleep delay for adolescents: reduced sleep homeostatic pressure and delayed circadian timing. Next, we discuss how the consequences of these biological sleep characteristics delayed sleep patterns, restricted sleep on school nights, and a long time taken to fall asleep at night - have biological and psychological implications for depression. Finally, we describe three evidence-based solutions that target the main contributing factors to adolescent sleep problems: bright light therapy, exogenous melatonin and cognitive-behaviour therapy. Although both insomnia and circadian rhythm disorders are present during adolescence³⁸, the scientific literature and clinical trials are weighted towards circadian rhythm disorders. Thus, we focus on delayed sleep-wake phase disorder here.

Two-thirds of depressed adolescents have at least one comorbid disorder³⁹. After sleep disorders, anxiety is the most common comorbid mental health problem in adolescents with depression^{36,40}. Around 75% of adolescents with depression experience symptoms of anxiety⁴¹ and up to a quarter of depressed adolescents also meet diagnostic criteria for generalized anxiety disorder^{36,42}. Although we focus on depression in this Review, we briefly summarize the interplay between sleep, depression and anxiety in BOX 1.

The biology of adolescent sleep

The timing of when humans sleep is primarily governed by two distinct, yet inter-related, biological processes. Together, these form the 'two-process model of sleep'⁴³. Here, we describe these biological sleep processes, how they change over adolescent development, and how a late sleep onset may ensue.

Development of sleep homeostatic pressure. Human physiology strives for sleep-wake equilibrium. The sleep homeostatic process (also called process S43) depends on previous sleep and wake time. Sleep pressure progressively accumulates throughout wakefulness, and dissipates during sleep. Although the neuroanatomical locus of homeostatic regulation is not yet known, several biochemical factors, such as adenosine, have been shown to be involved⁴⁴. The most prominent marker for the sleep homeostatic process is sleep electroencephalogram (EEG) slow-wave activity, which is defined as activity within the EEG frequency range of 0.75-4.5 Hz during non-rapid eve movement sleep. Slow-wave activity demonstrates dose-dependent increases in response to prolonged wakefulness⁴⁵. That is, the greater the amount of time spent awake, the greater the slow-wave activity during sleep, indicating a homeostatic balance between wake and sleep.

The sleep homeostatic process evolves throughout the first two decades of life. Newborn infants have low tolerance for extended wakefulness. The development of an intrinsic bioregulatory process during infancy and young childhood enables multiple sleep periods throughout the 24-hour day to converge into a single, monophasic nocturnal sleep episode⁴⁶. During adolescence, a further 'developmental leap' occurs. Slow-wave activity declines by approximately 40%, with the greatest reductions occurring at approximately 12.5 and 13.5 years of age for girls and boys, respectively^{47,48}. This decline in slow-wave activity is associated with synaptic pruning. Some researchers suggest that diminished synaptic activity during wakefulness underlies the diminished need for sleep recuperation during adolescence. Thus, the lower slow-wave activity during adolescent (compared to childhood) sleep reflects a reduced need to recover from extended wakefulness^{49,50}.

Furthermore, the accumulation of sleep pressure during wakefulness undergoes marked developmental changes during adolescence. In a seminal study⁵¹, post-pubertal adolescents showed reduced sleep pressure during sleep deprivation compared to pre-pubertal adolescents. This finding suggests that maturation during adolescence allows individuals to remain awake longer. Sleep propensity (the ability to transition from wakefulness to sleep) is lower in mature versus prepubertal adolescents following 14.5 hours, 16.5 hours and 18.5 hours of sustained wakefulness⁵². Similar patterns have been found in adolescent mice, whereby mature compared to younger individuals made fewer sleep attempts during a sleep deprivation paradigm⁵³. Together, these findings index a growing physiological ability for extended wakefulness in adolescence, which might account for delayed bedtimes.

The rate at which sleep pressure builds during wakefulness decelerates in older adolescents. By contrast, the rate at which sleep pressure dissipates during sleep remains stable across adolescent development^{46,54}. This stability suggests that the need for sleep does not

substantially change throughout adolescence. Indeed, evidence from waking performance (for example, performance on a psychomotor vigilance task^{6,55}), and from self-reports of sleepiness⁶ and mood⁵⁶ assessed as a function of sleep duration, indicate an optimal sleep period of 9.0–9.3 hours per night across adolescence.

Two studies modelling the regulation of sleep homeostatic pressure during chronic sleep restriction (5 hours in bed over five or more nights) in older adolescents (15–17 years old) reveal an increase in slow-wave activity and decrease in slow wave energy (a combination of sleep intensity and duration measured via EEG) following chronic curtailed compared to adequate sleep opportunities^{5,57}. These studies suggest that — like adults⁵⁸ — adolescents do not adapt to continuous sleep loss, and sleep homeostasis remains operative during chronic sleep restriction. Thus, as adolescents mature, they are physiologically prepared to stay awake later. Yet they still require the same amount of sleep as at the onset of puberty, and do not physiologically adjust to chronic sleep loss.

Development of delayed circadian timing. The second biological process involved in regulating sleep is the 24-hour circadian rhythm (also called process $C^{43,45,59}$). This bioregulatory mechanism interacts with, but is mostly independent of, prior wake time (homeostatic process^{2,60}) in adolescents. The circadian process regulates sleep propensity during the approximately 24-hour day, with diurnal humans falling asleep at some time in the evening. Circadian rhythms can be measured biologically (for example, melatonin levels across the evening)^{61,62}, physiologically (for example, body temperature measured continuously across more than 24 hours)^{63,64} and behaviourally (for example, reaction time measured at intervals across more than 24 hours)⁶⁵.

Although there are a number of biological clocks, the primary circadian clock resides in the suprachiasmatic

Box 1 | Anxiety, depression and sleep

Poor adolescent sleep quality might be linked to the development of anxiety disorders¹⁷⁸. From a neurobiological perspective, poor adolescent sleep is associated with reduced myelination of anterior white matter tracts and fronto-limbic connectivity, both of which are required to evaluate negative emotions¹⁵⁶. In other words, when circadian shifts disrupt adolescent sleep, the brain has less opportunity to create connections in areas essential for processing emotions, and hence anxiety disorders are likely to develop¹⁵⁶. The relationship between decreased sleep and increased anxiety disorders might be bidirectional, with poor sleep influencing daytime emotion regulation and hyperarousal delaying the onset of sleep. However, the evidence suggests that poor sleep is more likely to precede the development of anxiety^{175,178} than the other way around.

Decreased ability to process emotions due to impaired sleep could also contribute to depression¹⁷⁵, especially considering shared psychological processes across anxiety, depression and sleep, such as negative cognitive biases, catastrophizing, rumination and worry^{175,179}.

Biological, psychological and social mechanisms might interact to increase the risk of developing insomnia, anxiety or depression during adolescence (see the review in REF.¹⁷⁵). The high comorbidity rate (between 10–50% in community samples¹⁷⁹) between depression and anxiety in adolescence is therefore unsurprising.

Despite the triadic interplay of anxiety, depression and sleep, poor sleep often precedes these disorders¹⁷⁵. Thus, early intervention of sleep difficulties may prevent future anxiety and/or depression¹⁷⁵, and sleep intervention should be considered as a first approach for prevention and intervention.

nucleus in the anterior hypothalamus of the brain⁶⁶. This master clock helps to regulate daily rhythms via photic input (that is, light and dark signals) from the retinas⁶⁶. The daily oscillations of brain cell processes in the suprachiasmatic nucleus are not precisely 24 hours long. Thus, for most adolescents, the circadian cycle is slightly longer than 24 hours (on average, 24.2 hours)^{67–69}. An adolescent's circadian clock must therefore be reset each day to prevent sleep timing from drifting later and conflicting with school start times. External cues such as ambient light help to stabilize an adolescent's sleep timing, and prevent a conflict between school start times and their natural wake time^{69,70}.

Adolescents undergo drastic physiological alterations in the timing of their circadian rhythms and sleep patterns^{2,71}. Relative to children, adolescent circadian rhythms are markedly delayed in their timing⁶⁰ (FIG. 2). Thus, independent of sleep homeostatic pressure, adolescents have a strong tendency to stay up later than children do, owing to a delay in their circadian timing of sleep, and subsequently might experience delayed spontaneous morning arousal^{72,73}. This circadian-driven evening arousal persists until about 20–21 years of age, and then begins to decline across young, middle and older adulthood¹.

When circadian rhythms and sleep-wake patterns become delayed, adolescents have difficulty falling asleep at an earlier, more conventional time, analogous to sleep-onset insomnia^{74,75}. Once asleep, adolescents have objectively and subjectively good-quality sleep⁷⁶. However, owing to the combination of their delayed sleep onset and forced early awakenings to meet school commitments, their sleep becomes restricted across the 5-day school week71. This accumulation of insufficient sleep leads to daytime impairments (for example, low motivation and low mood) across the week⁷⁷ and across school terms78. Although adolescents are afforded two consecutive days where no morning commitments might exist (that is, weekends), adolescents do not fully recover after two consecutive days of recovery sleep (as measured by tests of sustained attention)79. Moreover, sleeping in on weekends might exacerbate circadian delay in adolescents because they will lose the resetting benefits of morning bright light^{73,80}. Weekend sleep-ins can therefore lead to further difficulty falling asleep on Sunday night and waking on Monday morning, resetting a weekly cycle⁸⁰. When the delay in sleep timing becomes chronic and extremely late, such that it interferes with important aspects of the adolescent's life (such as attending school), the adolescent might be diagnosed with a condition known as delayed sleep-wake phase disorder⁸¹.

Adolescent sleep and depression

The biological characteristics of adolescent sleep described above lead to sleep loss and delayed circadian timing, both of which have implications for depression. Moreover, the resulting inability to fall asleep has psychological consequences that might also contribute to adolescent depression. In this section, we discuss each of these factors and their contribution to adolescent depression.

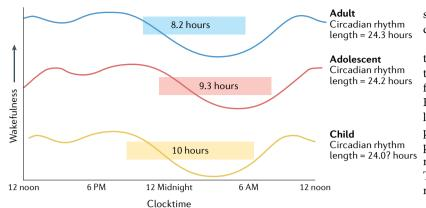


Fig. 2 | **Circadian rhythm and optimal sleep duration.** Circadian rhythm length, timing relative to clock time and optimal sleep duration (shaded boxes) for adolescents, children and adults. There are small differences in circadian rhythm length but significant differences in the timing of major peaks and troughs across development.

Sleep loss and depression. Logical arguments have been provided for a bidirectional link between adolescent sleep and depression: poor sleep is a risk factor for depression, and depression leads to poor sleep⁸². However, a meta-analysis of prospective and experimental data suggests a greater tendency for poor sleep to lead to depression in adolescents than the other way around³⁷. This meta-analysis also found that all longitudinal studies where sleep problems (specifically, sleep onset latency and wake after sleep onset) predicted depression used the gold standard measurement of sleep (polysomnography). By contrast, all studies that found that depression predicted later sleep problems used self-reports³⁷. Because depressed adolescents might have negative perceptions of their sleep, the direction of effects from depression to sleep problems needs to be verified with objective sleep measures (such as polysomnography).

There is a longitudinal association between insufficient sleep and subsequent depressed mood in non-clinical groups of adolescents83. Analysis of the temporal relationship between sleep and next-day mood in clinical and non-clinical groups of adolescents showed that 9 hours of sleep per night was needed for optimal next-day mood⁵⁶. The relationship between sleep duration and mood was U-shaped, with sleep durations longer and shorter than 9 hours associated with worse next-day depressed mood⁵⁶. The impact of sleep loss was felt more keenly among adolescents experiencing clinically significant internalizing symptoms, who needed more sleep than adolescents below the clinical range⁵⁶. This result suggests a differential vulnerability to the effects of sleep loss among adolescents, with those experiencing symptoms of psychopathology more at risk of experiencing insufficient sleep.

Insufficient sleep causally affects several risk factors for depression, including mood valence⁸⁴⁻⁸⁶. Multiple studies find large effects of insufficient sleep on the ability of adolescents to experience positive affective states, such as happiness, enthusiasm and excitement (for a review see REF.⁸⁷). A meta-analytic review of 74 studies of 361,505 adolescents found that less sleep was associated with a 55% increase in the likelihood of emotional deficits⁸⁷. A decrease in positive mood showed the largest effect, followed by increases in anger, depression, negative affect and anxiety.

Another mechanism by which sleep loss can lead to depression is through its effect on emotion regulation. Emotion regulation is a key transdiagnostic risk factor for a range of negative psychological sequelae⁸⁸. Experimental studies have found that the ability of adolescents to regulate their emotions varies according to prior sleep⁸⁴⁻⁸⁶. A physiological mechanism may be at play: the limbic system, which is involved in emotion regulation, might be functionally affected by sleep loss. Thus, sleep loss affects the ability of adolescents to regulate emotions at a physiological level⁸⁹.

Delayed circadian timing and depression. In addition to restricted sleep duration, the delayed sleep timing of adolescents also contributes to depression⁹⁰. Studies investigating the association between circadian rhythm and depression have focused on biological, behavioural and social aspects. Biological markers, such as the timing of melatonin production, are more precise measures of circadian timing, followed by self-reported chronotype (a measure of actual sleep behaviour, that is, the midpoint of sleep calculated from adolescents' reports of their sleep onset and wake times) and, finally, evening versus morning preference for daily activities (for example, their preference for when they choose to eat meals, study and exercise)⁹⁰. When measured simultaneously, those who report an evening preference, delayed chronotype and show a delayed circadian phase also report more symptoms of depression⁹¹. Similarly, independent studies have found that adolescents and young adults with elevated symptoms of depression concurrently report delayed circadian timing⁹², later chronotype⁹³ and a preference for evening activities^{94,95}. Together, these studies suggest consistent links between different indicators of altered circadian timing and depression.

Beyond concurrent associations, longitudinal studies point to a reciprocal association between delayed circadian timing and symptoms of depression. Several studies have shown that adolescents who preferred evening activities were more likely to subsequently report depressive symptoms⁹⁶⁻⁹⁸, and one study found that depressed adolescents were more likely to subsequently develop an evening preference⁹⁹. A bidirectional association between circadian timing and depression is not surprising, given that both share similar biological and psychological underpinnings that might maintain and exacerbate each other over time¹⁰⁰.

Taken to the extreme, an adolescent with altered circadian timing would sleep during the day and be awake at night. But even much less dramatic alterations mean that an adolescent's body clock is not synchronous with the environment and society, with consequences such as school tardiness, and missing morning classes or entire school days¹⁰¹. An adolescent who is asleep during the day will miss opportunities to be exposed to the circadian-rhythm-resetting properties of bright light⁷³, to be physically active and to socialize with friends and family. Bright light, physical activity and connectedness with people are closely related to a positive mood^{102–104}. A slight elevation of depressed mood has also been

Polysomnography

A comprehensive test used to diagnose sleep disorders that includes measures of brain waves, blood oxygen level, heart rate, breathing and eye and leg movements.

reported during holiday periods, when delayed sleep timing is more pronounced as adolescents stay up later and sleep in when not attending school¹⁰⁵. Delaying sleep onset well into the night — when family and friends are asleep — might create a mental space for rumination¹⁰⁶, which is a powerful risk factor for depression¹⁰⁷. Indeed, people tend to ruminate more later in the day^{107,108}. Thus, dyssynchronization with dark-and-light cycles and society is one possible explanation for the overlap between delayed circadian timing and depression.

Alterations in the regulation of hormones, body temperature, and neurotransmitter release might also explain deficits in mood regulation¹⁰⁰. For example, there is evidence for lower melatonin amplitude in depressed individuals, which means that melatonin levels do not rise or decline sufficiently to regulate the alternation of sleepiness and wakefulness during the day and night¹⁰⁹. Moreover, melatonin secretion might be delayed in adolescents or even unsynchronized with other circadian processes (such as cortisol levels and body temperature) that regulate the sleep-wake cycle (for a review, see REF.¹¹⁰). These alterations in circadian processes affect the sleep regulation and the daily variations in energy levels, alertness and mood typically seen in depression¹¹⁰. Therefore, both biological and psychosocial processes, or an interaction between the two, might explain why adolescents with altered circadian timing report higher rates of depression.

The psychological contribution of adolescent sleep to

depression. The changes to bioregulatory sleep processes during adolescence can lead to many sleep difficulties¹¹¹. The most common sleep problem is difficulty falling asleep, measured by sleep onset latency (the number of minutes from the sleep attempt to sleep onset)⁴. The majority of adolescents take more than 30 minutes to fall asleep¹¹², which in adults would qualify as sleep-onset insomnia¹¹³. However, adolescents with depression take even longer to fall asleep compared to both anxious and non-depressed counterparts¹¹⁴. The amount of time spent awake before falling asleep predicts future depression in adolescents³⁷.

Adolescents and their families are generally unaware that the combined effect of a delayed circadian rhythm and reduced sleep homeostatic pressure might result in a delayed sleep onset¹¹¹. Instead, adolescents tend to choose a bedtime based on the best opportunity to gain sufficient sleep (9 h in bed), rather than based on their perceived level of sleepiness¹¹⁵. Consequently, adolescents attempt sleep at a time of near peak-circadian alertness¹⁰¹, and therefore experience difficulty falling asleep (that is, sleep onset latency greater than 30 minutes). One mechanism proposed to link the time taken to fall asleep and future depression are pre-sleep cognitions (the thoughts that occur before sleep onset)³⁷.

Although pre-sleep cognitions also occur in adult insomnia¹¹⁶⁻¹¹⁸, two key distinctions make adolescent pre-sleep cognitions unique. First, as described above, adolescents' pre-sleep cognitions occur during a period of arousal driven by the circadian peak of alertness¹⁰¹, rather than the constant hyperarousal observed in adults with insomnia¹¹⁶⁻¹¹⁸. Second, the content of pre-sleep cognitions differs between adults and adolescents. For example, 'rehearsal and planning' (that is, thinking about the past day, past experiences, next day, things to do, planning things and forthcoming events) is a common pre-sleep cognition theme for both adults with insomnia and adolescents diagnosed with delayed sleep-wake phase disorder^{119,120}. However, for adolescents these rehearsal and planning pre-sleep cognitions are more likely to be related to their education and friendships¹¹⁹. Furthermore, adolescents report such pre-sleep cognitions on both school nights and weekends, despite shorter sleep latencies on weekends due to later bedtimes¹²¹. Although the immediate implications of pre-sleep cognitions are similar between adolescents and adults (a longer time taken to fall asleep), it is the content of such pre-sleep cognitions that differs between these developmental stages.

Adolescents with depression negatively interpret events and information¹²², and become fixated with negative self-perceptions (for example, describing themselves as "useless", "unimportant" and "worthless")¹²³. Night-time ruminative thinking overlaps with and amplifies these depressogenic thoughts¹²³. For example, detailed pre-sleep cognitions captured during focus group interviews with adolescents suggest that pre-sleep cognitions mirror typical negative thoughts reported during depression¹¹⁵. In another study, adolescents were surveyed about difficulty initiating sleep, repetitive negative thinking (specifically worry and rumination) and depression¹²⁴. The results showed that repetitive negative thinking fully mediated the relationship between difficulty initiating sleep and depressed mood¹²⁴. Although further replication and more empirical support for the role of specific pre-sleep cognitions is needed, the initial evidence suggests that increased sleep onset latency, and subsequent pre-sleep cognitions, probably play a part in the relationship between sleep disturbance and depression in adolescents. Future studies are also needed to confirm whether such processes occur when adolescents wake during the night for extended periods of time, as this phenomenon is relatively rare in this population (compared to a long sleep latency).

Adolescent sleep interventions

Given the prevalence of adolescent sleep difficulties and their maladaptive consequences, it is clear that interventions are necessary. In this section, we outline three evidence-based interventions to resolve sleep issues that are applicable to adolescents, and for which there is evidence for reductions in depression symptoms (TABLE 1).

Bright light therapy. Light is one of the most potent time-givers for the human circadian system. Bright light exposure (around 5,000 lux) close to an adolescent's natural wake time might advance the timing of their circadian rhythm¹²⁵. Consequently, bright light therapy is usually used to treat a delayed circadian rhythm experienced by adolescents¹²⁶. Bright light therapy involves post-awakening light exposure, usually via natural sunlight or bright-light-emitting devices (lamps or portable light glasses)¹²⁷. Bed and wake times, and

RFVIFWS

Table 1 Summary findings of key sleep intervention studies and meta-analyses				
Contributing factor targeted	Key paper(s)	Design	Sample	Key findings
Bright light therapy Advances the timing of an adolescent's delayed circadian rhythm; reduces sleep onset latency; reduces the opportunity for repetitive negative thinking	Richardson et al. (2018) ¹²⁹	Randomized controlled trial	Clinical (n=60)	Bright light therapy reduces adolescents' sleep onset latency by about 50 minutes by 3-month follow-up
	Richardson and Gradisar (2021) ¹²⁸	Randomized controlled trial	Clinical (n=63)	Bright light therapy decreased repetitive negative thinking (d = 0.39) and depression symptoms $(d = 0.83)$ in adolescents at 3-month follow-up
Advances the timing of an adolescent's delayed circadian rhythm; reduces sleep onset latency; reduces the opportunity for repetitive negative thinking.	Wei et al. (2020) ¹⁵⁰	meta-analysis	Clinical (n=387)	Compared to placebo, exogenous melatonin decreased sleep onset latency by 21 minutes in children and adolescents
Cognitive- behaviour therapy for insomnia (CBT-I)	Bootzin and Stevens (2005) ¹⁶¹	Single-arm study	Clinical (n=55)	Adolescents that completed treatment reduced sleep onset latency by 19 minutes, and reported significantly less worry
	de Bruin et al. (2015) ¹⁶⁷	Randomized controlled trial	Clinical (n=116)	Adolescents provided with CBT-I via group or internet format reduced their sleep onset latency by 21 minutes and 29 minutes, respectively
	Blake et al. (2017) ¹⁵⁹	Meta-analysis	Clinical (n=221)	Within-person meta-analysis found sleep onset latency decreased by 21 minutes and depression decreased ($d=1.22$)
Reduces sleep onset latency; reduces the opportunity for repetitive negative thinking	Bartel et al. (2018) ¹⁶⁹	Randomized controlled trial	School- based (n=65)	Relative to control, listening to a 15-minute body scan at bedtime for 2 weeks reduced sleep onset latency by 8 minutes for adolescents with a baseline sleep onset latency greater than 30 minutes
	Contributing factor targetedAdvances the timing of an adolescent's delayed circadian rhythm; reduces sleep onset latency; reduces the opportunity for repetitive negative thinkingAdvances the timing of an adolescent's delayed circadian rhythm; reduces sleep onset latency; reduces the opportunity for repetitive negative thinking.Advances the timing of an adolescent's delayed circadian rhythm; reduces sleep onset latency; reduces the opportunity for repetitive negative thinking.Reduces sleep onset latency; reduces the opportunity for repetitive negative thinkingReduces sleep onset latency; reduces the opportunity for repetitive negative thinkingReduces sleep onset latency; reduces the opportunity for repetitive negative thinkingReduces sleep onset latency; reduces the opportunity for repetitive negative thinking	Contributing factor targetedKey paper(s)Advances the timing of an adolescent's delayed circadian rhythm; reduces sleep onset latency; reduces the opportunity for repetitive negative thinkingRichardson et al. (2018)129Advances the timing of an adolescent's delayed circadian rhythm; reduces sleep onset latency; reduces the opportunity for repetitive negative thinking.Richardson and Gradisar (2021)128Advances the timing of an adolescent's delayed circadian rhythm; reduces sleep onset latency; reduces the opportunity for repetitive negative thinking.Wei et al. (2020)150Reduces sleep onset latency; reduces the opportunity for repetitive negative thinkingBootzin and Stevens (2005)161Blake et al. (2017)159Blake et al. (2017)159Reduces sleep onset latency; reduces the opportunity for repetitive negative thinkingBartel et al. (2018)169	Contributing factor targetedKey paper(s)DesignAdvances the timing of an adolescent's delayed circadian rhythm; reduces sleep onset latency; reduces the opportunity for repetitive negative thinkingRichardson et al. (2018)^{129}Randomized controlled trialAdvances the timing of an adolescent's delayed circadian rhythm; reduces sleep onset latency; reduces the opportunity for repetitive negative thinking.Richardson and Gradisar (2021)^{128}Randomized controlled trialAdvances the timing of an adolescent's delayed circadian rhythm; reduces sleep onset latency; reduces the opportunity for repetitive negative thinking.Wei et al. (2020)^{150}meta-analysisReduces sleep onset latency; reduces the opportunity for repetitive negative thinkingBootzin and Stevens (2005)^{161}Single-arm studyBlake et al. (2015)^{167}Randomized controlled trialReduces sleep onset latency; reduces the opportunity for repetitive negative thinkingBartel et al. (2015)^{167}Meta-analysisReduces sleep onset (2017)^{159}Bartel et al. (2018)^{169}Randomized controlled trial	Contributing factor targetedKey paper(s)DesignSampleAdvances the timing of an adolescent's delayed circadian rhythm; reduces sleep onset latency; reduces the opportunity for repetitive negative thinkingRichardson (2018)129Randomized controlled trialClinical (n=60)Richardson and Gradisar (2021)128Randomized controlled trialClinical (n=63)Advances the timing of an adolescent's delayed circadian rhythm; reduces sleep onset latency; reduces the opportunity for repetitive negative thinking.Wei et al. (2020)150meta-analysisClinical (n=387)Reduces sleep onset latency; reduces the opportunity for repetitive negative thinking.Bootzin and stevens (2005)161Single-arm studyClinical (n=55)Reduces sleep onset latency; reduces the opportunity for repetitive negative thinkingBootzin and stevens (2005)161Single-arm studyClinical (n=116) (n=221)Reduces sleep onset latency; reduces the opportunity for repetitive negative thinkingBattel et al. (2017)159Meta-analysisClinical (n=221)Reduces sleep onset latency; reduces the opportunity for repetitiveBartel et al. (2018)109Randomized controlled trialSchool- based (n=65)

.

d is Cohen's d, where small effect >0.20, moderate effect >0.50, large effect >0.80.

post-awakening light exposure, are then scheduled to become gradually earlier until the desired sleep timing is achieved. Bright light therapy effectively treats the symptoms of delayed sleep-wake phase disorder, including depression symptoms, experienced by adolescents^{101,128}.

Bright light therapy alone^{129,130} or in combination with cognitive behavioural therapy^{101,131} improves a range of sleep parameters (advances sleep timing, shortens sleep onset latency and increases sleep duration) and daytime functioning (decreases sleepiness and fatigue and increases cognitive functioning)132,133 in adolescents with delayed sleep-wake phase disorder. Despite experimental evidence with adults that bright light should be more effective than dim light¹³⁴, and short-wavelength light (for example, blue light) should be more effective than long-wavelength light (for example, red light)¹³⁵, randomized controlled trials with adolescents have failed to replicate these effects^{129,130}. These results suggest that evening light restriction and sleep scheduling might be important treatment components136. The addition of cognitive behavioural therapy to bright light therapy has been shown to provide benefits to adolescents beyond

sleep improvements, such as decreased depression symptoms^{101,126,131}.

Although the mechanism for linking bright light therapy to improved sleep outcomes is clear (light advances circadian timing and therefore advances sleep timing), the mechanisms for linking bright light to improvements in depression are less so. One possibility is that doses of bright light directly affect mood. A feasibility study found that 30 minutes of post-awakening light exposure improved depressive symptoms and sleep quality in moderately-to-severely depressed adolescents who were hospital inpatients¹³⁷. Short-wavelength light (10,000 lux) administered via portable light glasses was just as effective at reducing depression symptoms as broad-spectrum white light (10,000 lux) administered via a light lamp¹³⁷. It is possible that light therapy indirectly improves depressed mood via improvements in sleep. For example, reducing sleep onset latency and associated repetitive negative thinking¹³⁸, or reducing the misalignment in biological circadian timing with one's social timing, might mitigate depression symptoms⁹⁰. Indeed, data from a clinical trial suggests

that bright light therapy for adolescents diagnosed with delayed sleep–wake phase disorder reduces sleep onset difficulties, repetitive negative thinking (both sleep- and non-sleep-related) and depressed mood¹²⁸.

Finally, in contrast to the depressogenic outcomes from chronic sleep loss over weeks and months described thus far, acute sleep deprivation over a short number of days (sometimes referred to as wake 'therapy') actually shows an anti-depressant effect¹³⁹. The combined effect of bright light therapy and wake therapy has been explored in depressed adolescent inpatients. Results suggest that a combined approach is no more effective than bright light therapy alone¹³⁹. Similarly, bright light therapy alone appears to be as effective as bright light therapy plus medication (fluoxetine) for adult depression (fluoxetine alone was no more effective than placebo)¹⁴⁰. The effect of combined bright light therapy and medication has not yet been explored in adolescent populations.

Exogenous melatonin. Melatonin is a neurohormone that aids the onset of sleep¹⁴¹. Endogenous melotonin is naturally produced by the pineal gland in the absence of light in the evening, and is suppressed during the day with re-exposure to light, thereby following a 24-hour circadian rhythm¹⁴². Exogenous melatonin is taken as a dietary supplement to complement melatonin produced by the body^{143,144}. As children develop into adolescents, their endogenous melatonin is produced later in the night, contributing to later sleep times¹⁴⁵. To correct this delay, exogenous melatonin delivered in the evening can produce a 'pulling' effect such that a person's circadian rhythm timing gradually becomes earlier^{127,146}. The timing and dosage of exogenous melatonin administration is often individually tailored. However, exogenous melatonin is most effective when delivered in immediate-release form, at least 1-3h before expected sleep onset, and in doses of up to 3 mg (REFS^{143,147}). Melatonin use can typically cease once the individual reaches their desired sleep time, and is therefore not a long-term treatment¹²⁷.

The use of melatonin as a paediatric sleep treatment has increased in popularity over the past two decades^{146,148-152}. Consequently, many studies have emerged investigating its efficacy. A systematic review of sleep treatments for children younger than 18 years old showed that exogenous melatonin significantly improved sleep latency, sleep duration and night-time awakenings across 19 randomized controlled trials¹⁴⁸. Furthermore, a meta-analysis found that exogenous melatonin improved both sleep onset latency and total sleep time compared to placebo across seven trials with 387 children and adolescents¹⁵⁰. Exogenous melatonin successfully advances circadian timing in adolescents with delayed circadian phase^{130,133,149}. However, there have been other mixed findings. Some research suggests that exogenous melatonin improves sleep timing but not sleep onset latency147. Other studies have found improvements for sleep onset latency^{144,151}, but not total sleep time144. On balance, the overall body of evidence suggests that exogenous melatonin is effective as a treatment for at least some sleep difficulties148,150.

Exogenous melatonin has the potential to improve symptoms of both sleeplessness and depression because it reduces time awake in bed (by shortening sleep latency)¹⁵¹, and phase-advances circadian rhythm timing^{130,133,147}. Additionally, exogenous melatonin has shown efficacy in combination with other evidence-based treatments. For example, sleep interventions that combine bright light therapy with exogenous melatonin have shown improvements from baseline in sleep onset latency, total sleep time and circadian timing¹³⁰. Furthermore, the benefits of combining exogenous melatonin and bright light therapy might be maintained longer compared to either treatment alone¹³⁰. A combination of exogenous melatonin and bright light therapy might therefore be particularly effective at treating comorbid depression and sleep difficulties. Indeed, based on meta-analytic results a task force of sleep experts recommended exogenous melatonin to treat both sleep and comorbid psychiatric conditions in children and adolescents with delayed sleep-wake phase disorder126.

Contrary to the lay person's beliefs, exogenous melatonin does not cause feelings of sleepiness in most adolescents and adults, and therefore is not akin to other sedative medications¹⁵². However, exogenous melatonin can have a sleep-inducing effect in addition to circadian benefits¹⁵³ in children, leading to increased popularity for parents who wish to improve their children's sleep. But, there is also controversy in the medical community about the use of melatonin^{146,149}. Specifically, there is debate regarding the safety of melatonin use in paediatric populations^{143,154}. Safety concerns stem largely from animal models suggesting that exogenous melatonin impairs reproduction and other physiological systems¹⁵⁴. Opposing arguments are based on the fact that exogenous melatonin in paediatrics is generally safe, and is not associated with adverse side effects, even in long-term studies¹⁵⁵. There is general agreement that more long-term studies with paediatric populations are needed to reach a consensus regarding safety¹⁵⁵. Nonetheless, in adolescents exogenous melatonin is most often used to improve circadian timing and therefore is recommended for short-term use (a few weeks)147, not long-term use. Indeed, a meta-analysis of studies investigating short-term paediatric melatonin use revealed little to no difference in side effects in exogenous melatonin users compared to placebo¹⁵⁰.

Cognitive and behavioural techniques. As previously discussed, a long sleep latency provides more opportunities for adolescents to worry and ruminate¹²⁸. This is confirmed by a review of neuroimaging studies that suggested that sleep latency predicted future worry during adverse events¹⁵⁶. Bright light therapy and/or exogenous melatonin can reduce this opportunity for repetitive negative thinking by advancing sleep onset. However, these interventions might not sufficiently reduce negative pre-sleep cognitions for some adolescents¹⁵⁷. Furthermore, an adolescent's long sleep latency might be due to other factors, such as insomnia, rather than delayed circadian rhythm alone. Cognitive and behavioural sleep interventions can simultaneously address

Box 2 | Evening technology use and adolescent sleep

Multiple pathways connecting evening technology use and sleep in adolescents have been proposed^{172,173}. First, technology use might increase arousal that delays the onset of sleep. Second, the blue light emitted from LED screens might promote alertness and delay sleep onset. Finally, according to the displacement hypothesis, adolescents might continue using technology past their usual sleep onset time and thereby restrict their sleep¹⁷⁴.

Tests of the arousal mechanism usually compare conditions in which adolescents participate in highly interactive technology use before bed (for example, playing a violent videogame) versus engage with less interactive technology (for example, watching TV) or they compare small (50 minutes) versus moderate (150 minutes) periods of violent videogames before sleep. Differences in the time taken to fall asleep between conditions in these experiments have been minimal (mean differences <5 minutes)¹⁸⁰⁻¹⁸³.

Owing to a lack of support for the arousal mechanism, researchers turned towards testing the influence of blue light from LED screens. Methods for reducing these blue light emissions include wearing blue-light-blocking glasses¹⁸⁴ and apps that decrease blue light emissions (for example, *f.lux* and Apple's nightshift mode)^{185,186}. Mean differences in the time taken to fall asleep between these blue light-reducing conditions and control are again minimal (mean differences <10 minutes)^{184–187}.

By contrast, tests of the displacement hypothesis have yielded more substantial effects (for example, delaying bedtime by 1.5 hours)¹⁸⁵. However, bedtime delays only occur when there is an interaction between personality characteristics (such as risk-taking, flow state, self-control and bedtime procrastination) and the type of technology consumed before sleep^{188–190}. Although empirical support is more substantive for the bedtime displacement mechanism, the emerging evidence suggests that technology use does not influence all adolescents in the same way.

'Social media and networking' is a component in one of the most cited explanatory models of adolescent sleep^{2,71}. However, a meta-analysis of all risk and protective factors for adolescent sleep identified in the published literature found no significant relationship between any form of technology (TVs, phones, internet and video gaming) and sleep onset latency (all weighted correlation coefficients r < 0.01)¹⁹¹. Overall, the influence of technology use on sleep was lower than other factors, including tobacco and alcohol use and family factors (such as parent-set bedtimes)¹⁹¹. Moreover, all factors combined explained only roughly a quarter of the variance in adolescents' sleep duration¹⁹¹. Thus, the evidence to date casts doubt on the existence of a significant influence of evening technology use on adolescents' sleep.

Instead, longitudinal studies suggest that an increase in poor sleep is followed by an increase in technology use^{192,193}. Adolescents with sleep-onset difficulties report substantial negative pre-sleep cognitions¹¹⁹. When surveyed, the majority of adolescents report that using technological devices might aid in the onset of sleep¹⁹⁴. This finding suggests that using evening technology might benefit adolescents. Specifically, using devices while waiting for sleep onset might be a form of cognitive distraction from negative pre-sleep cognitions¹⁹⁵. Cross-sectional associations have been found between using social media to cope with negative feelings and sleep-onset difficulties in adolescents¹⁹⁶. In the context of the abovementioned studies this finding could be interpreted as the use of evening technology as a coping mechanism for a delayed sleep onset.

> these additional sleep issues and depression¹⁵⁸. Indeed, a meta-analysis of cognitive-behavioural sleep interventions demonstrated clear subjective improvements to sleep (sleep duration, sleep latency, sleep efficiency and waking after sleep onset), objective improvements to sleep (sleep latency and efficiency) and decreased depression and anxiety symptoms¹⁵⁹.

> Cognitive behaviour therapy for insomnia (CBT-I) was originally developed for adults experiencing insomnia¹⁶⁰. However, its potential for use in adolescents has been demonstrated over the past 15 years^{161,162}. CBT-I targets both the adolescent's sleep behaviours and cognitions. Behavioural techniques include calibrating an adolescent's time in bed to reduce wakefulness in bed while ensuring sufficient opportunity for restorative sleep, and stimulus control therapy that increases the odds of falling asleep through associations with discrete stimuli (for example, lying down in bed)¹⁶¹.

Relaxation training is also used to reduce physiological arousal, and sleep hygiene improves the adolescent's bedroom environment (for example, a dark, quiet bedroom and comfortable bedding) and pre-sleep behaviours (for example, reducing stimulating activities before going to bed)¹⁶¹. Cognitive techniques address adolescents' unhelpful thoughts when attempting sleep by critically evaluating them and generating alternative helpful thoughts¹⁶¹. CBT-I typically involves four to six sessions, and effectively decreases sleep latency following the intervention, although there is mixed evidence as to whether this improvement is maintained^{159,163}. These combined cognitive and behavioural approaches for insomnia show promise for improving depression, as evidenced by meaningful declines in self-reported depression scores by the end of CBT-I159,164. Indeed, a meta-analysis found that treating adolescent sleep issues reduces depression symptoms¹⁶⁵. Moreover, a pilot study in which adolescents presenting with insomnia and co-morbid anxiety, depression or pain were treated with CBT-I for six weeks found pre-to-post-treatment improvements in insomnia, depression and anxiety symptoms¹⁶⁶.

Unlike bright light therapy and exogenous melatonin, CBT-I is not a singular treatment, and it might take longer to implement¹⁰¹. CBT-I is considered a 'modular approach' (that is, each behavioural and cognitive technique is considered a 'module'), and we therefore have a limited understanding of which specific CBT-I techniques for adolescent sleep problems are more potent in improving sleep and depression^{167,168}. Furthermore, the greater number of sessions needed to implement CBT-I (compared to bright light therapy and exogenous melatonin) means that it is a less cost-effective therapy for adolescents with sleep problems.

These issues have led some researchers to explore the effect of single stand-alone cognitive or behavioural techniques on adolescents' sleep. For example, a randomized trial conducted in schools found that constructive worry (a cognitive technique where adolescents wrote down their worries and solutions before bed) did not influence sleep latency relative to a control condition¹⁶⁹. By contrast, a mindfulness body scan technique at bedtime that aimed to focus thoughts on the present moment reduced the time taken to fall asleep by more than 50% for adolescents experiencing sleep-onset insomnia (that is, a sleep latency greater than 30 minutes)169. A mindfulness body scan, combined with instructions for good sleep hygiene (including a comfortable sleep environment, consistent bed and wake times, relaxing before bed and avoiding pre-bed stimulation), also decreased sleep latency in high-level junior tennis players during a tournament week¹⁷⁰. Although not a standard behavioural technique for treating insomnia, one study found that restricting adolescents' smartphone use before bed did not influence the time taken to fall asleep, but increased total sleep time by 19 minutes per night¹⁷¹. We can only infer that reducing sleep latency, or increasing total sleep time, would decrease depression symptoms, as these studies testing single therapeutic techniques did not simultaneously measure levels of depression.

Summary and future directions

The combination of developmental changes to the bioregulatory systems controlling sleeping and waking during adolescence provides unique pathways to depression. First, reduced sleep homeostatic pressure delays the onset of sleep in mature adolescents⁵². This delayed sleep onset restricts sleep opportunity on school nights, making it difficult for adolescents to achieve the optimal 9.3 hours of sleep. Empirical evidence shows that reductions in positive mood states occur following sleep loss, which in turn increases depression symptoms⁸⁷. Second, there is a gradual delay in sleep timing (both sleep onset and offset) due to a delay in circadian rhythm timing across adolescent development71. Delayed circadian rhythm exacerbates delayed sleep onset, and is consistently associated with increased depression symptoms⁹⁰. These biological underpinnings are unique to adolescent development, and cast doubt on models that posit that evening technology use is a cause for poor adolescent sleep¹⁷²⁻¹⁷⁴ (BOX 2). The physiologically driven delay in sleep onset provides the opportunity for a third pathway to depression that is more psychological. More time between an adolescent's bedtime and sleep onset increases the probability of experiencing negative pre-sleep cognitions¹²⁴. This opportunity for repetitive negative thinking is linked to higher levels of depression in adolescents124.

Identifying these unique biological and psychological contributors that work in concert to produce delayed sleeping patterns is important because they can be matched to evidence-based techniques to reverse poor sleep and depressed mood. The gradual advance of bright light exposure in the morning (bright light therapy) and the gradual advance of evening exogenous melatonin can advance the timing of the circadian rhythm^{129,130,133}. Doing so advances sleep onset to earlier in the evening, shortening sleep onset latency. These chronotherapies not only shorten adolescent sleep onset latency, but also decrease depressive symptomology via reduced negative pre-sleep cognitions when attempting sleep¹²⁸. However, these treatments do not fully resolve sleep issues and depression symptoms. Thus, cognitive therapy techniques can be used to target residual sleep difficulties and depressed mood. Together, the clinical and meta-analytic evidence, and the cost-effectiveness

of sleep interventions, suggest that they should be used in the first instance when adolescents experience co-morbid depression and sleep problems¹⁶⁵.

An array of potential mechanisms link sleep and depression in adolescents¹⁷⁵. Thus, further research is needed to explore the potential of bright light therapy for adolescent depression, given that only one study to date has tested multiple mechanistic pathways in the same sample¹²⁶. Future research should also explore potential benefits of deploying interventions sequentially. For examples, it might be useful for adolescents who experience significant depression alongside sleep problems to start with exogenous melatonin treatment. Taking exogenous melatonin is less energy-intensive than other sleep interventions, which might increase the uptake of sleep interventions by adolescents who are fatigued by co-morbid depression and sleep problems. The adolescent might then be better able to engage in more energy-taxing interventions such as bright light therapy or concurrent cognitive behavioural therapy. However, this needs to be tested empirically.

Furthermore, we lack data that track the natural course and development of sleep problems due to evolving homeostatic and circadian changes over adolescent development. Longitudinal studies are needed to determine at what ages underlying biological sleep changes and depression symptoms occur. This will help to pinpoint when prevention studies for adolescent sleep problems — which are currently lacking¹⁷⁶ — should be conducted. Future research is also needed to convert efficacy trials into broader effectiveness studies performed in health care, school and digital settings. The paediatric sleep literacy (that is, the sleep knowledge, practices and attitudes) of health professionals has much room for improvement¹⁷⁷, suggesting that substantial efforts are needed to translate clinical research evidence to adolescent mental health practice. Given the worldwide prevalence of sleep problems, extrapolating this clinical evidence to a stepped-care model (for example, sleep prevention and intervention in high schools, intensive sleep interventions for adolescents on mental health service waiting lists, and accessible digital sleep interventions) for adolescents is needed.

Published online 20 June 2022

- Roenneberg, T. et al. A marker for the end of adolescence. *Curr. Biol.* 14, R1038–R1039 (2004). This seminal paper postulates that the end of adolescence is a turning point in development at which a late chronotype begins to turn to an early chronotype.
- Carskadon, M. A. Sleep in adolescents: the perfect storm. *Pediatr. Clin. North Am.* 58, 637–647 (2011)
 Gariepy, G. et al. How are adolescents sleeping?
- Adolescent sleep patterns and sociodemographic differences in 24 European and North American countries. J. Adolesc. Health 66, S81–S88 (2020). This paper provides a comprehensive and contemporary snapshot of adolescent sleep patterns across numerous countries in the Northern Hemisphere.
- Gradisar, M., Gardner, G. & Dohnt, H. Recent worldwide sleep patterns and problems during adolescence: a review and meta-analysis of age, region, and sleep. *Sleep Med.* **12**, 110–118 (2011).
- 5. Ong, J. L., Tandi, J., Patanaik, A., Lo, J. C. & Chee, M. W. L. Large-scale data from wearables reveal regional

disparities in sleep patterns that persist across age and sex. *Sci. Rep.* **9**, 3415 (2019). This is the largest objective assessment of young people's sleep, and includes a comparative analysis

- of regions, gender and changes across the lifespan.
 Short, M. A., Weber, N., Reynolds, C., Coussens, S. & Carskadon, M. A. Estimating adolescent sleep need
- using dose-response modelling. *Sleep* 41, zsy011 (2018).
 Short, M. A. et al. A cross-cultural comparison of sleep duration between US and Australian adolescents: the effect of school start time, parent set bedtimes, and extracurricular load. *Health Educ. Behav.* 40, 323–330 (2013).
- Bowers, J. M. & Moyer, A. Effects of school start time on students' sleep duration, daytime sleepiness, and attendance: a meta-analysis. *Sleep Health* 3, 423–431 (2017).
- Becker, S. P. et al. Prospective examination of adolescent sleep paterrns and behaviors before and during COVID-19. Sleep 44, zsab054 (2020). This paper provides an excellent prospective description of the effects of the COVID-19 pandemic on the sleep of adolescents.

- Gruber, R., Saha, S., Somerville, G., Boursier, J. & Wise, M. S. The impact of COVID-19 related school shutdown on sleep in adolescents: a natural experiment. *Sleep Med.* **76**, 33–35 (2020). This is a rich qualitative analysis of the effects of the COVID-19 pandemic on adolescent sleep.
- Meltzer, L. J. et al. COVID-19 instructional approaches (in-person, online, hybrid), school start times, and sleep in over 5,000 U.S. adolescents. *Sleep* 44, zsab180 (2021).
 This timely study finds differences in adolescent sleep depending on the structure of the school day.
- Barnes, M. et al. Setting adolescents up for success: promoting a policy to delay high school start times. *Sch. Health Policy* 86, 552–557 (2016).
- Carskadon, M. A., Vieira, C. & Acebo, C. Association between puberty and delayed phase preference. *Sleep* 16, 258–262 (1993).
- Merikangas, K. R., Nakamura, E. F. & Kessler, R. C. Epidemiology of mental disorders in children and adolescents. *Dialogues Clin. Neurosci.* 11, 7–20 (2009).

- Polanczyk, G. V., Salum, G. A., Sugaya, L. S., Caye, A. & Rohde, L. A. Annual research review: a meta-analysis of the worldwide prevalence of mental disorders in children and adolescents. *J. Child Psychol. Psychiatr.* 56, 345–365 (2015).
- Thapar, A., Collishaw, S., Pine, D. S. & Thapar, A. K. Depression in adolescence. *Lancet* **379**, 17–23 (2012).
- Hyde, J. S., Mezulis, A. H. & Abramson, L. Y. The ABCs of depression: integrating affective, biological, and cognitive models to explain the emergence of the gender difference in depression. *Psychol. Rev.* 115, 291–313 (2008).
- Rice, F., Harold, C. & Thapar, A. The genetic aetiology of childhood depression: a review. J. Child Psychol. Psychiat. 43, 65–79 (2002).
- Tully, E. C., Iacono, W. G. & McGue, M. Ad adoption study of parental depression as an environmental liability for adolescent depression and childhood disruptive disorders. *Am. J. Psychiat.* **165**, 1148–1154 (2008).
- Goodyer, I., Wright, C. & Altham, P. The friendships and recent life events of anxious and depressed school-age children. *Br. J. Psychiat.* **156**, 689–698 (1990).
- Pine, D. S., Cohen, P., Johnson, J. G. & Brook, J. S. Adolescent life events as predictors of adult depression. J. Affect. Dis. 68, 49–57 (2002).
- Hawker, D. S. J. & Boulton, M. J. Twenty years' research on peer victimization and psychosocial maladjustment: a meta-analytic review of cross-sectional studies. J. Child Psychol. Psychiat. 41, 441–455 (2000).
- Dunn, V. & Goodyer, I. M. Longitudinal investigation into childhood- and adolescent-onset depression: psychiatric outcome in early adulthood. *Br. J. Psychiat.* 188, 216–222 (2018).
- Harrington, R., Dubicka, B. Natural history of mood disorders in children and adolescens. In *The Depressed Child and Adolescent* 2nd edn (ed. Goodyer, I. M.) (Cambridge Univ. Press, 2001).
- Fergussin, D. M. & Woodward, L. J. Mental health, educational, and social role outcomes of adolescents with depression. *Arch. Gen. Psychiat.* 59, 225–231 (2002).
- Halperin, J. M., Rucklidge, J. J., Powers, R. L., Miller, C. J. & Newcorn, J. H. Childhood CBCL bipolar profile and adolescent/young adult personality disorders: a 9-year follow-up. J. Affect. Dis. 130, 155–161 (2011).
- Rudolph, K. D. & Klein, D. N. Exploring depressive personality traits in youth: origins, correlates, and developmental consequences. *Dev. Psychopathol.* 21, 1155–1180 (2009).
- Fergusson, D. M., Boden, J. M. & Horwood, L. J. Recurrence of major depression in adolescence and early adulthood and later mental health, educational and economic outcomes. *Br. J. Psychiat.* **191**, 335–342 (2007).
- Franko, D. L., Striegel-Moore, R. H., Thompson, D., Schreiber, G. B. & Daniels, S. R. Does adolescent depression predict obesity in black and white young adult women? *Psychol. Med.* **35**, 1505–1532 (2005).
- Gotlib, I. H., Lewinsohn, P. M. & Seeley, J. R. Consequences of depression during adolescence: marital status and marital functioning in early adulthood. J. Abnorm. Psychol. 107, 686–690 (1998).
- Bridge, J. A., Goldstein, T. R. & Brent, D. A. Adolescent suicide and suicidal behavior. J. Child. Psychol. Psychiat. 47, 372–394 (2006).
- 32. American Psychiatric Association. *Diagnostic and Statistical Manual of Mental Disorders* 5th edn (American Psychiatric Association, 2013).
- Fried, E. I. Problematic assumptions have slowed down depression research: why symptoms, not syndromes are the way forward. *Front. Psychol.* 6, 309 (2015).
- Goodyer, I. M. et al. Cognitive behavioural therapy and short-term psychoanalytical psychotherapy versus a brief psychoscial intervention in adolescents with unipolar major depressive disorder (IMPACT): a multicentre, pragmatic, observer-blind, randomised controlled superiority trial. *Lancet Psychiat.* 4, 109–119 (2017).
- Loades, M. E. et al. Depression symptom clusters in adolescents: a latent class analysis in a clinical sample. *Psychother. Res.* https://doi.org/10.1080/10503307. 2022.2030498 (2022).
- 36. Orchard, F., Pass, L., Marshall, T. & Reynolds, S. Clinical characteristics of adolescents referred for

treatment of depressive disorders. *Child. Adolesc. Ment. Health* **22**, 61–68 (2017). Lovato, N. L. & Gradisar, M. A meta-analysis and

 Lovato, N. L. & Gradisar, M. A meta-analysis and model of the relationship between sleep depression in adolescents: recommendations for future research and clinical practice. *Sleep Med. Rev.* 18, 521–529 (2014).
 This study identifies and quantifies key cleap.

This study identifies and quantifies key sleep variables that predict depression onset in adolescents.

- Ford, T., Goodman, R. & Meltzer, H. The British child and adolescent mental health survey 1999: the prevalence of DSM-IV disorders. *J. Am. Acad. Child. Adolesc. Psychiat.* 42, 1203–1211 (2003).
- Angold, A., Costello, E. J., Erkanli, A. & Worthman, C. M. Pubertal changes in hormone levels and depression in girls. *Psychol. Med.* 29, 1043–1053 (1999).
- Essau, C. A. & Chang, W. C. Epidemiology, comorbidity, and course of adolescent depression. In *Treatments* for Adolescent Depression: Theory and Practice (ed. Essau, C. A.) (Oxford Univ. Press, 2009).
- Angold, A. & Costello, E. J. Depressive comorbidity in children and adolescents: empirical, theoretical, and methodological issues. *Am. J. Psychiat.* **150**, 1779–1791 (1993).
- Borbély, A. A. A two process model of sleep regulation. *Hum. Neurobiol.* 1, 195–204 (1982).
 Greene, R. W., Bjorness, T. E. & Suzuki, A. The
- Greene, R. W., Bjorness, T. E. & Suzuki, A. The adenosine-mediated, neuronal-glial, homeostatic sleep response. *Curr. Opin. Neurobiol.* 44, 236–242 (2017).
- Borbély, A. A., Daan, S., Wirz-Justice, A. & Deboer, T. The two-process model of sleep regulation: a reappraisal. *J. Sleep Res.* 25, 131–143 (2016). This paper provides an updated account of the most powerful framework for understanding the biological underpinnings of adolescent sleep.
- Jenni, O. G. & LeBourgeois, M. K. Understanding sleep-wake behavior and sleep disorders in children: the value of a model. *Curr. Opin. Psychiat.* **19**, 282 (2006).
- Campbell, I. G., Grimm, K. J., de Bie, E. & Feinberg, I. Sex, puberty, and the timing of sleep EEG measured adolescent brain maturation. *Proc. Natl Acad. Sci.* 109, 5740–5743 (2012).
- Feinberg, I., Higgins, L. M., Khaw, W. Y. & Campbell, I. G. The adolescent decline of NREM delta, an indicator of brain maturation, is linked to age and sex but not to pubertal stage. *Dev. Physiol. Pregn.* 291, R1724–R1729 (2006).
- Tononi, G. & Cirelli, C. Sleep function and synaptic homeostasis. Sleep Med. Rev. 10, 49–62 (2006).
- Fontanellaz-Castiglione, C. E. G., Markovic, A. & Tarokh, L. Sleep and the adolescent brain. *Curr. Opin. Physiol.* 15, 167–171 (2020).
- Jenni, O. G., Achermann, P. & Carskadon, M. A. Homeostatic sleep regulation in adolescents. *Sleep* 28, 1446–1454 (2005).
- Taylor, D. J., Jenni, O. G., Acebo, C. & Carskadon, M. A. Sleep tendency during extended wakefulness: insights into adolescent sleep regulation and behavior. *J. Sleep Res.* 14, 239–244 (2005).
 This is the first and only study to objectively measure the waking portion of the sleep homeostatic process in adolescents.
- Nelson, A. B., Faraguna, U., Zoltan, J. T., Tononi, G. & Cirelli, C. Sleep patterns and homeostatic mechanisms in adolescent mice. *Brain Sci.* **3**, 318–343 (2013).
 Tarokh, L., Carskadon, M. A. & Achermann, P.
- Tarokh, L., Carskadon, M. A. & Achermann, P. Dissipation of sleep pressure is stable across adolescence. *Neuroscience* 216, 167–177 (2012).
- 55. Lo, J. C., Ong, J. L., Leong, R. L., Gooley, J. J. & Chee, M. W. Cognitive performance, sleepiness, and mood in partially sleep deprived adolescents: the need for sleep study. *Sleep* **39**, 687–698 (2016). **This study finds mood effects after a simulated** week of restricted sleep and recovery sleep.
- Fuligni, A. J., Bai, S., Krull, J. L. & Gonzales, N. A. Individual differences in optimum sleep for daily mood during adolescence. J. Clin. Child. Adolesc. Psychol. 48, 469–479 (2017).
- 57. Skorucak, J. et al. Homeostatic response to sleep restriction in adolescents. *Sleep* 44, zsab106 (2021).
- Skorucak, J. et al. Response to chronic sleep restriction, extension, and subsequent total sleep deprivation in humans: adaptation or preserved sleep homeostasis? *Sleep* 41, zsy078 (2018).

- Achermann, P. The two-process model of sleep regulation revisited. *Aviat. Space Environ. Med.* 75, A37–A43 (2004).
- Carskadon, M. A., Acebo, C. & Jenni, O. G. Regulation of adolescent sleep: implications for behavior. *Ann. NY Acad. Sci.* **1021**, 276–291 (2004).
- Crowley, S., Acebo, C., Fallone, G. & Carskadon, M. Estimating dim light melatonin onset (DLMO) phase in adolescents using summer or school-year sleep/ wake schedules. *Sleep* 29, 1632–1641 (2006).
- 62. Micic et al. Nocturnal melatonin profiles in patients with delayed sleep-wake phase disorder and control sleepers. *J. Biol. Rhythms* **30**, 437–448 (2015).
- Micic, G. et al. The endogenous circadian temperature period length (tau) in delayed sleep phase disorder compared to good sleepers. J. Sleep. Res. 22, 617–624 (2013).
- Micic, G. et al. Circadian melatonin and temperature taus in delayed sleep-wake phase disorder and non-24-h sleep-wake rhythm disorder patients: an ultradian constant routine study. J. Biol. Rhythm. 31, 387-405 (2016).
- Micic, G. et al. Circadian tau difference and rhythm associations in delayed sleep-wake phase disorder and sighted non-24-h sleep-wake rhythm disorder. *Sleep* 44, zsaa132 (2021). This study confirms that circadian rhythm is

longer in those diagnosed with a circadian rhythm disorder.

- Reppert, S. M. & Weaver, D. R. Molecular analysis of mammalian circadian rhythms. *Ann. Rev. Physiol.* 63, 647–676 (2001).
- Burgess, H. J. & Eastman, C. I. Human tau in an ultradian light–dark cycle. J. Biol. Rhythm. 23, 374–376 (2008).
- Czeisler, C. A. et al. Stability, precision, and near-24-h period of the human circadian pacemaker. *Science* 284, 2177–2181 (1999).
- Duffy, J. F. & Wright, K. P. Jr Entrainment of the human circadian system by light. J. Biol. Rhythms 20, 326–338 (2005).
- Crowley, S., Wolfson, A., Tarokh, L. & Carskadon, M. An update on adolescent sleep: new evidence informing the perfect storm model. *J. Adolesc.* 67, 55–65 (2018).
 This is a review of the biological and psychosocial

factors that influence an adolescent's sleep. 72. Hagenauer, M. H., Perryman, J. I., Lee, T. M. & Carskadon, M. A. Adolescent changes in the

- & Carskadon, M. A. Adolescent changes in the homeostatic and circadian regulation of sleep. *Dev. Neurosci.* **31**, 276–284 (2009).
- Crowley, S. J. & Carskadon, M. A. Modifications to weekend recovery sleep delay circadian phase in older adolescents. *Chronobiol. Int.* 27, 1469–1492 (2010).
- Dawson, D., Lack, L. & Morris, M. Phase resetting of the human circadian pacemaker with use of a single pulse of bright light. *Chronobiol. Int.* **10**, 94–102 (1993).
- Strogatz, S. H., Kronauer, E. R. & Czeisler, C. Circadian pacemaker interferes with sleep onset at specific times each day: role in insomnia. *Am. J. Physiol.* 253, R172–R178 (1987).
- Saxvig, I. et al. Objective measures of sleep and dim light melatonin onset in adolescents and young adults with delayed sleep phase disorder compared to healthy controls. *J. Sleep Res.* 22, 365–372 (2013).
- Owens, J. A., Belon, K. & Moss, P. Impact of delaying school start time on adolescent sleep, mood, and behavior. Arch. Pediatr. Adolesc. Med. 164, 608–614 (2010).
- Bei, B. et al. Actigraphy-assessed sleep during school and vacation periods: a naturalistic study of restricted and extended sleep opportunities in adolescents. J. Sleep Res. 23, 107–117 (2014).
- Short, M. A. & Chee, M. W. L. Adolescent sleep restriction effects on cognition and mood. *Prog. Brain Res.* 246, 55–71 (2019).
- Taylor, A., Wright, H. R. & Lack, L. C. Sleeping-in on the weekend delays circadian phase and increases sleepiness the following week. *Sleep Biol. Rhythms* 6, 172–179 (2008).
- American Academy of Sleep Medicine. The International Classification of Sleep Disorders: Diagnostic and Coding Manual 3rd edn (American Academy of Sleep Medicine, 2014).

- Raniti, M. B. et al. Sleep duration and sleep quality: associations with depressive symptoms across adolescence. *Behav. Sleep Med.* 15, 198–215 (2017).
- Fredriksen, K., Rhodes, J., Reddy, R. & Way, N. Sleepless in Chicago: tracking the effects of adolescent sleep loss during the middle school years. *Child Dev.* 75, 84–95 (2004).
- Baum, K. T. et al. Sleep restriction worsens mood and emotion regulation in adolescents. *J. Child. Psychol. Psychiat.* 55, 180–190 (2014).
- Vriend, J. et al. Manipulating sleep duration alters emotional functioning and cognitive performance in children. J. Pediatr. Psychol. 38, 1058–1069 (2013).
- Talbot, L. S., McGlinchey, E. L., Kaplan, K. A., Dahl, R. E. & Harvey, A. G. Sleep deprivation in adolescents and adults: changes in affect. *Emotion* 10, 831–841 (2010).
- McLaughlin, K. A., Hatzenbuehler, M. L., Mennin, D. S. & Nolen-Hoeksema, S. Emotion dysregulation and adolescent psychopathology: a prospective study. *Behav. Res. Ther.* 49, 544–554 (2011).
 Prehn-Kristensen, A. et al. Sleep in children
- Prehn-Kristensen, A. et al. Sleep in children enhances preferentially emotional declarative but not procedural memories. *J. Exp. Child. Psychol.* 104, 132–139 (2009).
- Bauducco, S., Richardson, C. & Gradisar, M. Chronotype, circadian rhythms and mood. *Curr. Opin. Psychol.* 34, 77–83 (2020).
- Nguyen, C., Murray, G., Anderson, S., Filipowicz, A. & Ingram, K. K. In vivo molecular chronotyping, circadian misalignment, and high rates of depression in young adults. J. Affect. Disord. 250, 425–431 (2019).
- Dolsen, M. R. & Harvey, A. G. Dim light melatonin onset and affect in adolescents with an evening circadian preference. J. Adolesc. Health 62, 94–99 (2018).
- Chiu, W.-H., Yang, H. J. & Kuo, P.-H. Chronotype preference matters for depression in youth. *Chronobiol. Int.* 34, 933–941 (2017).
- Merikanto, I. et al. Eveningness as a risk for behavioral problems in late adolescence. *Chronobiol. Int.* 34, 225–234 (2017).
 Koo, D. L. et al. Association between morningness–
- Koo, D. L. et al. Association between morningness– eveningness, sleep duration, weekend catch-up sleep and depression among Korean high-school students. *J. Sleep Res.* **30**, e13063 (2021).
- Haraden, D. A., Mullin, B. C. & Hankin, B. L. The relationship between depression and chronotype: a longitudinal assessment during childhood and adolescence. *Depress. Anxiety* 34, 967–976 (2017).
- Van den Berg, J. F., Kivelä, L. & Antypa, N. Chronotype and depressive symptoms in students: an investigation of possible mechanisms. *Chronobiol. Int.* 35, 1248–1261 (2018).
- Vetter, C. et al. Prospective study of chronotype and incident depression among middle-and older-aged women in the Nurses' Health Study II. J. Psychiatr. Res. 103, 156–160 (2018).
- Haraden, D. A., Mullin, B. C. & Hankin, B. L. Internalizing symptoms and chronotype in youth: a longitudinal assessment of anxiety, depression and tripartite model. *Psychiat. Res.* 272, 797–805 (2019).
- McClung, C. A. How might circadian rhythms control mood? Let me count the ways. *Biol. Psychiat.* 74, 242–249 (2013).
- Gradisar, M. et al. Randomized controlled trial of cognitive-behavior therapy plus bright light therapy for adolescent delayed sleep phase disorder. *Sleep* 34, 1671–1680 (2011).
- 102. Biddle, S. J., Ciaccioni, S., Thomas, G. & Vergeer, I. Physical activity and mental health in children and adolescents: an updated review of reviews and an analysis of causality. *Psychol. Sport Exerc.* 42, 146–155 (2019).
- Heinrich, L. M. & Gullone, E. The clinical significance of loneliness: a literature review. *Clin. Psychol. Rev.* 26, 695–718 (2006).
- 104. Stephenson, K. M., Schroder, C. M., Bertschy, G. & Bourgin, P. Complex interaction of circadian and non-circadian effects of light on mood: shedding new light on an old story. *Sleep Med. Rev.* **16**, 445–454 (2012).
- Warner, S., Murray, G. & Meyer, D. Holiday and school-term sleep patterns of Australian adolescents. *J. Adolesc.* **31**, 595–608 (2008).

- Antypa, N. et al. Associations between chronotypes and psychological vulnerability factors of depression. *Chronobiol. Int.* 34, 1125–1135 (2017).
- 107. Watkins, E. R. & Roberts, H. Reflecting on rumination: consequences, causes, mechanisms and treatment of rumination. *Behav. Res. Ther.* **127**, 103573 (2020). This study shows that daily changes in ruminative thinking are weighted towards more rumination at both ends of the day.
- Takano, K. & Tanno, Y. Diurnal variation in rumination Emotion 11, 1046 (2011).
- 109. Hühne, A., Welsh, D. K. & Landgraf, D. Prospects for circadian treatment of mood disorders. *Ann. Med.* 50, 637–654 (2018).
- Hickie, I. B. & Rogers, N. L. Novel melatonin-based therapies: potential advances in the treatment of major depression. *Lancet* 378, 621–631 (2011).
- Short, M. A., Gradisar, M., Gill, J. & Camfferman, D. Identifying adolescent sleep problems. *PLoS ONE* 8, e75031 (2013).
 This study finds discrepancies between adolescent perceptions of a sleep problem and researcher
- classifications.
 Hysing, M., Haugland, S., Stormark, K. M., Bøe, T. & Siversten, B. Sleep and school attendance in adolescence: results from a large population-based study. *Scand. J. Pub. Health* 43, 2–9 (2014).
 Lichstein, K. L., Durrence, H. H., Taylor, D. J.,
- 113. Lichstein, K. L., Durrence, H. H., Taylor, D. J., Bush, A. J. & Riedel, B. W. Quantitative criteria for insomnia. *Behav. Res. Ther.* **41**, 427–445 (2003).
- 114. Orchard, F., Gregory, A. M., Gradisar, M. & Reynolds, S. Self-reported sleep patterns and quality amongst adolescents: cross-sectional and prospective associations with aniety and depression. J. Child. Psychol. Psychiat. 61, 1126–1137 (2020).
- 115. Jakobsson, M., Sundin, K., Högberg, K. & Josefsson, K. "I want to sleep but I can't": adolescents' lived experience of sleeping difficulties. J. Sch. Nurs. https://doi.org/10.1177/1059840520966011 (2020). This paper provides rich qualitative information about adolescents' experiences of sleeplessness.
- 116. Espie, C. A. Understanding insomnia through cognitive modelling. *Sleep Med.* **8**, S3–S8 (2007).
- Harvey, A. G. A cognitive model of insomnia. *Behav. Res. Ther.* 40, 869–893 (2002).
 Jundh J. G. & Broman, J. E. Insomnia as
- 118. Lundh, L. G. & Broman, J. E. Insomnia as an interaction between sleep-interfering and sleep-interpreting processes. *J. Psychosom. Res.* 49, 299–310 (2000).
- 119. Hiller, R. M., Lovato, N., Gradisar, M., Oliver, M. & Slater, A. Trying to fall asleep while catastrophising: what sleep-disordered adolescents think and feel. *Sleep Med.* **15**, 96–103 (2014).
- 120. Wicklow, A. & Espie, C. A. Intrusive thoughts and their relationship to actigraphic measurement of sleep: towards a cognitive model of insomnia. *Behav. Res. Ther.* **38**, 679–693 (2000). **This is the first categorization of unhelpful themess of cognition for those experiencing insomnia.**
- 121. Saxvig, I. et al. Circadian typology and implications for adolescent sleep health: results from a large, cross-sectional, school-based study. *Sleep Med.* 83, 63–70 (2021).
- Orchard, F. & Reynolds, S. "It was all my fault": negative interpretation bias in depressed adolescents. J. Abnorm. Child Psychol. 44, 991–998 (2016).
- J. Abnorm. Child Psychol. 44, 991–998 (2016).
 123. Orchard, F. & Reynolds, S. The combined influence of cognitions in adolescent depression: biases of interpretation, self-evaluation, and memory. Br. J. Clin. Psychol. 57, 420–435 (2018).
- 124. Huang, C. et al. The roles of repetitive negative thinking and perfectionism in explaining the relationship between sleep onset difficulties and depressed mood in adolescents. *Sleep Health* 6, 166–171 (2020).
- 125. Crowley, S. & Eastman, C. Human adolescent phase response curves to bright white light. *J. Biol. Rhythm.* 32, 334–344 (2017).
- 126. Auger, R. R. et al. Clinical practice guideline for the treatment of intrinsic circadian rhythm sleep-wake disorders: advanced sleep-wake phase disorder (ASWPD), delayed sleep-wake phase disorder (DSWPD), non-24-h sleep-wake rhythm disorder (N24SWD), and irregular sleep-wake rhythm disorder (ISWRD). An update for 2015: an American Academy of Sleep Medicine clinical practice guideline. J. Clin. Sleep Med. 11, 1199–1236 (2015). This is an expert consensus of the state of evidence for the treatment of circadian rhythm disorders.
- for the treatment of circadian rhythm disorders. 127. Gradisar, M., Smits, M. & Bjorvatn, B. Assessment and treatment of delayed sleep phase disorder in

adolescents: recent innovations and cautions. Sleep Med. Clin. 9, 199–210 (2014).

- Richardson, C. & Gradisar, M. Depressed mood and repetitive negative thinking in delayed sleep-wake phase disorder: treatment effects and a comparison with good sleepers. J. Sleep. Res. 31, e13452 (2021).
- 129. Richardson, C. et al. A randomised controlled trial of bright light therapy and morning activity for adolescents and young adults with delayed sleep-wake phase disorder. *Sleep. Med.* **45**, 114–123 (2018).

This clinical trial demonstrates the efficacy of three weeks of bright light therapy aimed at improving adolescent sleep timing.

- 130. Saxvig, I. et al. A randomized controlled trial with bright light and melatonin for delayed sleep phase disorder: effects on subjective and objective sleep. *Chronobiol. Int.* **31**, 72–86 (2014).
- 131. Danielsson, K., Jansson-Fröjmark, M., Broman, J.-E. & Markström, A. Cognitive behavioral therapy as an adjunct treatment to light therapy for delayed sleep phase disorder in young adults: a randomized controlled feasibility study. *Behav. Sleep Med.* 14, 212–232 (2016).
- 132. Richardson, C. et al. Cognitive performance in adolescents with delayed sleep-wake phase disorder: treatment effects and a comparison with good sleepers. J. Adolesc. 65, 72–84 (2018).
- 133. Wilhelmsen-Langeland, A. et al. A randomized controlled trial with bright light and melatonin for the treatment of delayed sleep phase disorder: effects on subjective and objective sleepiness and cognitive function. J. Biol. Rhythm. 28, 306–321 (2013).
- 134. Rosenthal, N. E. et al. Phase-shifting effects of bright morning light as treatment for delayed sleep phase syndrome. *Sleep.* **13**, 354–361 (1990).
- syndrome. Sleep. 13, 354–361 (1990).
 135. Wright, H., Lack, L. & Kennaway, D. Differential effects of light wavelength in phase advancing the melatonin rhythm. J. Pineal Res. 36, 140–144 (2004).
 This is the first study to demonstrate changes in circadian timing caused by different wavelengths of light.
- 136. Sharkey, K. M., Carskadon, M. A., Figueiro, M. G., Zhu, Y. & Rea, M. S. Effects of an advanced sleep schedule and morning short wavelength light exposure on circadian phase in young adults with late sleep schedules. *Sleep. Med.* **12**, 685–692 (2011).
- schedules. *Sleep. Med.* **12**, 685–692 (2011). 137. Kirschbaum-Lesch, I., Gest, S., Legenbauer, T. & Holtmann, M. Feasibility and efficacy of bright light therapy in depressed adolescent inpatients. *Z. Kinder Jugendpsychiatr. Psychother.* **46**, a000603 (2018).
- 138. Danielsson, N., Harvey, A., MacDonald, S., Jansson-Fröjmark, M. & Linton, S. Sleep disturbance and depressive symptoms in adolescence: the role of catastrophic worry. J. Youth Adolesc. 42, 1223–1233 (2013).
- Gest, S. et al. Chronotherapeutic treatments for depression in youth. *Eur. Child. Adolesc. Psychiat.* 25, 151–161 (2016).
- 140. Lam, R. et al. Efficacy of bright light treatment, fluoxetine, and the combination in patients with nonseasonal major depressive disorder: a randomized clinical trial. JAMA Psychiat. **73**, 56–63 (2016).
- 141. Gordon, N. The therapeutics of melatonin: a paediatric perspective. *Brain Dev.* **22**, 213–217 (2000).
- 142. Lewy, A. J., Wehr, T. A., Goodwin, F. K., Newsome, D. A. & Markey, S. P. Light suppresses melatonin secretion in humans. *Science* **210**, 1267–1269 (1980).
- 143. Bruni, O. et al. Current role of melatonin in pediatric neurology: clinical recommendations. *Eur. J. Paediatr. Neuro.* **19**, 122–133 (2015).
- Kayumov, L., Brown, C., Jindal, R., Buttoo, K. & Shapiro, C. M. A randomized, double-blind, placebo-controlled crossover study of the effect of exogenous melatonin on delayed sleep phase syndrome. *Psychosom. Med.* 63, 40–48 (2001).
 S. Carskadon, M., Wolfson, A., Acebo, C., Tzischinsky, O.
- 145. Carskadon, N., Wolfson, A., Acebo, C., Tzischinsky, O. & Seifer, R. Adolescent sleep patterns, circadian timing, and sleepiness at a transition to early school days. *Sleep* 21, 871–881 (1998).
- 146. Mindell, J. A. et al. Pharmacologic management of insomnia in children and adolescents: consensus statement. *Pediatrics* **117**, e1223–e1232 (2006).
- Mundey, K., Benloucif, S., Harsanyi, K., Dubocovich, M. L. & Zee, P. C. Phase-dependent treatment of delayed sleep phase syndrome with melatonin. *Sleep* 28, 1271–1278 (2005).
 M. Chonagh, M. S., Holmes, R. & Hsu, F. Pharmacologic
- 148. McDonagh, M. S., Holmes, R. & Hsu, F. Pharmacologic treatments for sleep disorders in children: a systematic review. J. Child. Neurol. 34, 237–247 (2019).

- 149. Owens, J. A., Rosen, C. L., Mindell, J. A. & Kirchner, H. L. Use of pharmacotherapy for insomnia in child psychiatry practice: a national survey. *Sleep. Med.* **11**, 692–700 (2010).
- 150. Wei, Ś. et al. Efficacy and safety of melatonin for sleep onset insomnia in children and adolescents: a meta-analysis of randomized controlled trials. *Sleep. Med.* 68, 1–8 (2020). This crude demostrates the officacy and safety.

This study demonstrates the efficacy and safety of melatonin treatment for young people.

- 151. Rahman, S. A., Kayumov, L. & Shapiro, C. M. Antidepressant action of melatonin in the treatment of delayed sleep phase syndrome. *Sleep Med.* **11**, 131–136 (2010).
- 152. Jan, J. E. & Freeman, R. D. Melatonin therapy for circadian rhythm sleep disorders in children with multiple disabilities: what have we learned in the last decade? *Dev. Med. Child. Neurol.* **46**, 776–782 (2004).
- 153. van Geijlswijk, I. M., van der Heijden, K. B., Egberts, A. C. G., Korzilius, H. P. & Smits, M. G. Dose finding of melatonin for chronic idiopathic childhood sleep onset insomnia: an RCT. *Psychopharmacology* **212**, 379–391 (2010).
- 154. Kennaway, D. J. Potential safety issues in the use of the hormone melatonin in paediatrics. J. Paediatr. Child Health 51, 584–589 (2015).
 This paper presents a critique of the scientific evidence supporting the use of melatonin as a treatment for paediatric sleep problems.
- 155. Bruni, O. et al. Paediatric use of melatonin (Author reply to DJ Kennaway). *Eur. J. Paediatr. Neuro.* 19, 491–493 (2015).

This is a rebuttal to Kennaway (2015) from an expert group of paediatric sleep specialists.

- 156. Jamieson, D., Shan, Z., Lagopoulos, J. & Hermens, D. F. The role of adolescent sleep quality in the development of anxiety disorders: a neurobiologically-informed model. *Sleep Med. Rev.* 59, 101450 (2021).
- 157. Richardson, C. et al. Cognitive "insomia" processes in delayed sleep-wake phase disorder: do they exist and are they responsive to chronobiological treatment? *J. Consult. Clin. Psychol.* 87, 16–32 (2019).
- 158. Blake, M., Latham, M., Blake, L. & Allen, N. Adolescent sleep intervention research: current state and future directions. *Curr. Dir. Psychol. Sci.* 28, 475–482 (2019).
- 159. Blake, M. J. et al. Systematic review and meta-analysis of adolescent cognitive-behavioral sleep interventions. *Clin. Child. Fam. Psychol. Rev.* 20, 227–249 (2017).
- Harvey, A. G. & Tang, N. K. Y. Cognitive behaviour therapy for insomnia: can we rest yet? *Sleep Med. Rev.* 7, 237–262 (2003).
- 161. Bootzin, R. R. & Stevens, S. J. Adolescents, substance abuse, and the treatment of insomnia and daytime sleepiness. *Clin. Psychol. Rev.* 25, 629–644 (2005).
- 162. Blake, M. J. et al. A cognitive-behavioral and mindfulness-based group sleep intervention improves behavior problems in at-risk adolescents by improving perceived sleep quality. *Behav. Res. Ther.* **99**, 1477–156 (2017).
- 163. Åslund, L., Årnberg, F., Kanstrup, M. & Lekander, M. Cognitive and behavioral interventions to improve sleep in school-age children and adolescents: a systematic review and meta-analysis. *J. Clin. Sleep. Med.* 14, 1937–1947 (2018). This paper quantifies the results from six randomized controlled trials of CBT for child and adolescent insomnia.
- 164. Chan, N. Y. et al. A prevention program for insomnia in at-risk adolescents: a randomized controlled study. *Pediatrics* 147, e2020006833 (2021).
- 165. Gee, B. et al. The effect of non-pharmacological sleep interventions on depression symptoms: a meta-analysis of randomised controlled trials. *Sleep Med. Rev.* 43, 118–128 (2019).
 This paper provides one of the clearest indications that non-pharmacological sleep treatments alone improve depression.
- 166. Åslund, L., Lekander, M., Wicksell, R. K., Henje, E. & Jernelöv, S. Cognitive-behavioral therapy for insomnia in adolescents with comorbid psychiatric disorders:

a clinical pilot study. *Clin. Child. Psychol. Psychiat.* 25, 958–971 (2020).

- 167. De Bruin, U. J., Bögels, S. M., Oort, F. J. & Meijer, A. M. Efficacy of cognitive behavioral therapy for insomnia in adolescents: a randomized controlled trial with internet therapy, group therapy and a waiting list condition. *Sleep* **38**, 1913–1926 (2015). This is the first randomized controlled trial to evaluate CBT for adolescent insomnia, and compares face-to-face and internet delivery modes.
- Gradisar, M. & Richardson, C. CBT-I cannot rest until the sleepy teen can. *Sleep* 38, 1841–1842 (2015).
 Bartel, K., Huang, C., Maddock, B., Williamson, P.
- 169. Bartel, K., Huang, C., Maddock, B., Williamson, P. & Gradisar, M. Brief school-based interventions to assist adolescents' sleep-onset latency: comparing mindfulness and constructive worry versus controls. *J. Sleep Res.* 27, e12668 (2018).
- 170. Lever, J. R., Murphy, A. P., Duffield, R. & Fullagar, H. H. K. A combined sleep hygiene and mindfulness intervention to improve sleep and well-being during high-performance youth tennis tournaments. *Int. J. Sports Physiol. Perform.* **16**, 250–258 (2020).
- Bartel, K., Scheeren, R. & Gradisar, M. Altering adolescents' prebedtime phone use to achieve better sleep health. *Health Commun.* 34, 456–462 (2019).
 This study finds an increase in sleep quantity when

adolescents reduce their evening smartphone use. 172. Bartel, K. & Gradisar, M. New directions in the link

- Z. Barter, N. & Gradisar, M. New directions in the link between technology use and sleep in young people. In *Sleep Disorders in Children* (eds Nevšimalová, S. & Bruni, O.) (Springer, 2017).
 Cain, N. & Gradisar, M. Electronic media use and
- 173. Cain, N. & Gradisar, M. Electronic media use and sleep in school-aged children and adolescents: a review. *Sleep. Med.* **11**, 735–742 (2010).
- 174. Van den Bulck, J. The effects of media on sleep. *Adolesc. Med.* **21**, 418–429 (2010).
- 175. Blake, M. J., Trinder, J. A. & Allen, N. B. Mechanisms underlying the association between insomnia, anxiety, and depression in adolescence: implications for behavioral sleep interventions. *Clin. Psychol. Rev.* 63, 25–40 (2018).
- Bauducco, S. V., Flink, I. K., Boersma, K. & Linton, S. J. Preventing sleep deficit in adolescents: long-term effects of a quasi-experimental school-based intervention study. *J. Sleep. Res.* 29, e12940 (2020).
 Richardson, C., Ree, M., Bucks, R. S. & Gradisar, M.
- Richardson, C., Ree, M., Bucks, R. S. & Gradisar, M. Paediatric sleep literacy in Australian health professionals. *Sleep. Med.* 81, 327–335 (2021).
- Crowe, K. & Spiro-Levitt, C. Sleep-related problems and pediatric anxiety disorders. *Child. Adolesc. Psychiat. Clin.* **30**, 209–224 (2021).
- 179. Garber, J. & Weersing, V. R. Comorbidity of anxiety and depression in youth: implications for treatment and prevention. *Clin. Psychol.* **17**, 293–306 (2010). (2010).
- 180. Higuchi, S., Motohashi, Y., Liu, Y. & Maeda, A. Effects of playing a computer game using a bright display on presleep physiological variables, sleep latency, slow wave sleep and REM sleep. *J. Sleep Res.* 14, 267–273 (2005).
- Ivarsson, M., Anderson, M., Åkerstedt, T. & Lindblad, F. The effect of violent and nonviolent video games on heart rate variability, sleep, and emotions in adolescents with different violent gaming habits. *Psychosom. Med.* **75**, 390–396 (2013).
 Weaver, E. et al. The effect of presleep video-game
- 182. Weaver, E. et al. The effect of presleep video-game playing on adolescent sleep. J. Clin. Sleep. Med. 6, 184–189 (2010).
- King, D. L. et al. The impact of prolonged violent video-gaming on adolescent sleep: an experimental study. J. Sleep. Res. 22, 137–143 (2013).
 Van der Lely, S. et al. Blue blocker glasses as a
- 184. Van der Lely, S. et al. Blue blocker glasses as a countermeasure for alerting effects of evening light-emitting diode screen exposure in male teenagers. J. Adolesc. Health 56, 113–119 (2015).
- 185. Heath et al. Does one hour of bright or shortwavelength filtered tablet screenlight have a meaningful effect on adolescents' pre-bedtime

alertness, sleep and daytime functioning? *Chronobiol. Int.* **31**, 496–505 (2014). This is the first controlled laboratory study to demonstrate that the effect of blue light emissions from screens on sleep is minimal.

- 186. Duraccio, K. M., Zaugg, K. K., Blackburn, R. C. & Jensen, C. D. Does iPhone night shift mitigate negative effects of smartphone use on sleep outcomes in emerging adults? *Sleep Health* 7, 478–484 (2021). This field study demonstrates that the effect of blue light emissions on sleep are minimal.
- of blue light emissions on sleep are minimal. 187. Knufinke, M., Fittkau-Kock, L., Møst, E. I. S., Kompier, M. A. J. & Nieuwenhuys, A. Restricting short-wavelength light in the evening to improve sleep in recreational athletes — a pilot study. *Eur. J. Sport. Sci.* **19**, 728–735 (2018).
- 188. Smith et al. Mechanisms influencing older adolescents' bedtimes during videogaming: the roles of game difficulty and flow. *Sleep Med.* **39**, 70–76 (2017).
- 189. Exelmans, L. & Van Den Bulck, J. "Glued to the tube": the interplay between self-control, evening television viewing, and bedtime procrastination. *Commun. Res.* 48, 594–616 (2017).
- 190. Reynolds, C. M. et al. Adolescents who perceive fewer consequences of risk-taking choose to switch off games later at night. *Acta Paediatr.* **104**, e222–e227 (2015).
- 191. Bartel, K., Gradisar, M. & Williamson, P. Protective and risk factors for adolescent sleep: a meta-analytic review. *Sleep. Med. Rev.* 21, 72–85 (2015). This paper quantifies all factors known to help and harm adolescent sleep.
- and harm adolescent sleep.
 192. Tavernier, R. & Willoughby, T. Sleep problems: predictor or outcome of media use among emerging adults at university? *J. Sleep. Res.* 23, 389–396 (2014).
- Richardson, C. et al. A longitudinal investigation of sleep and technology use in early adolescence: does parental control of technology use protect adolescent sleep? *Sleep Med.* 84, 368–379 (2021).
 This longitudinal study suggests that sleep problems might predict technology use.
- 194. Eggermont, S. & van den Bulck, J. Nodding off or switching off? The use of popular media as a sleep aid in secondary-school children. J. Paediatr. Child Health 42, 428–433 (2006).
- 195. Jansson-Fröjmark, M. & Norell-Clarke, A. The cognitive treatment components and therapies of cognitive behavioral therapy for insomnia: a systematic review. *Sleep Med. Rev.* 42, 19–36 (2018).
- 196. Buda, C., Lukoševičiūtė, J. & Šmigelskas, K. Possible effects of social media use on adolescent health behaviors and perceptions. *Psychol. Rep.* https://doi.org/10.1177/0033294120922481 (2020).

Acknowledgements

The authors thank the hundreds of families who have participated in the authors' and colleagues research, sharing their knowledge so that we could provide the reader with this Review.

Author contributions

The authors contributed equally to all aspects of the article.

Competing interests

M.G. is the CEO of WINK Sleep Pty Ltd, and as such receives income from the sale of online courses for treating adolescent sleep problems. All other authors declare no competing interests.

Peer review information

Nature Reviews Psychology thanks Melynda Casement and the other, anonymous, reviewers for their contribution to the peer review of this work.

Publisher's note

Springer Nature remains neutral with regard to jurisdictional claims in published maps and institutional affiliations.

© Springer Nature America, Inc. 2022