scientific reports

OPEN



Evaluating the effect of maternal non-communicable disease on adverse pregnancy outcomes and birthweight in Pakistan, a facility based retrospective cohort study

Esther Wainwright¹, Irfan Sheikh², Rahat Qureshi², Sana Yousuf², Raheela Khan³ & Matthew Elmes^{1 \boxtimes}

Non-communicable diseases (NCDs) claim 74% of global lives, disproportionately affecting lower and middle-income countries like Pakistan. NCDs may increase the risk of preterm birth (PTB), caesarean section (CS), and low birthweight. This study aims to determine whether the high prevalence of NCDs in Pakistan play a role in the high rates of preterm births, and CS. This retrospective cohort study from Aga Khan University Hospital, Pakistan, investigated effects of pre-existing NCDs on pregnancy outcomes of 817 pregnant women. Medical records were used to generate odds ratios for the risk of PTB, labour outcome and birthweight in women with type 1 and type 2 diabetes, hypertension, asthma and thyroid disorders. Multinomial logistic regression and general linear models were used to adjust for confounding variables using IBM SPSS Statistics (v27). Type 2 diabetes significantly increased the risk of PTB and elective CS (both P < 0.05). Elective CS was significantly increased by hypertension and asthma (both, P < 0.05). Surprisingly, asthma halved the risk of PTB (P < 0.05), while type 1 diabetes significantly increase birthweight from 2832 to 3253g (P < 0.001). In conclusion, pre-existing NCDs increase the risk of negative pregnancy outcomes, including PTB, elective CS and birthweight. Asthma, however reduced PTB and justifies further investigation.

Abbreviations

NCDs	Non-communicable diseases
CS	Caesarean sections
PTB	Preterm birth
LMICs	Low middle Income countries
cOR	Crude odds ratio
aOR	Adjusted odds ratio

Background

Poor birth outcomes, including preterm birth (PTB) and low birth weight (LBW) are a major public health problem across the world, particularly in lower- and middle-income countries (LMICs) such as Pakistan. Central and southern Asia account for 17% of all maternal deaths worldwide with maternal mortality rates for southern Asia estimated to be 134 per 100,000 live births¹. Complications of pregnancy and childbirth remains the leading cause of death and disability for childbearing women in Pakistan². Preterm birth (born before 37 weeks'

¹Division of Food, Nutrition and Dietetics, School of Biosciences, University of Nottingham, Loughborough LE12 5RD, UK. ²Aga Khan University Hospital, Stadium Road, Karachi 74800, Pakistan. ³School of Medicine, Royal Derby Hospital Centre, University of Nottingham, Translational Medical Sciences Unit, Derby DE22 3DT, UK. ^{\Bigge}email: matthew.elmes@nottingham.ac.uk gestation) is the second leading cause of death under 2 years of age worldwide and is a major concern to global policy makers³. PTBs disproportionately affect LMICs with more than 60% occurring in Africa and South Asia⁴. Rates in Pakistan exceed 15%, making them the top 10 highest globally for PTB⁴. LBW (<2500g) rates are found to be 12.6% in Pakistan and seen as one of the highest LBW rates globally⁵. Both PTB and LBW increase the risk of the offspring developing non-communicable diseases including hypertension, heart disease, and type 2 diabetes in their adult lives⁶.

Despite caesarean sections improving maternal and foetal outcomes where necessary, the World Health Organization (WHO) has stated that there is no additional benefits when CS rates increase above 10–15%⁷. A recent study estimated CS rates in Southern Asia to be 19%⁸, with a reported 19.6% CS rate in 2018 for Pakistan, far exceeding the WHO recommendations⁹. CS can affect current and future pregnancies as well as having implications for the offspring. Several cohort studies have found an increased risk of severe acute maternal morbidity, including haemorrhage, hysterectomy, uterine rupture, and obstetric shock¹⁰. Subsequent pregnancy following a CS is also associated with an increased risk of stillbirth, premature delivery, uterine rupture and abnormal placentation¹⁰. Offspring born via CS compared to those delivered vaginally also face significantly different short term and long-term health outcomes. Short-term risks include altered immune development, allergy, asthma and reduced gut microbiome diversity¹⁰. In later adult life, those born via CS are at greater risk of developing adiposity, hypertension, altered liver function, neurological and stress related problems¹⁰.

South-Asia also has some of the highest rates of NCDs globally and often described as an epidemic⁶. Within Pakistan, studies have found a high burden of NCDs in urban¹¹ and semi-urban settings¹². In the South Asian mega city, Karachi, 8% of the population are diabetic and 18% hypertensive. Furthermore, 39% of the population have been determined to be pre-hypertensive and 40% pre-diabetic, emphasising that the burden will only increase further¹¹. This widespread occurrence of NCDs not only affects older¹² generations, but also spans the entire population including women of reproductive age¹³. A study with a specific focus on women from the Bhimber District in the north-east of Pakistan found that a total of 6% of girls and women within the population have a NCD with diabetes, high blood pressure and asthma being in the top 10 most common NCDs identified¹⁴.

Not only do adverse birth outcomes put the adult offspring at greater risk of developing NCDs but there is some evidence mothers with pre-existing NCDs are at greater risk of delivering premature and LBW babies³⁶. This creates an intergenerational cycle causing negative health impacts throughout the population. A recent scientometric analysis of births in Pakistan identified priorities' to address their poor maternal and infant health outcomes. The suggested outcome was that focus should be on identifying the key factors affecting maternal and infant morbidity but also the early life causes and predictors of NCDs to understand the impact, but also to identify new ways to address the problem⁶. Currently, Pakistan is not on track to meet the recommended improvements to reduce maternal and infant morbidity and mortality⁶. Due to population growth and limited resources, the situation seems to be worsening. Maternal health is the key to improving wellbeing today and for the future¹³. A full understanding of the drivers of adverse pregnancy outcomes are required to help to break the intergenerational cycles and improve the health of the Pakistan population. With the combined high burden of NCDs and adverse pregnancy outcome rates that Pakistan currently faces and very little research investigating the effect of a mother exhibiting multiple NCDs on birth outcomes, an overview of the problem is required. The current study used logistic regression to explore the effect of the common NCDs¹¹, pre-gestational diabetes Type 1 and Type 2, hypertension, asthma and thyroid disorder on adverse pregnancy outcomes in a cohort of Pakistani women. This study will give us a clearer idea of why premature birth and CS rates are so high within Pakistan but also what influence NCD's have on the risk. The hypothesis the study aims to investigate is that NCDs will increase the risk of adverse pregnancy outcomes.

Methods

Participants and data

The data used in the analysis is from a retrospective cohort study that took place at Aga Khan University Hospital, Pakistan. This study was performed in accordance with the relevant guidelines and regulations from the Institutional Ethics Review Committee (IERC) and involved analysis of pre-existing secondary data from participants providing informed consent for its use and did not involve any direct participant interaction. All participant data was anonymised and analysed in an aggregated form to ensure the privacy of the participants involved. Therefore, the research was exempted from ethical approval by the IERC at Aga Khan University. The cohort consists of pregnant women, admitted to the obstetrics department that gave birth between 2015 and 2016. The data collected comprised of maternal age, marital status and socioeconomic status. Participant body mass index (BMI) was calculated using height and weight records prior to pregnancy. A detailed medical history including details of their NCDs, the duration of these diseases and obstetric information from previous pregnancies were retrieved (live births, miscarriages, ectopic pregnancies, induced abortions, caesarean sections, stillbirths). For the current pregnancy very detailed obstetrical information was also recorded (gestational age at delivery, labour and delivery types, delivery outcome, medical and obstetric complications, infections, ICU/critical care admissions, duration of hospital stays, birthweight, APGAR scores, gender, birth injuries and any other anomalies). Women were included in the study if they had at least one of the following pre-existing NCDs: diabetes Type 1 and Type 2, hypertension, asthma and thyroid disorder. 857 records were available. All of those with missing information were excluded leaving, 817 subjects that were included in the final analysis. Non-communicable disease burden was characterised by summing the number of diseases an individual had.

Variables

The primary aim of this study was to look at the effect of NCDs on pregnancy outcomes, so premature birth (before 37 weeks/37 + weeks gestational age at delivery), type of labour (spontaneous, elective CS, emergency

CS or Induction) and birth weight (g) were chosen as the outcome variables. The following confounding variables were chosen based on existing knowledge of an interaction with our outcome variables, these included maternal age (years); BMI (kg/m²); gravida (number of live births + number of still births), CS and preterm births; pre-eclampsia (yes/no) ; sex of offspring (male/female); birth weight (g) and gestational age at delivery (weeks—not used in preterm).

Statistical analysis

All statistics were done in IBM SPSS Statistics program V.27 and figures produced in GraphPad Prism 7. Frequency tables, percentages and means were utilised to present demographic information on previous and current birth data. For categorical variables, crosstabs were produced indicating the frequency and proportion of women with each NCD for all pregnancy outcomes. Crude odds ratios (cOR) were calculated for premature birth and type of labour (with spontaneous birth used as the reference category). Chi-squared tests were used to determine if there was a significant association. Multinomial logistic regression models were then run to produce the adjusted ORs (aOR) including all NCDs and confounding variables for preterm birth and type of labour outcomes. Means and standard deviations were calculated, and independent sample t-tests were run for birth weight and each NCD group. A general linear model including all NCDs and confounding variables was run for birthweight to adjust for these confounders.

Ethics approval and consent to participate

As the study involved human subjects not involved directly, and with no intervention the Institutional Ethics Review Committee at Aga Khan University issued and approved an exemption letter for full ethics review prior to the study commencing.

Results Demographics

A total of 817 women delivered 817 singleton babies over the 2 year period. Demographics and previous birth data are shown in Table 1. The vast majority of women were married, housewives aged between 28 and 36, classified as obese from the South Asian BMI classifications. Geographical location was used to determine socioeconomic status and 99.8% of the women were determined to have satisfactory status. A satisfactory socioeconomic status was classified as individuals being able to afford to pay for their care in the private not-for-profit institution and being of upper or middle-income status living in affluent areas of the city and its outskirts.

The prevalence of different non-communicable health conditions among the surveyed population is outlined in Table 2. Type 1 and 2 diabetes was present in 2.4% and 11.6% of individuals respectively. Hypertension was prevalent in 18.7% of admitted patients, whereas asthma and thyroid disorders affected 33.4% and 46% of the population. Regarding the overall burden of NCDs, 88.4% of admitted obstetric patients had one NCD, whereas 11.7% were observed to make up individuals who had two or three NCDs.

The current birth data is also shown in Table 2. Sex of the offspring, were equally matched with admitted patients giving birth to 48.6% female and 51.4% male offspring. A number of babies were born prematurely, 0.6% were born before 28 weeks gestation, whereas, 1.6% born between 28 and 31 weeks gestation and a further 22.5% between 32 and 36 weeks of age. The majority of babies were born at 37 weeks or later (75.3%) and pre-eclampsia was reported in 4.4% of all pregnancies.

Preterm labour

Of the 817 women included in the study, 201 women (24.6%) delivered before 37 weeks gestational age so were classified as preterm. The proportion of term and preterm births for each disease is shown in Table 3. Both type 2 diabetes and hypertension significantly increased the risk of preterm birth (Table 3). The presence type 2 diabetes increased the crude odds ratio (cOR) of delivering preterm by 2.5 fold and hypertension 1.5 fold respectively. However, asthma was found to significantly reduce the crude risk of delivering preterm, nearly halving the odds of delivering preterm if the mother was asthmatic with a cOR of 0.58 (Table 3). Interestingly, neither thyroid disorder nor type 1 diabetes had a significant effect on preterm birth. The final logistic regression model including all NCDs and accounting for confounding variables identified that the adjusted odds ratio (aOR) for type 2 diabetes still remained significant increasing the odds of delivering prematurely twofold (aOR = 2.07, P < 0.05). Hypertension however was no longer significant after confounding variables were considered (Fig. 1). Interestingly the protective effect of asthma also remained significant halving the odds of a preterm birth (aOR = 0.49, P < 0.05), (Fig. 1).

Type of labour

Of the 817 women in the study, 163 (19.9%) had a spontaneous birth, 281 (34.4%) had an elective CS, 269 (32.9%) had an emergency CS and 104 (12.7%) were induced (see Table 4). Type 1 diabetes could not be included in the model as the low numbers created unexpected singularities in the hessian matrix and so all those with type 1 diabetes were excluded from this analysis. Type 2 diabetes was found to have the greatest significant effect on type of labour increasing the odds by over twofold for elective CS, emergency CS and induced birth compared to spontaneous birth (Table 4). Hypertension also increased the risk of CS births by over twofold (Table 4). However, asthma decreased the risk of emergency CS and labour induction (Table 4). In contrast, thyroid disorder had no significant effect on the type of labour participants experienced. After adjusting for confounding variables type 2 diabetes (aOR = 3.56 P < 0.05), hypertension (aOR = 3.14, P < 0.05) and asthma (aOR = 3.89, P < 0.05) were all found to significantly increase the odds of elective CS by over threefold (Fig. 2a), however, labour induction and CS were unaffected by the different NCDs (Fig. 2b,c).

Information on mothers		F (%)		
	37+	100 (12.2%)		
Age (mean =30.8)	28-36	505 (61.9%)		
	<27	212 (25.9%)		
Marital status	Divorced	5 (0.6%)		
Marital status	Married	812 (99.4%)		
O	Employed	64 (7.8%)		
Occupation	Housewife	753 (92.2%)		
Coningeneration atota	Satisfactory	815 (99.8%)		
Socioeconomic status	Not Satisfactory	2 (0.2%)		
	Underweight	22 (2.7%)		
D) (I (Normal	102 (12.5%)		
BMI (mean = 28.6)	Overweight	248 (30.4%)		
	Obese	445 (54.5%)		
Previous live births history				
	No live births	279 (34.1%)		
	One live birth	251 (30.7%)		
Live Births	Two live births	153 (18.7%)		
	Three live births	91 (11.1%)		
	Four or more live births	44 (5.3%)		
	No previous miscarriages	558 (68.3%)		
	One previous miscarriage	156 (19.1%)		
Miscarriages	Two previous miscarriages	61 (7.5%)		
	Three or more previous miscarriages	42 (5.2%)		
Patania manana in	No ectopic pregnancies	804 (98.4%)		
Ectopic pregnancies	One or more ectopic pregnancies	13 (1.6%)		
	No previous stillbirths	784 (96%)		
Stillbirths	One previous stillbirth	27 (3.3%)		
	Two or more previous stillbirths	6 (0.7%)		
To local data at a	No induced abortions	796 (97.4%)		
Induced abortions	One or more induced abortions	21 (2.5%)		
	No previous CS	493 (60.3%)		
Caesarean Sections	One previous CS	176 (21.5%)		
Caesarean Sections	Two previous CS	92 (11.3%)		
	3 or more previous CS	56 (6.8%)		
	No previous PTB	737 (90.2%)		
Preterm	One previous PTB	68 (7.1%)		
	Two or more previous PTB	22 (2.7%)		

Table 1. Demographic information, previous birth history for all 817 women included in the analysis. Count(F) and percentage of all women shown for each category and mean for maternal age, BMI.

Birthweight

Mean birthweight was 2839g with 211 (25.5%) classed as having a low birthweight (2500g and below) and 10 (1.2%) as macrocosmic (above 4000g). Women with type 1 diabetes exhibited a significantly higher mean birthweight of $3254 \pm 472g$ compared to $2833 \pm 588g$ (P = 0.002). This remained significant after adjusting for confounding factors and all other NCDs in a generalised linear model (F = 14.77 *P* < 0.001) (Table 5). Birthweight was not significantly affected by any other NCD.

Discussion

NCDs have been shown on multiple occasions to have negative implications on birth and pregnancy outcomes^{1,15–17}. This study provides evidence that NCDs increase the risk of some negative outcomes including preterm birth, elective CS and induced birth but also that asthma is associated with a significant decrease in the risk of PTB.

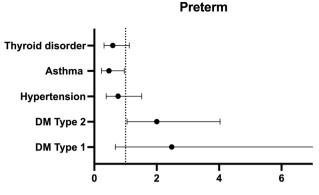
Nearly a quarter (24.7%) of the births in this study were premature (before 37 weeks) which fits the current landscape, with Pakistan being identified as one of the top 10 countries in the world for high PTB rates¹⁸. Recent research identified PTB rates to be approximately 22% for the whole country and when broken down by province found rates of 22.5% for the Sindh province, which is where the hospital providing data for the current study is located¹⁹. Only type 2 diabetes was found to significantly increase the risk of PTB. Studies based in Japan, Spain

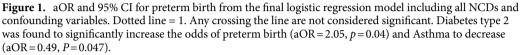
NCDs		Number of women (%)
Diabetes type 1	Yes	20 (2.4%)
Diabetes type 1	No	797 (97.6%)
Diabetes type 2	Yes	95 (11.6%)
Diabetes type 2	No	722 (88.4%)
Hymortansian	Yes	153 (18.7%)
Hypertension	No	664 (81.3%)
Asthma	Yes	273 (33.4%)
Astillia	No	544 (66.6%)
Thyroid disorder	Yes	376 (46%)
Inyrold disorder	No	441 (54%)
	One NCD	722 (88.4%)
Burden	Two NCDs	83 (10.2%)
	Three NCDs	12 (1.5%)
Current birth data		
Sou of offerning	Female	397 (48.6%)
Sex of offspring	Male	420 (51.4%)
	Less than 28	4 (0.6%)
Contational and at delivery (Mann 27)	28-31	13 (1.6%)
Gestational age at delivery (Mean = 37)	32-36	183 (22.5%)
	37+	616 (75.3%)
Dra estamacia	Yes	36 (4.4%)
Pre-eclampsia	No	78 (95.6%)

Table 2. Non-communicable disease prevalence and current birth data for all 817 women included in the analysis. NCD burden was calculated by how many NCDs each woman had. Count and percentage of all women shown for each category and mean calculated for gestational age at delivery.

	Preterm	reterm Term cOR		P value			
Diabetes type 1							
Yes	4 (20%)	16 (80%)	1.31	0.629			
No	197 (24.7%)	600 (75.3%)					
Diabetes type 2							
Yes	40 (42.1%)	55 (57.9%)	2.52	P<0.001			
No	161 (22.3%)	561 (77.7%)					
Hypertension							
Yes	49 (32%)	104 (68%)	1.58	P<0.05			
No	152 (22.9%)	512 (77.1%)					
Asthn	na						
Yes	50 (18.3%)	223 (81.7%)	0.58	P<0.01			
No	151 (27.8%)	393 (72.2%)					
Thyroid disorder							
Yes	89 (23.7%)	287 (76.3%)	1.09	0.568			
No	112 (25.4%)	329 (74.6%)					

and the UK corroborate this by also finding type 2 diabetes to increase risk of preterm birth however these also found type 1 to increase the risk also findings^{20–23}. A linear relationship between fasting plasma glucose and negative pregnancy outcomes (including PTB) has been shown in China²³. However, it is also worth noting that type 2 diabetes also increased the crude risk ratio for elective CS and induced birth by over threefold (cOR = 3.44 and cOR = 3.26 respectively). This is not surprising as clinical management of diabetes in pregnant mothers is suggested to induce labour at 40 + 6 weeks when no other complications are present but with metabolic problems it is suggested to deliver at 37–38 weeks gestation. This is further encouraged due to Pakistan being a resource poor setting and to avoid unexplained uterine death, it's advised to not exceed 40 weeks, even with women with controlled diabetes²⁴. Of the 40 women who had type 2 diabetes and delivered preterm, 13 had elective CS and 2 were induced. 21 of the women had an emergency CS. Even in countries such as Australia where prenatal care





		Type of labour									
NCD		Spontaneous	Elective CS			Emergency CS			Induction		
		Count (proportion)	Count (proportion)	cOR	P value	Count (proportion)	cOR	P value	Count (proportion)	cOR	P value
Diabetes Type 1	Yes	0 (0%)	7 (35%)			12 (60%)			1 (5%)		
	No	163 (20.4%)	274 (34.3%)			257 (32.2%)	1		103 (12.9%)	1	
Diabetes Type 2	Yes	9 (9.5%)	40 (42.1%)	2.84	P<0.01	33 (34.7%)	- 2.38	P<0.05	13 (13.7%)	- 2.44	P<0.05
	No	154 (21.3%)	241 (33.4%)			236 (32.7%)			91 (12.6%)		
Hypertension	Yes	17 (11.1%)	57 (37.3%)	- 2.19	P<0.01	60 (39.2%)	- 2.47	P<0.01	19 (12.4%)	- 1.92	0.071
	No	146 (22%)	224 (33.7%)			209 (31.5%)			85 (12.8%)		
Asthma	Yes	62 (22.7%)	107 (3.2%)	1.01	0.993	77 (28.2%)	- 0.65	P<0.05	27 (9.9%)	0.57	P<0.05
	No	101 (18.5%)	174 (32%)			192 (35.3%)			77 (14.1%)		
Thyroid disorder	Yes	81 (21.5%)	121 (32.2%)	0.74	0.134	121 (32.2%)	- 0.82	0.342	55 (14.6%)	- 1.13	0.611
	No	82 (18.6%)	162 (36.7%)		0.134	148 (33.6%)			49 (11.1%)		

Table 4. Showing the count and proportion for each type of labour and the crude odds ratios (cOR) without accounting for confounding factors. Type 1 diabetes was excluded from analysis due to the low numbers preventing the model to determine statistical significance.

.....

is readily available, glycaemic control is well managed and with specialist care, type 2 diabetes remains a risk for several negative pregnancy outcomes¹⁶. Soholm et al. 2021 found pre-eclampsia and foetal asphyxia to be the main reasons for delivering preterm in diabetic pregnancies²⁵.

One of the most important and interesting findings of the current study is that asthma was associated with a decreased risk of PTB by over half with an aOR of 0.47. This contrasts with the published literature, where evidence suggests there is no significant association with maternal asthma and preterm birth²⁶. However, it was found to decrease preterm risk when asthma was managed properly²⁷. Management and control of asthma during pregnancy seems to be an extremely important factor in decreasing the risk of adverse pregnancy outcomes. Well controlled asthma has been proven to reduce exacerbations during pregnancy, improving maternal and foetal outcomes²⁸. Where asthma was found to increase the risk of preterm birth, it was evident that mothers treated for asthma had a reduced risk of delivering prematurely compared to those untreated²⁹. The type of medication used to treat asthma has been found to significantly effect PTB extremes, Oral corticosteroids have been linked to preterm birth < 32 weeks, short-acting Beta-adrenergic-agonists to births < 37 weeks and < 32 weeks respectively but inhaled corticosteroids associated with a reduced PTB rate³⁰.

Poorly managed asthma can lead to foetal hypoxia and stress leading to release of cortisol releasing hormone and inflammatory cytokines, which can trigger PTB. Protection against this with well-managed asthma and inhaled corticosteroids, in particular, suggests a protection against inflammation and asthma³⁰. The current study had no information on the type of medication pregnant women with asthma were receiving so this could not be accounted for in the analysis. It is important to note that there are many factors that impact on PTB ranging from socioeconomic status to obstetrical and gynaecological history with complex interactions of mother, foetus and environment that are all indirect and so can be difficult to unravel^{31,32}. Low maternal weight, previous preterm deliveries, anaemia and physical and emotional stress are factors that have been identified to be associated with the risk of preterm birth in Pakistan³³. Epidemiological factors such as young maternal age, older paternal age and shorter pregnancy intervals have been identified as risk factors for PTB, along with environmental factors

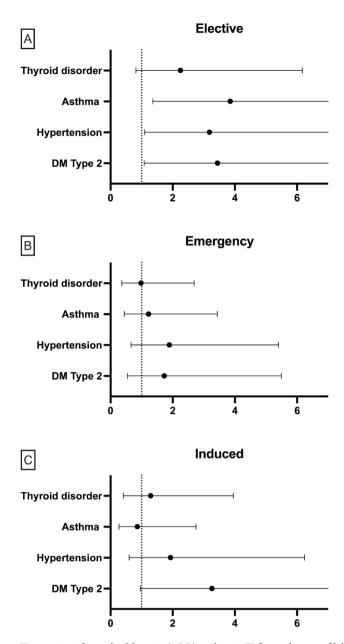


Figure 2. Adjusted odds ratio (aOR) and 95% CI for each type of labour (**A**) Elective CS, (**B**) Emergency CS and (**C**) Induced birth compared to spontaneous birth from the final logistic regression model including all NCDs and confounding variables. Dotted line = 1. Any that cross the dotted line are not considered significant. Diabetes type 2, Asthma and hypertension all significantly increase the odds of elective CS.

.....

such as infections, excessive alcohol use and smoking³². Nutrition and diet are also likely to have a big impact particularly as research provides evidence that a diet higher in omega 6 PUFA increases the risk of PTB³⁴.

Those with type 1 diabetes were found to have a significantly higher birthweight than those without. Previous studies have also found type 1 diabetes to increase birthweight to the greatest extent in comparison to type 2 and gestational, relative to pregnancies without diabetes³⁵. This has been shown to be influenced by both gly-caemic status and placental health, with suboptimal glucose levels and healthy placentas producing the heaviest babies³⁶ and by maternal BMI³⁷. Potential factors related to this include hyperinsulinemia in the fetus (induced by fetal hyperglycaemia or maternal hyperglycaemia), glycaemic control, reduced plasma ghrelin levels and some conflicting evidence that leptin levels are involved³⁸. Despite 25.5% of the women in this study delivering LBW offspring, none of the NCDs looked at exhibited any significant associations with lower birthweights. Another study based in Pakistan found significant variation of LBW incidence within specific sociodemographic groups including maternal health indicators, pregnancy history and geo-demographic factors³⁹.

It was also evident from the current study that nearly all of the NCDs investigated increased the risk of elective CS. Several other studies are in agreement where hypertension^{40–42}, diabetes^{43,44}, thyroid issues¹⁵ and asthma^{1,27} were found to increase operative deliveries. Similar studies also based in Pakistan have found the same NCDs

		Birthweight (g) Mean +/-SD	T-test	GLMF	P value	
Diabetes Type 1	Yes	3254 ± 472	P = 0.002	14.77	P<0.001	
Diabetes Type I	No	2833 ± 588	1 - 0.002	14.77	1 < 0.001	
Diabetes Type 2	Yes	2783 ± 676	P = 0.294	1.06	0.3	
Diabetes Type 2	No	2858 ± 572	1 - 0.294			
Hypertension	Yes	2776 ± 655	P = 0.12	1.75	0.19	
	No	2858 ± 572	r = 0.12		0.19	
Asthma	Yes	2871 ± 552	P = 0.33	1.49	0.22	
	No	2829 ± 606	r = 0.33			
Thyroid disorder	Yes	2822 ± 563	P=0.35	2.59	0.11	
	No	2860 ± 610	r = 0.55	2.39	0.11	

Table 5. Showing the mean birthweight \pm standard deviation (g) for each disease group. Independent Ttests were performed for each group to determine significant differences. A Generalised linear model wasperformed including all NCDs and confounding variables. Those in bold remained significant.

to be risk factors for increased CS but often these are grouped under the term "pregnancy complications" and included diabetes, hypertension, respiratory disorders and thyroid problems that were also grouped with other issues such as cardiac problems and anaemia^{9,45}. Interestingly there was no significant association found with emergency CS or the NCDs within the current study, however, it is key to note that the previously mentioned studies did not differentiate between elective and emergency CS so it is difficult to make precise comparison.

A final yet very important finding of the current study is the large number of CS being carried out. Over half the women gave birth via an operative delivery, at 67.5% with elective CS (34.3%) being the most popular type of delivery, followed closely by emergency CS (33.2%). These rates vary hugely in different studies all within Pakistan-ranging from as low as 14%⁹ up to 21.4%⁴⁶, 34%⁴¹ and 69.7%⁴⁵. This variation in CS rate depends on the characteristics of the region or hospital each study was carried out. Many studies have found higher socioeconomic standing, more urban areas⁴⁵ and private hospitals to be significant risk factors for CS^{9,47}. In other countries such as India the same trend persists⁴⁸. It is also worth noting the rates here may be inflated due to all the women having an NCD so could impact clinical decisions. Regardless, the rates in this study far exceed the maximum 15% recommended by the World Health Organization. There are several hypothesised drivers of high CS rates including private health care and general lack of education and opinion on the risks associated with CS. To try and unravel the reasons behind high CS rates, one study via a questionnaire asked women about their knowledge and influences for why they may choose to have a CS. All women said they would have a CS if their physician recommended it⁴⁵. Reasons for mothers favouring CS over other types of birth without medical indication have been documented as being a fear of labour pain, pelvic floor damage and repercussions and it's often perceived in these women to be safer for them and the baby as it can be portrayed as easier and more convenient. For healthcare practitioners, a fear of being sued for malpractice and to a much lesser extent convenience and planning are drivers behind agreeing to an elective. In many private health care settings, there are increased numbers of CS compared to the public sector if CS can generate more revenue for the hospital. Furthermore, in resource poor settings, lack of skilled professionals has been attributed to the high rates of CS in tertiary care hospitals49.

Antenatal care is also an important factor in looking at the drivers behind adverse pregnancy outcomes. Studies have found that a lack of ante-natal care to be a risk factor for PTB⁵⁰ and to be important for identifying the risk of PTB and influencing factors³². The WHO recommends at least 4 ante-natal visits and less than this has been found to significantly increase risks of CS in Pakistan⁹. This could be due to the fact that conditions such as NCDs can be captured and managed effectively with appropriate advice form physicians and so improve birth outcomes and decrease the need for operative deliveries. For example, identifying exacerbations of diseases, the onset of gestational conditions such as pregnancy-induced hypertension and proper management of existing conditions like asthma²⁷ are all important for reducing poor paediatric outcomes. Unfortunately, we didn't have any information provided on ante-natal care of women involved in the study, but it would have been an interesting variable to include.

This study has limitations. The data collected was from only sampling from one geographical area and hospital, potentially reducing the generalisability of the study. Pakistan has a privatised health care system and CS rates can often be higher. However, Aga Kahn University hospital is a non-profit hospital that has 4 secondary care facilities in Karachi and Hyderabad which receive a large number of referrals from urban and rural areas of the Sindh and other provinces and referrals for specialised treatment could potentially cause the high number of operative deliveries. Finally, all the women selected for the study had a previous NCD recorded so there was no control group for comparison. This was adjusted accordingly in the final logistic regression models by accounting for all NCDs as each NCD was included. The retrospective nature of the study meant several women had missing information and the data cannot determine cause and effect.

In conclusion, this study is unique in the fact that it includes a range of NCDs separately within our logistic regression model, which to our knowledge has not been done before. Overall, NCDs did effect pregnancy outcomes within this cohort in both negative and positive ways. Type 2 diabetes was found to increase the risk of PTB, whereas asthma was associated with a decreased risk of PTB. Three out of the five NCDs increased the risk of elective CS, however, emergency CS was not affected by any of the NCDs. Thyroid disorder was not found to be

associated with any outcomes investigated. Further work is needed to determine the specific mechanisms behind each significant association found and more work is needed to understand the drivers behind the extremely high CS rates.

Data availability

The datasets used and/or analysed during the current study are available from the corresponding author on reasonable request.

Received: 26 May 2023; Accepted: 31 December 2023 Published online: 05 January 2024

References

- Fazel, N. et al. Prospective cohort study of pregnancy complications and birth outcomes in women with asthma. Arch. Gynecol. Obstet. 298(2), 279–287 (2018).
- 2. Mumtaz, Z. *et al.* Improving maternal health in Pakistan: Toward a deeper understanding of the social determinants of poor women's access to maternal health services. *Am. J. Public Health* **104**(1), S17 (2014).
- 3. Howson, C. P., Kinney, M., Lawn, J. Born too soon preterm birth action group. Born too soon: The global action report on preterm birth. Reproductive health. 10(S1) (2013).
- 4. World Health Organisation. The Global Action Report on Preterm Birth Born Too Soon. (2012).
- 5. Pusdekar, Y. V. *et al.* Rates and risk factors for preterm birth and low birthweight in the global network sites in six low- and low middle-income countries. *Reprod. Health* **17**, 1 (2020).
- 6. Waqas, A. et al. A scientometric analysis of birth cohorts in South Asia: Way forward for Pakistan. PLoS One 15(7), e0235385 (2020).
- 7. World Health Organisation. Appropriate technology for birth. Lancet 326(8452), 436-437 (1985).
- Betran, A. P., Torloni, M. R., Zhang, J. J., Gülmezoglu, A. M. WHO statement on caesarean section rates. Vol. 123, BJOG: An Int. J. Obstetr. Gynaecol. (2016).
- Amjad, A. et al. Trends of caesarean section deliveries in Pakistan: Secondary data analysis from Demographic and Health Surveys, 1990–2018. BMC Preg. Childbirth 20(1), 1–13 (2020).
- Sandall, J. et al. Short-term and long-term effects of caesarean section on the health of women and children. Lancet 392, 1349–1357 (2018).
- 11. Khan, F. S. *et al.* The burden of non-communicable disease in transition communities in an Asian megacity: Baseline findings from a cohort study in Karachi, Pakistan. *PLoS One* **8**(2), e56008 (2013).
- Naseem, S., Khattak, U. K., Ghazanfar, H. & Irfan, A. Prevalence of non-communicable diseases and their risk factors at a semiurban community, Pakistan. Pan Afr. Med. J. https://doi.org/10.11604/pamj.2016.23.151.8974 (2016).
- 13. Hussein, J. Non-communicable diseases during pregnancy in low and middle income countries. Obstet. Med. 10(1), 26 (2017).
- Jabeen, N. & Malik, S. Prevalence of congenital anomalies and non-communicable diseases in women of age 12–75 years in District Bhimber, Azad Jammu and Kashmir Pakistan. *Iran. J. Publ Health.* 43(1), 42–49 (2014).
- 15. Kiran, Z. *et al.* Maternal characteristics and outcomes affected by hypothyroidism during pregnancy (maternal hypothyroidism on pregnancy outcomes, MHPO-1). *BMC Preg. Childbirth* **19**(1), 1 (2019).
- Abell, S. K. et al. Impact of type 2 diabetes, obesity and glycaemic control on pregnancy outcomes. Aust. N. Zealand J. Obstetr. Gynaecol. 57(3), 308–314 (2017).
- Poudel, K. *et al.* Hypertensive disorders during pregnancy (Hdp), maternal characteristics, and birth outcomes among Japanese women: A hokkaido study. *Int. J. Environ. Res. Public Health* 18(7), 3342 (2021).
- Blencowe, H. *et al.* Articles National, regional, and worldwide estimates of preterm birth rates in the year 2010 with time trends since 1990 for selected countries: a systematic analysis and implications. *Lancet* 379, 2162–2172 (2012).
- 19. Hanif, A., Ashraf, T., Pervaiz, M. K. & Guler, N. Prevalence and risk factors of preterm birth in Pakistan. J. Pak. Med. Assoc. 70(4), 577–582 (2020).
- 20. Yokomichi, H. *et al.* Gestational age, birth weight, and perinatal complications in mothers with diabetes and impaired glucose tolerance: Japan Environment and Children's Study cohort. *PLoS One* **17**(6), e0269610 (2022).
- López-De-andrés, A. et al. A population-based study of diabetes during pregnancy in Spain (2009–2015): Trends in incidence, obstetric interventions, and pregnancy outcomes. J. Clin. Med. 9(2), 582 (2020).
- Murphy, H. et al. Characteristics and outcomes of pregnant women with type 1 or type 2 diabetes: A 5-year national populationbased cohort study. Lancet Diab. Endocrinol. 9(3), 153–164 (2021).
- 23. Wei, Y. et al. Preconception diabetes mellitus and adverse pregnancy outcomes in over 64 million women: A population-based cohort study in China. PLoS Med. 16(10), e1002926 (2019).
- 24. Pal, S. A. & Ali, M. I. Management of labour in pregnancy complicated by diabetes. J. Pak. Med. Assoc. 66(91), S85 (2016).
- 25. Søholm, J. C. *et al.* Potentially modifiable risk factors of preterm delivery in women with type 1 and type 2 diabetes. *Diabetologica* 64, 1939–1948 (2021).
- Enriquez, R. et al. Effect of maternal asthma and asthma control on pregnancy and perinatal outcomes. J. Allergy Clin. Immunol. 120(3), 625–630 (2007).
- Bonham, C. A., Patterson, K. C. & Strek, M. E. Asthma outcomes and management during pregnancy. Chest 153(2), 515–527 (2018).
- Vanders, R. L. & Murphy, V. E. Maternal complications and the management of asthma in pregnancy. Women's Health 11, 183–191 (2015).
- 29. Kemppainen, M. et al. Maternal asthma is associated with increased risk of perinatal mortality. PLoS One 13(5), e0197593 (2018).
- Davies, G., Jordan, S., Thayer, D., Tucker, D. & Humphreys, I. Medicines prescribed for asthma, discontinuation and perinatal outcomes, including breastfeeding: A population cohort analysis. *PLoS One* 15(12), e0242489 (2020).
- 31. Goffinet, F. Primary predictors of preterm labour. BJOG Int. J. Obstetr. Gynaecol. 112, 38-47 (2005).
- 32. Murphy, D. J. Epidemiology and environmental factors in preterm labour. Best Pract. Res. Clin. Obstetr. Gynaecol. 21, 773-789 (2007).
- 33. Baig, S. A. *et al.* Preterm birth and its associated risk factors: A study at tertiary care hospitals of Karachi, Pakistan. J. Pak. Med. Assoc. 63(3), 414 (2013).
- 34. Elmes, M. *et al.* Raised dietary n-6 polyunsaturated fatty acid intake increases 2-series prostaglandin production during labour in the ewe. *J. Physiol.* **562**(2), 583–592 (2005).
- Strøm-Roum, E. M., Jukic, A. M. & Eskild, A. Offspring birthweight and placental weight—does the type of maternal diabetes matter? A population-based study of 319 076 pregnancies. Acta Obstet. Gynecol. Scand. 100(10), 1885–1892 (2021).
- Bacon, S. et al. Can placental growth factors explain birthweight variation in offspring of women with type 1 diabetes?. Diabetologica 64(7), 1527–1537 (2021).

- Kong, L., Nilsson, I., Gissler, M. & Lavebratt, C. Associations of maternal diabetes and body mass index with offspring birth weight and prematurity. JAMA Pediatr. 173(4), 371–378 (2019).
- Ornoy, A., Recce, E. A., Pavlinkova, G., Kappen, C. & Miller, R. K. Effect of maternal diabetes on the embryo, fetus, and children: Congenital anomalies, genetic and epigenetic changes and developmental outcomes. *Birth. Defects Res. C Embryo Today* 105(1), 53–72 (2015).
- Badshah, S., Mason, L., McKelvie, K., Payne, R. & Lisboa, P. J. G. Risk factors for low birthweight in the public-hospitals at Peshawar, NWFP-Pakistan. BMC Public Health 8, 1 (2008).
- Kiran, T. S. U., Hemmadi, S., Bethel, J. & Evans, J. Outcome of pregnancy in a woman with an increased body mass index. BJOG 112, 768–772 (2005).
- 41. Iftikhar, T., Rizvi, U. S. & Ejaz, L. Evaluation of causes of increasing cesarean section in a tertiary care hospital. J. Sheikh Zayed Med. Col. 1(1), 7 (2021).
- Malhamé, I., Destiné, R., Jacquecilien, W., Coriolan, B. H., St-Loth, W., Excellent, M. C., *et al.* Prevalence and perinatal outcomes of noncommunicable diseases in pregnancy in a regional hospital in Haiti: A prospective cohort study. J Glob Health [Internet]. 2021 [cited 2023 Jan 16];11(04020). Available from: www.jogh.org.
- 43. Kitzmiller, J., Ferrara, A., Peng, T., Cissell, M., Kim, C. Diabetes in America. 3rd ed. Cowie C, Casagrande S, Menke A, editors. Vol. Chapter 5. (2018).
- 44. Mackin, S. T. et al. Diabetes and pregnancy: National trends over a 15 year period. Diabetologia 61(5), 1081–1088 (2018).
- 45. Rasool, M. F. *et al.* A cross-sectional study to assess the frequency and risk factors associated with cesarean section in Southern Punjab, Pakistan. *Int. J. Environ. Res. Public Health* **18**(16), 8812 (2021).
- 46. Hafeez, M. et al. Prevalence and indications of caesarean section in a teaching hospital. JIMSA 27(1), 15 (2014).
- Padmadas, S. S., Kumar, S., Nair, S. B., Kumari, A. Caesarean section delivery in Kerala, India: evidence from a National Family Health Survey [Internet]. 2000. Available from: www.elsevier.com/locate/socscimed.
- Singh, P., Hashmi, G. & Swain, P. K. High prevalence of cesarean section births in private sector health facilities- analysis of district level household survey-4 (DLHS-4) of India. *BMC Public Health* 18(1), 1 (2018).
- 49. Betrán, A. P., Temmerman, M., Kingdon, C., Mohiddin, A., Opiyo, N., Torloni, M. R., *et al.* Interventions to reduce unnecessary caesarean sections in healthy women and babies. Vol. 392, www.thelancet.com. (2018).
- Jiang, M., Mishu, M. M., Lu, D. & Yin, X. A case control study of risk factors and neonatal outcomes of preterm birth. *Taiwan J. Obstet. Gynecol.* 57(6), 814–818 (2018).

Acknowledgements

We thank the staff at the Department of Obstetrics & Gynaecology, AKU, Karachi for supporting the project.

Author contributions

R.K., R.Q. and I.S. contributed to the conception of the research and manuscript. I.S., S.Y. and R.Q. were involved in collection of the data. E.W. analysed the patient data and contributed to writing the original draft of the manuscript. E.W., M.E. and R.K. interpreted the data, wrote and contributed to the manuscript. E.W., M.E., R.K., R.Q. and I.S. contributed to the revising and editing process.

Funding

EW was supported by a BBSRC-DTP studentship. This work was supported by the Association of Physicians GB and Ireland.

Competing interests

The authors declare no competing interests.

Additional information

Correspondence and requests for materials should be addressed to M.E.

Reprints and permissions information is available at www.nature.com/reprints.

Publisher's note Springer Nature remains neutral with regard to jurisdictional claims in published maps and institutional affiliations.

Open Access This article is licensed under a Creative Commons Attribution 4.0 International License, which permits use, sharing, adaptation, distribution and reproduction in any medium or format, as long as you give appropriate credit to the original author(s) and the source, provide a link to the Creative Commons licence, and indicate if changes were made. The images or other third party material in this article are included in the article's Creative Commons licence, unless indicated otherwise in a credit line to the material. If material is not included in the article's Creative Commons licence and your intended use is not permitted by statutory regulation or exceeds the permitted use, you will need to obtain permission directly from the copyright holder. To view a copy of this licence, visit http://creativecommons.org/licenses/by/4.0/.

© The Author(s) 2024