scientific reports

Check for updates

OPEN Protein requirements of hair sheep raised in warm areas: a multi-study approach

Caio Julio Lima Herbster¹, Marcilio de Sousa Mendes¹, Alessandra Pinto de Oliveira¹, Marcos Inácio Marcondes², João Paulo Pacheco Rodrigues³, Luciano Pinheiro da Silva¹, Stefanie Alvarenga Santos⁴, Izabelle Auxiliadora Molina de Almeida Teixeira⁵, José Augusto Gomes Azevêdo⁶ & Elzania Sales Pereira¹

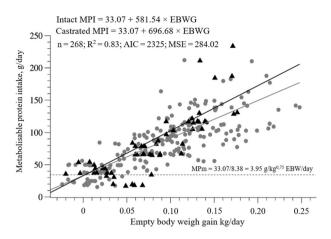
The protein requirements of hair sheep are a key factor in increasing profitability and decreasing the environmental impacts of nitrogen excretion. The objective of this study was to evaluate the protein requirements of hair sheep. A database with 382 individual records (269 intact and 113 castrated males) comprising information from 11 studies was used. The studies provided different levels of metabolisable protein intake (MPI) and of N retention, allowing the development of equations to predict the net protein (NP) and the metabolisable protein (MP) requirements. The efficiency of MP use for gain (k_{pq}) was calculated using the equation of daily protein retained against daily MPI above maintenance. The efficiency of MP use for maintenance (k_{pm}) was computed as the ratio between the NP for maintenance (NPm) and the MP for maintenance (MPm). The NPm (1.32 g/kg^{0.75} EBW) did not differ between sex. The k_{pm} was 0.34, and the k_{pq} was 0.25. The MPm estimated was 3.21 g/kg^{0.75} BW. Sex affects the protein requirements for gain (NPg). The protein requirements of hair sheep differ from those recommended by feeding systems for sheep. The equations provided herein may improve the optimisation of protein nutrition of sheep, thereby minimising the environmental impacts of sheep production.

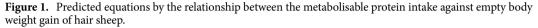
The determination of protein requirements of hair sheep is a key step in calculating the adequate protein supply. Hair sheep has significant importance in tropical regions^{1.} The knowledge of nutrient requirements and efficiency of utilization of feed resources is important to optimize productivity and achieve expected performance^{2,3}. In addition, it will allow food strategies and cost reduction in the formulation of diets. Nutrient requirements vary across species (NRC^{4,5} and CSIRO⁶), breeds and animal category⁷.

Accurate information regarding the protein requirements of hair sheep and the factors that affect⁸ them is essential to estimate the body protein content of growing hair sheep⁹. One of these factors is sex⁷, which may affect the tissue deposition and consequently differ in their body protein between castrated and intact males¹⁰. Intact males have a higher growth rate, with gain composition characterized by higher protein content¹¹. The effect of sex is not reported in the protein requirements for maintenance by the current feeding systems^{5,6}.

The protein requirements for male hair sheep raised in tropical area may be different from those suggested in feeding system, which were elaborated from experiments with wool animals in other conditions of temperature and climate. In addition, information regarding the protein requirements of hair sheep and the factors that affect them is essential to accomplish efficient diet formulation. Efforts have been made to determine the nutrient requirements of hair sheep, and several studies have been conducted at our institution to estimate the protein requirements for maintenance and growing. In this study we are using the meta-analytical approach to estimate the protein requirements for the maintenance and growing of intact and castrated males. Our hypothesis is that sex influences the protein requirements of male hair sheep. Therefore, the objective of this study was to determine protein requirements by using individual data in a multi-study approach.

¹Animal Science Department, Universidade Federal Do Ceara, 2977, Mister Hull Avenue, Fortaleza 60356000, Brazil. ²Department of Animal Science, Washington State University, Clark Hull, Pullman, WA 99163, USA. ³Animal Science Institut, Universidade Federal Rural do Rio de Janeiro, Km 07, BR 465 Highway, Seropédica 23890000, Brazil. ⁴School of Veterinary Medicine and Animal Science, Universidade Federal da Bahia, 500, Adhemar de Barros Avenue, Salvador 40170110, Brazil. ⁵Department of Animal, Veterinary and Food Sciences, University of Idaho, Twin Falls 83303-1827, USA. ⁶Department of Agricultural and Environmental Science, Universidade Estadual de Santa Cruz, Km 16, Jorge Amado Highway, Ilheus 45662900, Brazil. 🖾 email: elzania@hotmail.com





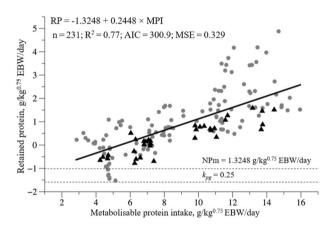


Figure 2. Predicted equation by the relationship between the retained protein against metabolisable protein intake of hair sheep.

Results

Metabolisable protein requirements for maintenance. Sex did not influence the intercept (P=0.1042) of the equation of metabolisable protein intake (MPI, g/day) against empty body weight gain (EBWG, kg/day), showing no difference between intact and castrated males for metabolisable protein requirements for maintenance (MPm). When we divided the intercept (33.07) of the equation by the average metabolic empty body weight (kg^{0.75} EBW) of our database (8.38 kg), the MPm value was 3.95 g/kg^{0.75} EBW/day (Fig. 1). However, the slope of the models was influenced by sex, generating two Eqs. (1) and (2):

$$Intact MPI = 33.07 + 581.54 \times EBWG \tag{1}$$

$$Castrated MPI = 33.07 + 696.68 \times EBWG$$
(2)

Net protein requirements for maintenance. Sex did not influence the net protein requirements for maintenance (NPm); thus, an equation was generated for both sex: Retained protein (RP) = $-1.3248 + 0.2448 \times MPI$ (*P*=0.1441) (Fig. 2). The NPm was 1.32 g/kg^{0.75} EBW/day (Fig. 2). The ratio between NPm and MPm generated a k_{pm} of 0.34.

Net protein requirements for weight gain. There was an effect of sex on net protein requirements for weight gain (NPg) only for the first slope of the equation (P=0.0006) (Fig. 3). Therefore, two Eqs. (3) and (4) without intercepts were fitted to determine the NPg (g/day) of intact and castrated males:

$$Intact NPg = 205.03 \times EBWG - 34.518 \times RE$$
(3)

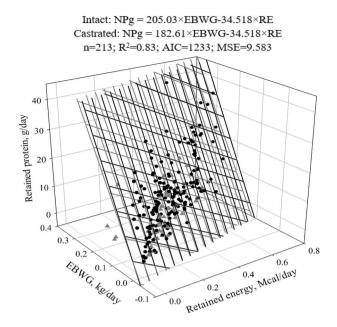


Figure 3. Predicted equations of net protein requirements for weight gain of intact and castrated males.

BW (kg)	FBW (kg)	EBW (kg)	ADG (g/ day)	EBWG (g/ day)	NPm (g/ day)	NPg (g/day)	MPm (g/ day)	MPg (g/ day)	TMP (g/ day)
10	8.77	6.23	0.100	0.091	5.20	14.74	15.58	58.95	74.53
10	8.77	6.23	0.150	0.136	5.20	22.68	15.58	90.72	106.31
10	8.77	6.23	0.200	0.181	5.20	30.74	15.58	122.96	138.54
20	18.08	14.44	0.100	0.091	9.78	11.37	29.27	45.46	74.73
20	18.08	14.44	0.150	0.136	9.78	18.13	29.27	72.52	101.79
20	18.08	14.44	0.200	0.181	9.78	25.11	29.27	100.44	129.70
30	27.39	22.65	0.100	0.091	13.70	8.47	41.02	33.88	74.90
30	27.39	22.65	0.150	0.136	13.70	14.22	41.02	56.89	97.91
30	27.39	22.65	0.200	0.181	13.70	20.27	41.02	81.10	122.11

Table 1. Protein requirements for intact males. *BW* body weight, *FBW* fasting body weight, *EBW* empty body weight, *ADG* average daily gain, *EBWG* empty body weight gain, *NPm* net protein requirements for maintenance, *NPg* net protein requirements for weight gain, *MPm* metabolisable protein requirements for maintenance, *MPg* metabolisable protein requirements for weight gain, *TMP* total metabolisable protein.

Castrated NPg =
$$182.61 \times EBWG - 34.518 \times RE$$
 (4)

The NPg and the metabolisable protein requirements for weight gain (MPg) were higher for intact males and decreased as body weight increased (Tables 1, 2). The NPg and MPg for intact males with 30 kg BW and an ADG of 150 g/day were 14.22 and 56.89 g/day, respectively. Castrated males had lower requirements (27%) compared to intact males, showing NPg and MPg of 11.18 and 44.70 g/day, respectively. The slope of Eq. (14) corresponds to a k_{pg} of 0.25.

Discussion

We understand that nutrient requirements of hair sheep raised in the tropics differ from those of sheep raised in temperate regions. Thus, there is a need to assess the protein requirements of these animals. The adequate estimation of protein requirements is an important factor in calculating the adequate supply of this nutrient. Sex is one of the factors that influence the chemical constituents of the animal's body¹² and, consequently, the nutritional requirements⁶. The protein requirement for growth is dependent on the content of fat-free dry matter in weight gain⁷. In our study the sex influenced the protein requirement for growth. Intact males deposit more fat-free body tissue than castrated, and therefore higher protein requirement for gain.

The metabolisable protein refers to the pool of amino acids (AA) absorbed by the animal^{5,6,13,14}. The quantity and quality of AA absorbed in the intestine are essential for all vital processes in the body. The use of crude protein intake to estimate protein requirements leads to greater prediction errors¹⁵ as it disregards the biological value of crude protein (CP)¹⁶ and the efficiency of microbial crude protein (MCP) synthesis¹⁷.

BW (kg)	FBW (kg)	EBW (kg)	ADG (g/ day)	EBWG (g/ day)	NPm (g/ day)	NPg (g/day)	MPm (g/ day)	MPg (g/ day)	TMP (g/ day)
10	8.77	6.23	0.100	0.091	5.20	12.71	15.58	50.82	66.41
10	8.77	6.23	0.150	0.136	5.20	19.63	15.58	78.54	94.12
10	8.77	6.23	0.200	0.181	5.20	26.68	15.58	106.71	122.29
20	18.08	14.44	0.100	0.091	9.78	9.33	29.27	37.34	66.61
20	18.08	14.44	0.150	0.136	9.78	15.08	29.27	60.34	89.60
20	18.08	14.44	0.200	0.181	9.78	21.05	29.27	84.19	113.45
30	27.39	22.65	0.100	0.091	13.70	6.44	41.02	25.76	66.78
30	27.39	22.65	0.150	0.136	13.70	11.18	41.02	44.70	85.72
30	27.39	22.65	0.200	0.181	13.70	16.21	41.02	64.85	105.86

Table 2. Protein requirements for castrated males. *BW* body weight, *FBW* fasting body weight, *EBW* empty body weight, *ADG* average daily gain, *EBWG* empty body weight gain, *NPm* net protein requirements for maintenance, *NPg* net protein requirements for weight gain, *MPm* metabolisable protein requirements for maintenance, *MPg* metabolisable protein requirements for weight gain, *TMP* total metabolisable protein.

In our study, the MPm requirement was $3.95 \text{ g/kg}^{0.75} \text{ EBW/day}$. Converting to the BW and fasting BW (FBW) basis, the values obtained were $3.26 \text{ g/kg}^{0.75} \text{ FBW/day}$ and $3.21 \text{ g/kg}^{0.75} \text{ BW/day}$, respectively. Our value ($3.21 \text{ g/kg}^{0.75} \text{ BW/day}$) is similar to that reported by Wilkerson et al.¹⁸ for beef cattle ($3.8 \text{ g/kg}^{0.75} \text{ BW/day}$). For growing goats, the value of 3.07 and $3.8 \text{ g/kg}^{0.75} \text{ BW/day}$ was observed by Luo et al.¹⁹ and Souza et al.²⁰, respectively. It is also interesting to note that the method we used to determine MPm is different from that used by the NRC⁵, in which the requirements were calculated from the sum of faecal, urinary, scurf and fibre losses. However, using the approach of Wilkerson et al.¹⁸, the NRC⁵ reports a MPm requirement equal to $2.51 \text{ g/kg}^{0.75}$ BW. Thus, the use of metabolisable protein intake would be more appropriate as it includes the AA truly available in the small intestine from MCP and rumen-undegradable protein (RUP), based on animal growth rather than nitrogen balance^{13,21}. Differences in MPm requirements can also be attributed to the biological value of dietary protein. Animals fed forages with a low nutritional value tend to retain low nitrogen (N) and, consequently, have high protein requirements²².

The estimated value of NPm was 1.32 g/kg^{0.75} EBW/day; converted to FBW and BW basis, the values obtained were 1.09 g/kg^{0.75} FBW/day and 1.07 g/kg^{0.75} BW/day, respectively. These values were close to those reported by Pereira et al.⁷ and Pereira et al.²³, i.e., 1.30 g/kg^{0.75} FBW/day and 1.06 g/kg^{0.75} BW/day, respectively. However, the AFRC¹³ suggests 2.18 g/kg^{0.75} FBW/day as a requirement of NPm. These differences may be related to the methodologies used to estimate NPm requirements. The AFRC¹³ estimates NPm through N-free diets and intragastric N infusion, which may overestimate N excretion⁶. The NRC⁵ and CSIRO⁶ use empirical equations to estimate N excreted in faeces. The variations in the protein requirement may be related to factors such as breed, sex class, physiological status and environments factors.

Conceptually, NPg represents the amount of CP retained in the body as the animals grow²¹, being determined by genetic potential and the influence on which environmental conditions allow its expression. Among the factors that affect animal growth, nutrition stands out as it determines the supply of nutrients for tissue retention. However, this retention does not respond directly to the supply of nutrients. Protein accretion, for instance, is established up to a theoretical maximum limit after which fat deposition becomes the main component of energy retention²⁴. The NPg is directly affected by body gain composition, which is considered in the model by adding the retained energy (RE)²¹. Generally, NPg values are higher for intact animals and those of late maturity¹⁰. Intact males deposit more fat-free body tissue than castrated, resulting in a higher protein requirement for gain²⁵. In our study, the requirements were estimated at 17.29 and 9.46 g/day, 14.24 and 6.41 g/day of NPg for intact and castrated males, respectively, both with 20 and 40 kg of BW for the same rate of weight gain (150 g/day). The decrease in the NPg with increasing BW in our study is due to the reduction in muscle growth and the increase in adipose tissue development. This demonstrates that the protein stabilises as the animal approaches maturity, corroborating the approach of the NRC²¹ and BR-CORTE¹⁶ that chemical maturity can be achieved by stabilising protein accumulation in the EBW.

To convert NPg to MPg, we determined the efficiency of the use of metabolisable protein for gain (k_{pg}). The efficiency of MP use represents the amount of absorbed AA used to replace protein losses by the body, tissue protein retention and milk protein secretion. The AA profile of dietary feedstuffs has been mentioned as the main factor affecting the efficiency²⁶. Our results agree with this affirmation, with a k_{pg} value of 0.25. High forage ratios in diets can increase protein requirements²². Another approach is that warm areas associated with high humidity may induce specificities in food characteristics as well as in animals. High temperatures in the tropics are correlated with increased AA requirements in the growth phase²⁷, possibly due to the N recycling required for tissue regeneration.

Committees adopt fixed values to express the efficiency of MP use for maintenance, such as 0.75 for ARC 12 , 0.70 for CSIRO⁶, 1.0 for AFRC^{13,28} and 0.67 for NRC⁵. For growth, efficiencies of 0.59 have been reported for AFRC¹³ and 0.70 for both CSIRO⁶ and NRC⁵. Our study suggests k_{pm} and k_{pg} values of 0.34 and 0.25, respectively. These values are compatible with the idea that the efficiency of metabolisable protein use is influenced by the energy supply, which is possibly associated with the reduction in the use of AA for hepatic gluconeogenesis

Studies	n	Breed	Sex	Feeding System	CP (g/kg DM)	ME (g/kg DM)
Nascimento Júnior ²⁹	30	Dorper and Santa Ines	СМ	Pasture	-	-
Silva et al. ³⁰	32	Santa Ines	СМ	Pasture	50-224	1.6-2.3
Pereira ³¹	30	Santa Ines	IM	Feedlot	129-174	2.0-2.1
Costa et al. ³²	47	Morada Nova	IM	Feedlot	47-181	0.9-3.1
Regadas Filho et al.9	23	Santa Ines	IM	Feedlot	143-230	2.1-2.7
Oliveira et al. ³³	34	Santa Ines	IM	Feedlot	104-205	1.7-3.4
Rodrigues et al. ³⁴	36	Non-descript breed	IM and CM	Feedlot	204-230	1.7-2.5
Pereira et al. ³⁵	47	Brazilian Somali	IM	Feedlot	88-202	0.9–2.9
Pereira et al. ⁷	37	Santa Ines	IM and CM	Feedlot	154-236	1.6-2.6
Pereira et al. ²³	31	Morada Nova	IM and CM	Feedlot	169–173	2.1-2.7
Mendes et al. ³⁶	35	1/2 Dorper x 1/2 Santa Ines	IM	Feedlot	139-150	2.0-2.5

Table 3. Characteristics of studies included in the database for estimating the protein requirements. *n* number of experimental units, *DM* dry matter, *CP* crude protein, *ME* metabolisable energy, *IM* intact male, *CM* castrated male.

as the energy intake is high. However, the efficiency of using a balanced AA mixture is also a characteristic of the animal²⁶ and varies depending on factors such as breed and physiological stage. The uncertainty of the real efficiency for gain and maintenance may increase the variability among the recommendations.

In conclusion, we suggest that there is no evidence that sex class affects the protein requirements for maintenance. However, it influences the net protein requirements for gain. The generated equations may improve the accuracy of protein requirement values adopted and help nutritionists optimise protein levels in hair sheep diets, thereby minimising the environmental impacts.

Methods

Ethical considerations. Approval by an ethics committee in the use of animals was not necessary in this study since data were collected from previously published sources.

Model proposal. Only experiments conducted with hair sheep or crosses raised in tropical regions of Brazil that reported individual information of the following quantitative data: BW, EBW, average daily gain (ADG), EBW gain (EBWG), total digestible nutrient intake (TDNI), crude protein intake (CPI), and body protein (BPC) and fat (BFC) contents. The studies contained information on individual animals fed at least two levels above maintenance and at maintenance levels, based on a comparative slaughter methodology.

The database consisted of 11 experimental studies (Nascimento Junior²⁹; Silva et al.³⁰; Pereira³¹; Costa et al.³²; Regadas Filho et al.⁹; Oliveira et al.³³; Rodrigues et al.³⁴; Pereira et al.³⁵; Pereira et al.⁷; Pereira et al.²³, and Mendes et al.³⁶), comprising a total of 382 animals. Of these, 74 animals belonged to the reference group and 308 to the experimental groups, with two sex classes: intact (n = 269) and castrated (n = 113) males. The dietetic crude protein (CP) and metabolisable energy (ME) ranged from 47 to 236 g/kg of dry matter (DM) and from 0.9 to 3.4 Mcal/kg DM, respectively; the main feeding system was the feedlot (Table 3). The Nascimento Junior²⁹ study was not included to estimate the protein requirements for maintenance due to the lack of intake information (TDNI and CPI).

Slaughter, chemical analysis and body composition. All studies used the methodology of comparative slaughter. After slaughter, the body components were analysed for DM content (AOAC³⁷; method 930.15); the fat content was determined by ether extraction (EE) using a Soxhlet apparatus for 12 h (AOAC³⁷; method 920.39) and CP (AOAC³⁷; method 984.13). Overall, measures of intake, digestibility and calculations of ME intake, retained energy (RE) and retained protein (RP) were similar across the studies, and details can be accessed directly in the original publications. The EBW, BPC and BFC of the reference animals, slaughtered at the beginning of the experiments, were used to estimate the initial EBW, BPC and BFC of the experimental animals, individually. The body energy content (BEC) of the animals of each study was calculated by the equation recommended by the ARC¹²:

$$BEC = (BPC \times 5.6405) + (BFC \times 9.3929)$$
(5)

where BEC is the body energy content (Mcal/day), BPC is the body protein content (kg), BFC is the body fat content (kg). The RP and RE were estimated by the difference between the final BPC and BFC and the initial BPC and BFC of each study, respectively. The descriptive statistics of the variables used to fit the models are shown in Table 4.

BW and body gain adjustments. Fasting body weight, empty body weight and empty body weight gain were estimated according to equations recommended by Herbster et al.³⁸:

$$FBW = -0.5470 + 0.9313 \times BW$$
(6)

Item	n	Mean	Standard deviation	Minimum	Maximum
BWi (kg)	308	17.61	6.97	9.00	39.60
BWa (kg)	308	22.12	6.95	10.07	43.47
BWf (kg)	382	24.83	8.67	7.07	54.40
EBWi (kg)	308	13.44	5.89	5.94	31.54
EBWa (kg)	308	17.19	5.82	7.07	34.09
EBWf (kg)	382	19.45	7.27	6.34	41.66
EBW ^{0.75} (kg)	308	8.36	2.08	4.34	14.11
ADG (kg/day)	308	0.101	0.073	- 0.101	0.366
EBWG (kg/day)	308	0.084	0.066	- 0.147	0.318
MPI (g/day)	283	82.21	41.44	15.49	233.73
RE (Mcal/kg ^{0.75} EBW/day)	273	0.0286	0.0173	0.0001	0.0795

Table 4. Description of variables used to estimate of the protein requirements of hair sheep. *n* number of experimental units, *BWi* initial body weight, *BWa* average body weight, *BWf* final body weight, *EBWi* initial empty body weight, *EBWa* average empty body weight, *EBWf* inicial empty body weight, *ADG* average daily gain, *EBWG* empty body weight gain, *MPI* metabolisable protein intake, *RE* retained energy.

$$EBW = -1.4944 + 0.8816 \times FBW$$
(7)

$$EBWG = 0.906 \times ADG \tag{8}$$

where BW is the body weight (kg), FBW is the estimated fasting body weight (kg), EBW is the estimated empty body weight (kg), EBWG is the estimated empty body weight gain (kg/day), ADG is the average daily gain (kg/day). The factors 1.23 (BW/EBW) and 1.21 (FBW/EBW) were used to convert the requirements expressed in g/kg EBW into g/kg BW and g/kg FBW, respectively.

Metabolisable protein intake. The MCP synthesis was estimated using the equation recommended by Santos et al.³⁹:

$$MCP = 12.7311 + 59.2956 \times TDNI$$
(9)

where MCP is the estimated microbial crude protein synthesis (g/day) and TDNI is the total digestible nutrient intake calculated for each study (kg/day). Posteriorly, the rumen degradable protein (RDP) was considered equal to MCP. To estimate the truly digestible microbial crude protein, the following equation was used:

$$tdMCP = RDP \times 0.64 \tag{10}$$

where tdMCP is the truly digestible microbial crude protein (g/day), RDP is the estimated rumen-degradable protein (g/day), 0.64 is the value considering that the MCP is constituted of 80% amino acids with an intestinal digestibility of $80\%^{21}$. The RUP intake was calculated as the difference between CP intake and RDP. Therefore, the digestible rumen undegradable protein was obtained from the following equation:

$$dRUP = RUP \times 0.80 \tag{11}$$

where 0.80 refers to the 80% digestibility of RUP in the small intestine²¹. Thus, the metabolisable protein intake (MPI) was calculated as the sum of tdMCP and dRUP.

Metabolisable protein requirements for maintenance. The metabolisable protein requirement for maintenance (MPm, g/kg^{0.75} EBW/day) was estimated from the adaptation of equations provided by Wilkerson et al.¹⁸ and the NRC²¹. Initially, a linear regression of MPI against the EBWG of the animals was fitted:

$$MPI = \beta_0 + \beta_1 \times EBWG \tag{12}$$

where MPI corresponds to the metabolisable protein intake (g/day), EBWG is the empty body weight gain (kg/day) and β_0 and β_1 are the linear regression coefficients. Posteriorly, the intercept (β_0) of the adjusted model was divided by the general average metabolic EBW of the animals, and this result was assumed as the MPm (g/kg^{0.75} EBW/day):

$$MPm = \frac{\beta_0}{EBW^{0.75}}$$
(13)

Net protein requirements for maintenance. To estimate the net protein requirement for maintenance (NPm, g/kg^{0.75} EBW/day), a linear regression of the RP against the MPI was fitted, according to the following equation:

$$RP = \beta_0 + \beta_1 \times MPI \tag{14}$$

where RP is the retained protein (g/kg^{0.75} EBW/day), MPI is the metabolisable protein intake (g/kg^{0.75} EBW/day), β_0 was considered as NPm, and β_1 was the efficiency of metabolisable protein use for weight gain (k_{pg}). The efficiency of metabolisable protein use for maintenance (k_{pm}) was obtained as NPm/MPm.

Net protein requirements for weight gain. To estimate net protein, the requirement for weight gain (NPg), a regression between RP against EBWG and RE was fitted. This method considers that animal performance and body gain composition are correlated with the proportion of the energy retained in the gain²¹:

$$NPg = \beta_0 + \beta_1 \times EBWG + \beta_2 \times RE$$
(15)

where NPg is the net protein requirement for weight gain (g/day), EBWG is the empty body weight gain (kg/day), RE is the retained energy (Mcal/day), β_0 , β_1 and β_2 are the linear regression coefficients.

Statistical analysis. A linear mixed model was used to estimate and test parameters and effects in this study. As the dataset comprises different individual studies, we used a meta-analysis approach incorporating the study effect as a random effect⁴⁰. The inclusion of the study effect was also tested for each model slope and intercept. Fixed effects of sex classes on model parameters were tested, and when the differences were significant (P < 0.05), a unique equation for all sex classes was used. Normality and dispersion of residuals were checked, and we considered as influential points the records with studentised residuals greater than 2.5 and/or Cook's distance greater than 1^{41–44}. We tested three covariance structures in this study, using first an unstructured covariance, and with no convergence and/or no significance of covariance (P < 0.05), variance components (VC) and compound symmetry (CS) structures were tested and chosen based on the corrected AIC value. Statistical analysis was performed using, respectively for linear mixed and nonlinear mixed models, the MIXED and NLMIXED procedures of SAS (SAS Institute Inc).

Data availability

The datasets analyzed during the current study are available from the corresponding author on reasonable request.

Received: 14 January 2022; Accepted: 26 October 2022 Published online: 28 October 2022

References

- 1. Fitzhugh, H.A. & Bradord, G.E. Hair sheep of western Africa and the Americas: A genetic resource for the tropics (Westview Press, 1983).
- Duarte, V. F., Sandoval, C. A. & Sarmiento, L. A. Empleo del modelo SRNS para predecir la ganancia de peso en ovinos machos Pelibuey en crecimiento. Arch. Zootec. 58, 671–681 (2009).
- 3. Chay-Canul, A. J. *et al.* Energy requirements of hair sheep in the tropical regions of Latin America Review. *Rev. Mex. Cienc. Pecu.* 7, 105–125 (2016).
- 4. National Research Council. Nutrient requirements of sheep (National Academies Press, 1985).
- National Research Council. Nutrient Requirements of Small Ruminants: Sheep (Cervids and New World Camelids (National Academies Press), 2007).
- Commonwealth Scientific and Industrial Research Organization. Nutrient requirements of domesticated ruminants, (CSIRO Publishing, 2007).
- 7. Pereira, E. S. et al. Energy and protein requirements of Santa Ines lambs, a breed of hair sheep. Animal 11, 2165–2174 (2017).
- 8. Pereira, E. S. *et al.* Net mineral requirements for the growth and maintenance of Somali lambs. *Animal* 13, 112–118 (2018).
- 9. Regadas Filho, J. G. L. *et al.* Composição corporal e exigências líquidas proteicas de ovinos Santa Ines em crescimento. *Rev. Bras. Zoot.* **40**, 1339–1346 (2011).
- 10. Geay, Y. Energy and protein utilization in growing cattle. J. Anim. Sci. 58, 766-778 (1984).
- 11. Purchas, R.W. Effect of sex and castration on growth and composition. in *Growth regulation in farm animals advances in meat research* (eds. Pearson, A.M., Dutson, T.R.) 203–254 (Elsevier, 1991).
- 12. Agricultural Research Council. The Nutrient Requirement of Ruminant Livestock (CAB Internacional, 1980).
- 13. Agricultural and Food Research Council. Energy and protein requirements of ruminants (CAB International, 1993).
- 14. Agricultural and Food Research Council. The Nutrition of Goats (CAB International, 1998).
- 15. National Research Council. Nutrient Requirements of Beef Cattle (Updated 7th. ed) (National Academy Press, 1996).
- 16. BR-CORTE 2016. Nutrient requirements of Zebu and crossbred cattle (3rd edition) (Suprema Gráfica Ltda, 2016).
- Marcondes, M.I., Gionbelli, M.P., Valadares Filho, S.C., Chizzotti, M.L. & Paulino, M.P. Requirements of zebu beef cattle. in Nutrient Requirements of Zebu and Crossbreed Cattle- BR-CORTE (eds. Valadares Filho, S.C., Marcondes, M.I., Chizzotti, M.L. & Paulino, P.V.R.) 113–134. (Suprema Gráfica Ltda, 2010).
- Wilkerson, V. A., Klopfenstein, T. J., Britton, R. A., Stock, R. A. & Miller, P. S. Metabolizable protein and amino acid requirements of growing cattle. J. Anim. Sci. 71, 2777–2784 (1993).
- 19. Luo, J. et al. Metabolizable protein requirements for maintenance and gain of growing goats. Small. Rum. Res. 53, 309–326 (2004).
- Souza, A. P. et al. Metabolizable Protein: 2. Requirements for maintenance in growing saanen goats. Front. Vet. Sci. 8, 534 (2021).
 National Research Council. Nutrient Requirements of Beef Cattle (National Academy Press, 2000).
- National Research Council. Nutrient Requirements of Beej Curice (National Readenty Fress, 2000).
 Goetsch, A. L. *et al.* Net flux of nutrients across splanchnic tissues in wethers consuming grasses of different sources and physical
- forms ad libitum. *Brit. J. Nutr.* **77**, 769–781 (1997).
- 23. Pereira, E. S. *et al.* Maintenance and growth requirements in male and female hair lambs. *Small. Rum. Res.* **159**, 75–83 (2018).
- Oddy, V. H., Sainz, R. D. Nutrition for sheep meat production. in *Sheep nutrition* (eds Freer, M., Dove, H.) 237–262 (CABI Publishing, 2002).
- Vanderwert, W. et al. Influence of zeranol implants on growth, behavior and carcass traits in Angus and Limousin bulls and steers. J. Anim. Sci. 61, 310–319 (1985).

- Oldham, J. D. Efficiencies of amino acid utilization. in *Feed Evaluation and Protein Requirement Systems for Ruminants* (eds Jarrige, R., Alderman, G.) 171–186 (Commission of the European Communities, 1987).
- 27. Bunting, L. D., Sticker, L. S. & Wozniak, P. J. Effect of ruminal escape protein and fat on nitrogen utilization in lambs exposed to elevated ambient temperatures. J. Anim. Sci. 70, 1518–1525 (1992).
- Agricultural and Food Research Council. Technical committee on responses to nutrients. Report. n. 9. Nutritive requirements of ruminant animal: protein. Nutr. Abstr. Rev. 62, 787–835 (1992).
- Nascimento Junior, N.G. Desempenho, características de carcaça e exigências nutricionais de proteína e energia para ganho de cordeiros Santa Inês e ½ Dorper x ½ Santa Inês em pastejo na região semiárida. PhD Thesis, Federal University of Campina Grande, Brazil (2010).
- Silva, A. M. A. et al. Body composition and nutritional requirements of protein and energy for body weight gain of lambs browsing in a tropical semiarid region. Rev. Bras. Zoot. 39, 210–216 (2010).
- 31. Pereira, G. M. Exigências de proteína e energia de carneiros Santa Inês na região semiárida brasileira. MS Thesis, Federal University of Campina Grande, Brazil, (2011).
- Costa, M. R. G. F. et al. Body composition and net energy and protein requirements of Morada Nova lambs. Small. Rum. Res. 114, 206–213 (2013).
- Oliveira, A. P. et al. Estimativas dos requisitos nutricionais e utilização do modelo Small Ruminant Nutrition System para ovinos deslanados em condições semiáridas. Semina: Ciênc. Agrár. 35, 1985–1997 (2014).
- 34. Rodrigues, R. T. S. *et al.* Energy and protein requirements of non-descript breed hair lambs of different sex classes in the semiarid region of Brazil. *Trop. Anim. Health. Prod.* **48**, 87–94 (2016).
- Pereira, E. S. et al. Requirements of protein for maintenance and growth in ram hair lambs. Trop. Anim. Health. Prod. 48, 1323–1327 (2016).
- Mendes, M. S. et al. Maintenance and growth requirements in male Dorper × Santa Ines lambs. Front. Vet. Sci. 8, 676956. https:// doi.org/10.3389/fvets.2021.676956 (2021).
- 37. Association of Official Analytical Chemist. Official methods of Analysis (AOAC International, 1990).
- 38. Herbster, C. J. L. et al. Weight adjustment equation for hair sheep raised in warm conditions. Animal 14, 1718–1723 (2020).
- Santos, S. A. et al. Metabolizable Protein: 1. Predicting equations to estimate microbial crude protein synthesis in small ruminants. Front. Vet. Sci. 8, 650248. https://doi.org/10.3389/fvets.2021.650248 (2021).
- 40. St-Pierre, N. R. Invited review: Integrating quantitative findings from multiple studies using mixed model methodology. J. Dairy Sci. 84, 741–755 (2001).
- 41. Cook, R. D. Detection of influential observation in linear regression. *Technometrics* **19**, 15–18 (1977).
- 42. Cook, R. D. Influential observations in linear regression. J. Am. Stat. Assoc. 74, 169–174 (1979).
- 43. Pell, R. J. Multiple outlier detection for multivariate calibration using robust statistical techniques. *Chemom. Intell. Lab. Syst.* 52, 87–104 (2002).
- 44. Tedeschi, L. O. Assessment of the adequacy of mathematical models. Agric. Syst. 89, 225-247 (2006).

Acknowledgements

The authors are deeply thankful to all authors that provided the original data for the completion of this metaanalysis. The authors also would like to acknowledge the Institutos Nacionais de Ciência e Tecnologia (INCT— Ciência Animal), Conselho Nacional de Desenvolvimento Científico e Tecnológico (CNPq-Brasil), and the Coordenação de Aperfeiçoamento de Pessoal de Nível Superior (CAPES).

Author contributions

E.S.P. conceptualization the methodology; C.J.L.H, M.S.M., A.P.O. collected the data; M.I.M., J.P.P.R. and L.P.S. performed the statistical analyses; S.A.S., I.A.M.A.T. and J.A.G.A.M. revised the manuscript; E.S.P., C.J.L.H. and M.S.M. wrote the manuscript; E.S.P. supervised the project; E.S.P. administered the project. All authors reviewed and agreed to the published version of the manuscript.

Competing interests

The authors declare no competing interests.

Additional information

Correspondence and requests for materials should be addressed to E.S.P.

Reprints and permissions information is available at www.nature.com/reprints.

Publisher's note Springer Nature remains neutral with regard to jurisdictional claims in published maps and institutional affiliations.

Open Access This article is licensed under a Creative Commons Attribution 4.0 International License, which permits use, sharing, adaptation, distribution and reproduction in any medium or format, as long as you give appropriate credit to the original author(s) and the source, provide a link to the Creative Commons licence, and indicate if changes were made. The images or other third party material in this article are included in the article's Creative Commons licence, unless indicated otherwise in a credit line to the material. If material is not included in the article's Creative Commons licence and your intended use is not permitted by statutory regulation or exceeds the permitted use, you will need to obtain permission directly from the copyright holder. To view a copy of this licence, visit http://creativecommons.org/licenses/by/4.0/.

© The Author(s) 2022