scientific reports



OPEN Enhancing high-fidelity nonlinear solver with reduced order model

Teeratorn Kadeethum¹, Daniel O'Malley², Francesco Ballarin³, Ida Ang⁴, Jan N. Fuhg⁴, Nikolaos Bouklas⁴, Vinicius L. S. Silva⁵, Pablo Salinas⁵, Claire E. Heaney⁵, Christopher C. Pain⁵, Sanghyun Lee⁶, Hari S. Viswanathan² & Hongkyu Yoon^{1⊠}

We propose the use of reduced order modeling (ROM) to reduce the computational cost and improve the convergence rate of nonlinear solvers of full order models (FOM) for solving partial differential equations. In this study, a novel ROM-assisted approach is developed to improve the computational efficiency of FOM nonlinear solvers by using ROM's prediction as an initial guess. We hypothesize that the nonlinear solver will take fewer steps to the converged solutions with an initial guess that is closer to the real solutions. To evaluate our approach, four physical problems with varying degrees of nonlinearity in flow and mechanics have been tested: Richards' equation of water flow in heterogeneous porous media, a contact problem in a hyperelastic material, two-phase flow in layered porous media, and fracture propagation in a homogeneous material. Overall, our approach maintains the FOM's accuracy while speeding up nonlinear solver by 18–73% (through suitable ROM-assisted FOMs). More importantly, the proximity of ROM's prediction to the solution space leads to the improved convergence of FOMs that would have otherwise diverged with default initial guesses. We demonstrate that the ROM's accuracy can impact the computational efficiency with more accurate ROM solutions, resulting in a better cost reduction. We also illustrate that this approach could be used in many FOM discretizations (e.g., finite volume, finite element, or a combination of those). Since our ROMs are data-driven and non-intrusive, the proposed procedure can easily lend itself to any nonlinear physics-based problem.

Many natural and engineering processes ranging from subsurface flow and mechanical physics, aerospace engineering to material science are governed by partial differential equations (PDEs)¹⁻⁶. The PDEs can be solved analytically for simple geometries and boundary conditions. For complex problems with non-homogeneous boundary and initial conditions, various geometries, and/or material properties, however, numerical approximations such as finite difference, finite volume, or finite element methods, referred to as full order model (FOM) hereafter, are primarily used to solve these governing equations⁷. Although the FOMs have been widely used, they require substantial computational resources, making them not practically suitable for handling large-scale inverse problems, optimization, or control, in which an extensive set of simulations must be explored⁸⁻¹⁰. Besides, as PDEs become nonlinear, the solver used to approximate usually takes considerable time to converge or, in the worst case, does not converge at all.

Reduced order modeling (ROM) is emerging as an alternative that provides a reasonable accuracy while requiring a much lower computational cost compared to the FOM^{9,11}. In this work, ROM is suitable for a parameterized problem, where the problem is repeatedly evaluated with a set of parameters μ such as physical properties, geometric characteristics, or boundary conditions^{9,12}. ROM is generally composed of two stages, the offline and online stages. The offline stage begins with the initialization of the set of μ . The FOM is then solved for each member of μ . Dimensional reduction techniques are used to compress the data from the previous step to produce linear or nonlinear reduced manifolds¹³ that span a reduced space of very low dimensionality but with enough accuracy for a reproduction of the FOM^{14,15}. During the online or prediction phase, ROM can deliver an approximation of FOM for any desired value of μ by seeking a latent representation in the reduced manifolds and then reconstructing this proxy to the high-fidelity solution space.

There are generally two types of ROM; intrusive and non-intrusive ROM. An intrusive ROM often relies on proper orthogonal decomposition (POD) as a linear compression tool. However, nonlinear manifolds have recently been incorporated into intrusive ROMs (with specialized linearizations) for PDEs¹⁶ and generalized

¹Sandia National Laboratories, Albuquerque, NM 87185, USA. ²Los Alamos National Laboratory, Los Alamos, NM 87545, USA. ³Università Cattolica del Sacro Cuore, 25133 Brescia, Italy. ⁴Cornell University, Ithaca, NY 14853, USA. ⁵Imperial College London, London SW7 2AZ, UK. ⁶Florida State University, Tallahassee, FL 32306, USA. [⊠]email: hyoon@sandia.gov

eigenvalue problems¹⁷. The reconstruction of FOM from linear reduced manifolds is completed through either Galerkin or Petrov-Galerkin projection^{9,18,19}. This approach has the primary advantage of preserving physical laws and requiring less training data. The non-intrusive (data-driven) ROM, on the other hand, can straightforwardly utilize both linear and nonlinear reduced manifolds constructed by POD or an autoencoder^{13,20-26} interchangeably because of no modification to the ROM solution algorithm. The reconstruction operation also bypasses an expensive Galerkin or Petrov-Galerkin projection by using any regression model such as Gaussian process, radial basis function regression, or artificial neural networks to map between μ and reduced manifolds.

This study utilizes a non-intrusive ROM approach because it does not require any cumbersome modifications of FOM source codes^{27,28} and can be applied to any physics-based problems easily. Additionally, the nonintrusive ROM proposed by Kadeethum et al.^{29,30} illustrates its capacity to handle high-dimensional input, which is extremely difficult for POD-based ROM due to its dependence on a high dimensional reduced basis (i.e., high Kolmogorov n-width)²⁹. Another advantage of non-intrusive ROMs for coupled multiphysics processes (i.e., many primary variables) is to selectively focus on the quantities of interest³¹. For instance, if we are interested in the saturation field of the two-phase flow problems, we can build our non-intrusive ROM for the saturation field without necessarily constructing the ROM for pressure and velocity fields, which could save substantial computational resources.

Even though ROM can deliver an acceptable accuracy with a much lower computational cost, it might not be suitable for an application in which precision is paramount. In such cases, FOM is still preferable. As mentioned previously, FOM's solver can take a significant amount of computational resources, especially if the system is nonlinear. Besides, a solver of nonlinear PDEs relies heavily on the initial guess, preconditioner, or solving algorithm³²⁻³⁵. With a non-optimal initial guess, the solver might not converge at all. Hence, using machine learning to assist this solver (i.e., by speed up or improved convergence) could alleviate this. Recently, the use of machine learning to enhance, accelerate, or assist FOMs' performance has been proposed. Some examples include (1) improving the efficacy of FOMs' solver^{36–39}, (2) guiding dynamic mesh refinement⁴⁰, or (3) fine-tuning stabilization parameters^{41,42}. Besides, there have also been other endeavors to speed up or stabilize a nonlinear solver; for instance, using data-driven modeling to accelerate pressure projection inside multi-grid solver⁴³, residual smoothing, which aims to smooth any sharp gradients of Newton iterative steps⁴⁴, or Krylov subspace algorithm, which aims to uses a low-rank least-squares analysis to search for equilibrium state of all degrees of freedom⁴⁵. This paper proposes initializing FOM's nonlinear solver by using ROM's prediction. We hypothesize that as ROM's prediction becomes closer to the real or converged solution of FOM, the nonlinear solver would require fewer iterations to converge compared to a conventional method of choosing an initial guess, resulting in a lower computational cost. Hereafter, we will refer to this technique as ROM-assisted FOM. We note that this approach is in line with using optimization algorithms such as genetic algorithm⁴⁶, Powell's method⁴⁷, or chaos optimization algorithm⁴⁸ to locate an optimal location of an initial guess.

The rest of the manuscript is summarized as follows. In "Method" section, we outline our proposed framework as well as how to use different ROMs to handle different types of μ . We present our results through four main examples, which represent different physics as well as numerical methods (e.g., finite volume, finite element, or hybrid methods). Moreover, we also show that our proposed approach could handle both homogeneous and heterogeneous μ , followed by the discussion of the reduction of the computational cost with respect to different ROMs. We also summarize our findings in "Conclusion". In the supplementary information, we describe the governing equations, problem setting, and solution method for each main example in detail. Furthermore, details of all ROMs (both intrusive and non-intrusive approaches) used in this study are presented in the supplementary information.

Methods

The summary of our proposed procedures is shown in Fig. 1. Here, we have a system of parameterized PDEs as

$$F(t, \mu) = \mathbf{0} \text{ in } \Omega,$$

$$X = f_D \text{ on } \partial\Omega_D,$$

$$-\nabla X \cdot \mathbf{n} = f_N \text{ on } \partial\Omega_N.$$

$$X = X_0 \text{ in } \Omega \text{ at } t^n = 0,$$

(1)

where $F(\cdot)$ corresponds to the system of time dependent PDEs, $\Omega \subset \mathbb{R}^{n_d}$ ($n_d \in \{1, 2, 3\}$) denotes the computational domain, $\partial \Omega_D$ and $\partial \Omega_N$ denote the Dirichlet and Neumann boundaries, respectively. f_D and f_N are prescribed values on $\partial \Omega_D$ and $\partial \Omega_N$, respectively. X_0 is an initial value of X. The time domain $\mathbb{T} = (0, \tau]$ is partitioned into N^t subintervals such that $0 =: t^0 < t^1 < \cdots < t^N := \tau$, We denote $t^n \in \mathbb{T}$ as *nth* time-step, $n \in [0, N]$. X is the primary variable. The parameter domain \mathbb{P} is discretized by means of M realizations, i.e., $\mu^{(1)}, \mu^{(2)}, \cdots, \mu^{(M-1)}$, $\mu^{(M)}$, and $\mu^{(i)}$ represents *i*th member, where $i \in [0, M]$. In general, μ could correspond to physical properties, geometric characteristics, or boundary conditions, and μ could be either a homogeneous or heterogeneous variable. Here, X is an exact solution of $F(X; t, \mu)$, and X_h is an approximation of X obtained from FOM.

Since every nonlinear solver step could be considered computationally expensive, we aim to reduce this computational cost by using ROM prediction (\hat{X}_h) as an initial guess (ROM-assisted) for the nonlinear solver. Our rationale is as \hat{X}_h getting closer to X_h , the nonlinear solver will take less iterations to step toward converged solutions. Note that \hat{X}_h is an approximation of X_h delivered by ROM. We note that instead of using \hat{X}_h approximated from ROM, one could use \hat{X}_h obtained through a solution of a linearized version of nonlinear PDEs as an initial guess. This technique has been successfully applied to solve Navier-Stokes⁴⁹ and magnetohydrodynamic⁵⁰ equations using a solution of Stokes equations as an initial guess.

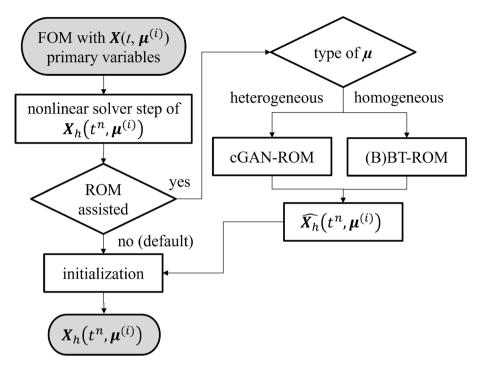


Figure 1. FOM nonlinear solver with ROM assisted procedures. We note that X is an exact solution, X_h is quantities of interest obtaining from FOM, and \hat{X}_h is an approximation of X_h obtaining from ROM. μ is a set of parameterized parameters, which could be homogeneous or heterogeneous parameter.

.....

Our procedures are as follows: at every solving step of FOM with parameters t^n , $\mu^{(i)}$ for a transient problem or $\mu^{(i)}$ for a steady-state problem, we will use a trained ROM-assisted or initial guess for the nonlinear solver (i.e., we use $\hat{X}_h(t^n, \mu^{(i)})$ or $\hat{X}_h(\mu^{(i)})$ as an initial guess for solving $X_h(t^{n}, \mu^{(i)})$ or $X_h(\mu^{(i)})$). We note that as a default one might use **0** as an initial guess for solving $X_h(\mu^{(i)})$ or $X_h(t^{n-1}, \mu^{(i)})$ as an initial guess for $X_h(t^n, \mu^{(i)})$. We note that, for time-dependent problems, one could also use an extrapolation of a polynomial regression of $X_h(t^{n-1}, \mu^{(i)})$, $X_h(t^{n-2}, \mu^{(i)})$, \cdots , $X_h(t^1, \mu^{(i)})$, **0** as an initial guess⁵¹. To clarify, if one uses a polynomial regression of $X_h(t^{n-1}, \mu^{(i)})$ and $X_h(t^{n-2}, \mu^{(i)})$, we have a linear extrapolation, and a polynomial regression of $X_h(t^{n-1}, \mu^{(i)})$, $X_h(t^{n-2}, \mu^{(i)})$, and $X_h(t^{n-3}, \mu^{(i)})$ would represent a quadratic extrapolation.

In this study, we generalize μ as either a homogeneous or heterogeneous parameter. For a heterogeneous parameter, the parameter is varied throughout a computational domain Ω , but it is not altered through time (i.e., $\mu(x, y)$ for a two-dimensional domain). The ROM used to tackle a heterogeneous μ is cGAN-ROM, which is discussed in Supplementary sec. 5.1. In short, the cGAN-ROM takes a heterogeneous μ as its input and delivers quantities of interest, \widehat{X}_h . For a homogeneous parameter, the parameter is constant throughout a computational domain Ω as well as the time domain \mathbb{T} . We use either BT-ROM (see Supplementary sec. 5.2) or BBT-ROM (see Supplementary sec. 5.3) to handle this type of μ . The main difference between BT-ROM and BBT-ROM is we apply a boosting algorithm to enhance the BT-ROM²⁵ performance and help it combat imbalanced data set. We propose this model because the primary challenge for applying machine learning techniques to the physics-based problems with a point source (or Dirac delta distribution); for instance, contact problems or subsurface flow with wells is that there might be a very small part of a domain that is altered while the majority of it remains constant^{52,53}. All ROMs used in this study are data-driven, or in other words, non-intrusive. Hence, the procedures proposed here, Fig. 1, are easily applied to other nonlinear physics-based problems, which rely on traditional nonlinear solvers (i.e., Picard's or Newton's iteration).

Results

Data generation and model selection. Our proposed approach is illustrated in the following sections through four types of physics-based nonlinear problems. We have summarized some key points, including our findings, in Table 1. We will discuss each point in the table in detail throughout the subsequent sections. We want to emphasize that, throughout this study, we generalize μ as either a homogeneous or heterogeneous parameter. When heterogeneous (Example 1), the parameters are a function of space, i.e., $\mu(x, y)$ for a two-dimensional domain. When homogeneous (Examples 2-4), the parameter μ does not depend on space. For all four examples, the parameters are time-independent, i.e., they are not altered as time progresses. The first problem is the steady-state Richards' equation^{54,55} with a heterogeneous material ($\kappa(x, y)$), which represents a water flow in unsaturated soils (Supplementary sec. 1). This equation is well-known for a nonlinear profile of the water head due to the relative permeability coefficient. With heterogeneous permeability fields, nonlinearity becomes a multi-dimensional problem. In this case, we employ reduced order modeling using conditional generative adversarial networks (cGAN-ROM) (Supplementary sec. 5.1) because it is suitable to handle high-dimensional

Example		1	2.1	2.2	2.3	3	4
Degrees of freedom		$[128 \times 128]$	3993	3993	70602	2548	5823
Parameters μ		$\kappa(x, y)$	ν, In _D	In _R , In _D	<i>x</i> , <i>y</i>	<i>t</i> , <i>κ</i> _{top}	<i>t</i> , F
Training set (M _{train})		9000	1600	1600	1600	$13600 (N_t M_{train})$	$4509 (N_t M_{train})$
Validation set (M _{validation})		500	5% of M _{train}	5% M _{train}	5% M _{train}	5% N _t M _{train}	$5\% N_t M_{train}$
Testing set (M _{test})		500	100	100	100	1900 (Nt Mtest)	1002 (Nt Mtest)
Training time (h)	cGAN-ROM	4.00	×	×	×	×	×
	BT-ROM	×	0.67	0.67	1.0	×	×
	BBT-ROM	×	0.50	0.50	0.92	0.75	0.45
	in-ROM	×	1.00	1.00	1.83	×	×
Number of nonlinear itera- tions (–)	Default init.	15.04	6.10	6.30	6.16	934.68	6986.00
	cGAN-ROM	4.12	×	×	×	×	×
	BT-ROM	×	neg.	neg.	5.40	×	×
	BBT-ROM	×	2.62	3.04	4.76	758.57	3412.00
	in-ROM	×	1.09	1.08	neg.	×	×
Speed up (%)	cGAN-ROM	72.63	×	×	×	×	×
	BT-ROM	×	neg.	neg.	12.33	×	×
	BBT-ROM	×	57.05	51.75	22.72	18.84	49.00
	in-ROM	×	82.12	82.86	neg.	×	×

Table 1. Summary of main information for each example. Example 1 has heterogeneous parameters, and its FOM relies on structured grids - DOF = $[DOF_x, DOF_y]$. Examples 2, 3, and 4 have homogeneous parameters, and their FOMs use unstructured meshes. Speed up is calculated by the difference between a number of nonlinear iterations using ROM-assisted and default initialization, then divided by a number of nonlinear iterations of default initialization. neg. represents a case where using ROM-assisted causes an incremental cost (i.e., negative affect), default init. is shorted for default initialization, and × represents not applicable. The prediction cost of in-ROM is much higher than the rest, which also affects the actual speed up. We discuss this effect on the actual cost saving in Example 2. Since we observe a better as well as stable performance of BBT-ROM in Example 2, we only apply BBT-ROM to Examples 3 and 4. For steady-state problems (Examples 1 and 2), we have a training set of M_{train}. For transient problems (Examples 3 and 4), we have a training set of $N_t M_{train}$. The same goes with validation and testing sets.

(i.e., spatially distributed) μ . The second problem is a contact problem over a hyperelastic material, which has a wide range of applications from subsurface energy storage to indentation problems in biomedical and material engineering (Supplementary sec. 2)^{56–58}. The nonlinearity of this problem arises from two parts. The first one is caused by the material property that allows the large deformation problem. The second part is due to enforcing contact constraints. We test reduced order modeling with Barlow Twins (BT-ROM) (Supplementary sec. 5.2), reduced order modeling with boosting Barlow Twins (BBT-ROM) (Supplementary sec. 5.3), and intrusive reduced order modeling through Galerkin projection (in-ROM) (Supplementary sec. 5.4) because we have a homogeneous μ .

The third problem is two-phase flow in a layered porous material (Supplementary sec. 3), which is applicable to subsurface energy recovery, environmental remediation, or CO_2 sequestration⁵⁹⁻⁶¹. Example 3 is a time-dependent problem with a homogeneous μ in contrast to steady-state problems in the first and the second examples. Example 3 is a well-known nonlinear PDE; the nonlinearity is caused by relative permeability, capillary pressure, and an interplay between pressure and saturation. We only use BBT-ROM (Supplementary sec. 5.3) because of its superior performance shown in Example 2. The last problem, Example 4, shows our framework applicability in enhancing fracture propagation modeling through the phase-field approach^{62,63}. This problem can be applied to a material and environmental science^{64,65}. Even though we are working with a linear elasticity scheme, the nonlinearity is caused by the energy constraint used to mimic fracture propagation. We represent the discontinuity feature with the continuous phase field function. Since we have a time-dependent problem with a homogeneous μ as in Example 3, we again apply BBT-ROM (Supplementary sec. 5.3). We have summarized each example's nonlinear solver and how we initialize them in Table 2.

Example 1: Richards' equation with heterogeneous material. Example 1 focuses on steady-state Richards' equation with a heterogeneous material; see Supplementary sec. 1 for more details of the problem statement and governing equations. We aim to study the impact of ROM initialization (ROM-assisted) on nonlinear solver iterations. The numerical solution of Richards' equation is challenging due to its nonlinearity as well as complexity in relative conductivity and capillary pressure relations⁵⁴. To introduce further complexities, a heterogeneity in subsurface structures could cause a sharp discontinuity resulting in difficulties in solving such a nonlinear solver used for solving Richards' equation.

We solve the Richards' equation in a dimensionless setting, see Supplementary sec. 1. The parameters μ in this example are the heterogeneous conductivity fields κ . The κ is generated using Normal prior with mean $\log(\kappa)$

	Example 1	Example 2	Example 3	Example 4	
Nonlinear solver	Newton iteration	PETSc SNES	Picard iteration	Newton iteration	
Linear solver	Direct solver	MUMPS	GMRES with multigrid	Direct solver	
Time characteristic	Steady-state	Steady-state	Transient	Transient	
Default initialization	0	0	$X_h(t^{n-1}, \boldsymbol{\mu}^{(i)})$	$X_h(t^{n-1}, \mu^{(i)})$	
ROM-assisted	$\widehat{X}_h(\mu^{(i)})$	$\widehat{m{X}}_hig(m{\mu}^{(i)}ig)$	$\widehat{X}_h(t^n, \mu^{(i)})$	$\widehat{X}_h(t^n, \mu^{(i)})$	

Table 2. Summary of each example's nonlinear solver scheme and initialization.

.....

of 0.0, the log(κ) standard deviation of 0.25, and the correlation length is 10. The state variable or output here is pressure head, which represents a height of a water column inside a well. The nonlinear discretized equations are solved using the "nlsolve" function from a standard Julia nonlinear solver package⁶⁶ with the default settings (i.e., convergence tolerance of 1×10^{-8}), which uses a Newton iteration with a trust region. We employ a training set $M_{train} = 9000$, validation set $M_{validation} = 500$, and test set $M_{test} = 500$. Our results are presented in Fig. 2. In this figure, (a) and (b) are samples of test dataset results (randomly selected 2 out of 500 test cases). From these two figures we can see that, our model can provide reasonable approximations of the FOM results. The pointwise difference between solutions produced by the FOM and ROM (further referred to as DIFF) is calculated by

$$\text{DIFF}(\mathbf{X}) = \left| \mathbf{X}_h - \widehat{\mathbf{X}}_h \right|. \tag{2}$$

Here, X_h is a FOM solution, and \hat{X}_h is an approximation of X_h produced by the ROM. Judging from Fig. 2a,b, the DIFF values are relatively small.

This FOM employs a 128 × 128 structured mesh, therefore the number of degrees of freedom is 16,384. A number of nonlinear iterations are presented in Fig. 2d. We summarize our finding in Table 1. On average, using the FOM's default initialization, i.e. zero-vector initialization, the nonlinear solver takes 15.04 iterations, while the nonlinear solver with cGAN-ROM-assisted takes 4.12 iterations. These comparisons illustrate that using the cGAN-ROM-assisted decreases a number of nonlinear iterations (speed up) by 72.63%. For a wall time comparison, for each test case using Intel(R) Core(TM) i9-9960X, solving a steady-state Richards' equation using FOM default initialization requires about 3.89 s while using cGAN-ROM-assisted each test case takes, on average, approximately 2.06 s. We note that each cGAN-ROM prediction takes only 0.001 s, which is insignificant compared to the FOM solver. Hence, the cGAN-ROM-assisted speeds up a calculation by 46.98%. The training time of the cGAN-ROM through NVIDIA Quadro RTX 5000 Mobile Max-Q is about 4 h (650,000 steps).

The relative error results are presented in Fig. 2c for the validation set and Fig. 2e for the test set. The relative error is calculated by

relative error
$$= \frac{||X_h - \widehat{X}_h||}{||X_h||},$$
 (3)

where $|| \cdot ||$ denotes the L^2 norm. From Fig. 2c in general, we observe that as the training progresses (i.e., larger steps), the relative error is reduced. We picked the model at the 650,000th step for the test set, as it performs the best (average relative error of 0.13%) against the validation set. From Fig. 2e, the model delivers approximately the same level of accuracy as it performs for the validation set (i.e., the average relative error is about 0.13%).

Example 2: Contact problems with hyperelastic material. Example 2 focuses on steady-state contact problems, where a rigid spherical indenter achieves frictionless contact on a hyperelastic domain. Details of problem statement and governing equation can be found in Supplementary sec. 2. Similar to Example 1, we aim to investigate an effect of ROM-assisted on nonlinear solver iterations. However, unlike the previous example, the media is homogeneous, but the parameters or μ could take their values in a certain range. We use the model developed by Kadeethum et al.²⁵, see Supplementary sec. 5.2, and its improved version discussed in Supplementary sec. 5.3 as our ROM. Throughout this example, we have three test scenarios corresponding to using (1) Poisson's ratio and indentation depth as parameters— $\mu = [\nu, \ln_D]$ (see Fig. 3a), (2) indentation radius and indentation depth as parameters - $\mu = [\pi_R, \ln_D]$ (see Fig. 3b), and (3) indentation location is a parameter - $\mu = [x, y]$ (see Fig. 3c). For all three scenarios, we have a training set $M_{train} = 1600$, validation set $M_{validation} = 5\%$ of M_{train} (randomly selected—see Supplementary sec. 5.2 and Supplementary sec. 5.3 for more detail), and test set $M_{test} = 100$.

Throughout Example 2, we will compare a number of nonlinear iterations used to solve each test case (i.e., different values of μ). We illustrate the impacts of using ROM to initialize the nonlinear solver (i.e., initial guess). We use three types of ROMs; (1) BT-ROM—see Supplementary sec. 5.2, (2) BBT-ROM—see Supplementary sec. 5.3, and (3) in-ROM—see Supplementary sec. 5.4. For BBT-ROM, we use N_{en} = 5 and a sub-sample of a quarter of the total training data. We use PETSc SNES as a nonlinear solver and MUMPS as a linear solver⁶⁷, and set absolute and relative tolerances of 1×10^{-6} and 1×10^{-16} , respectively. We utilize a backtracking line search with slope descent parameter of 1×10^{-4} , initial step length of 1.0, and quadratic order of the approximation. To present our findings, we focus on two quantities: (1) a number of nonlinear iterations in which we use zero-vector initialization, or FOM default initialization, as a base case; and subsequently, compare the base case

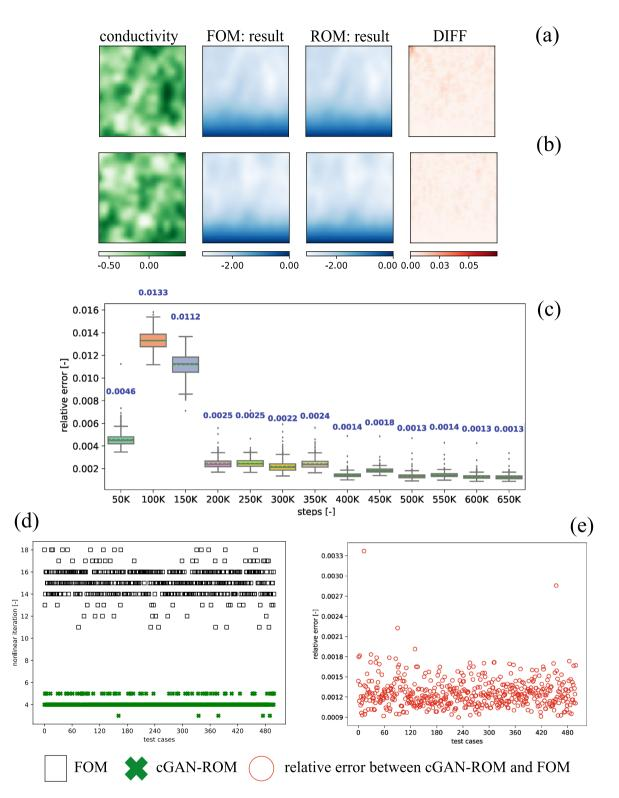


Figure 2. Example 1—results: (**a**,**b**) are samples of test case results. We have an heterogeneous conductivity as a parameter μ . The FOM and ROM results shown here are pressure head. Both conductivity field and pressure head shown here are dimensionless (see Supplementary sec. 1). (**c**) relative error results of validation set as a function of training steps—we note that each step refers to each time we perform back-propagation, including updating both generator and discriminator's parameters. The blue text represents a mean value. (**d**) Number of nonlinear iterations: using FOM default initialization, zero-vector initialization, (black square) and using cGAN-ROM-assisted (green cross) and (**e**) relative error of test dataset (red dot). The relative error (see Eq. 3) is calculated between FOM with default initialization (black square) and cGAN-ROM (green cross).

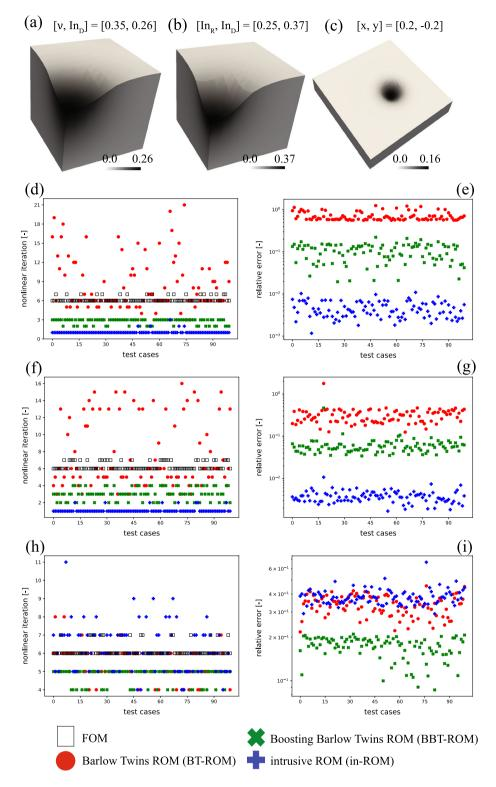


Figure 3. Example 2 - results: samples of test dataset results where (**a**) ν and In_D are parameters, (**b**) In_R and In_D are parameters, and (**c**) indentation location ((*x*, *y*)) is a parameter. (**d**) Number of nonlinear iterations and (**e**) relative error of test dataset results where ν and In_D are parameters, (**f**) number of nonlinear iterations and (**g**) relative error of test dataset results where In_R and In_D are parameters, and (**h**) number of nonlinear iterations and (**g**) relative error of test dataset results where indentation location ((*x*, *y*)) is a parameter. The nonlinear iterations and (**i**) relative error of test dataset results where indentation location ((*x*, *y*)) is a parameter. The nonlinear solver iteration using default FOM initialization, zero-vector initialization, is shown with a black square, BT-ROM-assisted is shown with a red dot, BBT-ROM-assisted is illustrated with a green cross, and in-ROM-assisted is presented with a blue plus. The relative error (see Eq. 3) is calculated between each ROM (BT-ROM (red dot), BBT-ROM (green cross), or in-ROM (blue plus) and FOM (black square).

with a number of nonlinear iterations using predictions from BT-ROM-, BBT-ROM-, or in-ROM-assisted FOM and (2) relative error calculated by Eq. (3) (i.e., how accurate each ROM model is at mimicking FOM results).

Example 2.1: Young's modulus and indentation depth are parameters. We use $\mu = [\nu, In_D] \in (0.1, 0.4) \times (0.1, 0.3)$, and the details of the model settings can be found in Supplementary sec. 2.1. An unstructured mesh is used for this FOM, with 3993 degrees of freedom, which means there are 1331 degrees of freedom for each displacement in *x*-, *y*-, and *z*-directions. One example of the test dataset is presented in Fig. 3a. A number of nonlinear iterations are presented in Fig. 3d. For results of a number of nonlinear iterations, on average, using FOM default initialization, zero-vector initialization, the nonlinear solver takes 6.10 iterations. Using BT-ROM-, BBT-ROM-, and in-ROM-assisted, the nonlinear solver takes 7.93, 2.62, and 1.09, respectively. These results imply that using BT-ROM-assisted increases the computational burden to the system by 30.00%. However, using BBT-ROM- or in-ROM-assisted, we achieve speed up by 57.05% or 82.12%, respectively.

We note that one nonlinear iteration takes approximately 10 s (61 s for 6.10 iterations) computed using Intel(R) Core(TM) i7-9750H CPU. As a result, the BBT-ROM model saves approximately 35 s per FOM evaluation, and the in-ROM saves approximately 50 s per FOM evaluation. The prediction time of the BBT-ROM model takes about 0.001 s, while the in-ROM takes around 8 s (both using the same Intel(R) Core(TM) i7-9750H CPU). Hence, the actual wall time saving for the in-ROM is 42 s. The training time of the BBT-ROM through NVIDIA Quadro RTX 5000 Mobile Max-Q is about 30 min. The training time of the in-ROM using Intel(R) Core(TM) i7-9750H CPU is about 60 min. We disregard discussion of the BT-ROM because it increases the computational burden (i.e., using BT-ROM-assisted, the nonlinear solver takes more iterations to coverage).

The relative error results are presented in Fig. 3e. We observe that the error of the BT-ROM is significantly higher than those of the BBT-ROM or in-ROM. This could be explained by the fact that the primary challenge for applying machine learning techniques to the contact problem is how to deal with imbalanced training data^{52,53}. To elaborate, as we have only one point of contact, there is only a small area where the deformation occurs while most of the domain remains undeformed. In BBT-ROM we solve this problem by applying a boosting technique to the BT-ROM (see Supplementary sec. 5.3). Consequently, the relative error of the BBT-ROM is one to two orders of magnitude less than that of the BT-ROM. The in-ROM performs the best in this setting with around 0.1% relative error.

We observe correlations between a number of nonlinear iterations and relative error. As the accuracy of the initial guess increases, a number of nonlinear iterations decrease. This situation happens because as the initial guess is closer to an actual solution (FOM solution), fewer iterations of the nonlinear solver are required to reach convergence.

Example 2.2: Indentation radius and indentation depth are parameters. Next, we use $\mu = [In_R, In_D] \in (0.15, 0.4) \times (0.1, 0.4)$, and the details of model settings could be found in Supplementary sec. 2.2. We present one of the test dataset in Fig. 3b and a number of nonlinear iterations used by the nonlinear solver in Fig. 3f. From Fig. 3f, on average, using FOM default initialization, the solver takes 6.30 iterations. Using BT-ROM-, BBT-ROM-, and in-ROM-assisted, the solver takes 7.52, 3.04, and 1.08 iterations, respectively. The trend of the number of iterations is in line with the previous example, i.e., using BT-ROM-assisted increases the computational burden to the system by 19.37%, while using BBT-ROM- or in-ROM-assisted achieves speed up by 51.75% or 82.86%.

Similarly to the previous example (the number of degrees of freedom is identical - the total degrees of freedom for this FOM, an unstructured mesh, is 3993, which means 1331 for each displacement in x-, y-, and z-directions.), one nonlinear iteration takes approximately 10 s (63 s for 6.30 iterations) computed through Intel(R) Core(TM) i7-9750H CPU. Consequently, the BBT-ROM model saves us around 33 s per FOM evaluation, and the in-ROM saves us approximately 52 s per FOM evaluation. The prediction time of the BBT-ROM model takes about 0.001 s, while the in-ROM takes around 8 s (both using the same Intel(R) Core(TM) i7-9750H CPU). Hence, the actual wall time saving for the in-ROM is 44 s. Again, the training time of the BBT-ROM through NVIDIA Quadro RTX 5000 Mobile Max-Q is about 30 min. The training time of the in-ROM using Intel(R) Core(TM) i7-9750H CPU is about 60 min.

In line with the previous example, we observe correlations between nonlinear iterations and relative error. To elaborate, a ROM that provides a more accurate prediction can assist in reducing a number of nonlinear iterations (i.e., as an initial guess is closer to a FOM solution, the less iteration the nonlinear solver requires to take to converge.). The relative error results are presented in Fig. 3g. We observe that the in-ROM delivers the most accurate predictions (a relative error on average of 0.1%), the BBT-ROM comes in second (a relative error on average of 6.0%), and the BT-ROM has the worst accuracy (a relative error on average of 32.07%). The challenge of contact problems, similar to the previous one, also stems from the fact that we have only a small area of contact.

Example 2.3: Indentation location is a parameter. Lastly, we use the indentation location as our parameter, $\mu = [x, y] \in (-0.3, 0.3) \times (-0.3, 0.3)$. The details of this setting are presented in Supplementary sec. 2.3. The number of degrees of freedom for this FOM is 70602, an unstructured mesh, which means 23,534 for each displacement in x-, y-, and z-directions. We present one of the test dataset in Fig. 3c and a number of nonlinear iterations in Fig. 3h. On average, using zero-vector initialization, the nonlinear solver takes 6.16 iterations, using BT-ROM-, BBT-ROM-, and in-ROM-assisted, the solver takes 5.4, 4.76, and 6.22 iterations, respectively. These results are different from the previous two settings, as using in-ROM, the computational cost is increased by 0.97%. BT-ROM achieves speed up by 12.33%, and BBT-ROM decreases the computational cost by 22.72%.

This setting has many more degrees of freedom than the previous two settings resulting in one nonlinear iteration computed through Intel(R) Core(TM) i7-9750H CPU taking approximately 35 s (or 215.6 s for 6.16 iterations). In short, using the in-ROM-assisted takes around 2.10 s more than the FOM default initialization

(zero-vector initialization). In contrast, compared with the zero-vector initialization, using the BT-ROM, the solver takes 26.60 s less, and using the BBT-ROM, the nonlinear solver takes 49.00 s less. The prediction time of the BT-ROM and BBT-ROM models is about 0.001 s (similar to two previous examples). The BT-ROM and BBT-ROM training times are approximately 60 and 55 min computed using NVIDIA Quadro RTX 5000 Mobile Max-Q, respectively. It is higher than the two previous examples because the number of degrees of freedom is substantially larger. The in-ROM takes 11 s per prediction resulting in the actual wall time incremental of 13.10 s. The training time of the in-ROM using Intel(R) Core(TM) i7-9750H CPU is about 110 min.

Similar to two previous settings, there are correlations between a number of nonlinear iterations and relative error, see Fig. 3h-i. To elaborate, we observe that the higher accuracy ROMs provide fewer nonlinear iterations (i.e., the nonlinear solver required to converge). As an initial guess is closer to a FOM solution, it is easier for the nonlinear solver to step toward converged solutions. The relative error results of this setting are presented in Fig. 3i. We observe that the BBT-ROM offers the most accurate prediction and has a relative error on average of 17.17%. The BT-ROM comes the second and has a relative error on average of 33.67%. In contrast to the two previous settings, the in-ROM has the lowest accuracy with a relative error on average of 38.37%. We speculate that as the in-ROM relies on POD (linear manifolds), it fails to capture this setting as the problem lies within nonlinear manifolds. Please refer to Kadeethum et al.^{13,25} for detailed discussions on linear and nonlinear manifolds. Furthermore, the BT models (BT-ROM and BBT-ROM) outperformed the in-ROM. In line with two previous settings, we still have only a small area of contact (imbalanced data problem), resulting in BBT-ROM outperforming BT-ROM.

Example 3: Two-phase flow in layered porous material. Throughout Example 3, we focus on a time-dependent two-phase flow in layered porous media. The details of the problem statement and governing equation can be found in Supplementary sec. 3. In this example, we have two state variables, pressure (p_h) and saturation (s_h) , and both variables have the same number of degrees of freedom of 2548. Similar to Example 2, our μ is homogeneous and takes values in a certain range. Hence, BT-ROM (Supplementary sec. 5.2) and BBT-ROM (Supplementary sec. 5.3) are suitable in this case. As we have illustrated in Example 2, BBT-ROM performs better than BT-ROM (as well as more stably than in-ROM (Supplementary sec. 5.4)), we use only BBT-ROM with $N_{en} = 10$ and sub-sample of a quarter of the total training data in this example. We use $\mu = [t, \kappa_{top}] \in (0.0, 100.0) \times (1.08 \times 10^{-11}, 9.97 \times 10^{-10})]$. Note that our model treats the time domain as one of the parameters^{13,25}. We fix the permeability of the bottom layer and set the porosity in the top and bottom layers to 0.1 and 0.2, respectively. We inject one phase on the left and produce both phases on the right by imposing a fixed pressure on both boundaries. The top and bottom boundaries are closed to flow. The viscosity and density of the injected and displaced phases are $(1.0 \times 10^{-3} \text{ Pa s}, 1.0 \times 10^{3} \text{ kg/m}^{3})$ and $(5.0 \times 10^{-3} \text{ Pa s}, 1.0 \times 10^{-3} \text{ kg/m}^{3})$ 7.0×10^2 kg/m³), respectively. It is worth mentioning that for defining μ in this example, we use the permeability divided by the viscosity of the injected phase. We have a training set $M_{train} = 136$ resulting in $N_t M_{train} =$ 13,600. To elaborate, we have a training set of M_{train} generated by choosing 136 values of parameters and, for each parameter set, we collect solutions for 100 timestamps. We select a validation set $N_t M_{validation} = 5\%$ of $N_t M_{\text{train}}$ (randomly selected, see Supplementary sec. 5.3 for more detail), and test set $M_{\text{test}} = 19$ resulting in $N_t M_{\text{test}} = 1900$. In contrast to the two previous examples, there are 20 cases that FOMs do not converge using a default initialization ($X_h(t^{n-1}, \mu^{(i)})$ as an initial guess for $X_h(t^n, \mu^{(i)})$).

Our results are presented in Fig. 4. We show one of our test dataset where the FOMs converge in Fig. 4a. The relative errors for s_h and p_h are illustrated in Fig. 4b,c, respectively. From these figures, we observe that the relative error of s_h field, is 0.79% (average), 0.09% (minimum), and 30.03% (maximum). We note that the query—a pair of t^n , $\mu^{(i)}$ —which has a relative error that exceeds 5%, is only 0.46% of the total queries ($N_t M_{test} = 1900$). The relative error of p_h field is much lower than that of the s_h field. The relative error of p_h field, is 0.17% (average), 0.03% (minimum), and 2.89% (maximum).

A number of nonlinear iterations (for parameters for which the FOMs converge) are presented in Fig. 4d. We note that a number of nonlinear iterations here are an average over all $t \cdot 0 =: t^0 < t^1 < \cdots < t^N := \tau$ for each $\mu^{(i)}$. The default initialization, $X_h(t^{n-1}, \mu^{(i)})$ as an initial guess for $X_h(t^n, \mu^{(i)})$, takes 934.68 iterations on average. Using BBT-ROM to initialize p_h , the average number of nonlinear iterations is 916.41. With \hat{s}_h initialization, the average number of nonlinear iterations is 758.57. Using both \hat{s}_h and \hat{p}_h initialization, a number of nonlinear iterations are 770.91 on average. These results imply that using BBT-ROM-assisted achieves speed up by 1.95%, 18.84%, or 17.52% for \hat{p}_h initialization, \hat{s}_h initialization, or both \hat{s}_h and \hat{p}_h initialization, respectively. In terms of wall time, each nonlinear iteration takes 0.2 s using AMD EPYC 7452. As a result, using \hat{p}_h initialization \hat{p}_h initialization, or both \hat{s}_h and \hat{p}_h initialization saves 3.65, 35.22, or 32.75 s, respectively. The prediction of BBT-ROM takes about 0.001 s per inquiry, which means 0.01 s for 100 timestamps. This cost is much cheaper compared to the FOM solver itself.

We also present one additional benefit of using BBT-ROM-assisted, namely, cases that diverged using default initialization now converge—see Fig. 4e. Using BBT-ROM to initialize p_h sees 16 out of 20 cases (80%) converging that initially diverged with default initialization. The average number of nonlinear iterations is 1051.23. Using BBT-ROM to initialize s_h sees 18 out of 20 of those cases (90%) now converging, and the average number of nonlinear iterations is 846.57. Using BBT-ROM to initialize s_h and p_h sees all the cases (100%) converging with an average number of nonlinear iterations of 829.39. From these results, by using BBT-ROM-assisted, one can reduce computational cost as well as improve convergence. Again, each nonlinear iteration takes 0.2 s calculating by AMD EPYC 7452. The BBT-ROM training time take approximately 45 min computed using NVIDIA Quadro RTX 5000 Mobile Max-Q.

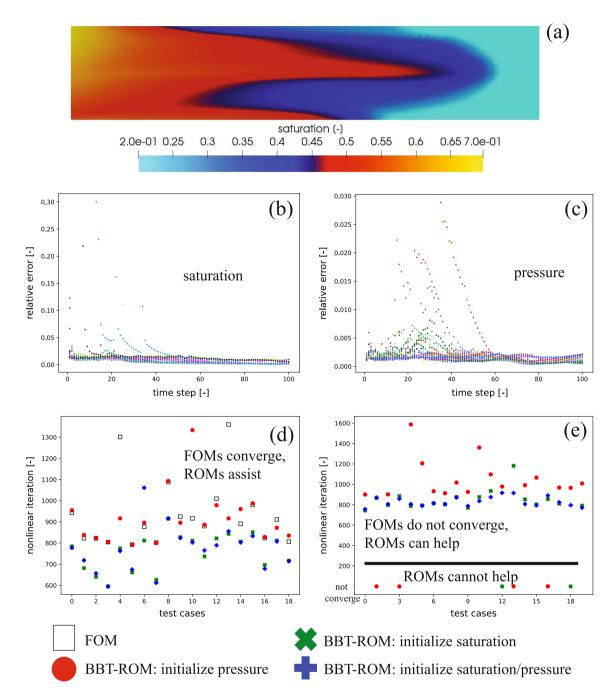


Figure 4. Example 3—results: (a) samples of test dataset results of $\kappa_{top} = 2.42 \times 10^{-10} \text{ m}^2/\text{Pa}$ s at 50 days, (b) pressure (p_h) , (c) saturation (s_h) —relative error (see Eq. 3) of *test dataset* results, (d) number of nonlinear iterations for cases that the FOMs converge and we use BBT-ROM to speed up, and (e) number of nonlinear iterations for cases that the FOMs do not converge and we use BBT-ROM to improve the convergence. The nonlinear solver iteration using default FOM initialization, $X_h(t^{n-1}, \mu^{(i)})$ as an initial guess for $X_h(t^n, \mu^{(i)})$, is shown with a black square, using BBT-ROM pressure initialization is shown with a red dot, using BBT-ROM saturation is illustrated with a green cross, using BBT-ROM saturation and pressure initialization is presented with a blue plus. A number of nonlinear iterations here are an average over all $t - 0 =: t^0 < t^1 < \cdots < t^N := \tau$ for each $\mu^{(i)}$. The relative error (see Eq. 3) is calculated between FOM and BBT-ROM for each $\mu - \kappa_{top}$ in this case.

Example 4: Phase-field approach for fracture propagation. We utilize a time-dependent phase-field modeling to capture fracture propagation for homogeneous material. The details of the problem statement and the governing equation can be found in Supplementary sec. 4. In the computational domain as shown in Supplementary fig. 7a, the phase-field fracture initiates from the center of the domain and propagates to the left end of the boundary. The fracture propagation is due to the quasi-static tension force boundary condition from the top of the boundary. The fracture propagation speed and the initiation of the fracture time depend on the

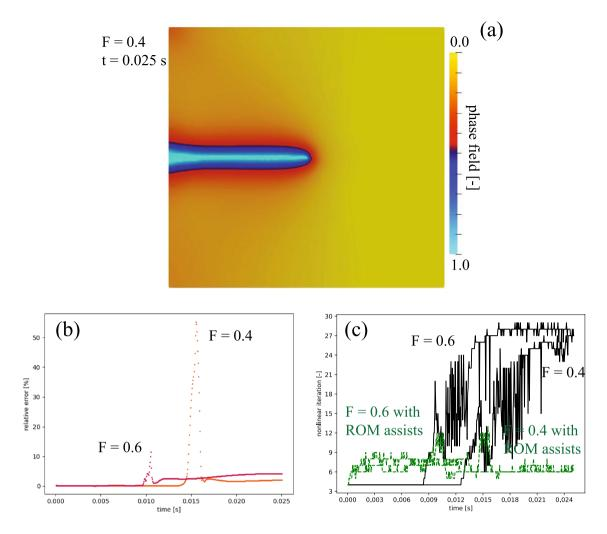


Figure 5. Example 4—results: (a) samples of test dataset results of F = 0.4 N at 0.025 s, (b) relative error (see Eq. 3) of test dataset results, and (c) number of nonlinear iterations for test cases as a function of time with and without ROM assist. Again, the nonlinear solver iteration using default FOM initialization, $X_h(t^{n-1}, \mu^{(i)})$ as an initial guess for $X_h(t^n, \mu^{(i)})$, is shown with a black solid line and using BBT-ROM pressure initialization is shown with a green dashed line. The relative error (see Eq. 3) is calculated between FOM and BBT-ROM for each μ —F as a function of time.

given tension force. In this example, we have two state variables, displacement (u_h) and phase field (pf_h). Each has a degree of freedom of 11,646 and 5823, respectively. Our μ is force exert to the domain (F) and takes values in a certain range $\mu = [t, F] \in (0.00005, 0.025) \times (0.1, 2.0)]$. We here use only BBT-ROM (Supplementary sec. 5.3) because μ is homogeneous, similar to Examples 2 and 3, and we have shown its performance in Example 2. Again, we use N_{en} = 10 and sub-sample of a quarter of the total training data in this example.

Here, $M_{\text{train}} = 9$ resulting in $N_t M_{\text{train}} = 4509$. To elaborate, we have a training set of M_{train} generated by choosing 9 values of parameters and, for each parameter set, we collect solutions for 501 timestamps. We select a validation set $N_t M_{\text{validation}} = 5\%$ of $N_t M_{\text{train}}$ (randomly selected, see Supplementary sec. 5.3 for more detail), and test set $M_{\text{test}} = 2$ resulting in $N_t M_{\text{test}} = 1002$. We note that we use only pf_h as an initial guess of pf_h and leave u_h to a default initialization. This shows another advantage of non-intrusive ROMs for coupled multiphysical processes in which we can selectively focus only on the quantities of interest (pf_h in this case or X_h in a general sense) without necessarily carrying on the construction of the ROM for u_h . We note here that, similar to all previous examples, the default initialization represents cases where we use $X_h(t^{n-1}, \mu^{(i)})$ as an initial guess for $X_h(t^n, \mu^{(i)})$. The ROM (BBT-ROM in this case) assists FOM by using $\widehat{X}_h(t^n, \mu^{(i)})$ as an initial guess for $X_h(t^n, \mu^{(i)})$.

Example 4's results are presented in Fig. 5. One of the test dataset is shown in Fig. 5a, F = 0.4 at t = 0.025 s. The relative error (see Eq. 3) for \hat{pf}_h as a function of time is shown in Fig. 5b. When the crack is propagated, the relative errors are substantially higher, as high as 60%, than those observed in Examples 2 and 3. In contrast, the errors are significantly low (less than 5%) before and after the fracture grows. The nonlinear iterations for two test cases as a function of time are shown in Fig. 5c. We observe that from the beginning of the simulation to right before the fracture propagates, using ROM to assist FOM's solver has a negative effect as a number of nonlinear iterations increase. However, as the fracture starts to propagate, ROM could assist in reducing the nonlinear iterations significantly. Toward the late stage of the simulation, this assistance becomes even more pronounced

Example		1	2.1	2.2	2.3	3	4	remark
Normalized wall time	FOM	O(10 ⁰)	Default initialization					
	FOM with ROM assists	$O(10^{-1})$ + $O(10^{-4})$	$O(10^{-1})$ + $O(10^{-5})$	$O(10^{-1})$ + $O(10^{-5})$	$O(10^{-1})$ + $O(10^{-6})$	$O(10^{-1})$ + $O(10^{-5})$	$O(10^{-1})$ + $O(10^{-5})$	$\approx O(10^{-1})$
	ROM	$O(10^{-4})$	$O(10^{-5})$	O(10 ⁻⁵)	O(10 ⁻⁶)	$O(10^{-5})$	O(10 ⁻⁵)	cGAN-ROM for Ex. 1
Average relative error of ROM com- pared to FOM		0.13%	10.35%	6.17 %	17.17%	0.17%, 0.79%	2.33%	BBT-ROM for Ex. 2, 3

Table 3. Summary of normalized wall time magnitude and relative error of ROM. ROM uses much less computational time (at least four orders of magnitude less) than the FOM nonlinear solver; hence, using ROM to assist FOM reduces a computational cost by one order of magnitude. Normalized wall time is calculated by normalizing each wall time used by the highest wall time (i.e., FOM with default initialization). For Example 3, there are two primary variables, p_h and s_h ; therefore, we report two relative error values for these two variables, respectively.

as the nonlinear iterations through default initialization grow larger while using ROM-assisted remains almost similar to the trend before the fracture starts to propagate.

The cumulative nonlinear iterations for F = 0.4 are 5615 and 3505 for default initialization and ROM-assisted, respectively. This results in a speed up of 38%. For F = 0.6, the cumulative nonlinear iterations are 8357 and 3319 for default initialization and ROM-assisted, respectively, resulting in a speed up of 61%. These results illustrate that even though the ROM fails to mimic the phase-field modeling for fracture propagation (the relative error is as high as 60%), using ROM-assisted could still reduce the computational cost as much as 61%. In terms of wall time, each nonlinear iteration takes approximately 0.2 s using a single Intel(R) Xeon(R) CPU E5-2680 v3@2.50 GHz. As a result, using pf_h initialization saves approximately 420 s in the nonlinear iterations. The prediction of BBT-ROM takes about 0.001 s per inquiry, which means 0.501 s for 501 timestamps. This cost is much cheaper compared to the FOM solver itself. The BBT-ROM training time takes approximately 30 min using NVIDIA Quadro RTX 5000 Mobile Max-Q.

One additional point for this example is that most of the computational resources are allocated to states before and after fracture propagates for this type of problem. However, what we actually are interested in is (1) when the fracture starts to propagate and (2) when it ends. Hence, we believe that, for the future study, one can build ROM to approximate the fracture dynamics period (start and stop) and simply neglect the building up of energy (before the fracture propagates) period. This way, we can even further save our computational resources.

Discussion

Even though ROM can deliver a reasonable accuracy at a much lower computational cost, it might not be suitable for an application where precision is paramount. In this case, FOM or a high-fidelity model is still preferable. FOM, however, requires a substantial amount of computational resources, especially in a nonlinear system. Besides, it is not trivial to solve this nonlinear system since, with a non-optimal initial guess or solving algorithm, your solver might not converge at all. Hence, this work proposes a novel approach to achieve the accuracy of FOM performance and improve the convergence of FOM solutions with computational efficiency.

We have illustrated the use of a low-fidelity model (or ROM) as an initial guess (ROM-assisted) to a FOM's nonlinear solver, which can achieve speed up from 18 to 73% (cGAN-ROM for Example 1 and BBT-ROM for the rest), see Table 1. Moreover, this proposed procedure achieves convergence in all cases that diverge because of the default initial guess (see Example 3), which is a substantial benefit. Since our ROMs are data-driven or non-intrusive, the proposed procedure can easily lend themselves to any nonlinear physics-based problems. We have also illustrated that this procedure is applicable to discretizations based on finite volume (Example 1), finite element (Examples 2 and 4), and hybrid finite volume—finite element (Example 3).

We have summarized the normalized wall time magnitude, normalizing each wall time used by the highest wall time (i.e., FOM with default initialization) and the relative error of ROM in Table 3. Here, we present a relative magnitude of wall time spent for each approach; (1) FOM with default initialization, (2) FOM with ROM assists, and (3) ROM. Since using FOM with default initialization takes the highest wall time, it is represented by $O(10^0)$. For all tested cases with different ROM approaches, ROM-assisted FOM's nonlinear solver can save the wall time by one order of magnitude. We note that the prediction time of ROM is insignificant at a scale of $O(10^{-4} \sim 10^{-5})$ compared to FOM's nonlinear solver. We also show that, even though ROM delivers decent accuracy for Examples 1 and 3 with average relative errors less than 1%, it cannot provide a proper prediction for Examples 2 and 4 (i.e., Example 2 has an average relative errors more than 5%, and Example 4 has the largest relative error of 60%). Hence, using ROM-assisted is essential to obtain a solution which accurate within the tolerance prescribed by the stopping criterion of the nonlinear solver with a much cheaper cost.

Another benefit of using ROM-assisted is it can improve the convergence rate. As a system of nonlinear PDEs is not straightforward to solve, and the convergence rate highly depends on the initial guess, preconditioner, or solving algorithm^{32–35}, we have shown that ROM-assisted can converge all diverged cases (with default initialization). This characteristic is preferable and beneficial to many engineering applications.

However, there are computational costs associated with the training of these non-intrusive ROMs. The majority of costs is allocated to the generation of the training data itself. We speculate that an adaptive sampling technique⁶⁸⁻⁷⁰ or incorporating physical information^{71,72} could reduce the required number of training data while

maintaining similar accuracy. The cost of training of BT-ROM and BBT-ROM ranges from 30 to 45 min using a graphic processing unit (GPU), while the training of cGAN-ROM uses a significantly higher cost of 4 h through a GPU (see Table 1). We note that without GPU computing, the training time of these models is impractical, which might hinder the applicability of these models. It should be noted that our ROMs are trained on a specific topology (i.e., fixed degrees of freedom, coordinates, and connectivity) for each problem. As a result, if we alter the topology, we need to retrain our ROMs.

Conclusion

Through this work, we have illustrated that by using reduced order modeling (ROM) as an initial guess to a nonlinear solver of full order modeling (FOM), we can reduce computation cost (fewer nonlinear iterations) and improve the convergence rate. To elaborate on these benefits, we showcase our framework through four different physics problems discretized by different numerical methods (e.g., finite volume or finite element). Our results show that our approach speeds up nonlinear solvers by 18–73%. Besides, our framework improves the convergence of FOMs that would have otherwise diverged with default initial guesses. We want to emphasize that as our ROMs are data-driven and non-intrusive, we can apply them to any nonlinear physics-based problem.

Data availability

Our ROMs and all data generated or analyzed during this study will be available publicly through the Sandia National Laboratories software portal—a hub for GitHub-hosted open source projects (https://github.com/sandi alabs) with Sandia National lab's internal review and approval process.

Received: 11 July 2022; Accepted: 14 October 2022 Published online: 23 November 2022

References

- 1. Cheung, J. & Zhang, M. Parametric design of pressure-relieving foot orthosis using statistics-based finite element method. *Med. Eng. Phys.* **30**, 269–277 (2008).
- 2. Puig, L., Barton, A. & Rando, N. A review on large deployable structures for astrophysics missions. Acta Astronaut. 67, 12–26 (2010).
- Yoon, H., Kang, Q. & Valocchi, A. Lattice Boltzmann-based approaches for pore-scale reactive transport. *Rev. Mineral. Geochem.* 80, 393–431 (2015).
- Choo, J. & Sun, W. Cracking and damage from crystallization in pores: Coupled chemo-hydro-mechanics and phase-field modeling. Comput. Methods Appl. Mech. Eng. 335, 347–349 (2018).
- Kadeethum, T., Salimzadeh, S. & Nick, H. An investigation of hydromechanical effect on well productivity in fractured porous media using full factorial experimental design. J. Petrol. Sci. Eng. 181, 106233 (2019).
- Garcia-Cardona, C., Fernandez-Godino, M., O'Malley, D. & Bhattacharya, T. Uncertainty bounds for multivariate machine learning predictions on high-strain brittle fracture. *Comput. Mater. Sci.* 201, 110883 (2022).
- 7. Evans, G., Blackledge, J. & Yardley, P. Numerical Methods for Partial Differential Equations (Springer, ****, 2012).
- 8. Hansen, P. Discrete Inverse Problems: Insight and Algorithms Vol. 7 (Siam, ***, 2010).
- 9. Hesthaven, J. et al. Certified Reduced Basis Methods for Parametrized Partial Differential Equations (Springer, ***, 2016).
- 10. Lee, J., Yoon, H., Kitanidis, P., Werth, C. & Valocchi, A. Scalable subsurface inverse modeling of huge data sets with an application
- to tracer concentration breakthrough data from magnetic resonance imaging. *Water Resour. Res.* 52, 5213–5231 (2016).
 11. Schilders, W. Introduction to model order reduction. In *Model Order Reduction: Theory, Research Aspects and Applications* 3–32 (Springer, ***, 2008).
- 12. Venturi, L., Ballarin, F. & Rozza, G. A weighted POD method for elliptic PDEs with random inputs. J. Sci. Comput. 81, 136–153 (2019).
- Kadeethum, T. et al. Non-intrusive reduced order modeling of natural convection in porous media using convolutional autoencoders: Comparison with linear subspace techniques. Adv. Water Resour. 20, 104098 (2022).
- 14. Cleary, J. & Witten, I. Data compression using adaptive coding and partial string matching. *IEEE Trans. Commun.* **32**, 396–402 (1984).
- DeCaria, V., Iliescu, T., Layton, W., McLaughlin, M. & Schneier, M. An artificial compression reduced order model. SIAM J. Numer. Anal. 58, 565–589 (2020).
- Lee, K. & Carlberg, K. T. Model reduction of dynamical systems on nonlinear manifolds using deep convolutional autoencoders. J. Comput. Phys. 404, 108973. https://doi.org/10.1016/j.jcp.2019.108973 (2020).
- Phillips, T. R. F., Heaney, C. E., Smith, P. N. & Pain, C. C. An autoencoder-based reduced-order model for eigenvalue problems with application to neutron diffusion. *Int. J. Numer. Methods Eng.* 122, 3780–3811. https://doi.org/10.1002/nme.6681 (2021).
- Hoang, C., Choi, Y. & Carlberg, K. Domain-decomposition least-squares Petrov–Galerkin (dd-lspg) nonlinear model reduction. Comput. Methods Appl. Mech. Eng. 384, 113997 (2021).
- Choi, Y. & Carlberg, K. Space-time least-squares Petrov–Galerkin projection for nonlinear model reduction. SIAM J. Sci. Comput. 41, A26–A58 (2019).
- Hesthaven, J. & Ubbiali, S. Non-intrusive reduced order modeling of nonlinear problems using neural networks. J. Comput. Phys. 363, 55–78 (2018).
- Ballarin, F., D'amario, A., Perotto, S. & Rozza, G. A POD-selective inverse distance weighting method for fast parametrized shape morphing. Int. J. Numer. Methods Eng. 117, 860–884 (2019).
- O'Malley, D., Golden, J. & Vesselinov, V. Learning to regularize with a variational autoencoder for hydrologic inverse analysis. arXiv:1906.02401 (arXiv preprint) (2019).
- Kim, Y., Choi, Y., Widemann, D. & Zohdi, T. A fast and accurate physics-informed neural network reduced order model with shallow masked autoencoder. J. Comput. Phys. 20, 110841 (2021).
- Fresca, S., Dede, L. & Manzoni, A. A comprehensive deep learning-based approach to reduced order modeling of nonlinear timedependent parametrized PDEs. J. Sci. Comput. 87, 1–36 (2021).
- Kadeethum, T. et al. Reduced order modeling with barlow twins self-supervised learning: Navigating the space between linear and nonlinear solution manifolds. arXiv:2202.05460 (arXiv preprint) (2022).
- Heaney, C. E. et al. An AI-based non-intrusive reduced-order model for extended domains applied to multiphase flow in pipes. Phys. Fluids 34, 055111. https://doi.org/10.1063/5.0088070 (2022).
- Xiao, D., Fang, F., Pain, C. & Hu, G. Non-intrusive reduced-order modelling of the Navier–Stokes equations based on rbf interpolation. Int. J. Numer. Methods Fluids 79, 580–595 (2015).

- Xiao, D. et al. Non-intrusive reduced order modelling of the Navier–Stokes equations. Comput. Methods Appl. Mech. Eng. 293, 522–541 (2015).
- Kadeethum, T. et al. A framework for data-driven solution and parameter estimation of pdes using conditional generative adversarial networks. Nat. Comput. Sci. 1, 819–829. https://doi.org/10.1038/s43588-021-00171-3 (2021).
- 30. Kadeethum, T. et al. Continuous conditional generative adversarial networks for data-driven solutions of poroelasticity with heterogeneous material properties. Comput. Geosci. 167, 105212 (2022).
- 31. Kadeethum, T., Ballarin, F. & Bouklas, N. Data-driven reduced order modeling of poroelasticity of heterogeneous media based on a discontinuous Galerkin approximation. *GEM-Int. J. Geomath.* **12**, 1–45 (2021).
- Kanzow, C., Yamashita, N. & Fukushima, M. Levenberg–Marquardt methods with strong local convergence properties for solving nonlinear equations with convex constraints. J. Comput. Appl. Math. 172, 375–397. https://doi.org/10.1016/j.cam.2004.02.013 (2004).
- McCullough, B. D. & Vinod, H. D. Verifying the solution from a nonlinear solver: A case study. Am. Econ. Rev. 93, 873–892 (2003).
 Castelletto, N., White, J. & Tchelepi, H. Accuracy and convergence properties of the fixed-stress iterative solution of two-way
- Castelletto, N., White, J. & Tchelepi, H. Accuracy and convergence properties of the fixed-stress iterative solution of two-way coupled poromechanics. *Int. J. Numer. Anal. Methods Geomech.* 39, 1593–1618 (2015).
 Castelletto, D. et al. Interpreted by convergence in the stress in the
- 35. Salinas, P. *et al.* Improving the convergence behaviour of a fixed-point-iteration solver for multiphase flow in porous media. *Int. J. Numer. Methods Fluids* 84, 466–476 (2017).
- Huang, J., Wang, H. & Yang, H. Int-deep: A deep learning initialized iterative method for nonlinear problems. J. Comput. Phys. 419, 109675 (2020).
- Antonietti, P., Caldana, M. & Dede, L. Accelerating algebraic multigrid methods via artificial neural networks. arXiv:2111.01629 (arXiv preprint) (2021).
- Silva, V., Salinas, P., Jackson, M. & Pain, C. Machine learning acceleration for nonlinear solvers applied to multiphase porous media flow. Comput. Methods Appl. Mech. Eng. 384, 113989 (2021).
- Nikolopoulos, S., Kalogeris, I., Papadopoulos, V. & Stavroulakis, G. Ai-enhanced iterative solvers for accelerating the solution of large scale parametrized linear systems of equations. arXiv:2207.02543 (arXiv preprint) (2022).
- 40. Antonietti, P. & Manuzzi, E. Refinement of polygonal grids using convolutional neural networks with applications to polygonal discontinuous galerkin and virtual element methods. *J. Comput. Phys.* **452**, 110900 (2022).
- Lee, S., Kadeethum, T. & Nick, H. Choice of interior penalty coefficient for interior penalty discontinuous Galerkin method for Biot's system by employing machine learning. arXiv:2007.10119 (arXiv preprint) (2020).
- 42. Tassi, T., Zingaro, A. & Dede, L. A machine learning approach to enhance the supg stabilization method for advection-dominated differential problems. arXiv:2111.00260 (arXiv preprint) (2021).
- 43. Weymouth, G. Data-driven multi-grid solver for accelerated pressure projection. Comput. Fluids 20, 105620 (2022).
- 44. Zhou, L. & Walker, H. Residual smoothing techniques for iterative methods. SIAM J. Sci. Comput. 15, 297-312 (1994).
- Scott, M. & Fenves, G. Krylov subspace accelerated newton algorithm: Application to dynamic progressive collapse simulation of frames. J. Struct. Eng. 136, 473–480 (2010).
- Karr, C., Weck, B. & Freeman, M. Solutions to systems of nonlinear equations via a genetic algorithm. *Eng. Appl. Artif. Intell.* 11, 369–375 (1998).
- Luo, Y., Yuan, D. & Tang, G. Hybrid genetic algorithm for solving systems of nonlinear equations. Jisuan Lixue Xuebao (Chin. J. Comput. Mech.) (China) 22, 109–114 (2005).
- Luo, Y.-Z., Tang, G.-J. & Zhou, L.-N. Hybrid approach for solving systems of nonlinear equations using chaos optimization and quasi-newton method. *Appl. Soft Comput.* 8, 1068–1073 (2008).
- Kim, S., Lee, Y. & Shin, B. Newton's method for the Navier–Stokes equations with finite-element initial guess of stokes equations. Comput. Math. Appl. 51, 805–816 (2006).
- Kim, S., Lee, E. & Choi, W. Newton's algorithm for magnetohydrodynamic equations with the initial guess from stokes-like problem. J. Comput. Appl. Math. 309, 1–10 (2017).
- 51. Chen, Z., Huan, G. & Ma, Y. Computational Methods for Multiphase Flows in Porous Media Vol. 2 (MaSiam, ***, 2006).
- 52. Zong, W., Huang, G. & Chen, Y. Weighted extreme learning machine for imbalance learning. Neurocomputing 101, 229-242 (2013).
- 53. Thabtah, F., Hammoud, S., Kamalov, F. & Gonsalves, A. Data imbalance in classification: Experimental evaluation. *Inf. Sci.* 513, 429-441 (2020).
- Farthing, M. & Ogden, F. Numerical solution of Richards' equation: A review of advances and challenges. Soil Sci. Soc. Am. J. 81, 1257–1269 (2017).
- Dexter, A., Czyż, E., Richard, G. & Reszkowska, A. A user-friendly water retention function that takes account of the textural and structural pore spaces in soil. *Geoderma* 143, 243–253 (2008).
- Al-Mayah, A., Moseley, J. & Brock, K. Contact surface and material nonlinearity modeling of human lungs. *Phys. Med. Biol.* 53, 305 (2007).
- 57. Luo, Y., Li, M. & Kang, Z. Topology optimization of hyperelastic structures with frictionless contact supports. *Int. J. Solids Struct.* 81, 373–382 (2016).
- 58. Yoon, H. *et al.* Impact of depositional and diagenetic heterogeneity on multiscale mechanical behavior of Mancos Shale, New Mexico and Utah, USA (2019).
- 59. Blunt, M., King, M. & Scher, H. Simulation and theory of two-phase flow in porous media. Phys. Rev. A 46, 7680 (1992).
- 60. Yoon, H., Oostrom, M., Wietsma, T. W., Werth, C. J. & Valocchi, A. J. Numerical and experimental investigation of dnapl removal mechanisms in a layered porous medium by means of soil vapor extraction. *J. Contam. Hydrol.* **109**, 1–13 (2009).
- 61. Krishnamurthy, P. G. et al. Comparison of darcy's law and invasion percolation simulations with buoyancy-driven co2-brine multiphase flow in a heterogeneous sandstone core. J. Petrol. Sci. Eng. 155, 54–62 (2017).
- Lee, S., Mikelic, A., Wheeler, M. & Wick, T. Phase-field modeling of two phase fluid filled fractures in a poroelastic medium. *Multisc. Model. Simul.* 16, 1542–1580 (2018).
- Santillan, D., Juanes, R. & Cueto-Felgueroso, L. Phase field model of hydraulic fracturing in poroelastic media: Fracture propagation, arrest, and branching under fluid injection and extraction. J. Geophys. Res. Solid Earth 123, 2127–2155 (2018).
- 64. Na, S., Sun, W., Ingraham, M. D. & Yoon, H. Effects of spatial heterogeneity and material anisotropy on the fracture pattern and macroscopic effective toughness of mancos shale in brazilian tests. J. Geophys. Res. Solid Earth 122, 6202–6230 (2017).
- Salimzadeh, S., Hagerup, E., Kadeethum, T. & Nick, H. The effect of stress distribution on the shape and direction of hydraulic fractures in layered media. *Eng. Fract. Mech.* 215, 151–163 (2019).
- 66. Mogensen, P. K. & Riseth, A. N. Optim: A mathematical optimization package for julia. J. Open Source Softw. 3, 25 (2018).
- 67. Balay, S. et al. PETSc Users Manual. Tech. Rep. ANL-95/11-Revision 3.10, Argonne National Laboratory (2018).
- Paul-Dubois-Taine, A. & Amsallem, D. An adaptive and efficient greedy procedure for the optimal training of parametric reducedorder models. *Int. J. Numer. Methods Eng.* 102, 1262–1292 (2015).
- 69. Vasile, M. et al. Adaptive sampling strategies for non-intrusive pod-based surrogates. Eng. Comput. 20, 20 (2013).
- Choi, Y., Boncoraglio, G., Anderson, S., Amsallem, D. & Farhat, F. Gradient-based constrained optimization using a database of linear reduced-order models. J. Comput. Phys. 423, 25 (2020).
- 71. Raissi, M., Perdikaris, P. & Karniadakis, G. Physics-informed neural networks: A deep learning framework for solving forward and inverse problems involving nonlinear partial differential equations. J. Comput. Phys. **378**, 686–707 (2019).

72. Kadeethum, T., Jørgensen, T. M. & Nick, H. M. Physics-informed neural networks for solving nonlinear diffusivity and Biot's equations. *PLoS One* **15**, e0232683 (2020).

Acknowledgements

TK and HY were supported by the Laboratory Directed Research and Development program (218328) at Sandia National Laboratories and US Department of Energy Office of Fossil Energy and Carbon Management, Science-Informed Machine Learning to Accelerate Real Time Decisions-Carbon Storage (SMART-CS) initiative. FB thanks the project "Reduced order modelling for numerical simulation of partial differential equations" funded by the Università Cattolica del Sacro Cuore, and the European Union's Horizon 2020 research and innovation program under the Marie Skłodowska-Curie Actions, Grant agreement 872442 (ARIA). DO acknowledges support from Los Alamos National Laboratory's Laboratory Directed Research and Development Early Career Award (20200575ECR). IA is supported by the National Science Foundation Graduate Research Fellowship under Grant No. DGE-2139899. NB acknowledges the support by the Air Force Office of Scientific Research under award number FA9550-22-1-0075. CH is supported by funding from the EPSRC project RELIANT (EP/V036777/1). CP acknowledges the following EPSRC Grants: INHALE (EP/T003189/1), PREMIERE (EP/T000414/1), MUF-FINS (EP/P033180/1) and MAGIC (EP/N010221/1). We also thank the editor and two anonymous reviewers for their insightful comments and constructive suggestions. Sandia National Laboratories is a multimission laboratory managed and operated by National Technology and Engineering Solutions of Sandia, LLC, a wholly owned subsidiary of Honeywell International Inc. for the U.S. Department of Energy's National Nuclear Security Administration under contract DE-NA0003525. This paper describes objective technical results and analysis. Any subjective views or opinions that might be expressed in the paper do not necessarily represent the views of the U.S. Department of Energy or the United States Government. This article has been authored by an employee of National Technology & Engineering Solutions of Sandia, LLC under Contract No. DE-NA0003525 with the U.S. Department of Energy (DOE). The employee owns all right, title and interest in and to the article and is solely responsible for its contents. The United States Government retains and the publisher, by accepting the article for publication, acknowledges that the United States Government retains a non-exclusive, paid-up, irrevocable, world-wide license to publish or reproduce the published form of this article or allow others to do so, for United States Government purposes. The DOE will provide public access to these results of federally sponsored research in accordance with the DOE Public Access Plan https://www.energy.gov/downloads/doe-public-access-plan.

Author contributions

T.K.: conceptualization, formal analysis, software, validation, writing—original draft, writing—review and editing. D.O.: conceptualization, formal analysis, supervision, validation, writing—review and editing. F.B.: conceptualization, formal analysis, supervision, validation, writing—review and editing. I.A.: software, validation, writing—review and editing. J.N.F.: validation, writing—review and editing. N.B.: funding acquisition, supervision, writing—review and editing. V.L.S.S.: software, validation, writing—review and editing. P.S.: software, formal analysis, supervision, writing—review and editing. C.E.H.: software, formal analysis, supervision, writing—review and editing. C.C.P.: formal analysis, funding acquisition, supervision, writing—review and editing. S.L.: software, formal analysis, supervision, writing—review and editing. H.S.V.: formal analysis, supervision, writing—review and editing. H.Y.: formal analysis, funding acquisition, supervision, writing—review and editing.

Competing interests

The authors declare no competing interests.

Additional information

Supplementary Information The online version contains supplementary material available at https://doi.org/ 10.1038/s41598-022-22407-6.

Correspondence and requests for materials should be addressed to H.Y.

Reprints and permissions information is available at www.nature.com/reprints.

Publisher's note Springer Nature remains neutral with regard to jurisdictional claims in published maps and institutional affiliations.

Open Access This article is licensed under a Creative Commons Attribution 4.0 International License, which permits use, sharing, adaptation, distribution and reproduction in any medium or format, as long as you give appropriate credit to the original author(s) and the source, provide a link to the Creative Commons licence, and indicate if changes were made. The images or other third party material in this article are included in the article's Creative Commons licence, unless indicated otherwise in a credit line to the material. If material is not included in the article's Creative Commons licence and your intended use is not permitted by statutory regulation or exceeds the permitted use, you will need to obtain permission directly from the copyright holder. To view a copy of this licence, visit http://creativecommons.org/licenses/by/4.0/.

© The Author(s) 2022