scientific reports



OPEN Greenhouse gases emission reduction for electric power generation sector by efficient dispatching of thermal plants integrated with renewable systems

Ijaz Ahmed¹, Muhammad Rehan^{1,4}, Abdul Basit^{1,4} & Keum-Shik Hong^{2,3,4}

This research aims to contribute in developing a mathematical model for the composite probabilistic energy emissions dispatch (CPEED) with renewable energy systems, and it proposes a novel framework, based on an existing astute black widow optimization (ABWO) algorithm. Renewable energy power generation technology has contributed to pollution reduction and sustainable development. Therefore, this research aims to explore the CPEED problem in the context of renewable energy generation systems to enhance the energy and climate benefits of the power systems. Five benchmark test systems, combined with conventional thermal power plants and renewable energy sources such as wind and solar, are considered herein to obtain the optimum solution for cost and pollutant emission by using the ABWO approach. The ascendancy is not limited to environmental impacts, but it also provides the diversification of energy supply and reduction of reliance on imported fuels. As a result, the research findings contribute in lowering the cost of fuel and pollutant emissions, correlated with electricity generation systems, while increasing the renewable energy usage and penetration. Finally, the performance and efficacy of the designed scheme have been fully validated by comprehensive experimental results and statistical analyses.

The growing demand of electricity and power generation from fuel contribute significantly to greenhouse gases emissions and global climate change^{1,2}. This detrimental role is becoming more pronounced as the economic and industrial advancements are accelerating throughout the world. To this end, there has been a tendency for emissions reduction in the energy industry via the integration of renewable energy sources (RES) such as wind and solar alongside the traditional thermal plants. Energy emission load dispatch (EELD) is a critical problem for optimizing the power systems energy along with climate advantages under various equality and inequality constraints^{3,4}. Economic load dispatch (ELD) is currently classified into static ELD and dynamic energy emission dispatch (DEED); the later one takes both cost and emission objectives into account. Additionally, there is another high-performance composite energy emission dispatch (CPEED) problem, which integrates the renewable energy production into DEED. CPEED considers both renewable sources of energy (such as wind or solar) and the multi-objective economic emission function of the conventional thermal power plants. Further, complex constraints associated with the CPEED optimization problem are more difficult to handle due to their complex and multi-dimensional nature. When addressing the CPEED issue, it is vital to consider the limits imposed by thermal power plants such as network load demand constraint, generator operating capacity limits, ramp-rate limit of generating units, and forbidden operating regions (FOR) in addition to those imposed by renewable energy sources. As a result, CPEED is a highly difficult optimization problem with multiple objectives. Many experts are currently engaged in exploring the CPEED problem exclusively through the lens of wind and photo voltaic generation^{5,6}.

¹Department of Electrical Engineering, Pakistan Institute of Engineering and Applied Sciences (PIEAS), Islamabad, Pakistan. ²School of Mechanical Engineering, Pusan National University, 2 Busandaehak-ro, Geumjeong-gu, Busan 46241, Republic of Korea. ³Institute for Future, School of Automation, Qingdao University, Qingdao 266071, China. ⁴These authors contributed equally: Muhammad Rehan, Abdul Basit and Keum-Shik Hong. [™]email: rehangau@gmail.com

To investigate the effect of renewable energy production on power systems, the research in⁷ considers both wind and photo-voltaic renewable energy production in the CPEED objective function. Further, implementation of a novel solution, based on state of the art ABWO computing approach, has been investigated for an optimum solution of fuel cost and air emissions by considering RES. The numerical method and artificial intelligence algorithm are the two types of techniques that have been developed so far to solve EELD and DEED nonlinear objective functions, respectively. Numerical methods are generally iterative techniques, such as gradient iterative optimization algorithm⁸, lambda incremental cost iteration approach⁹, linear programming¹⁰, quadratic programming¹¹ and Newton-Raphson schema¹² to solve convex energy load dispatch (CELD) problems. Various artificial intelligence and evolutionary programming techniques such as particle swarm optimization¹³, enhanced sailfish approach (ESFA)¹⁴, genetic algorithm^{15,16}, real-coded chemical reaction optimization¹⁷, bio-geography-based optimization¹⁸ and hybrid stochastic optimization (HSO)^{19,20} have been developed to resolve complex-constrained multi-objective real-world engineering problems.

The EELD issue has been extensively researched throughout the world, and numerous methods for investigating EELD problem have been proposed in the recent literature. Qiao et al.²¹ proposed a novel integrated system for electric car and wind power that combines charging and discharging of electric cars in order to mitigate the renewable power penalty costs involved and to deal with underestimated wind energy accessibility. To demonstrate the implemented model's feasibility and efficiency, the authors proposed a bi-objective differential evolution technique that uses non-dominant sorting. However, the study has some deficiencies because the optimization strategy's generalisation and convergence stability are needed to be improved. Moreover, CPEED problem ignores the effects of wind power variability on energy costs. The authors in²² suggested exponential moving average (EMA) scheme to resolve the wind energy emissions dispatch problem. The EMA algorithm works well for nonlinear problems with many variables. The study ignores systems with high wind turbine penetration, assuming idealistic wind power curves. Chen et al.²³ proposed a conditional value credibility (CVaC) model for hedging multi-period energy emissions dispatch, integrated with random fuzzy wind power.

The largest portion of the world's energy needs is met by carbon and hydrogen-based fuels, which are in limited supply²⁴. These pollution sources cause global warming, extreme weather, and the ozone hole breach²⁵. In contrast, renewable systems with abundant availability and zero carbon footprint are ideal for the aforementioned issues. However, they have their problems, including low energy density, instability, and unpredictability²⁶. In order to develop a robust, sustainable, and cost-effective energy system, the integration of diverse energy sources into an electric power grid has shown to have a contribution to address fossil fuel and RES-related concerns²⁷. Renewable energy is unpredictable and often unavailable. Wind and solar energies are affected by changing weather conditions. RES sources are also impacted by the climate change, and the modification of climatic influences can have a variety of consequences on different types of RES. For example, there is a chance that biomass crop yields can fluctuate in water streams, which will ultimately have severe consequences for hydroelectric plants. The increase in temperature reduces the photovoltaic energy system's output. In addition, a spike in temperature can alter wind speed, currents, and patterns, ultimately affecting the production of wind power plants²⁸. The bi-objective cross-entropy approach was developed in²⁹ to tackle the uncertainty about intermittent power sources and practical constraints for various renewable energy systems, such as wind, hydro, thermal, and photo-voltaic systems. The same model with the intermittent nature of wind energy is solved by a chaotic sine-cosine algorithm in³⁰. Due to the increasing penetration of renewable energy, a modified multi-objective cross entropy algorithm is proposed in³¹ to solve the EELD problem with uncertain RES. On the basis of the DEED problem, the CPEED problem considers the impact of renewable energy production on fuel costs and greenhouse gases emission. However, the associated convex and non-convex constraints of the CPEED problem are much more complicated than those of the static ELD and EELD problems, necessitating the use of algorithms with significantly greater solving potentials. Wu et al. in³² proposed a grid-connected integrated energy system for the synergistic interactions between electric powers, temperature, and gas energy flows, in which the flange between bio-fuels, solar, and wind energy is properly explored. Further, anaerobic digestion heating is used to maintain a proper heat for anaerobic digestion bio-gas. A new bi-objective virus colony optimizer (VCO) method was proposed, based on anti-filtering theory and fuzzy strategic planning, by Zou et al.³³ for finding the best possible solution between the Pareto sets. At various points throughout the working day, wind power generators and plug-in electric mobility (PEM) are being integrated into the bi-objective DEED problem, which seeks to minimize the cost of wind-thermal electrical energy while also minimizing the emissions produced by fossil-fueled power plants.

There has been a considerable increase in the green energy integration with the conventional energy systems around the world particularly in western countries. This has brought new operational issues such uncertain behavior of climate conditions. A lot of theoretical and empirical investigations have been conducted on the uncertainty modelling for RES. Monte Carlo Simulation (MCS) is widely-applied as a stochastic method that offers high precision. Researchers in³⁴ proposed a modified Metropolis-coupled Markov chain MCS scheme to anticipate the stochastic behaviour of numerous unpredictable elements in the planning of RES integrated energy hubs. Solar irradiance, wind speed, and energy tariff are considered as uncertain parameters in the objective function. System dynamics and MCS are integrated into a time frame technology value approach for RES in the work of Jeon et al.³⁵. The framework of these complicated interactions can be effectively modelled using system dynamics. Numerous researchers have applied the MCS approach for RES uncertainty such as probabilistic power flow analysis³⁶, optimal sizing of power grids³⁷, short-term RES production uncertainty³⁸, and RES power production risk analysis³⁹. Alternatively, probabilistic analytical strategies can model the unknown RES component for accurate and reliable results. The work of Zubo et al.⁴⁰ has devised a convolution approach to model the hybrid power system for optimal sizing and placement of distributed RES generator uncertainties in power networks. Meng et al.⁴¹ suggested an optimization method, featuring the time-based Taylor series, for modeling the uncertain parameters in structural designs. Several other studies such as point estimation for hybrid power networks⁴², bi-stage approach⁴³ and decentralized cooperative techniques⁴⁴ have been used to model the RES uncertain behavior in energy grids.

To bolster the differential evolutionary algorithm's adaptive capability, the author in⁴⁵ proposed a self-adaptive variable search approach as well as a local search operator, for solving the EELD problem in high dimensions, containing highly nonlinear terms, non-smoothness, and non-convexity. However, the work ignores the fact that such algorithms are prone to local values and pushed to their limits, limiting their utility in solving the CPEED problem. In the light of the growing share of modern power generation systems, it is necessary to investigate the impact of photo-voltaic and wind power production on the energy and environmental benefits of power systems. The conventional methods like^{46–50} have several research gaps as these methods have not accounted a comprehensive, generic, and highly conflicting optimization problem of CPEED by incorporating wind and solar generation uncertainties, load demand limits, generating capacity limitations, and ramp-rate impacts of generation machines. In addition, these methods can also be improved for better cost value and for better convergence time.

To bridge the above-mentioned research gaps in the literature, we redesign the EELD objective model by taking into account both wind power generation and photo voltaic power generation as RES, in addition to the conflicting relationship between economic and environmental benefits over time. Integration of RES into conventional energy hubs will be beneficial in numerous ways. First, it contributes to the reduction of greenhouse gases emission in power hubs in order to maintain the environment. Consideration of international emissions control agendas, such as the United Nations sustainable development goals, will be facilitated by the scheme. In addition, it will help states to deal with geopolitical concerns by lowering their dependence on imported fuels. There are two main purposes of the present study: First, the CPEEDmust be solved, and a competitive solution must befound to reduce power generation costs and pollutant emissions to the lowest possible levels. Second, effective solutions of CPEED must meet the non-convex, high dimensional constraints of EELD such as FOR, VLE, and power output balancing limitations with a part of renewable energy probabilistic model, featuring the combined influencing uncertainty parameter of wind and solar profiles. Our work's primary philanthropy is as follows:

- 1. A practical and more generic multi-objective model of CPEED is considered herein for energy hubs, integrated with RES. The presented model considers most of the real-world complex system-level constraints such as capacity constraint, ramp-rate limitation, load balancing limitation, VLE limitation of thermal plants and RES uncertainties for both solar and wind as compared to^{46–49}.
- 2. The existing ABWO approach is applied to solve the difficult probabilistic multi-objective CPEED model with multi-dimensional restrictions associated with traditional thermal plants and integrated RES. Owing its feature of elegance and adaptability, ABWO results in effective fuel cost and pollutant emissions reductions for the considered five test systems, ranging from small-to-large scales. It is clear from the results that ABWO outperforms other approaches as compared to⁵¹⁻⁵⁶.
- 3. The proposed techniques provide better results in terms of early convergence in the presence of non-convex, non-linear, and high-dimensional constraints due to the cannibalism mechanism in ABWO, and they offer higher optimization performance and lower computational cost. Compared to current state-of-the-art algorithms, the proposed algorithm has better convergence and execution time. The mutation step validates the equilibrium between the exploitation and exploration phases. Therefore, the proposed approach is more effective at avoiding the local solutions within a given search space as compared to⁵¹⁻⁵⁷.

Problem formulation and CPEED modeling. A framework for CPEED can reduce the cost of generation as well as the pollutant air emissions by scheduling the optimum generation from generating resources. There is no universal solution to obtain a single feasible optimized solution set for both models, simultaneously. These two conflicting issues yield various solution sets of Pareto optimal allocation, and choice goes to the decision-maker to attain a solution according to the priorities. The objective function of CPEED can be expressed as in Eq. $(1)^{58}$.

$$Min(F) = \{F_{TC}, E_{TE}\}.$$
(1)

where *F* denotes the multi-objective problem to be minimized and F_{TC} and E_{TE} are the total fuel cost and total emissions, respectively.

Fuel cost modeling. The model for economic generation cost can be expressed by quadratic function and is shown in Eq. $(2)^{59}$.

$$f_{EGC} = \sum_{i=1}^{N} f_i(p_i) = \sum_{i=1}^{N} u_i p_i^2 + v_i p_i + w_i,$$
(2)

where u_i , v_i , and w_i are the fuel cost coefficients of particular thermal power plant. f_i denotes the thermal generation cost, and p_i is the generated power of N committed units.

Fuel cost modeling with VLE. VLE introduces the rippling effect on the cost curve of thermal power plants and makes the function as highly non-convex. The modelling of fuel cost with VLE can be shown in Eq. $(3)^{60}$.

$$f_{EGC} = \sum_{i=1}^{N} f_i(p_i) = \sum_{i=1}^{N} u_i p_i^2 + v_i p_i + w + \left| e_i \sin\{f_i \times (p_i^{\min} - p_i)\} \right|,$$
(3)

where $|e_i \sin\{f_i \times (p_i^{\min} - p_i)\}|$ is the VLE on the cost curve of i^{th} unit.

Cost modeling of solar generation. The mathematical model for solar generation cost can be expressed as in Eq. $(4)^{51}$.

$$f_{SGC} = \sum_{k=1}^{N_s} S_{p,k} \times b_i g_k, \tag{4}$$

where f_{SGC} represents the solar generation cost. N_s and $S_{p,k}$ are the number of solar panels and power in megawatts, respectively.

Cost modeling of wind generation. The mathematical model for wind generation cost has the form $(5)^{51}$.

$$f_{WGC} = \sum_{j=1}^{N_z} W_{p,j} \times C_{aj},\tag{5}$$

where f_{WGC} represents the wind generation cost. N_z and W_p are the number of wind plants and power in megawatts, respectively.

Total cost model with VLE. The mathematical model for total cost with VLE can be expressed as in Eq. $(6)^{61}$.

$$F_{TC} = \sum_{i=1}^{N} u_i p_i^2 + v_i p_i + w + \left| e_i \sin\{f_i \times (p_i^{\min} - p_i)\} \right| + \sum_{k=1}^{N_s} S_{p,k} \times b_i g_k + \sum_{j=1}^{N_z} W_{p,j} \times C_{aj}, \tag{6}$$

where F_{TC} is the total cost as shown in Eq. (1) and the model consists of sum of all associated costs of load dispatch with VLE.

Total greenhouse gasses emission model. In this study, a comprehensive model of pollutant emissions is used to simulate the relationship between pollutant emissions and thermal power unit output, which is a quadratic function along with an exponential function. Usually, thermal power plants burn different fossil fuels to generate power, while the wind and solar energy systems are considered as clean sources because they do not emit pollutant. The emissions objective function does not need to consider the emissions characteristics of wind and photo voltaic power generation, and it can be written as mentioned in Eq. $(7)^5$.

$$E_{TE} = \sum_{i=1}^{N} (X_i p_i^2 + Y_i p_i + Z_i + \theta_i \exp(\sigma_i p_i)),$$
(7)

where X_i , Y_i , Z_i , θ_i and σ_i are the emissions coefficients of all committed generator. Scientists have focused on two aspects of solving multi-objective problems commonly known as the priori and posterior approaches. The priori approaches reduce a multi-objective problem to a single problem by applying appropriate weights to achieve a feasible compromised solution that meets the requirements. The mathematical modelling is shown in Eq. (8)⁶¹.

$$min(F) = h \times F_{TC} + E_{TE}(1-h).$$
(8)

CPEED is a complex engineering problem, and it consists of different nonlinear system limitations. To obtain the optimal set of solutions, the proposed ABWO strategy will satisfy all CPEED related constraints. The combined power generated from all sources, that is, thermal wind and solar must meet the load demand and transmission loss, as depicted in Eq. (9)⁵¹.

$$\sum_{i=1}^{N^{thermal}} \sum_{i=1}^{N^{solar}} \sum_{i=1}^{N^{wind}} \left(p_i \right) = p_i^{Tx.Loss} + p_i^{load}, \tag{9}$$

where $N^{thermal}$, N^{wind} , and N^{solar} denote the number of thermal, wind and solar committed units. p_i is the generated power, $p_i^{Tx.Loss}$ and p_i^{load} are the transmission losses and load power demand, respectively. Furthermore, the transmission loss of utility network can be modeled as in Eq. (10).

$$p_i^{Tx.Loss} = \sum_{i=1}^{N} \sum_{j=1}^{N} p_i \beta_{ij} p_j + \sum_{i=1}^{N} \beta_{oi} p_i + \beta_{oo},$$
(10)

where β_{ij} , β_{oi} and β_{oo} are loss coefficients matrix⁶².

Machine limitation of generating units. The machines limitation constraints that can be modeled as in Eq. $(11)^{63}$.

$$p_i^{\min} \le p_i \le p_i^{\max},\tag{11}$$

where p_i^{\min} and p_i^{\max} are the minimum and maximum generated powers, machine can deliver.

Ramp-rate limitation. The ramp-rate limits can be modelled for generated p_i by a generator as given in Eq. (12)⁵⁹.

$$\max\left\{p_i^{\min}, p_i^o - DR_i\right\} \le p_i \le \min\left\{p_i^{\max}, p_i^o + UR_i\right\},\tag{12}$$

where UR_i and DR_i are the upper and down ramp-rate limitations. Since some generating units have physical limitations, their actions are limited to specific operating regions, likely to result in input-output characteristics that are discontinuous in nature. The modeling for such type of regions in input-output characteristics is given in Eq. (16)⁶⁴.

$$\{p_i^{\min} \le p_i \le p_{i,1}^L\}, \{p_{i,H-1}^U \le p_i \le p_{i,H}^L\}, \{p_{i,nz}^U \le p_i \le p_i^{\max}\}, where H = 2, \dots, nz.$$
(13)

Wind probability density function. Wind energy generation is heavily reliant on wind speed variability. Numerous techniques have been used to portray the randomness of wind speed characteristics. The Weibull probability density function (WPDF) is used to model the wind speed attributes, and it is used to define the stochastic feature of wind speed profiles. The mathematical expression of WPDF is as shown in Eq. (14)⁶⁵.

$$WPDF(V_{CWD}) = \left\{ \frac{\Pi}{T} \left(\frac{V}{T} \right)^{\Pi - 1} \cdot \exp\left(- \left(\frac{V}{T} \right)^{\Pi} \right) V > 0,$$
(14)

where *T* and Π represent the scale and shape parameter, respectively. *V*_{*CWD*} shows the current speed of wind in (*m*/*s*). The power output of wind is computed using the speed-power curve via Eq. (15).

$$W_{p} = \begin{cases} 0, & (V < V_{in} ORV \ge V_{out}) \\ \frac{w_{r} & (V - V_{in})}{V_{r} - V_{in}} (V_{in} \le V \le V_{r}) \\ w_{r} & (V_{r} \le V \le V_{out}) \end{cases}$$
(15)

where w_r represents the rated wind turbine power and W_p is the generated output power. V_r , V_{in} and V show the cut in/off and rated speed respectively.

Solar probability density function. Unlike the wind energy, the electricity production of the photovoltaic module is heavily reliant on solar radiations, environmental temperature and module performance characteristics. In this work, we apply beta distribution (BPDF) to represent percentages or proportions of outcomes. The mathematical modelling of solar energy using BPDF is depicted in Eq. $(16)^{66}$.

$$f_{(BPDF)}(\Phi) = \begin{cases} \frac{\Gamma(R+TE)}{\Gamma(R)\Gamma(TE)} \times \Phi^{R-1}(1-\Phi)^{TE-1} \\ for \quad 0 \le \Phi \le 1, \quad R \ge 0, TE \ge 0 \\ 0, otherwise \end{cases}$$
(16)

Here *R* and *TE* represent the f_{BPDF} parameters, Φ is the electromagnetic radiation power per area, and Γ is gamma function of BPDF. By using mean (μ) and standard deviation (ε), the function can be written as follows:

$$R = \mu \left(\frac{(\mu(\mu+1))}{\varepsilon^2} - 1 \right),\tag{17}$$

$$TE = (1 - \mu) \left(\frac{\mu(\mu + 1)}{\varepsilon^2} - 1 \right).$$
 (18)

As stated earlier, the dependency for power generation in photo-voltaic modules relies on the solar irradiance and the temperature of cells. It can be formulated via Eq. (19).

$$S_p(t) = N_{series} \times N_{Parallel}[S_p(stcon) \times \frac{S(t)_{rad}}{S_{rad,stcon}} \times [1 - \chi \times (U_{cell} - U_{cell,stcon})]].$$
(19)

The temperature of cells can be determined from Eq. (20), where $S_p(t)$ denotes the solar radiation incident on the photo-voltaic module at time interval *t*. $S_{p(stcon)}$ and $S_{rad.stcon}$ represent the solar power and radiance in the standard test conditions. χ is the coefficient of temperature while U_{cell} and $U_{cell.stcon}$ are the cell temperature and temperature at standard conditions. $U_{ambient}$ and $U_{normal.temp}$ are the environmental and normal temperature, respectively.

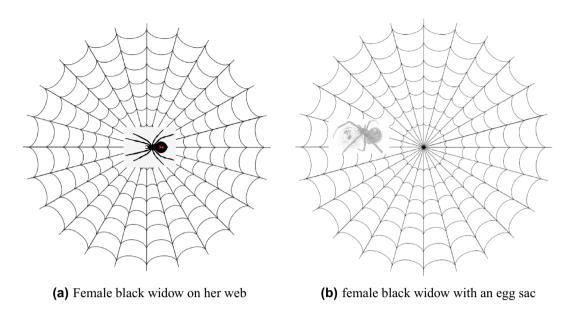


Figure 1. Female black widow representation for web and egg sac.

$$U_{cell} = U_{ambient} + \frac{S(t)_{rad}}{S_{rad\ stean}} \times (U_{normal.temp} - 20).$$
(20)

Traditional thermal power plants can provide electricity regardless of the weather, but RES rely on the climatic strength to generate power, making it imperative to have an accurate and reliable model to deal with the unpredictability of climate circumstances. In this study, we used beta-distribution function (16) and Weibull probability density function (14) to model the uncertainty in RES. The wind PDF is computed using (14), where T is the scaling factor and Π is the wind turbine blade profile shape factor. The values of T and V for the Kings park site are 3.23 and 5.8 metres per second, respectively. Once the unpredictability of the wind has been classified as a stochastic process, the output power of the wind generator can be measured as a random variable by transforming wind speed into output power. Equation (15) can be used to determine the output power of the wind based on the wind velocity W_P , and can used in wind cost function Eq. (5) to compute the cost. To account for the uncertainty in the solar cost function, solar irradiance is classified as a random variable using the beta distribution. $f_{(BPDF)}(\Phi)$ is the distribution function and is characterized as a random variable of solar irradiance (kw/m^2) . Now, in order to acquire the power that the solar panel produces, we have used $S_{P,k} = S_{P0} \times f_{(BPDF)}(\Phi)$, which further is used in the solar cost function equation (4) to compute the cost. It is pertinent to mention here that we have formulated a complex and more practical model of the economic emission dispatch which includes practical contagious system-level limitations for example, VPLE, ramp-rate limitations and system losses as compared to the similar ABWO framework⁵⁰. Additionally, we have also integrated the renewable energy resources in our work in the form of wind and solar sources in comparison to the mentioned research study.

Proposed computing paradigm

This section discusses the details on parameters and implementation of ABWO to resolve the CPEED problem. Hybrid power systems play a critical role in reducing reliance on imported fossil fuels and lowering atmospheric contamination. The penetration of RES in traditional energy sources introduce many challenges in power system operations. To handle the complex multi-dimensional constraint for RES integration modelling with thermal plants, we need a powerful computing framework that attains a feasible solution set by satisfying all associated constraints. Hayyolalam and Pourhaji Kazem⁶⁷ proposed a new evolutionary optimization algorithm, based on the mating behaviour of black widow spiders. It has been used to resolve a variety of scientific and engineering problems due to its ease of use, flexibility, and speed. A black widow feminine stays out of sight during the sunlight period and spins her web during the night. The widow usually lives along the same location for much of her adult life. When a female black widow is ready to mate, she sprays pheromone on specific areas of her net in order to attract the attention of the male. By reducing the attractiveness of females webs to rivals, the first male to enter the web makes females webs less appealing to them. The female eats the male during or after mating, and then she transfers the eggs to her egg sac, which she then consumes⁶⁸. Upon hatching, the young cannibalise each other, a short time later, they leave their mothers' web and may even eat her. Only the fit and strong individuals will survive⁶⁹. This is the global optimum of the objective function, and it is the best one. Figure 1a depicts a female black widow on her web, while Figure 1b shows a female black widow with an egg sac on her web.

In the ABWO algorithm, each spider represents a potential solution. They try to reproduce a new generation of spiders in pairs. After or during mating, female black widows eat the male black widows. Then she releases the sperms she had stored in her sperm theca into the egg sacs. After 11 days, spider lings emerge from the egg sacs and sibling cannibalism is discerned during their stay on the mother's web for a few days to a week.

Input setting of ABWO				
Input parameter	Parametric value			
Percent of crossover	0.60			
Percent of mutation	0.60			
Percent of cannibalism	0.44			

Table 1. Parameter setting of ABWO.

Logical steps of ABWO computing paradigm. To solve CPEED optimization problem, the values of problem variables must form a suitable structure. This structure is known as a chromosome in genetic algorithms and particle position in particle swarm optimization, but it is known as a widow in ABWO. Each CPEED problem in ABWO has a potential solution as a black widow spider. Each black widow spider represents a problem variable. In this paper, the structure is treated as an array to solve benchmark functions. A N_{var} dimensional optimization problem's solution is represented by the $1 \times N_{var}$ array. The fitness of a widow is calculated by the fitness function. The logical steps of ABWO are as follow.

Initial population. The candidate $N_{pop} \times N_{var}$ size widow matrix is generated with an initial population of spiders to initiate the optimization algorithm. The parents' pairs are then randomly chosen to produce a new generation by mating the black male widow that the female eats during or after that time.

Procreate. Because the pairs are no longer dependent on one another, they begin to mate in order to produce a new generation of living creatures. A random selection of parents is made during the procreation process. Brand new generations (spider babies) are produced according to the following mathematical expression.

$$Q_{spider.baby(1)} = D_{rv} \times O_{prnt(1)} + (1 - D_{rv}) + O_{prnt(2)},$$

$$Q_{spider.baby(2)} = D_{rv} \times O_{prnt(2)} + (1 - D_{rv}) + O_{prnt(1)},$$
(21)

where $O_{prnt(1)}$ and $O_{prnt(2)}$ represent the parents and $Q_{spider.baby(1)}$ and $Q_{spider.baby(2)}$ denote spider babies or new generations, and D_{rv} is a random vector between 0 and 1.

Cannibalism. Population decimation happens in three distinct ways during the cannibalism phase. The first type of population destruction occurs when a female spider consumes a male spider. In the second version, larger spiders consume smaller spiders. In the third category, infants consume their mothers. The cannibalism rating (CR) in ABWO is used to calculate the population's rate of survival⁷⁰.

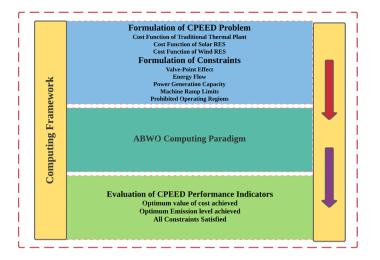
Mutation. A mutation function is applied to a random subset of population members during the mutation phase. Each of the selected solutions swaps two components in the array at random. The mutation rate is used to calculate $mutepop^{71}$.

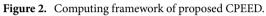
Convergence of ABWO. It is possible to consider three stopping conditions for ABWO algorithms, similar to other evolutionary algorithms, which are as follow.

- 1. The number of iterations can be predetermined.
- 2. Observation of the best widow's fitness value remains the same after several iterations.
- 3. The desired level of precision is achieved.

Parameter setting. Identifying parameters is an important step in the proposed algorithm. It's the cannibalism, procreation, and mutation rates setting. Table 1 lists the chosen values for the parameters in this paper for ABWO tuning.

Implementation of ABWO for CPEED. The computing framework for implementing ABWO for CPEED is depicted in Fig. 2, which includes objective functions, modelling equations, and an ABWO approach with performance criteria. The flowchart in Fig. 3 illustrates the problem initialization parameters and CPEED fitness stopping criterion. Algorithm 1 states the complete details for instituting ABWO for CPEED. Figure 2 depicts the working strategy of ABWO computing paradigm. All CPEED cost functions are converted into a single objective function according to the parametric setting in Table 1 and fed into the optimizer framework. The framework starts optimizing the objective function according to the flow chart in Fig. 3 and attains the best optimist set of values by satisfying all constraints in consonance with the performance indicator^{51–56}. According to the parameter values presented in Table 1, a population of spiders, each of which demonstrates an ideal solution, is employed as a starting point for the proposed ABWO. This is the first step in the process, and it consists of the spiders mating and seeking to make a new breed of offspring. The purpose of this new generation is to bring the population up to date, and it will also choose two genes at random in compliance with the values of the







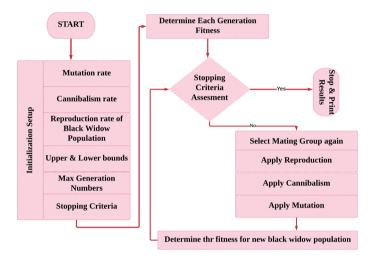


Figure 3. ABWO flowchart.

parameters, and the procedure is carried out as frequently as is required until the stopping criterion is attained (all constraints are satisfied and global optimal point is determined).

Algorithm1 Pseudo code for ABWO

Input: CPEED objective function: $min(F) = h \times F_{TC} + E_{TE}(1-h)$.	
CPEED constraints: Equation (10) to (14).	
ABWO parameter setting: Table 1	
Output: Optimal values of costs, emissions and power generations are achieved	
while all constraints are satisfied.	
Population Initialization	
$1 - N_{pop} \times N_{var}$.	
2-Fitness = $\Im(widow)$.	
3-Compute number of reproduction "NR".	
4-Choose 1 × N_{var} of NR from $N_{pop} \times N_{var}$ and save into $O_{prnt(1)}$ and $O_{prnt(2)}$.	
Procreating and Cannibalism	
for i=1 to NR	
5-Select two fittest solutions as parents randomly from $N_{pop} \times N_{var}$	
6-Procreate $\begin{cases} Q_{spider.baby(1)} = D_{rv} \times O_{prnt(1)} + (1 - D_{rv}) + O_{prnt(2)}, \\ Q_{spider.baby(2)} = D_{rv} \times O_{prnt(2)} + (1 - D_{rv}) + O_{prnt(1)}. \end{cases}$	
7-Based on CR from input setting, destroy some babies (survived will be new solution	on)
8-Save the $Q_{spider,baby(1)}$ and $Q_{spider,baby(2)}$ into POP2	
end for	
Mutation	
9-Compute number of mutation from babies.	
for i=1 to NM do	
10-Select solution from POP2.	
11-Produce new solution by randomly mutating one chromosome.	
12-Save the new attained solution into POP3.	
End for	
Updating	
13-Update population=POP2+POP3.	
14-Returning the fittest solution.	
15-Returning the fittest solution from population.	
13-Actuming the nicest solution from population.	

It is worth mentioning that the present work considers a multi-objective model for optimization by considering a large number of constraints, compared to the existing works in^{46–49}. The optimization problem considers both the conventional and renewable power plants, containing both solar and wind sources, for an energy hub. In addition, system level constraints, namely, capacity constraint, ramp-rate limitation, load balancing limitation, VLE effect of thermal plants and RES uncertainties, have also been incorporated in our study. Furthermore, the optimization problem considers both the cost and the greenhouse gases emission optimization for dealing with the environmental challenges. To demonstrate the effectiveness of the suggested ABWO approach in the present work, five small- to large-scale case studies have been examined in the next section. In terms of optimal operational cost, faster convergence, and less computational time, the analysis demonstrated that ABWO performs significantly better than the existing advanced approaches, reported in the literature^{51–56}. Consequently, the consideration of several constraints, different type of systems, reduction of generation cost, and minimization emission of greenhouse gases along with improvement in results in terms of optimal cost, less convergence time, and less computational resources is a significant contribution of the present work.

Simulation and results

Five benchmark test systems have been chosen to demonstrate the practicability and efficacy of ABWO in realworld applications. The obtained results from ABWO are compared to those obtained from existing state-ofthe-art meta-heuristic techniques. The required time analysis was conducted on Lenovo notebook outfitted with an Intel celeron (R) N2940 CPU running at 1.83 GHz and 4.0 GB of RAM, with MATLAB version R2017b. Five categories of experimental case studies with experimental layout shown in Fig. 4 are adopted for this research. In addition to solar and wind generators, five case studies are comprised of a varying number of traditional thermal generators. In order to evaluate the speed, agility and efficacy of the proposed algorithm, these generating units with a wide range of operating conditions, as shown in the constraints, are chosen for each test system. The ABWO algorithm is applied to both small- and large-scale benchmark systems in order to ascertain whether its controls are adequate or not for all systems integration under consideration. In order to verify the accuracy of the proposed method, the case studies at varying conditions with different numbers of generators are chosen with the primary goal of establishing validity of the proposed method. The precise details of these five case studies are discussed in detail in subsections as follow.

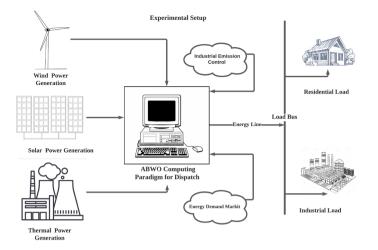


Figure 4. Generic experimental layout.

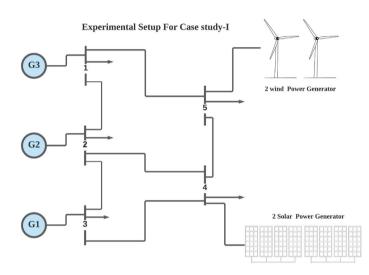


Figure 5. Experimental layout of case study-I.

Case study-I. In this case study, three traditional thermal power plants are integrated with two solar and two wind RES. Energy flow constraints are neglected, but energy capacity, valve-point effect, forbidden operating regions, and machine ramp-rate limits are all considered. Tables 2 and 3 contain information on the input data for wind and PV units, respectively, while Table 4 contains information on the cost coefficients for thermal units. Each wind unit has a generating capacity of 0.8 megawatts (MW). The experimental layout for Case study-I is shown in Fig. 5. Each solar power unit has a maximum capacity of 10 MW. The bid rate for a solar power unit is 2.854 dollars per megawatt hour (MWh). The optimum power generation outputs of thermal units are shown in Fig. 6. The total demand for electricity is 1050 MW, and the optimum power output obtained by ABWO approach is shown in Fig. 6. Table 5 provides the comparison of best mean costs (which is 10017.4602 by ABWO) by satisfying all non-convex constraints with other advanced heuristic approaches. The 500 independent iterations have been performed to testify efficacy of the proposed ABWO approach. The convergence profile of the proposed ABWO computing paradigm is shown in Fig. 7. It is quite evident from Fig. 7 that the suggested computing paradigm handles the complex objective function bounded by nonlinear limitation within fine computational time as compared to other heuristic techniques in Table 5.

To compare the greenhouse gases emission of plants with the same capacity with RES, we have simulated the same power capacity hub for RES using thermal power plant as the base case via RETScreen^{*72} (one of the most reliable tool developed by Canadian government for green energy design evaluation) and determined that the gross annual reduction in carbon is 40,180.5 tCO₂, which is nearly 93% of thermal plant. Figure 8 depicts the emissions comparison of base case (thermo-electric plant) and RES generation.

Case study-II. A combination of five traditional thermal power generating units, two wind power generators and two solar PV setups is used in this case study. The non-convex constraints of VLE, capacity limits, machine

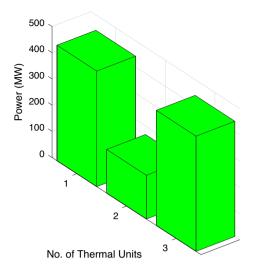


Figure 6. Optimum power generations for case study-I.

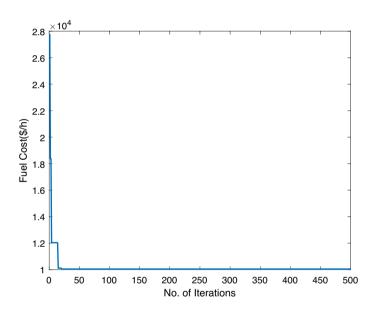


Figure 7. ABWO performance for case study-I.

Units	Vin	Vout	Vr	Π	Т	w _r	Ca
1	5	45	15	1.5	15	10	1.25
2	5	45	15	1.5	15	10	1

Table 2. Wind power units input data.

Unit	R	TE	X	Nseries	N _{Parallel}
1	6.30	3.43	0.043	20	20
2	5.38	5.43	0.043	20	20
Unit	Unormal.temp	Uambient	U _{cell.stcon}	S _{rad.stcon}	S _{p(stcon)}
Unit 1	Unormal.temp 45.5	U _{ambient} 20	Ucell.stcon	S _{rad.stcon} 1000	S _{p(stcon)} 10

Table 3. Solar power input data.

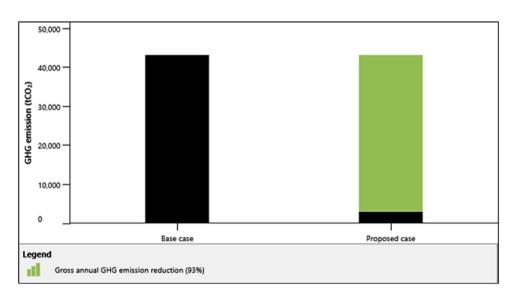
Unit	ui	vi	wi	ei	fi	p_i^{min}	p_i^{max}
1	0.0016	7.92	561	300	0.032	100	600
2	0.0048	7.92	78	150	0.063	150	200
3	0.0019	7.85	310	200	0.042	100	400

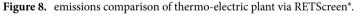
Table 4. Thermal units cost input data for case study-I.

.....

Methods	Generation cost (\$/h) mean cost	Computational time (s)
ABWO	10,017.4602	7.43
DA ⁵¹	10,049.1948	8
CSA ⁵²	10,065.7013	10
ALO ⁵³	10,079.2323	12
ORCCRO57	10,080.8028	14.6
BBO ⁵⁶	10,088.8563	17.8
PSO ⁵⁴	10,089.0073	20.5
GA ⁵⁵	10,096.199	24.2

 Table 5.
 Performance analysis of ABWO comparing other approaches for case study-I. Significant values are in bold.





ramp limits and forbidden operating region are considered to show the adaptability and efficacy of the proposed scheme. The maximum capacity of solar power units is 10 MW with bid rate of 2.854 dollars per megawatt hour. The load demand for utility network is 730 MW. The main purpose of selecting four variable-condition test sets with various generators is to assess the convergence of ABWO over a finite amount of time. The input data for wind and photovoltaic units has been presented in Tables 2 and 3, respectively. While the cost coefficients data for thermal units is presented in Table 6.

Table 7 depicts the best mean value 1944.61 attained by ABWO for case study-II. It clearly shows that the performance of ABWO is again better as compared to other computational techniques in literature. The computational efficacy of ABWO outperforms well while handling complex system limitations of thermal power plants. Figure 9 represents the optimal combination of powers attained for case study-II, and the power generated from RES in this case study is 4.3621MW. Figure 10 depicts the convergence profile of the proposed computing framework. Here, it is evident that the proposed technique rapidly converges to the optimum solution.

Case study-III. Here, six conventional thermal units are combined with two wind and two solar units by accounting all linear and non-convex constraints. A maximum of 0.8 megawatts of energy can be extracted from a wind turbine. Each solar photo-voltaic (PV) system generates 10 MW. The bid rate for the solar power unit

Unit	u _i	vi	w _i	ei	fi	p_i^{\min}	p_i^{\max}
1	0.0015	1.8	40	200	0.035	50	300
2	0.0030	1.8	60	140	0.040	20	125
3	0.0012	2.1	100	160	0.038	30	175
4	0.0080	2	25	100	0.042	10	75
5	0.0010	2	120	180	0.037	40	250

Table 6. Thermal units cost input data for case study-II.

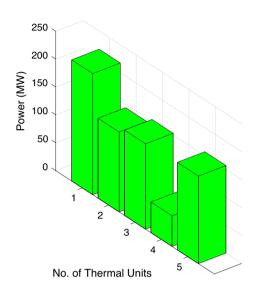


Figure 9. Optimum power generations for case study-II.

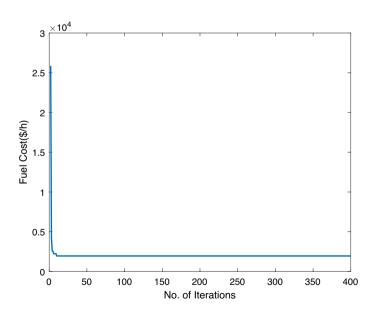


Figure 10. ABWO performance for case study-II.

has been taken as 2.854 dollar per megawatt. The RES data is tabulated in Tables 2 and 3. The utility network's load demand is 1263 MW. Table 8 contains the fuel coefficient input data for thermal units. Table 9 shows the performance of ABWO with respect to other heuristic approaches. Again, the proposed computing framework performs better than the conventional computing techniques in terms of computational and fuel costs, while efficiently handling the non-convex limitations of the objective function. Figure 11 depicts the best allocated

Methods	Generation cost (\$/h) mean cost	Computational time (s)
ABWO	1944.6161	7.84
DA ⁵¹	2018.0762	12
CSA ⁵²	2021.5229	12.6
ALO ⁵³	2025.8236	14.5
ORCCRO ⁵⁷	2046.6344	17.2
BBO ⁵⁶	2058.5299	21
PSO ⁵⁴	2060.80	25
GA ⁵⁵	2073.8957	28

Table 7. Performance analysis of ABWO comparing other approaches case study-II. Significant values are in bold.

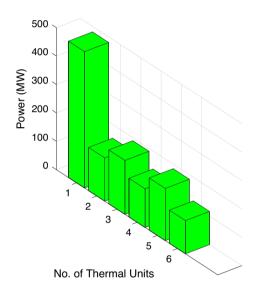


Figure 11. Optimum power generations for case study-III.

power outputs for case study-III, and Fig. 12 shows the convergence profile against non-convex objective function in Eq. (6).

Case study-IV. In this case study, a medium-scale test system of fifteen traditional thermal power plants has been considered along with two solar and wind RES. The parameters of bid rate for solar and quantity of RES are same as in the previous case studies. The input data for RES is provided in Tables 2 and 3, while the thermal unit fuel input data is tabulated in Table 10. Load demand power for this case study is accounted as 2630 MW. Table 11 shows that the best mean cost attained by ABWO is much finer as compare with the traditional heuristic techniques. Another important factor for soft computing framework is the computational budget. It can also be verified from Table 11 that the computational time required for Case study-IV is much better than the heuristic approaches. Figure 13 depicts the optimum power allocation by ABWO, and Fig. 14 represents the convergence profile for Case Study IV.

Case study-V. This case study has been considered with the assumption that the generation from RES is zero because of atmospheric conditions (or system is disconnected from power grid for maintenance purposes). The conventional thermal plants will share all load of network area with restrictions of emissions imposed by emissions regulatory authorities such as KOYOTO PROTOCOL⁷³, EPA⁷⁴ and European Commission⁷⁵ for sustainable environment. A gas fueled plant is selected with non-convex and linear constraints. The emissions and fuel coefficient data is tabulated in Table 12 with load demand 850MW. The two highly conflicting objective functions in Eq. (8) are chosen. The ABWO outperforms to attain the optimum fuel cost and emissions while handling constraints presented in Eqs. (9) to (16). The ABWO framework is used to simultaneously minimize the total cost of fuel and emissions. Table 13 outlines the fuel costs and minimum emissions obtained by the proposed approach of ABWO, NSGA-II⁷⁶ and TABU⁷⁷, for this case study. The suggested approach can be found from Table 13, which is less expensive than other comparative approaches with respect to fuel and emissions. The fuel minimization problem obtained values are 8241.0821 and 0.0953 lb/h, respectively, for the minimum fuel cost and emissions.

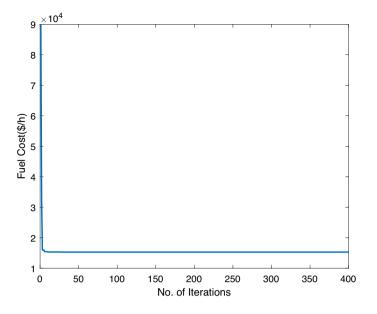


Figure 12. ABWO performance for case study-III.

Unit	ui	vi	wi	ei	fi	p_i^{\min}	p_i^{\max}
1	0.0070	7.0	240	300	0.031	100	500
2	0.0095	10.0	200	200	0.042	50	200
3	0.0090	8.5	220	150	0.063	80	300
4	0.0090	11	200	150	0.063	50	150
5	0.0080	10.5	220	150	0.063	50	200
6	0.0075	12	190	150	0.063	50	120

Table 8. Thermal units cost input data for case study-III.

Methods	Generation cost (\$/h) mean cost	Computational time (s)
ABWO	15,236.2203	9.0028
DA ⁵¹	15,268.8325	15
CSA ⁵²	15,277.2396	18
ALO ⁵³	15,278.2188	19.2
ORCCRO ⁵⁷	15,280.1136	23.9
BBO ⁵⁶	15,284.9752	24
PSO ⁵⁴	15,286.3639	27.6
GA ⁵⁵	15,287.8373	28

Table 9. Performance analysis of ABWO comparing other approaches case study-III. Significant values are inbold.

Figure 15 depicts the convergence behaviour of cost and pollutant emissions. The approach of ABWO in Table 13 is preferable, compared to the other approaches. This is due to the true modelling of the black widow capacities to determine the best solution. ABWO looks for newly updated solutions around the region, which allows enough exploitation.

Statistical analysis. Statistical analyses are the process by which trends, patterns and relations are determined through use of statistical data. Such analyses constitute a crucial instrument of data analysis, used by scientists on a limited objective basis. A comprehensive statistical analysis is used to assess the reliability of stochastic algorithms. Table 14 shows the trends and patterns for all case studies investigated for this work. Table 15 depicts the contribution of RES in power grid by sharing load of thermal power plants, hence, reducing the carbon and other pollutant oxides. The RES contribution against different loads is provided for each case study.

Unit	u _i	vi	w _i	ei	fi	p_i^{\min}	p_i^{\max}
1	0.000299	10.1	671	100	0.084	150	455
2	0.000183	10.2	574	100	0.084	150	455
3	0.001126	8.8	374	100	0.084	20	130
4	0.001126	8.8	374	150	0.063	20	130
5	0.000205	10.4	461	120	0.074	150	470
6	0.000301	10.1	630	100	0.084	135	460
7	0.000364	9.8	548	200	0.042	135	465
8	0.000338	11.2	227	200	0.042	60	300
9	0.000807	11.2	173	200	0.042	25	160
10	0.001203	10.7	175	200	0.042	25	162
11	0.003586	10.2	186	200	0.042	20	80
12	0.005513	9.9	230	200	0.042	20	80
13	0.000371	13.1	225	300	0.035	25	85
14	0.001929	12.1	309	300	0.035	15	55
15	0.004447	12.4	323	300	0.035	15	55

Table 10. Thermal units cost input data for case study-IV.

Methods	Generation cost (\$/h) mean cost	Computational time (s)
ABWO	31846.7933	16.48685
DA ⁵¹	32,310.2922	20
CSA ⁵²	32,318.1056	24.3
ALO ⁵³	32,329.5536	26.8
ORCCRO ⁵⁷	32,358.0926	29
BBO ⁵⁶	32,260.2696	31.4
PSO ⁵⁴	32,365.9862	35
GA ⁵⁵	32,388.5473	36.7

 Table 11.
 Performance analysis of ABWO comparing other approaches case study-IV. Significant values are in bold.

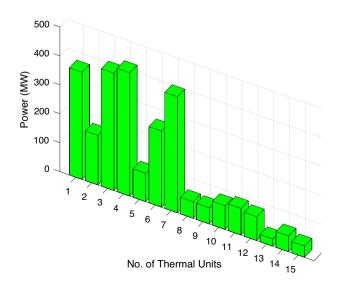


Figure 13. Optimum power generations for case study-IV.

Scientific Reports | (2022) 12:12380 |

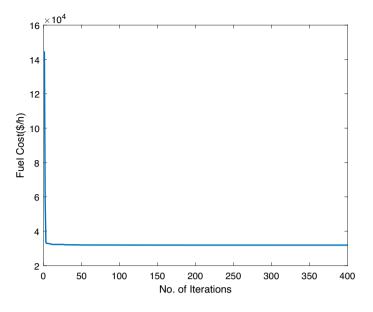


Figure 14. ABWO performance for case study-IV.

Unit	u _i	vi	wi	ei	fi
1	561	7.92	0.001	300	0.031
2	310	7.85	0.001	200	0.042
3	78	7.97	0.004	150	0.063
Unit	p_i^{\min}	p_i^{\max}	α _i	β _i	γi
Unit 1	p _i ^{min} 100	p _i ^{max} 600	α _i 0.043	β _i - 9.49e-5	γ <i>i</i> 1.47e-7
Unit 1 2	-	- •			

Table 12. Thermal units cost and emissions data for case study-V.

Unit	TABU search ⁷⁷	NSGA-II ⁷⁶	ABWO
<i>P</i> ₁	435.69	435.885	435.39
P ₂	298.828	299.98	265.94
P ₃	131.28	129.95	148.70
Total generation	850 MW	850 MW	850 MW
Best cost	8344.59	8363.62	8255.10
Best emissions	0.0986	0.0959	0.0953

 Table 13.
 ABWO comparison with other heuristic techniques for case study-V. Significant values are in bold.

The proposed scheme has various advantages as compared to other optimization frameworks. Some of elegant features as compared to the conventional approaches are early convergence and the ability to achieve an optimal cost and emissions, which saves an energy hub's annual revenue. Additionally, the provided scheme can achieve optimal solution in the fewest iterations subject to different restrict system limitations. With a solid balance between exploitation and exploration, the framework is less likely to get stuck in local minima compared to other advance evolutionary-based algorithms.

Conclusions

The purpose of this study was to consider an existing constrained multi-objective population based optimization technique known as the ABWO computing paradigm for finding the optimal solutions to multi-objective CPEED problems with RES penetration by minimizing two conflicting total cost and environmental emissions objectives. In addition, the feasibility and reliability of the proposed techniques were verified for five test cases, including small-, medium- and large-scales systems. The research outcomes contributed to the improvement of

Cost (max)	STD	Time
Case study-I		
2.7007e+04	0.941	7.4
Case study-II		
2.5307e+04	1.756	7.84
Case study-III		
9.0166e+04	14.324	9.000
Case study-IV		
1.4475e+05	10.21	16.4
Case study-V		
1.5223e+04	3.45	5.97
-	-	-
Emissions (max)	STD	Time
1.005	-	5.97

 Table 14.
 Statistical analysis of all case studies.

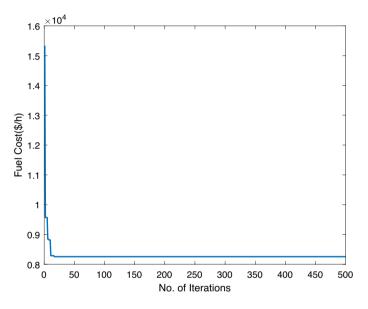


Figure 15. ABWO performance for case study-V.

Case study-I		
RES generation	3.9537 MW	
Load demand	1050 MW	
Case study-II		
RES generation	4.362 MW	
Load demand	730 MW	
Case study-III	-	
RES generation	3.664 MW	
Load demand	1263 MW	
Case study-IV		
RES generation	4.544 MW	
Load demand	2630 MW	
Case study-V		
RES generation	0	
Load demand	850 MW	

Table 15. RES contribution in all case studies.

the power system for attaining environmental and economic benefits by introducing an advanced concept for low carbon generation by formulating CPEED with RES. The ABWO computing algorithm was evaluated using uni-model and multi-model benchmark functions, and it has been shown to outperform the existing algorithms in terms of convergence speed and computational budget. By utilizing RES for electricity generation, the cost of fuel and toxic air emissions were significantly reduced. RES penetration in traditional fuel-based plants not only helped in protecting the earth atmosphere but also reduced the dependency on imported fossil fuels which further aids to handle geopolitical problems. ABWO can assist the power generation companies to control emissions imposed by international environmental protection agencies operating globally. The adoption of renewable energy will also aid in the development of the economy and creation of jobs in green energy manufacturing and installation. Despite the fact that the ABWO achieves satisfactory dispatch results, there are some limitations to this study. As a starting point, it is essential to further enhance the precision and integration security of the ABWO optimization technique by incorporating device-level limitations of plants. ABWO has limited flexibility to these constraints, and it is difficult to simulate them. As these features will strengthen the grids reliability and transparency, and they also make it easier to deal with the cyber threats. Second, the CPEED problem does not account sufficiently for the effects of energy storage system, that is, probabilistic loads of plug-in electric automobiles, and it is complex to model driver behavior and storage system constraints in current framework. The implementation of ABWO algorithms for complex problems under various parameters, like population size, crossover rate, mutation rate, and cannibalism rate, requires parametric tuning procedures. Identification of viable solutions for these parameters is currently a challenging research issue for a scientific problem. In the future, we will also use RETScreen to assess the price of RES with storage for grid operation, such as electric mobility vehicles. Future studies will also combine the four-season climate database with different wind speeds or solar irradiance to precisely model the uncertainty of renewable sources.

Data availability

The data-sets used and/or analysed during the current study is available from the corresponding author on reasonable request. All of data-set used in the study has been either provided or cited in the article.

Received: 4 April 2022; Accepted: 4 July 2022 Published online: 20 July 2022

References

- 1. Wen, X., Abbes, D. & Francois, B. Stochastic optimization for security-constrained day-ahead operational planning under pv production uncertainties: Reduction analysis of operating economic costs and carbon emissions. *IEEE Access* **9**, 97039–97052 (2021).
- 2. Sun, W. & Harrison, G. P. Active load management of hydrogen refuelling stations for increasing the grid integration of renewable generation. *IEEE Access* 9, 101681–101694 (2021).
- 3. Fayyaz, S. *et al.* Solution of combined economic emission dispatch problem using improved and chaotic population-based polar bear optimization algorithm. *IEEE Access* **9**, 56152–56167 (2021).
- 4. Hassan, M. H., Kamel, S., Salih, S. Q., Khurshaid, T. & Ebeed, M. Developing chaotic artificial ecosystem-based optimization algorithm for combined economic emission dispatch. *IEEE Access* 9, 51146–51165 (2021).
- Li, L.-L., Liu, Z.-F., Liu, Y.-W. & Liu, J.-Q. Dynamic economic emission dispatch considering renewable energy generation: A novel multi-objective optimization approach. *Energy* 1, 121407 (2021).
- 6. Akbari-Dibavar, A., Mohammadi-Ivatloo, B., Zare, K., Khalili, T. & Bidram, A. Economic-emission dispatch problem in power systems with carbon capture power plants. *IEEE Trans. Ind. Appl.* **1**, 1–10 (2021).
- Liu, Z.-F. et al. Dynamic economic emission dispatch considering renewable energy generation: A novel multi-objective optimization approach. Energy 235, 121407 (2021).
- Chang, X., Xu, Y., Sun, H. & Khan, I. A distributed robust optimization approach for the economic dispatch of flexible resources. Int. J. Electr. Power Energy Syst. 124, 106360 (2021).
- Abdullah, A. G., Haniya, K. R., Hakim, D. L. & Simanjuntak, T. A hybrid method of ann-bp and lambda iteration for anomalous short-term economic dispatch of hydrothermal power systems. J. Eng. Sci. Technol. 15, 4061–4074 (2020).
- 10. Pan, S., Jian, J., Chen, H. & Yang, L. A full mixed-integer linear programming formulation for economic dispatch with valve-point effects, transmission loss and prohibited operating zones. *Electr. Power Syst. Res.* **180**, 106061 (2020).
- Sadeghian, O., Moradzadeh, A., Mohammadi-Ivatloo, B., Abapour, M. & Garcia Marquez, F. P. Generation units maintenance in combined heat and power integrated systems using the mixed integer quadratic programming approach. *Energies* 13, 2840 (2020).
- Yang, Q., Chen, G. & Wang, T. Admm-based distributed algorithm for economic dispatch in power systems with both packet drops and communication delays. *IEEE/CAA J. Autom. Sin.* 7, 842–852 (2020).
- 13. Ye, X. et al. An emergency response system by dynamic simulation and enhanced particle swarm optimization and application for a marine oil spill accident. J. Clean. Prod. 297, 126591 (2021).
- 14. Li, L.-L., Shen, Q., Tseng, M.-L. & Luo, S. Power system hybrid dynamic economic emission dispatch with wind energy based on improved sailfish algorithm. *J. Clean. Prod.* **1**, 128318 (2021).
- Nagapurkar, P. & Smith, J. D. Techno-economic optimization and social costs assessment of microgrid-conventional grid integration using genetic algorithm and artificial neural networks: A case study for two us cities. J. Clean. Prod. 229, 552–569 (2019).
- Yousif, B. B., Ata, M. M., Fawzy, N. & Obaya, M. Toward an optimized neutrosophic k-means with genetic algorithm for automatic vehicle license plate recognition (onkm-avlpr). *IEEE Access* 8, 49285–49312 (2020).
- 17. Li, X., Fu, L. & Lu, Z. A novel constraints handling mechanism based on virtual generator unit for economic dispatch problems with valve point effects. *Int. J. Electr. Power Energy Syst.* **129**, 106825 (2021).
- Chen, X., Li, K., Xu, B. & Yang, Z. Biogeography-based learning particle swarm optimization for combined heat and power economic dispatch problem. *Knowl. Based Syst.* 208, 106463 (2020).
- 19. Guo, Q., Nojavan, S., Lei, S. & Liang, X. Economic-environmental evaluation of industrial energy parks integrated with cchp units under a hybrid igdt-stochastic optimization approach. *J. Clean. Prod.* **1**, 128364 (2021).
- Albina, K. & Lee, S. G. Hybrid stochastic exploration using grey wolf optimizer and coordinated multi-robot exploration algorithms. IEEE Access 7, 14246–14255 (2019).
- 21. Qiao, B. & Liu, J. Multi-objective dynamic economic emission dispatch based on electric vehicles and wind power integrated system using differential evolution algorithm. *Renewable Energy* **154**, 316–336 (2020).

- 22. Hagh, M. T., Kalajahi, S. M. S. & Ghorbani, N. Solution to economic emission dispatch problem including wind farms using exchange market algorithm method. *Appl. Soft Comput.* **88**, 106044 (2020).
- Chen, J., Qi, B., Peng, K., Li, Y. & Zhao, Y. Conditional value-at-credibility for random fuzzy wind power in demand response integrated multi-period economic emission dispatch. *Appl. Energy* 261, 114337 (2020).
- 24. Turkdogan, S. Design and optimization of a solely renewable based hybrid energy system for residential electrical load and fuel cell electric vehicle. *Eng. Sci. Technol. Int. J.* 24, 397–404 (2021).
- Özer, B. & Yay, A. S. E. Comparative life cycle analysis of municipal waste management systems: Kırklareli/turkey case study. Environ. Sci. Pollut. Res. 28, 63867–63877 (2021).
- Renné, D. S. The Opportunities and Challenges for 100% Renewable Energy. Sustainable Energy Development and Innovation 495–503 (Springer, 2022).
- Yildizbasi, A. Blockchain and renewable energy: Integration challenges in circular economy era. *Renewable Energy* 176, 183–197 (2021).
- Drücke, J. et al. Climatological analysis of solar and wind energy in Germany using the grosswetterlagen classification. Renewable Energy 164, 1254–1266 (2021).
- 29. Wang, G. *et al.* Cross entropy optimization based on decomposition for multi-objective economic emission dispatch considering renewable energy generation uncertainties. *Energy* **193**, 116790 (2020).
- 30. Guesmi, T., Farah, A., Marouani, I., Alshammari, B. & Abdallah, H. H. Chaotic sine-cosine algorithm for chance-constrained economic emission dispatch problem including wind energy. *IET Renewable Power Generat.* 14, 1808–1821 (2020).
- Niu, Q., You, M., Yang, Z. & Zhang, Y. Economic emission dispatch considering renewable energy resources: A multi-objective cross entropy optimization approach. Sustainability 13, 5386 (2021).
- 32. Wu, T., Bu, S., Wei, X., Wang, G. & Zhou, B. Multitasking multi-objective operation optimization of integrated energy system considering biogas-solar-wind renewables. *Energy Convers. Manag.* **229**, 113736 (2021).
- Zou, Y., Zhao, J., Ding, D., Miao, F. & Sobhani, B. Solving dynamic economic and emission dispatch in power system integrated electric vehicle and wind turbine using multi-objective virus colony search algorithm. Sustain. Cities Soc. 67, 102722 (2021).
- Bakhtiari, H., Zhong, J. & Alvarez, M. Predicting the stochastic behavior of uncertainty sources in planning a stand-alone renewable energy-based microgrid using metropolis-coupled Markov chain Monte Carlo simulation. *Appl. Energy* 290, 116719 (2021).
- Jeon, C. & Shin, J. Long-term renewable energy technology valuation using system dynamics and monte carlo simulation: Photovoltaic technology case. *Energy* 66, 447–457 (2014).
- Constante-Flores, G. E. & Illindala, M. S. Data-driven probabilistic power flow analysis for a distribution system with renewable energy sources using Monte Carlo simulation. *IEEE Trans. Ind. Appl.* 55, 174–181 (2018).
- Maleki, A., Khajeh, M. G. & Ameri, M. Optimal sizing of a grid independent hybrid renewable energy system incorporating resource uncertainty, and load uncertainty. *Int. J. Electr. Power Energy Syst.* 83, 514–524 (2016).
- Fioriti, D., Giglioli, R. & Poli, D. Short-term operation of a hybrid minigrid under load and renewable production uncertainty. in 2016 IEEE Global Humanitarian Technology Conference (GHTC), 436–443 (IEEE, 2016).
- da Silva Pereira, E. J., Pinho, J. T., Galhardo, M. A. B. & Macêdo, W. N. Methodology of risk analysis by monte carlo method applied to power generation with renewable energy. *Renewable Energy* 69, 347–355 (2014).
- Zubo, R. H. et al. Operation and planning of distribution networks with integration of renewable distributed generators considering uncertainties: A review. Renewable Sustain. Energy Rev. 72, 1177–1198 (2017).
- 41. Meng, D. et al. An uncertainty-based structural design and optimization method with interval taylor expansion. in *Structures*, vol. 33, 4492–4500 (Elsevier, 2021).
- 42. Kumar, K. P. & Saravanan, B. Recent techniques to model uncertainties in power generation from renewable energy sources and loads in microgrids: A review. *Renewable Sustain. Energy Rev.* **71**, 348–358 (2017).
- 43. Ali, E. S. *et al.* An effective bi-stage method for renewable energy sources integration into unbalanced distribution systems considering uncertainty. *Processes* 9, 471 (2021).
- Gao, H. et al. Decentralized optimal operation model for cooperative microgrids considering renewable energy uncertainties. Appl. Energy 262, 114579 (2020).
- Qiao, B., Liu, J. & Hao, X. A multi-objective differential evolution algorithm and a constraint handling mechanism based on variables proportion for dynamic economic emission dispatch problems. *Appl. Soft Comput.* 108, 107419 (2021).
- Wei, Y.-M. et al. Economic dispatch savings in the coal-fired power sector: An empirical study of china. Energy Econ. 74, 330–342 (2018).
- Bhattacharjee, V. & Khan, I. A non-linear convex cost model for economic dispatch in microgrids. *Appl. Energy* 222, 637–648 (2018).
- Ning, C. & You, F. Deep learning based distributionally robust joint chance constrained economic dispatch under wind power uncertainty. *IEEE Trans. Power Syst.* 37, 191–203 (2021).
- Rai, A., Shrivastava, A. & Jana, K. A cost-emission-based multi-objective dynamic economic dispatch considering solar-wind curtailment cost. *IETE J. Res.* 1, 1–7 (2021).
- Pawani, K. & Singh, M. Economic load dispatch using black widow optimization algorithm. in 2021 IEEE 2nd International Conference on Electrical Power and Energy Systems (ICEPES), 1–4 (IEEE, 2021).
- Das, D., Bhattacharya, A. & Ray, R. N. Dragonfly algorithm for solving probabilistic economic load dispatch problems. *Neural Comput. Appl.* 32, 3029–3045 (2020).
- 52. Dey, B., Bhattacharyya, B., Srivastava, A. & Shivam, K. Solving energy management of renewable integrated microgrid systems using crow search algorithm. *Soft Comput.* 24, 10433–10454 (2020).
- 53. Kamboj, V. K., Bhadoria, A. & Bath, S. Solution of non-convex economic load dispatch problem for small-scale power systems using ant lion optimizer. *Neural Comput. Appl.* 28, 2181–2192 (2017).
- 54. Gaing, Z.-L. Particle swarm optimization to solving the economic dispatch considering the generator constraints. *IEEE Trans. Power Syst.* **18**, 1187–1195 (2003).
- Walters, D. C. & Sheble, G. B. Genetic algorithm solution of economic dispatch with valve point loading. *IEEE Trans. Power Syst.* 8, 1325–1332 (1993).
- Bhattacharya, A. & Chattopadhyay, P. K. Biogeography-based optimization for different economic load dispatch problems. *IEEE Trans. Power Syst.* 25, 1064–1077 (2009).
- Bhattacharjee, K., Bhattacharya, A. & Nee Dey, S. H. Oppositional real coded chemical reaction optimization for different economic dispatch problems. *Int. J. Electr. Power Energy Syst.* 55, 378–391 (2014).
- Behera, S., Behera, S. & Barisal, A. K. Dynamic combined economic emission dispatch integrating plug-in electric vehicles and renewable energy sources. *Int. J. Ambient Energy* 1, 1–18 (2021).
- Ahmed, I. *et al.* A novel hybrid soft computing optimization framework for dynamic economic dispatch problem of complex non-convex contiguous constrained machines. *PLoS ONE* 17, e0261709 (2022).
- Ahmed, I., Rao, A. R., Shah, A., Alamzeb, E. & Khan, J. A. Performance of various metaheuristic techniques for economic dispatch problem with valve point loading effects and multiple fueling options. *Adv. Electr. Eng.* 2014, 1–10 (2014).
- 61. Ahmed, I., Hong, K.-S., Habiba, U.-E., Basit, A. & Rehan, M. Multi-objective evolutionary algorithm for economic energy and emission dispatch consolidating global environmental regulations. SSRN 3914038.

- Santra, D., Mukherjee, A., Sarker, K. & Mondal, S. Dynamic economic dispatch using hybrid metaheuristics. J. Electr. Syst. Inf. Technol. 7, 1–30 (2020).
- Han, H. et al. A completely distributed economic dispatching strategy considering capacity constraints. IEEE J. Emerg. Sel. Top. Circuits Syst. 11, 210–221 (2021).
- 64. Chaudhary, V., Dubey, H. M., Pandit, M. & Bansal, J. C. Multi-area economic dispatch with stochastic wind power using salp swarm algorithm. Array 8, 100044 (2020).
- 65. Guo, P., Čhen, S., Chu, J. & Infield, D. Wind direction fluctuation analysis for wind turbines. *Renewable Energy* **162**, 1026–1035 (2020).
- Wahbah, M., EL-Fouly, T. H. & Zahawi, B. Gaussian mixture model for estimating solar irradiance probability density. in 2020 IEEE Electric Power and Energy Conference (EPEC), 1–6 (IEEE, 2020).
- Hayyolalam, V. & Kazem, A. A. P. Black widow optimization algorithm: A novel meta-heuristic approach for solving engineering optimization problems. *Eng. Appl. Artif. Intell.* 87, 103249 (2020).
- Li, H. & Eghbalian, N. Numerical studies of effect of integrated through-plane array flow field on novel pefc performance using bwo algorithm under uncertainties. *Energy* 231, 120772 (2021).
- 69. Harvey, J. A. Prey availability affects developmental trade-offs and sexual-size dimorphism in the false widow spider, *Steatoda grossa. J. Insect Physiol.* 1, 104267 (2021).
- 70. Panahi, F., Ehteram, M. & Emami, M. Suspended sediment load prediction based on soft computing models and black widow optimization algorithm using an enhanced gamma test. *Environ. Sci. Pollut. Res.* **1**, 1–21 (2021).
- Sheriba, S. & Hevin Rajesh, D. Improved hybrid cuckoo black widow optimization with interval type 2 fuzzy logic system for energy-efficient clustering protocol. Int. J. Commun. Syst. 34, e4730 (2021).
- 72. Group of Canada. Retscreen discription (1999).
- Najarzadeh, R., Dargahi, H., Agheli, L. & Khameneh, K. B. Kyoto protocol and global value chains: Trade effects of an international environmental policy. *Environ. Dev.* 1, 100659 (2021).
- 74. Mutuku, J. K., Lee, Y.-Y., Huang, B.-W., Chen, W.-H. & Hou, W.-C. Assessment of the emission factors for potentially toxic elements from coal-fired boilers and sintering furnaces in a steel production plant. *Sci. Total Environ.* **1**, 148329 (2021).
- 75. Du, M., Liu, Y., Wang, B., Lee, M. & Zhang, N. The sources of regulated productivity in Chinese power plants: An estimation of the restricted cost function combined with dea approach. *Energy Econ.* **100**, 105318 (2021).
- Rughooputh, H. C. & King, R. A. Environmental/economic dispatch of thermal units using an elitist multiobjective evolutionary algorithm. in *IEEE International Conference on Industrial Technology*, vol. 1, 48–53 (IEEE, 2003).
- Roa-Sepulveda, C., Salazar-Nova, E., Gracia-Caroca, E., Knight, U. & Coonick, A. Environmental economic dispatch via hopfield neural network and taboo search. UPEC 96, 1001–1004 (1996).

Acknowledgements

This work was supported in part by the Korea Institute of Energy Technology Evaluation and Planning under the auspices of the Ministry of Trade, Industry and Energy, Republic of Korea (grant no. 20213030020160).

Author contributions

I.A., M.R., and A.B. wrote the manuscript. I.A. and K.S.H. explored the idea. M.R. validated the results. I.A. and A.B. performed the simulations. All authors reviewed the manuscript.

Competing interests

The authors declare no competing interests.

Additional information

Correspondence and requests for materials should be addressed to M.R.

Reprints and permissions information is available at www.nature.com/reprints.

Publisher's note Springer Nature remains neutral with regard to jurisdictional claims in published maps and institutional affiliations.

Open Access This article is licensed under a Creative Commons Attribution 4.0 International License, which permits use, sharing, adaptation, distribution and reproduction in any medium or format, as long as you give appropriate credit to the original author(s) and the source, provide a link to the Creative Commons licence, and indicate if changes were made. The images or other third party material in this article are included in the article's Creative Commons licence, unless indicated otherwise in a credit line to the material. If material is not included in the article's Creative Commons licence and your intended use is not permitted by statutory regulation or exceeds the permitted use, you will need to obtain permission directly from the copyright holder. To view a copy of this licence, visit http://creativecommons.org/licenses/by/4.0/.

© The Author(s) 2022