scientific reports



OPEN Conservation agriculture based integrated crop management sustains productivity and economic profitability along with soil properties of the maize-wheat rotation

Vijay Pooniya^{1,12}, R. R. Zhiipao¹, Niraj Biswakarma¹, Dinesh Kumar^{1,12}, Y. S. Shivay¹, Subhash Babu¹, Kajal Das^{1,2}, A. K. Choudhary^{1,3}, Karivaradharajan Swarnalakshmi^{1,13}, R. D. Jat⁴, R. L. Choudhary^{1,5}, Hardev Ram⁶, Mukesh K. Khokhar⁷, Ganapati Mukri¹, K. K. Lakhena¹, M. M. Puniya⁸, Rajkumar Jat⁹¹², L. Muralikrishnan^{1,1312}, A. K. Singh¹⁰ & Achal Lama¹¹

Field experiments were conducted to evaluate eight different integrated crop management (ICM) modules for 5 years in a maize-wheat rotation (M_{WR}); wherein, ICM_{1&2}-'business-as-usual' (conventional flatbed maize and wheat, $ICM_{3&4}$ -conventional raised bed (CT_{RB}) maize and wheat without residues, ICM₅₈₆-conservation agriculture (CA)-based zero-till (ZT) flatbed maize and wheat with the residues, and ICM788, CA-based ZT raised bed maize and wheat with the residues. Results indicated that the ICM_{7&8} produced significantly (p < 0.05) the highest maize grain yield (5 years av.) which was 7.8–21.3% greater than the ICM₁₋₆. However, across years, the ICM₅₋₈ gave a statistically similar wheat grain yield and was 8.4–11.5% greater than the ICM₁₋₄. Similarly, the CA-based residue retained ICM₅₋₈ modules had given 9.5–14.3% (5 years av.) greater system yields in terms of maize grain equivalents (M_{GEY}) over the residue removed CT-based ICM₁₈₄. System water productivity (S_{WP}) was the highest with ICM_{5.8}, being 10.3–17.8% higher than the ICM_{1.4}. Nevertheless, the highest water use (T_{WU}) was recorded in the CT flatbed (ICM₁₈₂), ~7% more than the raised bed and ZT planted crops with or without the residues (ICM₄₋₈). Furthermore, the ICM₁₋₄ had produced 9.54% greater variable production costs compared to the ICM₅₋₈, whereas, the ICM₅₋₈ gave 24.3–27.4% additional returns than the ICM₁₋₄. Also, different ICM modules caused significant (p < 0.05) impacts on the soil properties, such as organic carbon ($S_{\alpha c}$), microbial biomass carbon (S_{MBC}), dehydrogenase (S_{DH}), alkaline phosphatase (S_{AP}), and urease (U_{RE}) activities. In 0.0–0.15 m soil profile, residue retained CA-based (ICM₅₋₈) modules registered a 7.1–14.3% greater S_{OC} and 10.2–17.3% S_{MBC} than the ICM_{1.4}. The sustainable yield index (S_{YI}) of M_{WR} was 13.4– 18.6% greater under the ICM_{7&8} compared to the ICM_{1.4}. Hence, this study concludes that the adoption

¹ICAR-Indian Agricultural Research Institute (IARI), New Delhi 110 012, India. ²ICAR-Central Research Institute for Jute and Allied Fibers, Barrackpore, West Bengal 700120, India. ³ICAR-Central Potato Research Institute (CPRI), Shimla 171001, India. ⁴Chaudhary Charan Singh Haryana Agricultural University (CCSHAU), Hisar, Haryana 125004, India. ⁵ICAR-Directorate of Rapeseed-Mustard Research, Bharatpur, Rajasthan 321303, India. ⁶ICAR-National Dairy Research Institute, Karnal, Haryana 132001, India. ⁷ICAR - National Centre for Integrated Pest Management, New Delhi 110 012, India. ⁸Agriculture University, Jodhpur, Mandor, Jodhpur 342304, India. ⁹Borlaug Institute for South Asia (BISA), Samastipur, Bihar 848125, India. ¹⁰ICAR-Indian Institute of Maize Research (IIMR), PAU Campus, Ludhiana, Punjab 141 004, India. ¹¹ICAR-Indian Agricultural Statistics Research Institute (IASRI), New Delhi 110 012, India. ¹²These authors contributed equally: Vijay Pooniya and Dinesh Kumar. ¹³These authors jointly supervised this work: Karivaradharajan Swarnalakshmi and L. Muralikrishnan. Zemail: vpooniya@gmail.com; dineshctt@yahoo.com; swarna_bga@yahoo.com; ramlalkherwa@gmail.com; R.Jat@cgiar.org; muraliagextension@gmail.com

of the CA-based residue retained ICMs in the M_{WR} could sustain the crop yields, enhance farm profits, save water and improve soil properties of the north-western plans of India.

Globally, maize (*Zea mays* L.) is the 3rd most important cereal, and across ecologies, being grown in ~ 155 nations; *called 'Queen of cereals'* (maize), the back bone of American food or a miracle crop. The United State produced ~ 31% of the maize grains, subsequently China (24%), Brazil (8%) and India (2.2%)^{1,2}. In India, the maize-wheat rotation (M_{WR}) is the 5th leading cropping rotation, occupying ~2 million ha in the Indo-Gangetic Plains (I_{GPs}), the heart land of the rice–wheat rotation (R_{WR})³. The relatively greater yields of the R_{WR} in the upper I_{GPs} materialized at the costs of the over utilization of the natural resources^{4,5}, which caused nutrient imbalances, greater energy use and increased labour demands, weed shift/resistance and more G_{HGs} emissions^{6,7}. Further, rice residue burning is one of the realised threats of the R_{WR} sustainability, which resulted in the extensive impacts on the losses of soil organic matter (S_{OM}) and nutrients, reduced biodiversity, lowered water and energy efficiency, and of course the declined air quality. In India's capital and other adjoining north Indian cities, the residue burning reduces air quality, with severe impacts on human and animal health^{8,9}. Hence, these ruinous factors have given impetus to pursue alternative crops/rotations or to follow the integrated sustainable strategies in the line of UN Sustainable Development Goals, i.e., more environmentally sound and efficient utilizer of resources¹⁰⁻¹².

The maize adaptability to diverse agro-ecologies or across seasons is unmatched to any other crops. It can be a feasible alternative to the rice in R_{WR} , and a potential driver for the crop diversification^{13,14}. In India, it covers ~ 9.5 million hectares with 24.5 million tonnes annual production, and 3rd most important food crop next to rice and wheat². It is consumed in the form of grains, green cobs, sweet corn, baby corn and popcorn, besides its use as animal feed, fodder and raw material for the industrial products such as food (25%), animal feed (12%), poultry feed (49%), starch (12%), brewery and seed¹⁵. The intensive tillage with crop establishment accounts ~ 25% of the total production cost, leading to the reduced net income¹⁶. Here, the major challenge is to develop the alternative production system that should be climate and resource resilient, and can help to sustain the crop yields in the long-run¹⁷. Recently, the CA-based crop management, such as no-till or zero-till and bed plantings with residue retention and judicious crop rotations, is gaining more attention with the rising concerns pertaining to the over degradation of the natural resources, to offset the production cost¹⁸. Both the crops (maize, wheat) could be well fitted, and may prove input responsive in the CA-based practices^{19,20}. A great potential exists to raise the yields and sustainability of the maize-wheat rotation (M_{WR}) further by combining the CA-based production with certain integrated crop management (ICM) practices. Thus, need was felt to find out the best combinations of the ICM practices to accomplish the sustainability of the M_{WR} . It is reported that these ICM practices can help in the initial crop establishment with greater input efficiency, and open up avenues for CA-based ICMs which could further help in the timely seeding of the both crops, hence may lead to the sustained yields without compromising the degradation of the natural resources.

Recently, the Food and Agriculture Organisation (FAO) has suggested that the ICM is of much significance and relevance than the individual agronomic management approach. The ICM is fundamentally based on the understanding of the interactions between the biology, environment and the land management systems apart from conserving the natural resources and producing the food on an economically viable and sustainable platform²¹. Adoption of the ICM practices significantly improved the crop yields to the tune of 20–30% in India²², and 13.5% in China²³ over the farmers' practice, while minimizing the production costs simultaneously^{24,25}. In R_{WR}, a recent long-term study showed the superiority of the ICM-based modules, with 10–13% greater system yields, saved 8–12% irrigation water, and gave 19–22% additional economic returns over the CT-based modules⁵.

Therefore, the integration of the ICM practices along with the CA-background needs to be developed in a holistic manner so as to achieve the long-term sustainability and profitability of the M_{WR} . With this hypothesis, we have evaluated the different ICM modules for five years in a M_{WR} of the north-western India, chiefly aimed to improve the crop and water productivity, economic profitability, sustainability and soil biological properties.

Results

Five years' trends and pooled maize grain and stover yields. During the initial year, the maize grain yield did not differ significantly among the ICM modules, although the highest yield was recorded under the ICM₈. Nevertheless, from the second year onwards, the different ICM modules had the significant (p < 0.05) impacts on the maize grain yield (Fig. 1a). The ICM₇ consistently produced the highest yield across the years, which was closely followed by the ICM₈. Similarly, the highest stover yield across the years was recorded with ICM₇, except first year (Fig. 1b). The highest pooled grain (5.2 Mg ha⁻¹) and stover (8.7 Mg ha⁻¹) yields were recorded with the ICM₇, being close to the ICM_{3-6&8}. On an average, the ICM_{2&8} had produced 5.9–21% and 5.8–18.4% greater grain and stover yields, respectively, over the ICM₁₋₆ (Table 1).

Five years' trends and pooled wheat grain and straw yields. The different ICM modules did not impact the wheat grain yield significantly during the first three years. While, at the fourth year, the ICM₅ had the highest yield, being significantly higher than the ICM₁₋₃, and subsequently in the fifth year, it was ICM₈ which outperformed significantly (p < 0.05) over the ICM₄ (Fig. 1c). Similarly, the straw yield did not differ significantly among the ICM modules in the initial three years, but significantly a greater yield was registered with the ICM₈ in the fourth and fifth years (Fig. 1d). However, the mean grain and straw yields under the ICM₅₋₈ (CA-based ZT) was 8.4–11.5% and 7–14% greater than the CT-based residue removed (ICM₁₋₄) modules (Table 1).

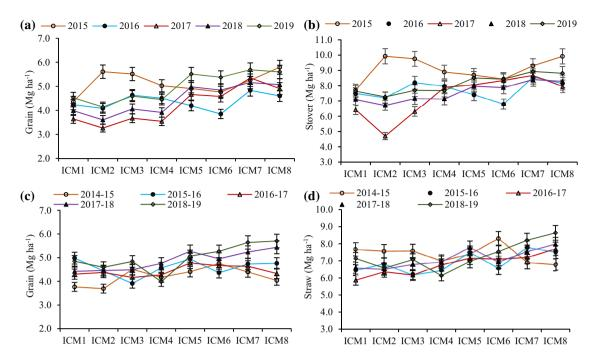


Figure 1. Five years' maize grain and stover (**a**,**b**); wheat grain and straw (**c**,**d**) yield trend under different ICM modules in maize-wheat rotation. The vertical bars indicate LSD at p = 0.05.

	Maize		Wheat		
Treatment	Grain	Stover	Grain	Straw	
ICM1	4.1 ^b ±0.33	$7.2^{b} \pm 0.52$	4.4 ^a ±0.16	$6.7^{a} \pm 0.20$	
ICM ₂	$4.1^{b} \pm 0.11$	$7.1^{b} \pm 0.40$	4.3 ^a ±0.23	$6.7^{a} \pm 0.39$	
ICM ₃	$4.4^{ab} \pm 0.27$	$7.8^{ab} \pm 0.21$	$4.3^{a} \pm 0.20$	$6.7^{a} \pm 0.39$	
ICM ₄	$4.2^{ab} \pm 0.11$	$7.9^{ab} \pm 0.26$	4.3ª±0.30	$6.6^{a} \pm 0.50$	
ICM ₅	$4.8^{ab} \pm 0.35$	$8.1^{ab} \pm 0.45$	$4.8^{a} \pm 0.19$	$7.3^{a} \pm 0.09$	
ICM ₆	$4.6^{ab} \pm 0.22$	$7.9^{ab} \pm 0.43$	$4.8^{a} \pm 0.35$	$7.2^{a} \pm 0.57$	
ICM ₇	5.2 ^a ±0.15	$8.7^{a} \pm 0.39$	$4.9^{a} \pm 0.14$	$7.3^{a} \pm 0.08$	
ICM ₈	5.1 ^a ±0.19	$8.6^{a} \pm 0.16$	$4.8^{a} \pm 0.11$	$7.7^{a} \pm 0.04$	

Table 1. Five years' pooled grain and stover / straw (Mg ha⁻¹) (± S.D.) yields of maize-wheat rotation under different ICM modules. Means followed by a similar lowercase letters within a column are not significantly different at p <0.05 according to Tukey's HSD test. $^{\#}ICM_{1\&2}$ = conventional flatbed maize & wheat (CT_{FB}); ICM_{3&4} = conventional raised bed maize & wheat (CT_{RB}); ICM_{5&6} = zero-till (ZT) flatbed maize with wheat residue at ~ 3 Mg ha⁻¹ (ZT_M + W_R) & ZT wheat with maize residue at ~ 5 Mg ha⁻¹ (ZT_W + M_R), and ICM_{7&8} = ZT raised bed maize with wheat residue (ZT_{RB} + W_R) & ZT wheat with maize residue (ZT_{RB} + M_R). $^{\#}R_{DF}$ = recommended fertilizers for maize / wheat 150:26.2:50 / 120:26:33 NPK kg ha⁻¹; L_{BFs} = NPK liquid biofertilizer; A_{MF} = arbuscular mycorrhizal fungi.

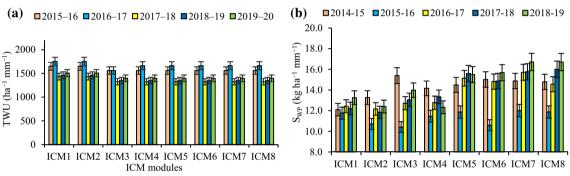
-

System yields in terms of maize grain equivalents. The ICM modules had a significant impact on the maize grain equivalents (M_{GEY}) across the years, except during the initial two years (2015–16 and 2016–17), wherein the ICM₇ produced the highest yield during the 2017–18 and 2019–20, which was significantly greater than the ICM₁₋₄ to the tune of 19–22% and 17–26%, respectively. While, in 2018–2019, the highest yield was recorded with the ICM₈, which was significantly higher than the ICM₁₋₄ by 16–22%. Averaged across the five years, the ICM₅₋₈ had 6–15% system M_{GEY} advantage over the ICM₁₋₄ (Table 2).

System water use and productivity. The system water use (T_{WU}) (irrigation + Ep) differed across the years. The highest water was consumed (1434–1753 kg ha⁻¹ mm⁻¹) in the ICM_{1&2}, while it was relatively lesser under the ICM₃₋₈ (1324–1663 kg ha⁻¹ mm⁻¹). On an average, the ICM₃₋₈ saved 6.5% system water use compared to the ICM_{1&2} (Fig. 2a). In contrast, the highest water productivity (W_P) was observed with the ICM₃ (2015–16), ICM₇ (2016–17, 2017–18), and ICM₈ (2018–19). While, in 2019–20, the ICM_{7&8} produced the similar W_P but significantly higher than the ICM₁₋₄. The average W_P under CA-based residue retained modules (ICM₅₋₈) was 7.7–19.6% greater than the CT (ICM₁₋₄) practices (Fig. 2b).

	System maize gr	System maize grain equivalents (M _{GEY})					
Treatment	2015-16	2016-17	2017-18	2018-19	2019-20		
ICM ₁	$8.5^{a} \pm 0.94$	$9.9^{a} \pm 0.68$	8.7 ^{bcd} ±0.25	$9.3^{bc} \pm 0.65$	$9.7^{bc} \pm 0.54$		
ICM ₂	$9.6^{a} \pm 0.95$	$9.2^{a} \pm 1.01$	$8.4^{d} \pm 0.58$	$9.0^{\circ} \pm 0.63$	$9.1^{\circ} \pm 0.53$		
ICM ₃	$10.5^{a} \pm 0.21$	9.1ª±1.38	8.6 ^{cd} ±0.30	$9.5^{bc} \pm 0.23$	$9.8^{bc} \pm 1.53$		
ICM ₄	$9.6^{a} \pm 0.80$	$9.7^{a} \pm 1.09$	8.6 ^{cd} ±0.36	$9.7^{bc} \pm 0.26$	$8.7^{c} \pm 0.90$		
ICM ₅	9.7 ^a ±1.36	$9.8^{a} \pm 1.45$	$10.3^{ab} \pm 1.11$	$11.4^{a} \pm 0.62$	$10.9^{ab} \pm 0.71$		
ICM ₆	$10.0^{a} \pm 1.95$	$8.8^{a} \pm 1.16$	$10.1^{abc} \pm 0.70$	$10.8^{ab} \pm 0.55$	$11.0^{ab} \pm 0.66$		
ICM ₇	$10.1^{a} \pm 0.66$	$10.2^{a} \pm 0.66$	$10.8^{a} \pm 0.83$	$11.5^{a} \pm 0.45$	$11.8^{a} \pm 1.15$		
ICM ₈	$10.2^{a} \pm 1.50$	$10.0^{a} \pm 0.14$	$10.0^{abc} \pm 0.51$	$11.6^{a} \pm 0.64$	$11.7^{a} \pm 1.03$		

Table 2. Five years' trend of system productivity (Mg ha⁻¹) (± S.D.) in terms of maize grain equivalent yield (M_{GEY}) of maize-wheat rotation under different ICM modules. Means followed by a similar lowercase letters within a column are not significantly different at p < 0.05 according to Tukey's HSD test. [#]ICM_{1&2} = conventional flatbed maize & wheat (CT_{FB}); ICM_{3&4} = conventional raised bed maize & wheat (CT_{RB}); ICM_{3&6} = zero-till (ZT) flatbed maize with wheat residue at ~ 3 Mg ha⁻¹ (ZT_M + W_R) & ZT wheat with maize residue at ~ 5 Mg ha⁻¹ (ZT_W + M_R), and ICM_{7&8} = ZT raised bed maize with wheat residue (ZT_{RB} + W_R) & ZT wheat with maize residue (ZT_{RB} + M_R). [#]R_{DF} = recommended fertilizers for maize / wheat 150:26.2:50 / 120:26:33 NPK kg ha⁻¹; L_{BFs} = NPK liquid bio-fertilizer; A_{MF} = arbuscular mycorrhizal fungi.



#Rainfall (mm) during cropping season: 2014–15=1022; 2015–16=1162; 2016–17=655; 2017–18=893; 2018–19=772

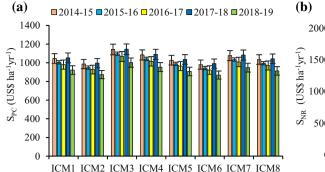
Figure 2. Five years' water use (**a**) and system water productivity (**b**) trend under different ICM modules in maize-wheat rotation. The vertical bars indicate LSD at p = 0.05.

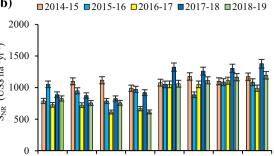
System variable production costs and economic returns. Across the years, the variable input costs differed among the ICM modules. The highest system input cost was incurred with the ICM₃ (US\$1001–1145 ha⁻¹ yr⁻¹), while the least was under the ICM₆ (US\$868–991 ha⁻¹ yr⁻¹). On an average, the ICM₁₋₄ had 9.54% greater variable production costs compared to the ICM₅₋₈ (Fig. 3a). Furthermore, the ICM_{7&8} gave the highest net economic returns, resulting chiefly due to greater yields and lesser production costs incurred. The average increment in the net returns under the ICM_{7&8} was 23.6–29.5% compared to the ICM₁₋₄ (Fig. 3b).

Soil properties. The ICM modules had a significant impact on the variable soil properties i.e., soil organic carbon (S_{oc}), microbial biomass carbon (S_{MBC}), dehydrogenase activity (S_{DH}), alkaline phosphatase (S_{AP}) and soil urease (U_{RF}) activities (Fig. 4, Table 3).

Soil organic carbon (S_{oc}). In the top 0.00–0.05 m soil depth, the highest S_{oc} was recorded with the ICM₇, which was significantly higher than the ICM_{2&4}. The increment in S_{oc} under the ICM₇ over the ICM₁₋₄ was to the tune of 10.2–16.2%. Further, in the 0.05–0.15 m soil depth, the highest S_{oc} was recorded with the ICM₆, wherein it was significantly more than the ICM₃, but statistically (p<0.05) similar to the ICM_{1,2,4,5,7&8}. While, there were no significant differences among the ICM modules, with respect to the S_{oc} , in the 0.15–0.30 m soil depth (Fig. 4a).

Soil microbial biomass carbon (S_{MBC}). The highest S_{MBC} in the 0.00–0.05 m soil depth was observed under the ICM₈, wherein it was similar to the ICM_{5&6}, but significantly higher than the ICM_{1-4&7}. The ICM₈ had 6–23% greater S_{MBC} than the ICM₁₋₄. While, in the 0.05–0.15 m soil depth, the highest S_{MBC} was recorded in the ICM₆, being significantly greater than the ICM₁₋₅ to the tune of 12–22.8%, but similar to the ICM_{7&8}. In contrast, at lower soil depth (0.15–0.30 m), the highest S_{MBC} was observed under the ICM₃, and being greater than that of the ICM_{1,2&4-8} (Fig. 4b).





ICM4

ICM5

ICM6 ICM7

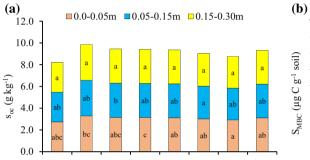
ICM4 ICM5 ICM6 ICM7 ICM8 ICM1 ICM2 ICM3

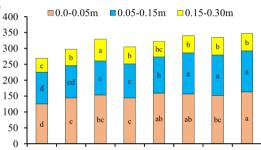
Figure 3. Five years' trend in system variable production costs (S_{PC}) (a) and net returns (S_{NR}) (b) under different ICM modules in the maize–wheat rotation. The vertical bars indicate LSD at p = 0.05.

ICM1

ICM2

ICM3





ICM 1 ICM2 ICM3 ICM4 ICM5 ICM6 ICM7 ICM8

ICM 1 ICM2 ICM3 ICM4 ICM5 ICM6 ICM7 ICM8

Figure 4. Effect of ICM modules on S_{OC} (a) and soil microbial biomass carbon (S_{MBC}) (b) at different soil depths at flowering of 5th season wheat in the maize-wheat rotation. Means followed by a similar lowercase letter within a bar are not significantly different at p < 0.05 using Tukey's HSD test.

	S _{DH} (µg TPF g ⁻¹	S_{DH} (µg TPF g ⁻¹ fresh soil d ⁻¹) S_{AP}		S _{AP} (µg p-NP g	S_{AP} (µg p-NP g ⁻¹ soil h ⁻¹)		$U_{RE} (\mu g \text{ NH}_4\text{-N } g^{-1} \text{ soil } h^{-1})$		
Treatment	0.0-0.05 m	0.05-0.15 m	0.15-0.30 m	0.0-0.05 m	0.05–0.15 m	0.15-0.30 m	0.0-0.05 m	0.05–0.15 m	0.15-0.30 m
ICM1	58.3 ^c	26.1 ^{cd}	13.2 ^{ab}	54.3 ^d	44.6 ^{bc}	27.1 ^a	14.2 ^c	11.8 ^c	7.6 ^a
ICM ₂	53.2 ^d	22.0 ^d	13.4 ^{ab}	49.8 ^d	38.9 ^c	30.2ª	15.6 ^{bc}	12.6 ^{bc}	6.5ª
ICM ₃	57.4 ^{cd}	26.5 ^{cd}	15.7ª	61.8 ^c	44.9 ^{bc}	32.8ª	14.7 ^c	12.3 ^{bc}	6.1ª
ICM_4	62.0 ^{bc}	28.7 ^{bc}	13.4 ^{ab}	52.9 ^d	43.5 ^c	28.9ª	16.3 ^{abc}	11.7 ^c	8.4 ^a
ICM5	60.9 ^{bc}	26.5 ^{cd}	16.4 ^a	66.0 ^{bc}	51.9 ^a	30.6 ^a	18.5 ^{ab}	13.5 ^{abc}	8.6 ^a
ICM ₆	67.3 ^a	29.5 ^{abc}	15.5 ^a	70.4 ^{ab}	56.3 ^a	28.9 ^a	19.4 ^a	14.7 ^{ab}	7.7 ^a
ICM ₇	63.3 ^{ab}	31.9 ^{ab}	13.8 ^{ab}	72.0 ^a	51.1 ^{ab}	31.6 ^a	18.5 ^{ab}	13.7 ^{abc}	7.8 ^a
ICM ₈	65.2 ^{ab}	34.7ª	11.7 ^b	73.6ª	42.6 ^c	31.4ª	19.5ª	16.1ª	7.7ª

Table 3. Effect of different ICM modules on soil dehydrogenase activity (S_{DH}), alkaline phosphatase (S_{AP}) and urease (U_{RE}) at the flowering of 5th season wheat under $M_{WR}.$ Means followed by a similar lowercase letters within a column are not significantly different at p<0.05 according to Tukey's HSD test. $ICM_{1\&2}$ = conventional flatbed maize & wheat (CT_{FB}); ICM_{3&4} = conventional raised bed maize & wheat (CT_{RB}) ; $ICM_{5\&6}$ = zero-till (ZT) flatbed maize with wheat residue at ~ 3 Mg ha⁻¹ (ZT_M + W_R) & ZT wheat with maize residue at ~ 5 Mg ha⁻¹ ($ZT_W + M_R$), and ICM₇₈₈ = ZT raised bed maize with wheat residue ($ZT_{RB} + W_R$) & ZT wheat with maize residue ($ZT_{RB} + M_R$). $*R_{DF}$ = recommended fertilizers for maize / wheat 150:26.2:50 / 120:26:33 NPK kg ha⁻¹; L_{BFs} = NPK liquid bio-fertilizer; A_{MF} = arbuscular mycorrhizal fungi.

Soil dehydrogenase activity (S_{DH}). The ICM₆ had the highest S_{DH} which was similar with the ICM_{7&8}, but significantly greater than the ICM₁₋₅ to the tune of 7.8–21% in the top 0.00–0.05 m soil depth. Further, in the second depth (0.05-0.15 m), the ICM₈ recorded the highest S_{DH}, wherein it was similar to the ICM₆₈₇, but shown 17-36.6% greater S_{DH} than the ICM₁₋₅. In the 0.15-0.30 m soil depth, ICM₅ resulted in the highest S_{DH}. Averaged across the soil depths, the ICM₆₋₈ gave 4-21% higher S_{DH} than the ICM₁₋₅ (Table 3).

Soil alkaline phosphatase (S_{AP}). The highest S_{AP} in the top 0.00–0.05 m soil depth was recorded with the ICM₈, being significantly higher than the ICM₁₋₅, but similar to the ICM₆₈₇. Indeed, the ICM₇₈₈ resulted in 8.3–32.3% higher S_{AP} compared to the ICM₁₋₅. While, in the 0.05–0.15 m soil depth, the highest S_{AP} was observed with the ICM₆, where it was significantly more than the ICM₁₋₄₈₈, but at par with the ICM₅₈₇. Further, at 0.15–0.30 m, no significant difference in S_{AP} was noticed among the ICM modules (Table 3).

Soil urease (U_{RE}). The U_{RE} in the 0.00–0.05 m soil depth was the highest with the ICM₈, in which it was similar to the ICM_{4.7}, but significantly greater than the ICM_{1.3}. The increment in U_{RE} under ICM_{7&8} over the ICM_{1.4} (CT modules) was to the tune of 12.7–27.2%. Similarly, in the 0.05–0.15 m, the highest U_{RE} was recorded with the ICM₈, which was significantly greater than the ICM_{1.4}, but similar to the ICM_{5.7}. As expected, the ICM_{7&8} produced 8–27% higher U_{RE} compared to the ICM_{1.4}. However, in the lowest soil layer (0.15–0.30 m), no significant differences in U_{RE} were observed among the ICM modules (Table 3).

Sustainable yield index (S_{YI}). Among the ICM modules in the maize, the ICM₇ had the greater S_{YI}, but being at par to the ICM_{1,5,6&8}, which was 12–15.2% greater than the ICM₂₋₄. Again, S_{YI} in wheat was the highest under the ICM₇, similar with ICM_{5&8}, being 17.9–25.3% greater than the CT-based ICM₁₋₄ modules. In the case of M_{WR}, the S_{YI} was the highest under the ICM_{7&8}, which was 13.4–18.6% higher than the ICM₁₋₄, and similar to ICM₅ (Fig. 5).

Discussion

The rice–wheat is the commanding rotation in northern India's ecologies. However, of late, from the resource exploitation to their judicious use for sustained yield, save water and improve soil-based properties is the focus^{19,26}, besides achieving SDGs¹². Seeing the degradation of natural resources, stagnation in crop yields and other constraints in adoption of rice–wheat rotation (R_{WR}), it is thus noteworthy to identify the alternative crops and cropping rotations to sustain the food security. Maize '*Queen of cereals*' being a C₄ plant, has wider adaptability under the diverse climate, thus could be a striking substitute of rice². Every year, in the rice–wheat belt of north western India, the ground water falls off by 0.30–0.40 m²⁷, and therefore, acreage under maize is likely to increase with the time. It is clearly evident that rice is the main water consumer²⁸, maize could be a potential choice for accompanying wheat in this area, as it saves irrigation water, fulfils demand for palatable fodder and industries. Rice residue burning rather than returning to the soil, is another concern which not only deteriorates the air quality, but also have acute effects on human health⁸. Thus, the M_{WR} has a potential to replace the water guzzling rice under the R_{WR} . The CA-based ICM practices in M_{WR} would intend for sustainable residue recycling, improve soil properties^{19,29} and sustain long-term production³⁰.

Our findings confirmed the yield gains (14.6%, maize; 11.2%, wheat) under the CA-based ICM₅₋₈ over the ICM₁₋₄, however, the M_{GEY} enhanced by 12.3% (5 years' av.). The ICM₅₋₈, proved superior because of ZT, crops residue, and eventually the efficient use of inputs^{31,32} along with L_{BFs} consortia and A_{MF} . Most soil organic matter (S_{OM}) originates from the residues, and crops produce is positively linked with S_{OM}³³; crops residue retention helps S_{OM} build up, soil temperature moderation, improved water holding capacity, microbial and enzymatic activities, and nutrients mobilization in the rhizospheric zone^{34,35}. In cereals, A_{MF} has extraordinary importance in boosting the yields³⁶, and has capacity to acquire immobile nutrients beyond the radius of roots through their hyphal network^{37,38} owing to greater nutrients/water taken up^{39,40}, ultimately improve yields^{41,42}.

 ICM_{5-8} increased 0.49 Mg ha⁻¹ pooled wheat yield, but was 0.73 Mg ha⁻¹ in maize, whereas, the yield advantage was more (0.96 Mg ha⁻¹) with ZT bed planted maize (ICM_{7-8}) than to the ICM_{1-4} (Table 1, Fig. 1). Excess (heavy rains) and deficit (longer dry spells) moisture are the common obstacles in the rainy season maize ecologies, but such variability does not exist during winters (wheat season). Residue retention in the ICM_{5-8} infiltrate more water (Fig. 6d), and creates better aeration for the maize crop, bed planted maize (ICM_{788}) combining residues recorded yield advantage. Some meta-analysis studies have shown that the A_{MF} helps to tolerate such stresses^{43,44}. The L_{BFs} fixes atmospheric-N and helps in solubilizing the insoluble P compounds which facilitate nutrient uptake, and improves the soil fertility, thereby, reduces the rate of chemical fertilizers up to 25%.

Water productivity (W_p) is the crop yield unit⁻¹ of water consumption. Five years' results delineated that the ICM₅₋₈ could save ~7% irrigation water, compared to the ICM_{1&2} (Fig. 2a). Long-time ZT tilled conditions where residues are retained, not only conserve the soil water, but facilitate better moisture regimes in the effective rhizosphere, and resulted in greater $W_p^{32,45}$. In the ICM₅₋₈ modules, the surface residues could reduce the losses of water vapour and retained moisture for the longer period, thus requiring lesser irrigations. Further, the bed planting coupled with the crops residues has twin benefits of greater infiltration and lower water application rates^{4,46,47,80}. In 2017–18 and 2018–19, the higher W_p was associated with the least water input coupled with greater yields than in other years (Fig. 2b).

Modules ICM₅₋₆ being lesser expensive, on account of lesser tillage operations involved and thus saved labor costs in various physical field operations, whereas, the ICM₇₋₈ were relatively costlier as these involved extra expenses in reshaping the beds (Fig. 3a). While, the ICM₁₈₄ incurred the highest cost owing to more trafficking in different tillage operations⁴⁸. The sequential tillage included the extra fuel cost, eventually these modules gave lower yield, as indicated in the inclination of economic net returns⁵. Of course, the timely sowing of the succeeding wheat under the ZT conditions gave yield advantage^{49,50} with the improved economic returns⁴⁸. These results also reinforce the earlier research work in the adjoining ecologies^{32,49,51}.

The ICM based agronomic management have vital role in the soil profile activities, and sustaining the soil health in the long-run⁵². Continuous crop residues recycling significantly improves the S_{OC} fractions⁵³ and total S_{OC} ⁴⁵. These CA-based practices have been widely analyzed for improving the S_{OC} and the microbial population size⁵⁴. Interestingly, over the years, the ZT + residues could increase the S_{OC} particularly by releasing the

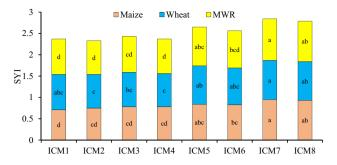


Figure 5. Effect of ICM modules on sustainable yield index (S_{YI}) of the maize, wheat and maize-wheat rotation. Means followed by a similar lowercase letter within a bar are not significantly different at p<0.05 using Tukey's HSD test.



Figure 6. Initial establishment of ZT maize under residue retained CA-based ICM₆ (**a**); 27 d old maize under CA-based ICM₇ (**b**); raised bed wheat in ICM₄ (**c**); soil conditions of CT-based ICM₄ (water stagnation, left side) and CA-based residue retained ICM₇ (no water stagnation, right side), photo clicked after 4–5 h of rain (**d**).

considerable rhizo-depositions through hidden half and lower decaying rates⁴⁰. Our results showed that the S_{OC} changed remarkably in the top soil layers, and ICM₅₋₈ increased the S_{OC} storage by 12.1% in the top soil layer over the CT-based ICM₁₋₄ (Fig. 4a), as intensive tillage operations facilitate the loss of S_{OC}, which is undesirable for the global C balance^{45,55}.

The S_{MBC} is the living component (i.e., bacteria and fungi) of S_{OM} , being the key indicator for S_{OC} . In spite of small size, being a labile pool of S_{OM}^{56} , it contributes to the transformation or cycling of $S_{OM}^{57,58}$. In this study, the CA-based residue retained modules had 13.7% greater S_{MBC} in the 0.0–0.15 soil layers than the modules where residues were removed (Fig. 4b), as regular residue addition accumulated the soil C that enhanced the S_{MBC} and other microbial activities^{46,59}. Moreover, the ZT conditions with sufficient crops residue are more conducive for the fungal hyphae growth, with additional supply of A_{MF} along with L_{BFs} further enhanced the fungal population and diversity, which could play an important role in the C / N cycling through their hyphal networks⁶⁰. The S_{DH} is the most intuitive bioindicators, describing the soil fertility⁶¹. It is associated with the S_{OM} oxidation, and its activity depends on the microorganisms' abundance and activity⁶². Current results showed a 10.1% improvement in the S_{DH} activity under the CA-based ICM₅₋₈ modules, over CT-based practices (Table 3). The S_{MBC} and S_{DH} activities are directly associated with the recycling of the organic amendments, such as, the crops residues^{46,63}.

Phosphatase activity is needed for P-mineralization and release of the PO_4^{3-} for the plant uptake. Often it is stated that the phosphatase activities (alkaline / acid) are greater in the P deficient soils⁶⁵, and the current study soils are alkaline in nature (pH 7.9) with only 13 kg ha⁻¹ available P. The P deficiency, residue addition and stoichiometric changes⁶⁶ would exhilarate the phosphatase activity under the CA-based modules. The urease activity responsible for the N mineralization and NH₃ release through hydrolysing the C–N bond of the amides⁶⁷. The residue based ICMs recorded greater urease, as residues acts as a substrate for the urease, and eventually help in increasing the N availability for plant uptake. The S_{OC}, S_{MBC}, S_{DH}, A_{PA} and U_{RE} activities are directly linked with

Treatment notations	Maize	Wheat
ICM1	CT _{FB} + 100% R _{DF}	CT _{FB} +100% R _{DF}
ICM ₂	$CT_{FB} + 75\% R_{DF} + A_{MF} + L_{BFs}$	$CT_{FB} + 75\% R_{DF} + A_{MF} + L_{BFs}$
ICM ₃	CT _{RB} +100% R _{DF}	CT _{RB} + 100% R _{DF}
ICM ₄	CT_{RB} + 75% R_{DF} + A_{MF} + L_{BFs}	CT_{RB} + 75% R_{DF} + A_{MF} + L_{BFs}
ICM ₅	$ZT_M + W_R + 100\% R_{DF}$	$ZT_W + M_R + 100\% R_{DF}$
ICM ₆	$ZT_M + W_R + 75\% R_{DF} + A_{MF} + L_{BFs}$	$ZT_W + M_R + 75\% R_{DF} + A_{MF} + L_{BFs}$
ICM ₇	$ZT_{RB} + W_R + 100\% R_{DF}$	$ZT_{RB} + M_R + 100\% R_{DF}$
ICM ₈	$ZT_{RB} + W_R + 75\% R_{DF} + A_{MF} + L_{BFs}$	$ZT_{RB} + M_R + 75\% R_{DF} + A_{MF} + L_{BFs}$

Table 4. Description of integrated crop management (ICM) modules adopted in maize and wheat crops during the five years' fixed plot experimentation. ${}^{*}ICM_{1\&2}$ = conventional flatbed maize & wheat (CT_{FB}); ICM_{3&4} = conventional raised bed maize & wheat (CT_{RB}); ICM_{5&6} = zero-till (ZT) flatbed maize with wheat residue at ~ 3 Mg ha⁻¹ ($ZT_M + W_R$) & ZT wheat with maize residue at ~ 5 Mg ha⁻¹ ($ZT_W + M_R$), and ICM_{7&8} = ZT raised bed maize with wheat residue ($ZT_{RB} + W_R$) & ZT wheat with maize residue ($ZT_{RB} + M_R$). ${}^{*}R_{DF}$ = recommended fertilizers for maize / wheat 150:26.2:50 / 120:26:33 NPK kg ha⁻¹; L_{BFs} = NPK liquid bio-fertilizer; A_{MF} = arbuscular mycorrhizal fungi. ${}^{*}Integrated$ weed management (maize): ICM₁₋₄ = atrazine-pre-emergence (P_E) *fb* 1 hand weeding (H_W) mulch; ICM₅₋₈ = glyphosate-preplant (P_P) + atrazine- P_E *fb* I H_W mulch. I_{WM} (wheat): ICM₁₋₄ = sulfosulfuron 75 + metsulfuran-methyl (total)- P_{oE} ; ICM₅₋₈ = glyphosate- P_P *fb* pendimethalin- P_E & total P^{oE} . ${}^{*}Need$ -based integrated pest management (I_{PM}) and disease management (I_{DM}) were followed in all the I_{CM} modules.

and the soil biological properties, and hence the soil fertility. We conclude that the CA-based residue retained modules of M_{WR} improved crops yields, farm economic profitability, and conserved the soil moisture. Such practices could also supplement the nutrients, sustain the crop yields, conserve natural resources, especially water and boost up the soil microbial functions for the long-term sustainability.

Conclusions

The five years' results clearly indicated the superiority of the CA-based residue retained ICM₅₋₈ modules, which produced 9.5–14.3% greater system maize grain equivalents (M_{GEY}) over the CT-based modules (ICM₁₋₄). Further, the ICM₂₋₈ saved 6.5–8.0% irrigation water, and ICM₅₋₈ recorded 10.3–17.8% higher system W_p than the residue removed (ICM₁₋₄) modules. Of course, the conventional modules (ICM₁₋₄) were expensive, however, ICM₅₋₈ gave 24.3–27.4% extra returns than the ICM₁₋₄, eventually made them economically more profitable. The residue retained modules (ICM₅₋₈) registered 7.1–14.3% (0.0–0.15 m) greater S_{OC} than the ICM₁₋₄, indicating the positive impacts of the residue addition which would be useful in sustaining the soil health in long-run. On an average, in 0.0–0.15 m depths, the soil biological activities i.e., S_{MBC} (10.1–16.7%), S_{DH} (10–15.6%), S_{AP} (14.8–18.1%), and U_{RE} (16.5–20%) increased in the ICM₅₋₈ compared to the ICM₁₋₄, thus the effect of residue retaining arowers' perceptions towards the adoption of maize, it could be a potential choice for accompanying wheat in this area. Therefore, the ZT residue retained modules either ICM_{7&8} or ICM_{5&6} could be acceptable for their adoption in the M_{WR} for improving the yields, economic profitability and soil biological properties in the north western India and probably in other similar agro-ecologies.

Materials and methods

Experimental site, location and climate. Five years' field experimentation on ICM was started in 2014–15 at the ICAR-Indian Agricultural Research Institute (28°35' N latitude, 77°12' E longitude, 229 m MSL), New Delhi, India. The study site comes under the 'Trans I_{GPs} ' being semi-arid with an average annual rainfall of 650 mm, of which ~ 80% occurs in July–September (south-west monsoon). The mean max. / min. air temperature ranges between 20-40°C and 4-28°C, respectively. The five years (2014–2019) weather data were recorded from the observatory adjoining to the experimental field, and presented in Supplementary Table 1. Before start of the experiment, a rainy season *Sesbania* was grown in 2014 to ensure the uniform fertility across the blocks. Initial soil samples (0.0–0.15 m depth) were collected in October 2014 after incorporating the *Sesbania* residues in soil. The soil samples were processed for the chemical analysis. The study site had a pH of 7.9 (1:2.5 soil and water ratio)⁶⁸, 3.8 g kg⁻¹ soil organic-C⁶⁹, 94.1 kg ha⁻¹ KMnO₄ oxidizable N⁷⁰, 97 µg g⁻¹ soil microbial biomass carbon⁷¹, 51.3 µg PNP g⁻¹ soil h⁻¹ alkaline phosphatase⁷², 53.0 µg TPF g⁻¹ soil d⁻¹ dehydrogenase⁷³, and 13.5 µg NH₄-N g⁻¹ soil h⁻¹ urease⁷⁴.

Description of different ICM modules. The eight ICM modules were tested, comprising of four conventional tillage (CT)-based (ICM₁₋₄) and four conservation agriculture (CA)-based (ICM₅₋₈) modules, replicated thrice in a complete randomized block design with the plot size of 60 m² (15 m × 4.5 m) (Table 4). The crop residues were completely removed in the CT-based modules (ICM₁₋₄), while in the ICM₅₋₈ modules, *in-situ* wheat (~3 Mg ha⁻¹ on dry weight basis)) and maize (~5 Mg ha⁻¹, on dry weight basis) residues were retained on the soil surface during all the seasons of crops cultivation (Footnote Table 4, Fig. 6a,b).

In the ICM₁₋₄ modules, the field preparation was carried out by sequential tillage operations, such as, deep ploughing using the disc harrow, cultivator/rotavator twice (0.15–0.20 m), followed by levelling in each season. In the ICM₃₋₄, the raised beds of 0.70 m bed width (bed top 0.40 m and furrow 0.30 m) were formed during each cropping cycle using the tractor mounted bed planter, and simultaneously wheat sowing was done (Fig. 6c). In the case of maize, ridges (0.67 m length) were prepared using the ridge maker. In the CA-based ICM₅₋₈ modules, the tillage operations, such as, seed and fertilizer placement were restricted to the crop row-zone in maize and wheat both. In the ICM_{7&8}, the permanent raised beds (0.67 m mid-furrow to mid-furrow, 0.37 m wide flat tops, and 0.15 m furrow depth), were prepared (Fig. 6d). However, these beds were reshaped using the disc coulter at the end of each cropping cycle without disturbing the surface residues. The sowing was accomplished using the raised bed multi-crop planter.

Cultural operations and the fertilizer application. During every season, the maize (cv. PMH 1) was sown in the first week of July using 20 kg seed ha⁻¹. The wheat (cv. HD 2967) crop was sown in the first fortnight of November using the seed-cum fertilizer drill (ICM₁₋₂), bed planter (ICM₃₋₄) and zero-till seed drill (ICM₅₋₈) at 100 kg seed ha⁻¹. The chemical fertilizers (N, P and K) were applied as per the modules described in the footnote of Table 4. At sowing, the full doses of phosphorous (P) and potassium (K) were applied using the di-ammonium phosphate (DAP) and muriate of potash (MOP), and the nitrogen (N) supplied through DAP. The remaining N was top-dressed through urea in two equal splits after the first irrigation and tasseling / silking stages in maize, and crown root initiation and tillering stages of wheat. In the modules receiving ³/₄ fertilizers (ICM_{2,4,6,8}), the seeds were treated with the NPK liquid bio-fertilizer (L_{BFs}) (diluted 250 ml formulation 2.5 L of water ha⁻¹), and an arbuscular mycorrhiza (A_{MF}) was broadcasted at 12 kg ha⁻¹ as has been described by⁷⁵. This L_{BFs} had the microbial consortia of N-fixer (Azotobacter chroococcum), P (Pseudomonas) and K (Bacillus decolorationis) solubilizers, procured from the commercial biofertilizer production unit of the Microbiology Division, ICAR-Indian Agricultural Research Institute, New Delhi (Patentee: ICAR, Govt. of India). Weeds were managed by integrating the pre- and post-emergence herbicides, and their combinations along with the hand weeding-mulching, as mentioned in the concerned modules (Footnote Table 4). However, in the CA-based modules (ICM_{5.8}), the non-selective herbicide glyphosate (1 kg ha⁻¹) was used 10 days before the sowing. The need-based integrated insect-pests and disease management practices were followed uniformly across the modules.

Soil sampling and analysis. Before start of the experiment, the soil sampling was done from 0.0–0.15 m depth. Afterwards, five random samples from each module from 0.0–0.30 m soil depth were collected at the flowering stage of 5th season wheat. These samples were taken from the three soil depths (0.0 to 0.05, 0.05–0.15 and 0.150–0.30 m) using the core sampler. The ground, air-dried soil samples, passed through a 0.2 mm sieve were used for the determination of the Walkley and Black organic carbon (S_{OC}), as described by⁷⁶. For the soil biological properties, the soil samples were processed, and stored at 5°C for 18–24 h, then analyzed the soil microbial biomass carbon (S_{MBC}), dehydrogenase (S_{DH}), alkaline phosphate (S_{AP}) and the urease (U_{RE}) activities.

The soil microbial biomass carbon (S_{MBC}). The S_{MBC} was measured using the fumigation extraction method as proposed by⁷¹. The pre-weighed samples from the respective soil depths were fumigated with the ethanol-free chloroform for the 24 h. Separately, a non–fumigated set was also maintained. Further, 0.5 M K₂SO₄ (soil: extractant 1:4) was added, and kept on a reciprocal shaker for 30 min. and then filtered through a Whatman No. 42 filter paper. OC of the filtrate was measured through the dichromate digestion, followed by the back titration with 0.05 N ferrous ammonium sulphate. The S_{MBC} was then calculated using the equation:

$$S_{\rm MBC} = EC \times 2.64$$

where, $EC = (C_{org} \text{ in fumigated soil} - C_{org} \text{ in non-fumigated soil})$, and expressed in $\mu g C g^{-1}$ soil.

The dehydrogenase activity (S_{DH}**).** The S_{DH} activity (μ g TPF g⁻¹ soil d⁻¹) was assessed using the method of⁷³. The soil sample (~6 g) was saturated with 1.0 ml freshly prepared 3% triphenyltetrazolium chloride (TTC), and then incubated for 24 h under the dark. Later on, the methanol was added to stop the enzyme activity, and the absorbance of the filtered aliquot was read at 485 nm.

The alkaline phosphatase activity (S_{AP}**).** The A_{PA} activity was estimated in 1.0 g soil saturated with 4 ml of the modified universal buffer (MUB) along with 1 ml of p-nitrophenol phosphate followed by incubation at 37 °C for 1 h. After incubation, 1 ml of 0.5 M CaCl₂ and 4 mL of NaOH were added and the contents filtered through Whatman No. 1 filter paper. The amount of p-nitrophenol in the sample was determined at 400 nm⁷² and the enzyme activity was expressed as μ g p-NP g⁻¹ soil h⁻¹.

The urease activity. Urease activity was measured using 10 g soil suspended in 2.5 ml of urea solution (0.5%). After incubating for a day at 37 °C, 50 ml of 1 M KCl solution was added. This was kept on a shaker for 30 min and the aliquot was filtered through Whatman No. 1 filter paper. To the filtrate (10 ml), 5 ml of sodium salicylate and 2 ml of 0.1% sodium dichloro-isocyanide solution were added and the green color developed was measured at 690 nm⁷⁴. These values are reported as μ g NH₄-N g⁻¹ soil h⁻¹.

Water application and productivity. In experimental modules, water was given through the controlled border irrigation method. The current meter was fixed in the main lined rectangular channel, and the water

velocity was measured. To get the flow discharge, then multiplied with area of cross section of the channel. The following formulae were used to calculate the applied irrigation water quantity and depth³:

Irrigation water applied (L) = $F \times t(i)$

Depth (mm) = $L \div A/1000$

where, F is flow rate $(m^3 s^{-1})$, t is time (s) taken in each irrigation in each module and A is area (m^2) .

The effective precipitation (E_p , difference between total rainfall and the actual evapotranspiration) was calculated, and then E_p was added to the irrigation water applied to calculate the total water applied in each module. Across the maize and wheat modules (ICM₁₋₈), irrigations were given at the critical growth stages, such as, knee high and silking / tasseling (maize) and crown root formation, maximum tillering, flowering, heading / milking (wheat) stages, and after long dry spell (\geq 10-days).

On the basis of the soil water depletion pattern (at the depth of 0.60 m), in each season, 3–6 irrigations were given to maize, while wheat received 5–8 irrigations per season or crop including the pre-sowing irrigation. The rainfall data were obtained from the meteorological observatory located in the adjoining field. The water productivity (kg grains ha⁻¹ mm⁻¹ of water) was measured as per the equation given below:

Water productivity = economic yield $(kg ha^{-1})/$ total water applied (mm)

Additionally, the systems water productivity (S_{WP}) was also estimated by adding the water productivity (W_P) of both maize and wheat crops grown under the M_{WR} .

Yield measurements. In each season, the maize and wheat crops were harvested during the months of October and April, respectively, leaving 0.75 m border rows from all the corners of each module. The crops were harvested from the net sampling area ($6 \text{ m} \times 3 \text{ m}$, 18 m^2) located at the center of each plot. Maize crop was harvested manually and the wheat by using the plot combine harvester. All the harvested produce was sun dried before threshing and the grain and straw / stover yields were weighed separately. The stover/straw yields were measured by subtracting the grain weight from the total biomass. To compare the total (system) productivity of the different ICM modules, the system yield was computed, taking maize as the base crop, i.e., the maize equivalent yield (M_{GEY}) using the equation²⁰:

$$M_{GEY}(Mg ha^{-1}) = Ym + \{(Yw \times Pw) \div Pm\}$$

where, $Y_m =$ maize grain yield (Mg ha⁻¹), $Y_w =$ wheat grain yield (Mg ha⁻¹), $P_m =$ price of maize grain (US\$ Mg⁻¹) and $P_w =$ price of wheat grain (US\$ Mg⁻¹).

Farm economics. Under different ICM modules, the variable production costs and economic returns were worked out based on the prevailing market prices for the respective years. The production costs included the cost of various inputs, such as, rental value of land, seeds, pesticides, L_{BFs} / consortia, A_{MF} labor, and machinery; tillage / sowing operations, irrigation, mineral fertilizers, plant protection, harvesting, and threshing etc. The costs for the crops' residues were also considered. The system total returns were computed by adding the economic worth of the individual crop, however, the net returns were the differences between the total returns to the variable production costs of the respective module. The Govt. of India's minimum support prices (MSP) were considered for the conversion of grain yield to the economic returns (profits) during the respective years. Further, the system net returns (S_{NR}) were worked out by summing the net income from both maize and the wheat in Indian rupees (INR), and then converted to the US\$, based on the exchange rates for different years.

Sustainable yield index (S_{YI}). ^{77,78}described the S_{YI} as a quantitative measure of the sustainability of agricultural rotation/practice. The sustainability could be interpreted using the standard deviation (σ) values, where the lower values of the σ indicate the greater sustainability and vice-versa. Total crop productivity of maize and wheat under the different ICM modules was computed based on the five years' mean yield data. S_{YI} was calculated using equation⁷⁸.

$$S_{YI} = \left(-\overline{Y}_{a} - \sigma_{n} - 1\right) / Y_{m}^{-1}$$

where, $-\bar{y}_a$ is the average yield of the crops across the years under the specific management practice, σ_{n-1} is the standard deviation and Y^{-1}_m is the maximum yield obtained under the set of an ICM module.

Statistical analysis. The GLM procedure of the SAS 9.4 (SAS Institute, 2003, Cary, NC) was used for the statistical analysis of all the data obtained from different ICM modules to analyze the variance (ANOVA) under the randomized block design⁷⁹. Tukey's honest significant difference test was employed to compare the mean effect of the treatments at p = 0.05.

Authors have confirmed that all the plant studies were carried out in accordance with relevant national, international or institutional guidelines.

Received: 22 November 2021; Accepted: 7 January 2022 Published online: 04 February 2022

References

- 1. Ranum, P. et al. Global maize production, utilization and consumption. Ann. N. Y. Acad Sci. 1312, 105-112 (2014).
- 2. Jat, S. L. *et al.* Energy auditing and carbon footprint under long-term conservation agriculture-based intensive maize systems with diverse inorganic nitrogen management options. *Sci. Total Environ.* **664**, 659–668 (2019).
- 3. Jat, M. L. *et al.* Evaluation of precision land leveling and double zero-till systems in the rice-wheat rotation: Water use, productivity, profitability and soil physical properties. *Soil Till. Res.* **105**, 112–121 (2009).
- Jat, M. L. *et al.* Double no-till and permanent raised beds in maize-wheat rotation of north-western Indo-Gangetic plains of India: Effects on crop yields, water productivity, profitability and soil physical properties. *Field Crops Res.* 149, 291–299 (2013).
- 5. Biswakarma, N. *et al.* Five years integrated crop management in direct seeded rice-zero till wheat rotation of north-western India: Effects on soil carbon dynamics, crop yields, water productivity and economic profitability. *Agric. Ecosyst. Environ.* **318**, 107492 (2021).
- Ladha, J.K., Yadvinder-Singh., Erenstein, O. & Hardy, B. Integrated crop and resource management in the rice-wheat systems of South Asia. International Rice Research Institute, Los Banos, Philippines, p. 395 (2009).
- Pathak, H., Saharawat, Y. S., Gathala, M. & Ladha, J. K. Impact of resource conserving technologies on productivity and greenhouse gas emission in rice-wheat system. *Greenhouse Gas Sci. Tech.* 1, 261–277 (2011).
- 8. Abdurrahman, M. I., Chaki, S. & Saini, G. Stubble burning: Effects on health and environment, regulations and management practices. *Environ. Adv.* 2, 100011 (2020).
- 9. Kedia, S., Pandey, R. & Malhotra, A. The impact of stubble burning and poor air quality in India during the time of COVID-19, 27 July 2020. Tata Energy and Resources Institute, New Delhi (2020).
- 10. Keesstra, S. D. *et al.* The significance of soils and soil science towards realization of the United Nations Sustainable Development Goals. *Soil* **2**, 111–128 (2016).
- 11. Keesstra, S. *et al.* Soil-related sustainable development goals: Four concepts to make land degradation neutrality and restoration work. *Land* 7(4), 133 (2018).
- 12. Visser, S. *et al.* Soil as a basis to create enabling conditions for transitions towards sustainable land management as a key to achieve the SDGs by 2030. *Sustainability* **11**(23), 6792 (2019).
- Humphreys, E. et al. Halting the groundwater decline in North-West India-which crop technologies will be winners?. Adv. Agron. 109, 155–217 (2010).
- Saad, A. A. et al. Energy auditing of maize-wheat-greengram cropping system under conventional and conservation agriculture in irrigated North-western Indo-Gangetic Plains. Energy 116, 293–305 (2016).
- Dass, S., Jat, M. L., Singh, K. P. & Rai, H. K. Agro-economic analysis of maize-based cropping system in India. Indian J. Fertil. 4, 49-62 (2008).
- Hobbs, P. R., Sayre, K. & Gupta, R. The role of conservation agriculture in sustainable agriculture. *Philos. Trans. R. Soc. Lond. Ser. B.* 363, 543–555 (2008).
- 17. Gathala, M. K. *et al.* Effect of tillage and crop establishment methods on physical properties of a medium-textured soil under a seven-year rice-wheat rotation. *Soil Sci. Soc. Am. J.* **75**, 1851–1862 (2011).
- Saharawat, Y. S. et al. Simulation of resource-conserving technologies on productivity, income and greenhouse gas (G_{HG}) emission in rice-wheat system. J. Soil Sci. Environ. Manag. 3, 9–22 (2012).
- 19. Jat, H. S. *et al.* Designing profitable, resource-use efficient and environmentally sound cereal-based systems for the Western Indo Gangetic plains. *Sci. Rep.* **10**, 19267 (2020).
- Pooniya, V. et al. Six years of conservation agriculture and nutrient management in maize-mustard rotation: Impact on soil
 properties, system productivity and profitability. Field Crops Res. 260, 108002 (2021).
- Kumar, D. & Shivay, Y.S. Integrated crop management. National Science Digital Library, NISCAIR, New Delhi, http://nsdl.nisca ir.res.in/jspui/handle/123456789/679 (2008).
- 22. Suhas, P. W., Anantha, K. H. & Garg, K. K. Soil properties, crop yield, and economics under integrated crop management practices in Karnataka, Southern India. *World Develop.* **20**, 1–19 (2017).
- 23. Wang, D., Haung, J., Nie, L. & Wang, F. ICM practices for maximizing grain yield of doubled-season rice crop. Sci. Rep. 7, 38982 (2017).
- 24. Lancon, J. et al. An improved methodology for integrated crop management systems. Agron. Sustain. Dev. 27, 101 (2007).
- 25. Hawes, C. et al. Plant responses to an integrated cropping system designed to maintain yield whilst enhancing soil properties and biodiversity. Agron. 8, 229 (2018).
- Ladha, J. K. et al. Productivity trends in intensive rice-wheat cropping systems in Asia. In Improving the productivity and sustainability of rice-wheat systems: Issues and impacts (eds Ladha, J. K. et al.) 45–76 (ASA Spec Publ, 2003).
- Mahajan, G., Singh, K. & Gill, M. S. Scope for enhancing and sustaining rice productivity in Punjab (food bowl of India). Afr. J. Agric. Res. 7, 5611–5620 (2012).
- Chapagain, A. & Hoekstra, A.Y. The blue, green and grey water footprint of rice from both a production and consumption perspective. Value of water research report 40, No. 40. Unesco-IHE Institute for Water Education (2010).
- 29. Kumar, V. & Ladha, J. K. Direct seeding of rice: Recent developments and future research needs. Adv. Agron. 111, 299-360 (2011).
- 30. Cerdà, A. *et al.* Hydrological and erosional impact and farmer's perception on catch crops and weeds in citrus organic farming in Canyoles river watershed, Eastern Spain. *Agric. Ecosyst. Environ.* **258**, 49–58 (2018).
- Jat, R. K. et al. Seven years of conservation agriculture in a rice wheat rotation of eastern Indo Gangetic plains of south Asia: Yield trends and economic profitability. Field Crops Res. 164, 199–210 (2014).
- 32. Gathala, M. K. *et al.* Optimizing intensive cereal-based cropping systems addressing current and future drivers of agricultural change in the north-western Indo-Gangetic plains of India. *Agric. Ecosys. Environ.* **177**, 85–97 (2013).
- Poeplau, C., Reiter, L., Berti, A. & Kätterer, T. Qualitative and quantitative response of soil organic carbon to 40 years of crop residue incorporation under contrasting nitrogen fertilization regimes. Soil Res. 55, 1–9 (2017).
- 34. Wei, W. et al. Effects of combined application of organic amendments and fertilizers on crop yield and soil organic matter: An integrated analysis of long-term experiments. Agric. Ecosyst. Environ. 225, 86–92 (2016).
- Hijbeek, R. et al. Do organic inputs matter: A meta-analysis of additional yield effects for arable crops in Europe. Plant Soil 411, 293-303 (2017).
- 36. Zhang, S. et al. Arbuscular mycorrhizal fungi increase grain yields: A meta-analysis. New Phytol. 222, 543-555 (2019).
- 37. Govindarajulu, M. et al. Nitrogen transfer in the arbuscular mycorrhizal symbiosis. Nature 435, 819-823 (2005).
- 38. Smith, S. E. & Read, D. J. Mycorrhizal symbiosis (Academic Press, 2008).
- 39. Lehmann, A. *et al.* Arbuscular mycorrhizal influence on zinc nutrition in crop plants—a meta-analysis. *Soil Biol. Biochem.* **69**, 123–131 (2014).
- Pooniya, V., Palta, J. A., Chen, Y., Delhaize, E. & Siddique, K. H. M. Impact of the TaMATE1B gene on above and below-ground growth of durum wheat grown on an acid and Al³⁺-toxic soil. *Plant Soil* 447, 73–84 (2020).
- Hoeksema, J. D. et al. A meta-analysis of context-dependency in plant response to inoculation with mycorrhizal fungi. Ecol. Lett. 13, 394–407 (2010).
- Pellegrino, E. et al. Responses of wheat to arbuscular mycorrhizal fungi: A meta-analysis of field studies from 1975 to 2013. Soil Biol. Biochem. 84, 210–217 (2015).

- 43. Chandrasekaran, M. *et al.* A meta-analysis of arbuscular mycorrhizal effects on plants grown under salt stress. *Mycorrhiza* 24, 611–625 (2014).
- Jayne, B. & Quigley, M. Influence of arbuscular mycorrhiza on growth and reproductive response of plants under water deficit: A meta-analysis. Mycorrhiza 24, 109–119 (2014).
- Sarkar, S. et al. Management of crop residues for improving input use efficiency and agricultural sustainability. Sustainability 12, 9808 (2020).
- Govaerts, B. et al. Infiltration, soil moisture, root rot and nematode populations after 12 years of different tillage, residue and crop rotation managements. Soil Till. Res. 94, 209–219 (2007).
- 47. Thierfelder, C. & Wall, P. C. Effects of conservation agriculture techniques on infiltration and soil water content in Zambia and Zimbabwe. *Soil Till. Res.* **105**, 217–227 (2009).
- 48. Pooniya, V. et al. Long-term conservation agriculture and best nutrient management improves productivity and profitability coupled with soil properties of a maize-chickpea rotation. Sci. Rep. 11, 10386 (2021).
- Nawaz, A. et al. Comparison of conventional and conservation rice-wheat systems in Punjab, Pakistan. Soil Till. Res. 169, 35–43 (2017).
- 50. Dubey, R. et al. Impact of terminal heat stress on wheat yield in India and options for adaptation. Agric. Syst. 181, 102826 (2020).
- Gathala, M. K. et al. Conservation agriculture-based tillage and crop establishment options can maintain farmers' yields and increase profits in South Asia's rice-maize systems: Evidence from Bangladesh. Field Crops Res. 172, 85–98 (2015).
- Thomas, G. A., Dalal, R. C. & Standley, J. No-till effects on organic matter, pH and cation exchange capacity and nutrient distribution in a Luvisol in the semi-arid subtropics. Soil Till. Res. 94, 295–304 (2007).
- Wang, W. J. et al. Soil Carbon sequestration and density distribution in a vertosol under different farming practices. Aust. J. Soil Res. 42(8), 875–882 (2004).
- Li, Y. et al. Conservation agriculture practices increase soil microbial biomass carbon and nitrogen in agricultural soils: A global meta-analysis. Soil Biol. Biochem. 121, 50–58 (2018).
- Mondal, S. et al. Conservation agriculture had a strong impact on the sub-surface soil strength and root growth in wheat after a 7-year transition period. Soil Till. Res. 195, 104385 (2019).
- 56. Liu, C. et al. Effects of straw carbon input on carbon dynamics in agricultural soils: A meta-analysis. Glob. Change Biol. 20, 1366–1381 (2014).
- Kallenbach, C. & Grandy, A. S. Controls over soil microbial biomass responses to carbon amendments in agricultural systems: A meta-analysis. Agric. Ecosyst. Environ. 144, 241–252 (2011).
- Zhang, Q. et al. Effects of long-term fertilization management practices on soil microbial biomass in China's cropland: A metaanalysis. Agron. J. 109, 1183–1195 (2017).
- Pooniya, V., Shivay, Y. S., Rana, A., Nain, L. & Prasanna, R. Enhancing soil nutrient dynamics and productivity of Basmati rice through residue incorporation and zinc fertilization. *Eur. J. Agron.* 41, 28–37 (2012).
- Campbell, C. et al. Effect of crop management on C and N in long-term crop rotations after adopting no-tillage management: Comparison of soil sampling strategies. Can. J. Soil Sci. 78, 155–162 (1998).
- 61. Wolinska, A. & Stepniewska, Z. Dehydrogenase activity in the soil environment. In *Dehydrogenases* (ed. Canuto, R. A.) (Intech, 2012).
- Singh, G. *et al.* Effect of organics, biofertilizers and crop residue application on soil microbial activity in rice-wheat and rice-wheat mungbean cropping systems in the Indo-Gangetic plains, Cogent. *Geoscience* 1(1), 1085296 (2015).
- Masciandaro, G. et al. Kinetic parameters of dehydrogenase in the assessment of the response of soil to vermicompost and inorganic fertilisers. Biol. Fertil. Soils 32(6), 479–483 (2000).
- 64. Dhull, S. K. *et al.* Microbial biomass carbon and microbial activities of soils receiving chemical fertilizers and organic amendments. *Arch. Agron. Soil Sci.* **50**, 641–647 (2004).
- 65. Nath, C. P. et al. Impact of variable tillage-based residue management and legume-based cropping for seven years on enzymes activity, soil quality index and crop productivity in rice ecology. Environ. Sust. Indicat. 10, 100107 (2021).
- 66. Borase, D. N. et al. Long-term impact of diversified crop rotations and nutrient management practices on soil microbial functions and soil enzymes activity. Ecol. Indicat. 114, 106322 (2020).
- 67. Alkorta, I. et al. Soil enzyme activities as biological indicators of soil health. Rev. Environ. Health 18, 65-73 (2003).
- 68. Piper, C.S. Soil and plant analysis. The University of Adelaide, Australia, 286-287 (1950).
- 69. Walkley, A. J. & Black, I. A. An examination of the Degtjareff method for determination of soil organic matter and a proposed modification of the chromic acid titration method. *Soil Sci.* **37**, 29–38 (1934).
- 70. Subbiah, B. V. & Asija, G. L. A rapid procedure for estimation of the available nitrogen in soil. Curr. Sci. 25, 259–260 (1956).
- Vance, E. D., Brookes, P. C. & Jenkinson, D. S. An extraction method for measuring soil microbial biomass carbon. Soil Biol. Biochem. 19, 703-704 (1987).
- 72. Tabatabai, M. A. & Bremner, J. M. Use of p-nitrophenyl phosphate for assay of soil phosphatase activity. *Soil Biol. Biochem.* 1, 301–307 (1969).
- 73. Casida, L. E. Jr., Klein, D. A. & Santoro, T. Soil dehydrogenase activity. Soil Sci. 93, 371-376 (1964).
- 74. Tabatabai, M. A. & Bremner, J. M. Assay of urease activity in soils. Soil Biol. Biochem. 4(4), 479-487 (1972).
- 75. Suri, V. K. & Choudhary, A. K. Effect of vesicular arbuscular mycorrhizal fungi and phosphorus application through soil-test crop response precision model on crop productivity, nutrient dynamics, and soil fertility in soybean-wheat-soybean crop sequence in an acidic Alfisol. *Commun. Soil Sci. Plant Ana.* **44**, 2032–2041 (2013).
- 76. Prasad, R. et al. Learning by Doing Exercise in Soil Fertility (A Practical Manual for Soil Fertility), Division of Agronomy. Indian Agricultural Research Institute, New Delhi, p. 68 (2006).
- 77. Singh, R. P. et al. Towards Sustainable Dryland Agricultural Practices (CRIDA, 1990).
- Wanjari, et al. Sustainable yield index: An approach to evaluate the sustainability of long-term intensive cropping systems in India. J. Sustain. Agric. 24(4), 39–56 (2004).
- 79. Gomez, K. A. & Gomez, A. A. Statistical Procedures for Agricultural Research. An International Rice Research Institute Book 2nd edn. (Wiley, New York, 1984).
- 80. Aiad, M. A. *et al.* Combined application of compost, zeolite and a raised bed planting method alleviate salinity stress and improve cereal crop productivity in arid regions. *Agronomy* 11, 2495 (2021).

Acknowledgements

Authors acknowledge to the ICAR-Indian Agricultural Research Institute and the Indian Council of Agricultural Research, New Delhi for providing the financial support and necessary facilities in conducting this research. We thank to Dr. O.P. Singh, Dr. M. Pal and field and lab staff for their help during the experimentation and lab studies.

Author contributions

V.P., R.R.Z., N.B., A.K.C., led the research work, planned, supervised, and conducted field experiments, read and edited the manuscript. N.B., R.R.Z., K.D., M.M.P., R.L.C., R.D.J., M.K., H.R., G.M., K.K.L., L.M., collected soil and

plant samples and performed chemical analysis, also wrote the initial draft of the manuscript, prepared figures, and tables. D.K. Y.S., A.K., R.D.J., H.R., M.K.K., K.S., R.L.C., A.K.C., R.K.J., project supervision, reviewed, read and edited the manuscript with significant contributions. A.L. performed statistical analysis.

Competing interests

The authors declare no competing interests.

Additional information

Supplementary Information The online version contains supplementary material available at https://doi.org/ 10.1038/s41598-022-05962-w.

Correspondence and requests for materials should be addressed to V.P., D.K., K.S., R.L.C., R.J. or L.M.

Reprints and permissions information is available at www.nature.com/reprints.

Publisher's note Springer Nature remains neutral with regard to jurisdictional claims in published maps and institutional affiliations.

Open Access This article is licensed under a Creative Commons Attribution 4.0 International License, which permits use, sharing, adaptation, distribution and reproduction in any medium or format, as long as you give appropriate credit to the original author(s) and the source, provide a link to the Creative Commons licence, and indicate if changes were made. The images or other third party material in this article are included in the article's Creative Commons licence, unless indicated otherwise in a credit line to the material. If material is not included in the article's Creative Commons licence and your intended use is not permitted by statutory regulation or exceeds the permitted use, you will need to obtain permission directly from the copyright holder. To view a copy of this licence, visit http://creativecommons.org/licenses/by/4.0/.

© The Author(s) 2022