scientific reports



OPEN Attitude and potential benefits of modern information and communication technology use and telemedicine in cross-sectoral solid organ transplant care

Martin Holderried^{1,2}, Ansgar Hoeper¹, Friederike Holderried¹, Nils Heyne³, Silvio Nadalin⁴, Oliver Unger⁵, Christian Ernst² & Martina Guthoff³

Situations like the COVID-19 pandemic urgently require the implementation of eHealth for vulnerable patient populations. Here we quantitatively evaluate use and potential of modern information and communication technology (ICT) in solid organ transplant (SOT) recipients. We conducted a structured, questionnaire-based, cross-sectional study that was addressed to patients after kidney, liver, pancreas, or combined transplantation. We focused on: sociodemographic data, present use of digital technologies in daily life and for health reasons, patients' eHealth literacy, and their overall attitude towards eHealth. A total of 234 patients completed the questionnaire. Most of the patients (90%) have a web-enabled computer, 78.2% have a smartphone, and 71.8% regularly search the internet for health-related information. Sixty-eight percent would like to receive discharge summaries online, and 54% would like to chat online with their physicians. Even though ICT use in daily life was age-related, no significant difference could be shown for health reasons or the type of transplanted organ. Modern ICT use is predominantly accepted for health reasons by SOT recipients. Regardless of the transplanted organ, a deeper integration of eHealth has potential for improving cross-sectoral care. To successfully implement eHealth technologies in cross-sectoral care future research should include online physician-patient communication, data security, data safety, and the aspects of quality and safety of care.

Electronic Health (eHealth), which summarizes the use of modern information and communication technology (ICT) in healthcare¹, has become a promising tool to improve and facilitate patients' attendance and motivation in health care². The general use of modern ICT has markedly increased in recent years³, with internet penetration in the United States (US) reaching 89.4% (and 87.7% in Europe)⁴. A particular challenge in Germany, where the study was carried out, is the limited adoption of eHealth because of data security and data privacy concerns, although recent changes in legislation will facilitate its uptake With the increased use of ICT in daily life, novel possibilities to access patients interactively arise by implementing eHealth and mobile Health (mHealth) applications in patients' care, follow-up, and adherence. Of note, the current COVID-19 pandemic rises the need for urgent implementation of eHealth for sensitive patient populations.

Previous studies in various medical fields have shown that the use and attitude towards online health-related information search depend on geographic, sociodemographic, educational, socioeconomic aspects, and health status^{5–9}.

Published literature on eHealth and modern ICT use in solid organ transplantation remains scarce but has been growing in recent years¹⁰. A study in Belgium showed that only 28% of patients that had undergone solid

¹eHealth Research-Group, Department of Strategic Medical Development and Quality Management, University of Tuebingen, Hoppe-Seyler-Str. 6, 72076 Tuebingen, Germany. ²Institute for Healthcare and Public Management, University of Hohenheim, Hohenheim, Stuttgart, Germany. ³Department of Diabetology, Endocrinology, Nephrology, Section of Nephrology and Hypertension, University of Tuebingen, Tuebingen, Germany. ⁴Department of General-, Visceral- and Transplant Surgery, University of Tuebingen, Tuebingen, Germany. ⁵Faculty of Business Management and Economics, Julius-Maximilians-University, Wuerzburg, Germany. Memail: f.holderried@gmx.net organ transplantation owned a smartphone, whereas 72% were able to use the internet in daily life¹¹. Some projects have aimed to introduce telemedicine in follow-up care¹²⁻¹⁴, and others have addressed education for living kidney donation¹⁵. Schmid and colleagues developed a telemedical-supported case management tool for the first year after kidney transplantation, which led to markedly increased adherence compared to standard follow-up¹⁴. These authors were able to show that, by this approach, the healthcare costs could be substantially reduced¹⁶. Other studies concentrated on single aspects, such as website information¹⁷ or mobile phone use^{18,19}.

In solid organ transplantation, especially in pediatrics and in kidney transplantation, adherence is more and more recognized as a key factor of long term allograft survival^{20,21}. Adherence is defined as "the extent to which a person's behavior—taking medication, following a diet, and/or executing lifestyle changes, corresponds with agreed recommendations from a health care provider"²². The importance of adherence after kidney transplantation has been emphasized in recent years, as chronic antibody-mediated rejection, a consequence of under immunosuppression, has emerged as a major cause of allograft loss^{23,24}. Nevertheless, only about 70% of patients after kidney transplantation are adherent^{25,26}; therefore, further methods to increase adherence are urgently needed, and innovative eHealth applications might be interesting candidates for the task.

As a basis for the development of specific eHealth tools in solid organ transplantation, both physicians and software/app developers require a thorough knowledge of the influencing factors in this patient population. Nevertheless, there is little understanding about the present ICT use and the patients' perspectives towards a deeper integration of eHealth in cross-sectoral care of solid organ transplant patients. The objective of the present study was to close this information gap. We assessed the current use of modern ICT in private life and for health reasons in kidney, pancreas, and liver transplant recipients. We further evaluated the potential and influencing factors of patients' attitudes and willingness for the use of eHealth to improve cross-sectoral patient care. Our data provide a solid basis for further development and scientific investigation of specific and adapted comprehensive and cross-sectoral telecare models with suitable eHealth applications for this patient population.

Methods

Our quantitative study was conducted by the delivery of a structured questionnaire addressed to patients after kidney, liver, pancreas, or combined solid organ transplantation. The contact data used were obtained from the database of the Tuebingen University Hospital Collaborative Transplant Center, Germany. Patients or the public were not involved in the design, or conduct, or reporting, or dissemination plans of our research.

Ethics. This survey-based study was approved by the Institutional Ethics Committee of the Medical Faculty and University Hospital of Tuebingen (740/2016BO2) and conducted in accordance with the declaration of Helsinki.

Patients. Patients from the post-transplant follow-up care after kidney, liver, pancreas, or combined organ transplantation were invited to participate in the study. Time since transplantation ranged from one to 33 years. All patients were contacted by phone. After obtaining the patients' informed consent, the questionnaire was sent to patients by mail. Following recommendations in the literature²⁷, the study sample was generated using a systematic sampling technique. Each patient was ≥ 18 years old. Within 6 months, a total of 284 transplant patients had been asked to participate in the survey-based study. For statistical analysis, the patients were divided into two age groups of <55 and ≥ 55 years, according to the approximate median age of patients at time of kidney transplantation in the Eurotransplant area²⁸.

Questionnaire. Our questionnaire was developed by an interprofessional team of physicians specialized in organ transplant surgery and transplant nephrology, eHealth specialists, quality managers, and public health researchers, based on the current literature and their own experience with pilot studies in other medical fields^{7,9,29-31}. The structured questionnaire included the following aspects: sociodemographic data (e.g., education level, and insurance status); the present use of modern ICT in private life and for health reasons (e.g., social network membership, smartwatch possession, online information search); online health-related information search; and attitude and willingness to use eHealth applications for cross-sectoral care (e.g., willingness to use online health messaging or video visits).

Structurally, the questionnaire consisted of closed-ended questions (e.g., smartwatch possession, online health-related information search before and after medical consultation) and evaluation scales for specific measures (e.g., online communication of general and personal health-related information). The surveyed aspects, including the number of statements and scale scores for each response, are summarized in detail in Tables 1 and 2 and Figs. 1, 2, 3, 4.

To evaluate the perceived knowledge and skills for using digital information technology for health reasons among the study population, the 8-item based eHealth literacy scale (eHEALS) was included in the questionnaire^{32,33}.

Statistical analysis. We first performed a descriptive analysis to get an overview of the answers to the study-specific items. Bivariate analysis was used to investigate the relationships between the sociodemographic aspects of the study population, the present use of modern ICT, the transplanted organ, as well as the attitude towards eHealth for further use in cross-sectoral care. To analyze statistically significant trends, the surveyed statements about the eHealth potentials were transformed from a four-point Likert scale to binary response variables. "Fully" and "fairly" were rated as positive and "not at all" and "rather not" were rated as negative. The same procedure was used with the 5-point Likert responses to the eHealth literacy scale: To create the data set

n (%)< 55 n (%)	
Female112 (48.1)60 (53.6)52 (46.4)Male121 (51.9)64 (52.9)57 (47.1)Community size (inhabitants)< 200038 (16.6)22 (57.9)16 (42.1)2000-30,000137 (59.8)73 (53.3)64 (46.7)> 30,00054 (23.6)26 (48.1)28 (51.9)Education level200031 (47.0)41 (50.6)40 (49.4)Middle66 (28.8)35 (53.0)31 (47.0)High82 (35.8)46 (56.1)36 (43.9)Employed91 (72.2)35 (27.8)Frequency of medical consultation in the last91 (72.2)35 (27.8)Frequency of medical consultation in the last52 (54.2)44 (45.8)> 10 times96 (41.2)52 (54.2)21 (31.8)Insurance status137 (58.8)72 (52.6)65 (47.4)Missed appointments in the past108 (46.2)21 (31.8)Insurance status194 (82.9)106 (54.6)88 (52.4)Yes66 (28.2)45 (68.2)21 (31.8)Insurance194 (82.9)106 (54.6)88 (52.4)Yes66 (28.2)106 (54.6)88 (52.4)Yes66 (28.2)45 (68.2)21 (31.8)Insurance194 (82.9)106 (54.6)88 (52.4)Yes66 (28.2)106 (54.6)88 (52.4)Yes <t< th=""><th></th></t<>	
Male 121 (51.9) 64 (52.9) 57 (47.1) Community size (inhabitants) < 2000 38 (16.6) 22 (57.9) 16 (42.1) 2000-30,000 137 (59.8) 73 (53.3) 64 (46.7) > 30,000 54 (23.6) 26 (48.1) 28 (51.9) Education level < 23.63 35 (53.0) 31 (47.0) High 82 (35.8) 46 (56.1) 36 (43.9) Employed $< 108 (46.2)$ 34 (31.5) 74 (68.5) Yes 126 (53.8) 91 (72.2) 35 (27.8) Frequency of medical consultation in the last year $< 100 \text{ times}$ $37 (58.8)$ 72 (52.6) 65 (47.4) Missed appointments in the past $30 (47.6)$ 88 (52.4) $30 (47.6)$ 88 (52.4) Yes 66 (28.2) 45 (68.2) 21 (31.8) $31 (47.6)$ Insurance status $31 (47.0)$ $38 (16.6)$ $38 (45.4)$ Yes 66 (28.2) 42 (56.2) 21 (31.8) Insurance status $31 (48.2,9)$ $106 (54.6)$ $88 (52.4)$ Yes 66	
Community size (inhabitants) < 2000 38 (16.6) 22 (57.9) 16 (42.1) $2000 - 30,000$ 137 (59.8) 73 (53.3) 64 (46.7) $> 30,000$ 54 (23.6) 26 (48.1) 28 (51.9) Education level 26 (28.8) 35 (53.0) 31 (47.0) Middle 66 (28.8) 35 (53.0) 31 (47.0) High 82 (35.8) 46 (56.1) 36 (43.9) Employed 108 (46.2) 34 (31.5) 74 (68.5) Yes 126 (53.8) 91 (72.2) 35 (27.8) Frequency of medical consultation in the last yet 35 (27.8) Frequency of medical consultation in the last yet 35 (27.8) Yes 126 (53.8) 91 (72.2) 35 (27.8) Frequency of medical consultation in the last yet yet 36 (47.6) Solo times 96 (41.2) 52 (54.2) 44 (45.8) >10 times 96 (41.2) 52 (54.2) 21 (31.8) Insurance status 136 (71.8) 80 (47.6) 88 (52.4) Yes <td>4)</td>	4)
< 2000) n.s. (0.917)
2000-30,000 137 (59.8) 73 (53.3) 64 (46.7 >30,000 54 (23.6) 26 (48.1) 28 (51.9) Education level Low 81 (35.4) 41 (50.6) 40 (49.4) Middle 66 (28.8) 35 (53.0) 31 (47.0) High 82 (35.8) 46 (56.1) 36 (43.9) Employed No 108 (46.2) 34 (31.5) 74 (68.5) Yes 126 (53.8) 91 (72.2) 35 (27.8) Frequency of medical consultation in the last year ≤ 10 times 96 (41.2) 52 (54.2) 44 (45.8) > 10 times 96 (41.2) 52 (52.6) 65 (47.4) Missed appointments in the past No 168 (71.8) 80 (47.6) 88 (52.4) Yes 66 (28.2) 45 (68.2) 21 (31.8) Insurance status 134 (32.9) 106 (54.6) 88 (45.4) Private health insurance 194 (82.9) 106 (54.6) 88 (45.4) Private health insurance 194 (82.9) 106 (54.6) 88 (45.4) Private health insurance 194 (82.9) 106 (54.6) 84 (54.5) S d	
> 30,000 54 (23.6) 26 (48.1) 28 (51.9) Education level $1000000000000000000000000000000000000$)
Education level Low $\$1 (35.4)$ $\$1 (50.6)$ $40 (49.4)$ Middle $66 (28.8)$ $35 (53.0)$ $31 (47.0)$ High $\$2 (35.8)$ $46 (56.1)$ $36 (43.9)$ Employed $\$2 (35.8)$ $46 (56.1)$ $36 (43.9)$ Semployed $\$2 (35.8)$ $46 (56.1)$ $36 (43.9)$ Frequency of medical consultation in the last year $$126 (53.8)$ $91 (72.2)$ $35 (27.8)$ Frequency of medical consultation in the last year $$10 times$ $96 (41.2)$ $$52 (54.2)$ $44 (45.8)$ > 10 times $96 (41.2)$ $$52 (54.2)$ $44 (45.8)$ $>10 times$ $137 (58.8)$ $72 (52.6)$ $65 (47.4)$ Missed appointments in the past $\$30 (47.6)$ $\$8 (52.4)$ $$72 (52.6)$ $65 (47.4)$ Missed appointments in the past $\$30 (47.6)$ $\$8 (52.4)$ $$72 (52.6)$ $$6 (28.2)$ $$21 (31.8)$ Insurance status $\$31 (48.62.9)$ $106 (54.6)$ $\$8 (45.4)$ $$97 (41.8)$ $$63 (64.9)$ $$34 (35.1)$ Statutory health insurance $194 (82.9)$ $106 (54.6)$ $\$8 (45.4)$ $$97 (41.8)$	')
Low $81 (35.4)$ $41 (50.6)$ $40 (49.4)$ Middle $66 (28.8)$ $35 (53.0)$ $31 (47.0)$ High $82 (35.8)$ $46 (56.1)$ $36 (43.9)$ Employed V V No $108 (46.2)$ $34 (31.5)$ $74 (68.5)$ Yes $126 (53.8)$ $91 (72.2)$ $35 (27.8)$ Frequency of medical consultation in the last year $101 (19.2)$ $35 (27.8)$ $\leq 10 times$ $96 (41.2)$ $52 (54.2)$ $44 (45.8)$ > 10 times $96 (41.2)$ $52 (54.2)$ $44 (45.8)$ > 10 times $137 (58.8)$ $72 (52.6)$ $65 (47.4)$ Mised appointments in the past V V $80 (47.6)$ $88 (52.4)$ Yes $66 (28.2)$ $45 (68.2)$ $21 (31.8)$ Insurance status $194 (82.9)$ $106 (54.6)$ $88 (45.4)$ Private health insurance $194 (82.9)$ $106 (54.6)$ $88 (45.4)$ Private health insurance $194 (82.9)$ $106 (54.6)$ $88 (45.4)$ Private health insurance $194 (82.9)$ $106 (54.6)$ $88 (45.4)$ Private health insurance $194 (82.9)$ $106 (54.6)$ $88 (45.4)$ S different medications/day $97 (41.8)$ $63 (64.9)$ $34 (35.1)$ > 5 different medications/day $135 (58.2)$ $61 (45.2)$ $74 (54.8)$ Tansplanted organ (multiple arwers possibus) $S1 (48.4)$	9) n.s. (0.645)
Niddle $66 (28.8)$ $35 (53.0)$ $31 (47.0)$ High $82 (35.8)$ $46 (56.1)$ $36 (43.9)$ Employed $108 (46.2)$ $34 (31.5)$ $74 (68.5)$ Yes $126 (53.8)$ $91 (72.2)$ $35 (27.8)$ Frequency of medical consultation in the last year $\leq 10 times$ $96 (41.2)$ $52 (54.2)$ $44 (45.8)$ > 10 times $96 (41.2)$ $52 (54.2)$ $44 (45.8)$ $> 10 times$ $137 (58.8)$ $72 (52.6)$ $65 (47.4)$ Missed appointments in the past No $168 (71.8)$ $80 (47.6)$ $88 (52.4)$ Yes $66 (28.2)$ $45 (68.2)$ $21 (31.8)$ Insurance status $Statutory$ health insurance $194 (82.9)$ $106 (54.6)$ $88 (45.4)$ Private health insurance $194 (82.9)$ $106 (54.6)$ $88 (45.4)$ Private health insurance $194 (82.9)$ $106 (54.6)$ $88 (45.4)$ Private health insurance $194 (82.9)$ $106 (54.6)$ $88 (45.4)$ S different medications/day $97 (41.8)$ $63 (64.9)$	
Iteration Iteration <thiteration< th=""> <thiteration< th=""> <th< td=""><td>4)</td></th<></thiteration<></thiteration<>	4)
Employed 108 (46.2) 34 (31.5) 74 (68.5) No 108 (46.2) 34 (31.5) 74 (68.5) Yes 126 (53.8) 91 (72.2) 35 (27.8) Frequency of medical consultation in the last year ≤ 10 times 96 (41.2) 52 (54.2) 44 (45.8) > 10 times 96 (41.2) 52 (54.2) 44 (45.8) >10 times 137 (58.8) 72 (52.6) 65 (47.4) Missed appointments in the past 137 (58.8) 72 (52.6) 65 (47.4) Missed appointments in the past No 168 (71.8) 80 (47.6) 88 (52.4) Yes 66 (28.2) 45 (68.2) 21 (31.8) Insurance status Statutory health insurance 194 (82.9) 106 (54.6) 88 (45.4) Private health insurance 194 (82.9) 106 (54.6) 88 (45.4) Private health insurance 194 (82.9) 106 (54.6) 88 (45.4) Private health insurance 194 (82.9) 106 (54.6) 84 (45.4) S different medications/day 97 (41.8) 63 (64.9) 34 (35.1) > 5 different medic))
No 108 (46.2) 34 (31.5) 74 (68.5) Yes 126 (53.8) 91 (72.2) 35 (27.8) Frequency of medical consultation in the last year \leq \leq \leq \leq \$<10 times	9) n.s. (0.781)
Item Item <t< td=""><td></td></t<>	
Frequency of medical consultation in the last year $\leq 10 \text{ times}$ 96 (41.2) 52 (54.2) 44 (45.8) > 10 times 137 (58.8) 72 (52.6) 65 (47.4) Missed appointments in the past No 168 (71.8) 80 (47.6) 88 (52.4) Yes 66 (28.2) 45 (68.2) 21 (31.8) Insurance status Statutory health insurance 194 (82.9) 106 (54.6) 88 (45.4) Private health insurance 40 (17.1) 19 (47.5) 21 (52.5) Medication intake ≤ 5 different medications/day 97 (41.8) 63 (64.9) 34 (35.1) >5 different medications/day 135 (58.2) 61 (45.2) 74 (54.8) Transplanted organ (multiple answers possible) Liver 64 (27.4) 33 (51.6) 31 (48.4)	5)
$\leq 10 \text{ times}$ 96 (41.2) 52 (54.2) 44 (45.8) > 10 times 137 (58.8) 72 (52.6) 65 (47.4) Missed appointments in the past 10 times 66 (28.2) 45 (68.2) 21 (31.8) No 168 (71.8) 80 (47.6) 88 (52.4) Yes 66 (28.2) 45 (68.2) 21 (31.8) Insurance status 194 (82.9) 106 (54.6) 88 (45.4) Private health insurance 194 (82.9) 106 (54.6) 88 (45.4) Private health insurance 40 (17.1) 19 (47.5) 21 (52.5) Medication intake ≤ 5 different medications/day 97 (41.8) 63 (64.9) 34 (35.1) > 5 different medications/day 135 (58.2) 61 (45.2) 74 (54.8) Transplanted organ (multiple answers possible) Liver 64 (27.4) 33 (51.6) 31 (48.4)	3) <0.001
Image: No Image:	
Missed appointments in the past No 168 (71.8) 80 (47.6) 88 (52.4) Yes 66 (28.2) 45 (68.2) 21 (31.8) Insurance status Statutory health insurance 194 (82.9) 106 (54.6) 88 (45.4) Private health insurance 40 (17.1) 19 (47.5) 21 (52.5) Medication intake \leq \leq 5 different medications/day 97 (41.8) 63 (64.9) 34 (35.1) > 5 different medications/day 135 (58.2) 61 (45.2) 74 (54.8) Transplanted organ (multiple answers possible) Liver 64 (27.4) 33 (51.6) 31 (48.4)	3)
No 168 (71.8) 80 (47.6) 88 (52.4) Yes 66 (28.2) 45 (68.2) 21 (31.8) Insurance status Insurance 194 (82.9) 106 (54.6) 88 (45.4) Private health insurance 40 (17.1) 19 (47.5) 21 (52.5) Medication intake \leq 5 different medications/day 97 (41.8) 63 (64.9) 34 (35.1) > 5 different medications/day 135 (58.2) 61 (45.2) 74 (54.8) Transplanted organ (multiple answers possible) Liver 64 (27.4) 33 (51.6) 31 (48.4)	4) n.s. (0.808)
Yes 66 (28.2) 45 (68.2) 21 (31.8) Insurance status 194 (82.9) 106 (54.6) 88 (45.4) Private health insurance 40 (17.1) 19 (47.5) 21 (52.5) Medication intake \leq 5 different medications/day 97 (41.8) 63 (64.9) 34 (35.1) > 5 different medications/day 135 (58.2) 61 (45.2) 74 (54.8) Transplanted organ (multiple answers possible) Liver 64 (27.4) 33 (51.6) 31 (48.4)	.
Insurance status 194 (82.9) 106 (54.6) 88 (45.4) Statutory health insurance 40 (17.1) 19 (47.5) 21 (52.5) Medication intake 40 (17.1) 19 (47.5) 21 (52.5) Statutory health insurance 40 (17.1) 19 (47.5) 21 (52.5) Medication intake 5 5 5 5 So 5 different medications/day 97 (41.8) 63 (64.9) 34 (35.1) > 5 different medications/day 135 (58.2) 61 (45.2) 74 (54.8) Transplanted organ (multiple answers possible) 11 (48.4) 11 (48.4)	4)
Statutory health insurance 194 (82.9) 106 (54.6) 88 (45.4) Private health insurance 40 (17.1) 19 (47.5) 21 (52.5) Medication intake 5 7 7 5 5 7 7 5 5 7 7 5 5 7 7 7 5 8 7 7 1 5 5 7 7 5 5 7 7 5 5 5 1 7 1	B) 0.005
Private health insurance 40 (17.1) 19 (47.5) 21 (52.5) Medication intake \leq 5 different medications/day 97 (41.8) 63 (64.9) 34 (35.1) > 5 different medications/day 135 (58.2) 61 (45.2) 74 (54.8) Transplanted organ (multiple answers possible) Liver 64 (27.4) 33 (51.6) 31 (48.4)	
Medication intake 97 (41.8) 63 (64.9) 34 (35.1) ≥ 5 different medications/day 135 (58.2) 61 (45.2) 74 (54.8) Transplanted organ (multiple answers possible) Liver 64 (27.4) 33 (51.6) 31 (48.4)	4)
≤ 5 different medications/day 97 (41.8) 63 (64.9) 34 (35.1) > 5 different medications/day 135 (58.2) 61 (45.2) 74 (54.8) Transplanted organ (multiple answers possible) Eliver 64 (27.4) 33 (51.6) 31 (48.4)	5) n.s. (0.410)
> 5 different medications/day 135 (58.2) 61 (45.2) 74 (54.8) Transplanted organ (multiple answers possible) Eliver 64 (27.4) 33 (51.6) 31 (48.4)	
Transplanted organ (multiple answers possible) Liver 64 (27.4) 33 (51.6) 31 (48.4))
Liver 64 (27.4) 33 (51.6) 31 (48.4	B) 0.003
	!
Vidnov 174 (74 4) 02 (52 4) 91 (46 6	e)
$\begin{bmatrix} 1/4 \ (/4.4) \\ 95 \ (35.4) \\ 01 \ (40.0) \end{bmatrix}$	j)
Pancreas 32 (13.7) 17 (53.1) 15 (46.9))
Daily measurement of blood pressure	
No 112 (48.7) 63 (56.3) 49 (43.8	5)
Yes 118 (51.3) 58 (49.2) 60 (50.8	3) n.s. (0.281)
Daily measurement of personal weight	
No 110 (47.8) 63 (57.3) 47 (42.7	')
Yes 120 (52.2) 58 (48.3) 62 (51.7	7) n.s. (0.175)

Table 1. Age-related characteristics of the study sample (answers given by the 234 responders). Bold valuesare statistically significant for p<0.05 values.

. . .

for these bivariate statistical calculations, the statements were transformed to the following response variables: positive (fully, fairly), negative (rather not, not at all), and neutral.

To assess the differences in the relative frequencies between the age groups, cross-tabulation and Pearson's chi-square tests were used. The study-specific results were presented as numbers, percentages, and two-tailed *p*-values.

To examine the relationship between gender, age, education level, community size, percentage of patients who missed appointments in the past (as an indicator for medical adherence), modern ICT use and the attitude towards ICT use for health reasons, we used multivariate logistic regression. The results are expressed as odds ratios (ORs) with 95% confidence intervals (CIs).

Non-responders to specific survey questions were excluded from the analyses of those questions. For all analyses performed in our study, p-values ≤ 0.05 were considered as statistically significant. The IBM Statistical Package for the Social Sciences (SPSS) Version 25 (IBM Corp., Armonk, NY, USA) was used for all statistical analyses.

	Present ICT use in daily life	Attitude towards ICT use for health reasons	
	OR [95% CI]	OR [95% CI]	
Gender			
Female	1	1	
Male	1.46 [0.76-2.78]	0.92 [0.49–1.73]	
Age			
< 55	1	1	
≥55	0.50 [0.26-0.96]	0.69 [0.37-1.29]	
Education level			
Low	1	1	
Middle	1.73 [0.79-3.78]	1.66 [0.80-3.44]	
High	2.64 [1.21-5.75]	4.70 [2.11-10.45]	
Missed appointment			
No	1	1	
Yes	1.99 [0.88-4.52]	1.82 [0.85-3.88]	
Community size			
Low	1	1	
Middle	1.31 [0.57-3.04]	1.39 [0.60-3.19]	
High	1.48 [0.52-4.12]	1.32 [0.48-3.61]	

Table 2. Association between gender, age, education level, missed appointments, community size, modernICT use in daily life and the attitude towards ICT use for health reasons. Bold values are statistically significantfor p < 0.05 values.

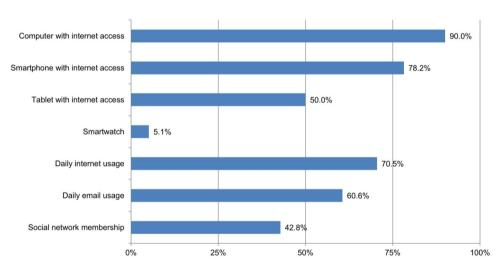


Figure 1. Penetration and present use of modern ICT in solid organ transplant recipients in % (answers given by the 234 responders).

Results

A total of 284 transplant patients were asked to participate in the survey-based study. 248 patients replied to the survey and 234 of them returned a completed questionnaire. This represents an overall response rate of 82.4% (234/284) and a completion rate of 94.4% (234/248). Both rates are extremely high for this kind of survey-based study. Consequently, the high rates allow for a robust statistical analysis of the study sample²⁷.

Patient characteristics. Of 234 patients with completed questionnaire, 48.1% were female, and 51.9% male; 53.4% of patients were <55 years old, and 46.6% were \geq 55 years old. Younger patients were significantly more employed and had to take significantly fewer medications per day (p=0.003). Furthermore, the number of medical appointments was significantly positively related to an older age, the percentage of patients who missed appointments in the past was negatively related to an older age. In all other aspects, age did not differ significantly. The age-related sociodemographic factors and further patient characteristics are given in Table 1.

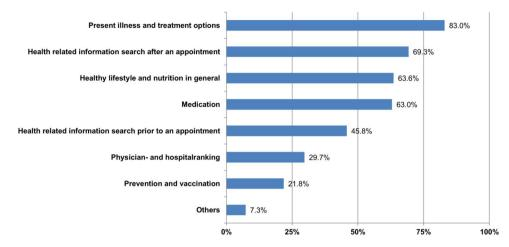


Figure 2. Online health related information search in solid organ transplant recipients in % (answers given by the 234 responders).

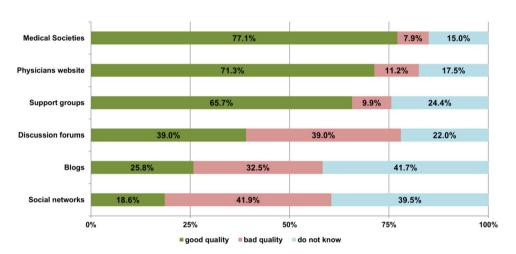


Figure 3. The patients' assessment of the quality of online sources for health related information in % (answers given by the 234 responders).

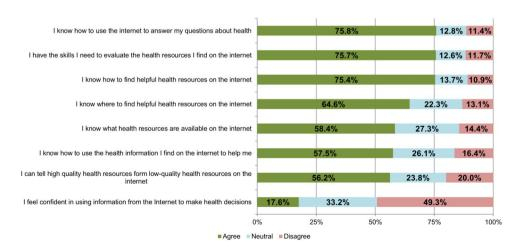


Figure 4. Results of the eHealth Literacy Scale (eHEALS) in % (answers given by the 234 responders).

Penetration and use of modern ICT in daily life. Overall, the penetration and use of modern ICT in solid organ transplant recipients were high. Only the use of smartwatches (with a penetration of 5.1%) was still in its infancy (Fig. 1).

The penetration of smartphones (78.2%) and tablets (50%) was significantly higher in patients < 55 years old (p < 0.001 and p = 0.008, respectively).

Daily internet and email use, as well as social network membership, also showed a significant age relation (all $p \le 0.045$), dominated by the younger study participants. Furthermore, occupation, higher education, and the percentage of patients who missed appointments in the past were significantly positively associated with the use of modern ICT in daily life (all $p \le 0.024$).

Online health-related information search. Overall, online health-related information search was important for solid organ transplant recipients. Information search about present illness and treatment options showed the highest priority with 83.0%, followed by health-related information search after medical appointments (69.3%) and information search about healthy lifestyle and nutrition in general (63.6%). Further health-related topics of interest for the study population are shown in detail in Fig. 2. Here, the data showed no significant relation to age, gender, or occupation. Also, education was only positively associated with information search about healthy lifestyles and nutrition (p = 0.013).

Regarding the kind of online information sources, the surveyed solid organ transplant patients most often used the information of medical societies (62.3%), followed by physicians' websites (50.0%), discussion forums (38.9%), and support groups (34.0%). Blogs (14.2%) and social networks (12.3%) were ranked lowest.

Analyzing the mentioned online information sources for health-related information, no difference in use could be shown for gender, age, or education level. Only the use of medical societies was significantly positively associated with higher education (p = 0.008).

The patients' assessments of the quality of the mentioned online health-related information sources are shown in Fig. 3. Here, gender showed no significant impact on the rating. Also, age, education level, and occupation showed no significant influence, except that younger and employed patients rated the quality of online information by support groups higher (all $p \le 0.015$). In addition, low-educated patients rated the quality of social media information higher than high-educated patients (p = 0.045).

eHealth literacy scale (eHEALS). Regarding the participants' comfort and skills in using digital information and communication technology for health reasons, more than three quarters responded that they knew how to use and how to evaluate the online information resources for health reasons. Nevertheless, even if they were confident to tell high-quality from low-quality information and knew how to use this information, only a few patients (17.6%) felt confident in using information from the internet to make health decisions. The detailed results of the 8-item eHEALS are given in Fig. 4.

Attitude and willingness to use eHealth applications for cross-sectoral care. Overall, the study participants reported a positive attitude towards the further use of eHealth technologies for cross-sectoral transplant patient care. Two-thirds (66.8%) would like to schedule their appointments online, and 68.9% would like to get automated appointment reminders online. Most would find it helpful to receive general online information prior to a medical appointment (65.9%), would like to receive their medication plan online (68.9%), would like to get test results (66.5%), and would like to get discharge summaries by email (67.6%). In order to better plan and prepare an inpatient treatment prior to admission, 56.9% of the patients would use a hospital app.

Among the patients, 31.8% reported that they would like to have online video visits with their physicians, and 53.8% would chat online with them, both with no significance regarding age, education level, or occupation. Video visits were significantly more desired by male patients (p=0.010). Most (67.8%) of the questioned transplant recipients would use a personal electronic health record (PEHR) that they can manage themselves. Here, no significance regarding the above-mentioned patient characteristics could be shown. 38.7% are convinced that further online communication in cross-sectoral care could have a positive impact on physician-patient contact, and 45.7% assumed a positive impact of eHealth use for the overall treatment quality. This potential was especially acknowledged by younger and occupied patients, as well as by patients with higher education and private health insurance (all $p \le 0.038$).

Data security aspects have also been rated very important by the patients. Almost half (47.0%) of the participants reported concerns about data security by further use of modern ICT in cross-sectoral care, which again did not show a significant influence of the above-mentioned patient characteristics.

Multiple logistic regression analysis showed neither a significant difference in present ICT use in daily life, nor in the attitude towards ICT use for health reasons, regarding gender and community size. Present ICT use in general was significantly higher in younger patients and patients with a higher level of education. The results of the multiple logistic regression analysis are shown in detail in Table 2.

Discussion

Digitalization awareness and modern ICT use are growing rapidly in various fields, especially in the healthcare sector. Online communication with friends, relatives, and for business purposes has become an integral part of everyday life, and current statistics show that internet use continues to increase significantly in daily life, regardless of age⁴. Also, in healthcare, the potential of modern ICT use for the improvement of cross-sectoral care seems to be enormous, and eHealth is, therefore, getting increasing attention as a focus of public, political, and healthcare agendas^{34–36}. Despite its unquestionable potential, especially in this patient population, little is known about the perspectives regarding the penetration and use of modern ICT in everyday life and for health reasons.

In particular, there is a need to better understand these patients' attitudes and influencing factors of the different aspects of eHealth use for online communication in cross-sectoral care and online health related information search. Therefore, we conducted our study with a special focus on the different aspects and factors that influence the penetration and use of digital ICT for everyday life and for health reasons in solid organ transplant patients.

The gender ratio of the study population (female:male = 1:1.08) was close to the general population in Germany (female:male = 1:0.97), where the study was done, and also similar to the population of the US (female:male = 1:0.97)³⁷.

Regarding age, the questioned patient group was slightly older $(53.4\% < 55 \text{ years and } 46.6\% \ge 55 \text{ years})$ than the general population in Germany $(62.68\% < 55 \text{ years and } 37.32\% \ge 55 \text{ years})$ and the United States $(71.03\% < 55 \text{ years and } 28.97\% \ge 55 \text{ years})^{37}$. The older age reflects the high presence of kidney transplant recipients (74.4%) in the study population: A growing number of patients aged > 50 years are on the kidney transplant waiting list in the US³⁸, and almost 53\% of patients who received kidney transplantation in Europe in 2016 were > 55 years old³⁹.

Despite our older survey population, the penetration of ICT use in daily life within the study population was high. Most (78%) reported having a smartphone, a much higher number than was reported in a recent Belgian study (only 27.9%)¹¹. Ninety percent of the patients were in possession of a computer with internet access, but interestingly, only 70.5% used the internet on a daily basis. Even if this number is below the general internet use in Germany (96.2%)⁵, it is comparable to studies in other medical fields²⁹. Our finding that 42.8% of the questioned patients reported a social network membership shows the potential for expanding the use of online support groups for transplant patients and their families, although this must take the high demands on data privacy and data security into account. Even if the smartwatch use at present is very low within this patient population, this aspect should be tracked continuously. We believe that the penetration of these devices will increase rapidly in everyday life, so that smartwatches can be integrated into mobile health use in the near future.

Regarding the sociodemographic factors, gender did not significantly affect internet use in daily life. However, age and occupation of the transplant recipients had a significant impact on the use of modern ICT in everyday life, which is consistent with previous studies in other medical fields^{5,6,9,31}. It is noteworthy that the overall high penetration rate of mobile digital device in our study was significantly associated with younger age. This is important information for further investigation and development of eHealth applications, especially for supporting the self-management and the mobile communication of personal medical information with solid organ transplant recipients. In contrast to previous studies, we could find no overall significance for health-related internet use regarding age, education, or occupation^{5,6,9,31}.

Online health-related information search is regarded as an instrument to empower patients. Our study population showed a high penetration of online health information seeking (OHIS) with no association to age, gender, or occupation, which is in contrast to a previous study within the German population⁸. The main reason for OHIS in solid organ transplant patients is especially related to the present illness of a chronic condition, which goes along with OHIS outside the field of solid organ transplantation⁴⁰. In comparison to the results of earlier studies done with a lower OHIS rate⁵, our results support the hypothesis that OHIS is becoming increasingly important and will play a central role for patient education and empowerment in the near future.

Regarding the attitude towards eHealth, about two-thirds of the solid organ transplant recipients would use online appointment scheduling and exchange general and personal medical information online. Also, more than half of the patients rated online health messaging services as useful for cross-sectoral communication of medical information. About one-third of the transplant recipients are willing to use real-time video communication with their healthcare providers. The willingness to use a personal electronic health record (PEHR) was rated much higher, interestingly, with no significance regarding gender, age, education, or occupation. Nevertheless, although half of the patients responded that eHealth use would improve treatment quality, they also had concerns about data security aspects regarding the online communication of health-related information. This highlights the great potential of eHealth to improve cross-sectoral care but also the need for high-level standards of data security and privacy, not only from the point of view of health authorities, but, importantly, also from the patients' perspective. In the cohort of solid organ transplant recipients, the greatest benefit of integration of eHealth in cross-sectoral care is the aspect of adherence, especially of adherence to medication. Non-adherence to medication is a major cause of allograft loss in kidney transplantation²⁵ and is also an important issue in liver transplantation⁴¹. Increasing adherence is, therefore, one of the major goals of transplantation medicine to improve long-term allograft survival⁴². Recognizing that measures to improve adherence are more effective when they are multidimensional⁴²⁻⁴⁵, modern ICT, and in particular mobile device use in the context of crosssectoral care and self-management after solid organ transplantation, have the potential to markedly increase patients' adherence.

It is important not to overstrain patients with modern ICT tools. Older patients, in particular, might have difficulties handling these modern technologies, so for eHealth applications, ease of use will be a key success factor. Furthermore, education had a significant impact on the use and attitude towards eHealth in our study and needs to be taken into account. Even though not investigated in our study, the authors assume that it would be appropriate to test new forms of patient education, such as easily accessible short videos. Based on our study, the aspects of data security, data privacy, and data availability are very important aspects for further eHealth strategies, even if data availability was not particularly addressed in the present study. From the authors' point of view, these aspects, in addition to the ease of use and technical interoperability of the eHealth systems, create essential prerequisites for improving patient engagement, quality, and safety, as well as the efficiency of cross-sectoral patient care. Furthermore, this enables the integration of machine learning and artificial intelligence for further improvement of precision medicine in the field of solid organ transplantation.

Our study does have limitations: It is a single center study of a western European country and therefore not generalizable for all other countries. Furthermore, we do not present active eHealth interventions; however, our

study provides unique data for further development of eHealth strategies for cross-sectoral care of this chronic patient population.

Conclusion

In our study, we could demonstrate a high penetration, acceptance, and positive attitude towards eHealth in solid organ transplant recipients, forming a basis for the further development of comprehensive cross-sectoral (tele)care platforms with specific eHealth applications for this patient population. It is imperative that healthcare providers are not only open to digital development but actively contribute to the establishment of this disruptive innovation. Especially in times we are facing now with the COVID-19 pandemic, we need rapid implementation of telemedicine for immunocompromised patients such as solid organ transplant recipients.

Data availability

All data are available from the following public repository: www.kaggle.com/dataset/bb0a38b0f0a3c1a93801 9e4b983c6c5a307319eebf6bcd666212f02f74666165

Received: 2 July 2020; Accepted: 6 April 2021 Published online: 27 April 2021

References

- 1. World Health Organization. Health Topics, http://www.who.int/ehealth/en/; last accessed on June 29th, 2020.
- Camerini, L. & Schulz, P. J. Effects of functional interactivity on patients' knowledge, empowerment, and health outcomes: An experimental model-driven evaluation of a web-based intervention. J. Med. Internet Res. 14, e105 (2012).
- 3. Khelassi, A. RAMHeR: Reuse and mining Health2.0 resources. Electron. Physician 7, 969-970 (2015).
- 4. https://www.internetworldstats.com/stats.htm; last accessed on June 29th, 2020.
- 5. Andreassen, H. K. et al. European citizens' use of E-health services: A study of seven countries. BMC Public Health 7, 53 (2007).
- 6. Powell, J., Inglis, N., Ronnie, J. & Large, S. The characteristics and motivations of online health information seekers: Cross-sectional survey and qualitative interview study. J. Med. Internet Res. 13, e20 (2011).
- 7. Scaioli, G. *et al.* Pregnancy and internet: sociodemographic and geographic differences in e-health practice. Results from an Italian multicenter study. *Public Health* **129**, 1258–1266 (2015).
- Nölke, L., Mensing, M., Krämer, A. & Hornberg, C. Sociodemographic and health-(care-)related characteristics of online health information seekers: A cross-sectional German study. BMC Public Health 15, 31 (2015).
- Jansen, F., van Uden-Kraan, C. F., van Zwieten, V., Witte, B. I. & Verdonck-de Leeuw, I. M. Cancer survivors' perceived need for supportive care and their attitude towards self-management and eHealth. Support. Care Cancer Off. 23, 1679–1688 (2015).
- Fleming, J. N., Taber, D. J., McElligott, J., McGillicuddy, J. W. & Treiber, F. Mobile health in solid organ transplant: The time is now. Am. J. Transplant. Off. J. Am. Soc. Transplant. Am. Soc. Transpl. Surg. 17, 2263–2276 (2017).
- 11. Vanhoof, J. M. M. *et al.* Technology experience of solid organ transplant patients and their overall willingness to use interactive health technology. *J. Nurs. Scholarsh.* **50**, 151–162 (2018).
- Pape, L. et al. The KTx360°-study: A multicenter, multisectoral, multimodal, telemedicine-based follow-up care model to improve care and reduce health-care costs after kidney transplantation in children and adults. BMC Health Serv. Res. 17, 587 (2017).
- Rosenberger, E. M. et al. Long-term follow-up of a randomized controlled trial evaluating a mobile health intervention for selfmanagement in lung transplant recipients. Am. J. Transplant. 17, 1286–1293 (2017).
- Schmid, A. et al. Telemedically supported case management of living-donor renal transplant recipients to optimize routine evidence-based aftercare: A single-center randomized controlled trial. Am. J. Transplant. 17, 1594–1605 (2017).
- Cabacungan, A. N. et al. Development of a telehealth intervention to improve access to live donor kidney transplantation. Transplant. Proc. 51, 665–675 (2019).
- Kaier, K. *et al.* Results of a randomized controlled trial analyzing telemedically supported case management in the first year after living donor kidney transplantation—a budget impact analysis from the healthcare perspective. *Health Econ. Rev.* 7, 1 (2017).
- Gordon, E. J. et al. A website intervention to increase knowledge about living kidney donation and transplantation among hispanic/ latino dialysis patients. Prog. Transplant. Aliso Viejo Calif 26, 82–91 (2016).
- McGillicuddy, J. W. et al. Patient attitudes toward mobile phone-based health monitoring: Questionnaire study among kidney transplant recipients. J. Med. Internet Res. 15, e6 (2013).
- O'Brien, T., Russell, C. L., Tan, A., Washington, M. & Hathaway, D. An exploratory correlational study in the use of mobile technology among adult kidney transplant recipients. *Prog. Transplant. Aliso Viejo Calif* 28, 368–375 (2018).
- Sellarés, J. et al. Understanding the causes of kidney transplant failure: the dominant role of antibody-mediated rejection and nonadherence. Am. J. Transplant. Off. J. Am. Soc. Transplant. Am. Soc. Transpl. Surg. 12, 388–399 (2012).
- Prendergast, M. B. & Gaston, R. S. Optimizing medication adherence: An ongoing opportunity to improve outcomes after kidney transplantation. *Clin. J. Am. Soc. Nephrol. CJASN* 5, 1305–1311 (2010).
- World Health Organization. Defining adherence. http://www.who.int/chp/knowledge/publications/adherence_Section1.pdf; last accessed on June 29th, 2020.
- Briganti, E. M., Russ, G. R., McNeil, J. J., Atkins, R. C. & Chadban, S. J. Risk of renal allograft loss from recurrent glomerulonephritis. N. Engl. J. Med. 347, 103–109 (2002).
- 24. Puttarajappa, C., Shapiro, R. & Tan, H. P. Antibody-mediated rejection in kidney transplantation: A review. J. Transplant. 2012, 193724 (2012).
- Dew, M. A. et al. Rates and risk factors for nonadherence to the medical regimen after adult solid organ transplantation. Transplantation 83, 858–873 (2007).
- Fine, R. N. et al. Nonadherence consensus conference summary report. Am. J. Transplant. Off. J. Am. Soc. Transplant. Am. Soc. Transpl. Surg. 9, 35–41 (2009).
- Kelley, K., Clark, B., Brown, V. & Sitzia, J. Good practice in the conduct and reporting of survey research. Int. J. Qual. Health Care J. Int. Soc. Qual. Health Care 15, 261–266 (2003).
- 28. http://statistics.eurotransplant.org/last accessed on June 29th, 2020.
- 29. Mooney, J. A survey on electronic communication in pediatric clinics. *Telemed. J. E-Health Off. J. Am. Telemed. Assoc.* 18, 454–458 (2012).
- 30. Free, C. *et al.* The effectiveness of mobile-health technologies to improve health care service delivery processes: A systematic review and meta-analysis. *PLoS Med.* **10**, e1001363 (2013).
- Holderried, M. et al. The potential of eHealth in otorhinolaryngology-head and neck surgery: Patients' perspectives. Eur. Arch. Oto-Rhino-Laryngol. 274, 2933–2943 (2017).
- 32. Norman, C. D. & Skinner, H. A. eHEALS: The eHealth literacy scale. J. Med. Internet Res. 8, e27 (2006).

- Soellner, R., Huber, S. & Reder, M. The concept of ehealth literacy and its measurement: German translation of the eHEALS. J. Media Psychol. 26, 29–38 (2014).
- De Raeve, P. *et al.* Enhancing the provision of health and social care in Europe through eHealth. *Int. Nurs. Rev.* 64, 33–41 (2017).
 Dorsey, E. R. & Topol, E. J. State of telehealth. *N. Engl. J. Med.* 375, 154–161 (2016).
- Jonsey, E. K. & Topos, E. J. State of reference in the region of the rest of
- www.cia.gov/library/publications/the-world-factbook/geos/us.html; last accessed on June 29th, 2020.
- Hart, A. et al. OPTN/SRTR 2016 annual data report: Kidney. Am. J. Transplant. Off. J. Am. Soc. Transplant. Am. Soc. Transpl. Surg. 18(Suppl 1), 18–113 (2018).
- 39. Eurotransplant Annual Report 2016.
- Fox S, Duggan M. Health Online 2013. Pew Internet & American Life Project 2013, https://www.pewinternet.org/wp-content/ uploads/sites/9/media/Files/Reports/PIP_HealthOnline.pdf, last accessed Macrh 20th, 2020.
- 41. Lieber, S. R. & Volk, M. L. Non-adherence and graft failure in adult liver transplant recipients. Dig. Dis. Sci. 58, 824-834 (2013).
- 42. Neuberger, J. M. *et al.* Practical recommendations for long-term management of modifiable risks in kidney and liver transplant recipients: A guidance report and clinical checklist by the consensus on managing modifiable risk in transplantation (COMMIT) group. *Transplantation* **101**, S1–S56 (2017).
- Anderson, A. Online health information and public knowledge, attitudes, and behaviours regarding antibiotics in the UK: Multiple regression analysis of Wellcome Monitor and Eurobarometer Data. *PLoS ONE* 13, e0204878 (2018).
- McGillicuddy, J. W. et al. Mobile health medication adherence and blood pressure control in renal transplant recipients: A proofof-concept randomized controlled trial. JMIR Res. Protoc. 2, e32 (2013).
- Dobbels, F. et al. Efficacy of a medication adherence enhancing intervention in transplantation: The MAESTRO-Tx trial. J. Heart Lung Transplant Off. Publ. Int. Soc. Heart Transplant. 36, 499–508 (2017).

Author contributions

M.H.: Participated in research design, in the performance of the research, performed data analysis, wrote and edited the manuscript, approved the final version. A.H.: Participated in research design, performed data analysis, wrote the manuscript, approved the final version. F.H.: Participated in research design, performed data analysis, wrote the manuscript, approved the final version. N.H.: Participated in research design, edited the manuscript, approved the final version. N.H.: Participated in research design, edited the manuscript, approved the final version. O.U.: edited the manuscript, approved the final version. C.E.: Participated in research design, edited the manuscript, approved the final version. M.G.: Participated in research design, in the performance of the research, performed data analysis, wrote and edited the manuscript, approved the final version.

Funding

Open Access funding enabled and organized by Projekt DEAL. We acknowledge support by Open Access Publishing Fund of University of Tuebingen.

Competing interests

The authors declare no competing interests.

Additional information

Correspondence and requests for materials should be addressed to F.H.

Reprints and permissions information is available at www.nature.com/reprints.

Publisher's note Springer Nature remains neutral with regard to jurisdictional claims in published maps and institutional affiliations.

Open Access This article is licensed under a Creative Commons Attribution 4.0 International License, which permits use, sharing, adaptation, distribution and reproduction in any medium or format, as long as you give appropriate credit to the original author(s) and the source, provide a link to the Creative Commons licence, and indicate if changes were made. The images or other third party material in this article are included in the article's Creative Commons licence, unless indicated otherwise in a credit line to the material. If material is not included in the article's Creative Commons licence and your intended use is not permitted by statutory regulation or exceeds the permitted use, you will need to obtain permission directly from the copyright holder. To view a copy of this licence, visit http://creativecommons.org/licenses/by/4.0/.

© The Author(s) 2021