SCIENTIFIC REPORTS

natureresearch

Check for updates

OPEN On the Thermal Performance of a **Fractal Microchannel Subjected** to Water and Kerosene Carbon Nanotube Nanofluid

Zongjie Lyu^{1,2}, Farzad Pourfattah³, Ali Akbar Abbasian Arani³, Amin Asadi¹ & Loke Kok Foong^{4,5}

Using single layer microchannels accompanied by nanofluids is one of the most practical solutions in thermal management of high power density devices. The main challenge in cooling systems of electronic devices is to provide a uniform temperature distribution. In the present study, fluid flow and heat transfer in a fractal microchannel heatsink have been simulated employing the computational fluid dynamics (CFD) method. The fractal microchannel is used to achieve uniform temperature distribution. Thermal performance of single-walled carbon nanotubes (SWCNT) and multi-walled carbon nanotubes (MWCNT) dispersed in the two base fluids of water and kerosene in a fractal microchannel at Reynolds (Re) numbers of 1500 to 3000 are investigated. It should be noted that the nanofluids have been simulated by the two-phase mixture model. The results indicated that the use of fractals silicon microchannel leads to having a uniform temperature distribution. Based on the results, at maximum Re number when the working fluid is water, Nu number and pumping power are 20.9 and 0.033W whereas, in kerosene flow at the same condition, Nu number and pumping power are 6 and 0.054W, respectively. According to the obtained results, using the SWCNT nanoparticle compared with the MWCNT nanoparticle leads to a significant enhancement in the Nusselt (Nu) number. This difference is more pronounced by increasing the Re number and nanoparticle volume fraction. In addition, the results indicated that at the same Re number and nanoparticle volume fraction, the performance evaluation criterion of the water-based nanofluid is 4 times higher than that of the kerosene-based nanofluid. So the use of the water as the working fluid with the SWCNT nanoparticle for cooling in the fractal silicon microchannel is recommended.

Nowadays, the increase in heat transfer rate in various applications and devices, especially high-power density electronic devices, has become an important issue¹⁻⁴. With the introduction of nanofluid by Choi and Eastman⁵ in 1995, its applications in various industries have been widely recognized. Moreover, many researchers have studied the behavior of these new heat transfer materials and fluids⁶⁻¹². Due to the importance of the topic, many researchers have reviewed the published literature on different aspects of nanofluids, such as preparation methods^{13,14}, thermophysical properties^{15,16}, heat transfer applications^{17,18}, and different simulation techniques^{19,20}. Moreover, with the advent of microchannels, new doors in thermal management in various industries, especially in the electronics industry, has been opened²¹⁻²⁵. Many researchers combine new methods of enhancing heat transfer, especially the use of nanofluids, to increase the heat transfer rate^{26,27}. Changes in geometric conditions, including the channels arrangement, cross-sectional changes, and composition of microchannels, resulted in a significant improvement in heat transfer performance. Among the new microchannel structures, one can refer to fractal microchannels^{23,28}. In this type of microchannel, the fractal pattern of the circulatory and respiratory system of mammals has been adapted. Due to the practical applications of this structure, many researchers

¹Institute of Research and Development, Duy Tan University, Da Nang, 550000, Vietnam. ²Faculty of Civil Engineering, Duy Tan University, Da Nang, 550000, Vietnam. ³Department of Mechanical Engineering, University of Kashan, Kashan, Iran. ⁴Department for Management of Science and Technology Development, Ton Duc Thang University, Ho Chi Minh City, Vietnam. ⁵Faculty of Civil Engineering, Ton Duc Thang University, Ho Chi Minh City, Vietnam. [™]e-mail: lokekokfoong@tdtu.edu.vn

have studied the properties of flow and heat transfer in this structure. Many researchers employed computational fluid dynamics (CFD) as a powerful tool to simulate the fluid flow and heat transfer of different fluids²⁹⁻³¹, including nanofluids. Ghodoossi³² investigated laminar and turbulent flow in the fractal microchannel network. Hydrodynamic and thermal analysis shows that a tree-like fractal network in microchannel heat sinks enhances the hydrodynamic performance. This investigation showed different results in laminar and turbulent flow regimes base on hydrodynamic performance relative to the classical parallel microchannel heat sinks. Liu et al.³³ studied a microchannel heat sink T-Y type numerically and experimentally. They found that the heat transfer coefficient and the pressure drop in the numerical investigation is consistent with experimental data. Their result has shown that the optimal bifurcation angle is 60°, and as a cooling fluid has a more favorable thermal performance than water. Xu et al.³⁴ studied the effect of pulsation on the flow and heat transfer in the fractal silicon microchannel network using numerical simulation and experimental data. They presented local Nusselt Number (Nu) distribution, temperature distribution, and pressure loss in different Reynolds numbers (Re). Their result indicated that the heat transfer in the pulsation frequency range of 0-40 Hz and Re number from 1,800 to 2,800 is enhanced compared with the steady flow where the enhancement factors diminish with increasing the Re number. Zhang et al.³⁵ numerically studied the fluid flow and heat transfer in the fractal-like microchannel networks. They also investigated the effects of the secondary flow and the flow circulation at the bifurcations of the microchannel. Their results revealed that the flow rate and aspect ratio of the channels significantly enhanced the vortices evolution in the fractal-like microchannel, which results in enhancing the fluid mixing and heat transfer efficiency. Zhang et al.³⁶ numerically and experimentally investigated the effects of S-type and straight fractal-like microchannel on the fluid flow and heat transfer characteristic. They compared the results of experiments with those of simulations employing the conventional equivalent and subsectional integral methods and found that the developed subsectional integral method has better performance to predict the friction factor and Nusselt number compared to other methods. The effects of different flow field configuration in a mini-channel heat sink on the temperature uniformity have been numerically studied by Mu et al.³⁷. They analyzed the effect of various parameters on temperature uniformity. They reported that the temperature non-uniformity decreased to less than 1 K under the heat flux of 2 MWm⁻² on a 3×3 cm heating surface.

In another study, the fluid flow and heat transfer performance of steam in a fractal tree-like microchannel has been numerically and experimentally studied by Shui *et al.*³⁸. Their results revealed that the studied microchannel showed lower friction factor under the turbulent flow regime. Moreover, better heat transfer efficiency has also been achieved by applying a high Re number and heat flux. Chen *et al.*³⁹ performed an experimental and numerical study to investigate the flow field and heat transfer in the Y and T bifurcation microchannel. They indicate that the Y-bifurcation microchannel provided significantly better heat transfer performance than that of existing T-bifurcation microchannels.

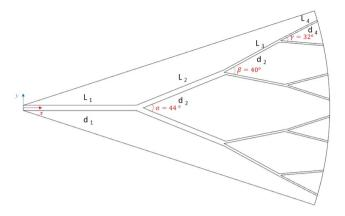
Using nanoparticles in the base fluid in order to increase mixing in the flow path and the porous medium has attracted many researchers' attention. Pourfattah *et al.*⁴⁰ inspected inclined rectangular rib attack angle effect on the turbulent heat transfer of a water-Al₂O₃ nanofluid in a tube. They presented pressure loss and heat transfer in different inclined rectangular rib attack angle for three volume fraction of Al_2O_3 nanoparticle in the water. Their investigation showed that the fluid-thermal performance coefficient, heat transfer increment to the pressure drop ratio in the rib with the attack angle equal to 60° is maximum.

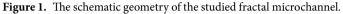
Carbon nanotubes (CNTs) have special thermophysical properties with very high thermal conductivity ^{25,27,41-46}. As it is shown in previous investigations^{47–53}, carbon nanotube in any type (SWCNT, MWCNT) has a great influence on the thermophysical properties of nanofluids, fluid flow, and, heat transfer. Combining the effect of using fractal and nanofluid containing carbon nanotube in microchannel results in an interesting finding in heat transfer performance and temperature distribution. Based on the referred idea, in the present numerical study, the fluid flow and heat transfer of a nanofluid in a 3D fractal microchannel were examined. The 3D fractal microchannel is investigated numerically and experimentally by Xu *et al.*⁵⁴ for the pure water. In this research, temperature distribution and heat transfer, nanofluid made from water and kerosene fluids with carbon nanotubes were investigated. Investigating the flow and temperature fields of the nanofluids (water and kerosene-based) in the fractal silicon microchannel and analysis of the temperature distribution, pressure drop, Nu number, PEC, temperature, and pressure distribution at each investigated Re numbers, distinguish the current study from other similar studies.

Problem statement and numerical model

Fractal microchannel model. Using fractal microchannels, due to their large number of applications in many natural patterns such as the fractal system of the blood circulation and respiration of mammals, would be an operational structure for the cooling of electronic devices. In the present study, the water and kerosene were considered as the base fluid. Three-dimensional flow and heat transfer of water and kerosene with SWCNT and MWCNT nanofluid in different solid volume fractions ranging from 0-8 *vol.* % and different Re numbers ranging from 1500–3000 in a fractal silicon microchannel have been numerically simulated. The main objective of this research is to study the fluid flow and temperature distribution of nanofluids in the fractal microchannel and to analyze the parameters such as Nu number, performance efficiency coefficient (PEC), temperature distribution, and pressure drop. Figure 1 presents a schematic geometry of fractal microchannel. Each of the dimensions d₁, d₂, d₃, d₄, and L₁, L₂, L₃, L₄ are the diameters and lengths of the different branches through the inlet to outlet sections of the fractal microchannel. The path of each microchannel branch is separated by different angles; $\alpha = 44^{\circ}$, $\beta = 40^{\circ}$, and $\gamma = 32^{\circ}$. All the dimensions are provided in Table 1.

Boundary Conditions. In the present study, fluid flow and heat transfer in a fractal microchannel have been numerically simulated employing the finite volume method, which is a widely used method by researchers^{55,56}.





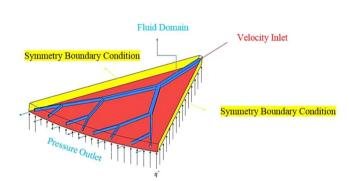


Figure 2. Boundary conditions.

Length (mm)	Hydrauli	Hydraulic diameter (mm)				
L ₁	8.01	d1	0.286			
L ₂	5.66	d ₂	0.277			
L ₃	4.00	d ₃	0.180			
L ₄	2.83	d4	0.413			

Table 1. Geometrical dimensions of the studied fractal microchannel.

The applied boundary conditions in the computation domain have been presented in Fig. 2. Since it is a symmetrical structure, to reduce the time and cost of the computational field, the symmetry boundary condition is used in the external boundary regions (yellow areas in Fig. 2). Applying inlet velocity boundary condition, the fluid enters the microchannel at the temperature of 293 *K* and uniform velocity (red arrow in Fig. 2). The material of fractal microchannel is silicon, and it is under the constant heat flux boundary condition at $q'' = 40 W/cm^2$ (the lower red area in Fig. 2). The outlet of each branch of the fractal microchannel is influenced by the atmospheric pressure with the outlet pressure boundary condition. Moreover, the fluid domain in the silicon substrate is shown in blue. The silicon substrate thickness is 0.75 *mm*. Moreover, the embedded microchannels are located precisely in the middle of the thickness. The no-slip boundary condition is valid on the walls of the microchannel^{57,58}.

Thermophysical properties of nanofluids. In this research, water (Pr = 6.2) and Kerosene (Pr = 21) are considered as the base fluids, and SWCNT and MWCNT nanoparticles have been used as the base fluid. The thermophysical properties of these materials are presented in Table 2. In this study, the effects of two solid volume fractions of SWCNT and MWCNT in water and Kerosene on the flow and heat transfer characteristics have been investigated. Thermal characteristics of the studied nanofluids are presented in Tables 2 and 3⁵⁹. In the current investigation, 3D flow is assumed to be incompressible, Newtonian, and two-phases. The fluid has a uniform velocity at the entrance of the microchannel.

Governing equations and numerical solution method. In the numerical simulation, the flow regime is considered turbulent. Nanofluid properties are assumed to be constant and temperature independent. A solid-liquid suspension is modeled using the two-phase mixture model. Furthermore, the nanofluid is assumed

	Base Fluid		Nanoparticles		
Properties	Water	Kerosene	SWCNT	MWCNT	
ρ (kg/m ³)	997.0	783.0	2,600	1,600	
c _p (J/kg. K)	4.179	2,090	425.0	796.0	
k (W/m. K)	0.613	0.145	6,600	3,000	

Table 2. Thermophysical properties of different base fluids and CNTs.

	SWCNT (0.04)		SWCNT (0.08)		MWCNT (0.04)		MWCNT (0.08)	
Properties	Water	Kerosene	Water	Kerosene	Water	Kerosene	Water	Kerosene
ρ (kg/m ³)	1,061	855.0	1,125	928.0	1,021	815.0	1,045	848.0
c _p (J/kg. K)	3811	1889	3485	1717	3968	1989	3766	1895
k (W/m. K)	1.051	0.2740	1.528	0.4100	1.011	0.2650	1.444	0.3900

Table 3. Thermophysical properties of nanofluids with the solid volume fraction of SWCNT and MWCNT.

as a Newtonian fluid. Diffusion effects are also ignored, and the effects of gravity acceleration are negligible. Based on these assumptions, the continuity, momentum, and energy equations can be written as⁶⁰:

n

Continuity equation:

$$\nabla \cdot \left(\rho_m \overrightarrow{v_m} \right) = 0 \tag{1}$$

where $\overrightarrow{v_m}$ is defined as follows:

$$\vec{v_m} = \sum_{k=1}^n \frac{\alpha_k \rho_m \vec{v_k}}{\rho_m}$$
(2)

where ρ_m is the density of the suspension:

$$\rho_m = \sum_{k=1}^{\infty} \alpha_k \rho_k \tag{3}$$

Momentum equation:

$$\nabla \cdot \left(\rho_{m} \overrightarrow{v_{m}} \overrightarrow{v_{m}}\right) = -\nabla P + \nabla \cdot \left[\mu_{m} (\nabla \overrightarrow{v_{m}} + \nabla \overrightarrow{v_{m}})\right] + \rho_{m} \overrightarrow{g} + \nabla \cdot \left(\sum_{k=1}^{n} \alpha_{k} \rho_{k} \overrightarrow{v_{dr}} \overrightarrow{v_{dr,k}}\right)$$
(4)

where n and μ_m represent the number of phases and viscosity of the mixture, respectively. Energy equation:

$$\frac{\partial}{\partial \mathbf{x}} \sum_{k=1}^{n} (\alpha_k \rho_k E_k) + \nabla \cdot \sum \left(\alpha_k \overrightarrow{v_k} \left(\rho_k E_K + p \right) \right) = \nabla \cdot \left(k_{eff} \nabla T \right) + S_E$$
(5)

where k_{eff} is the effective thermal conductivity.

The turbulence equations of standard $K-\epsilon$ are applied for the simulations. The standard model of κ - ϵ is as follows⁶¹:

$$\frac{\partial}{\partial X_i}(\rho \ k \ u_i) = \frac{\partial}{\partial X_j} \left(\left(\mu + \frac{\mu_t}{\sigma_k} \right) \frac{\partial k}{\partial X_j} \right) + G_k - \rho \ \varepsilon$$
(6)

$$\frac{\partial}{\partial X_{i}}(\rho \in u_{i}) = \frac{\partial}{\partial X_{j}} \left[\left(\mu + \frac{\mu_{t}}{\sigma_{\varepsilon}} \right) \frac{\partial \varepsilon}{\partial X_{j}} \right] + C_{1 \varepsilon} \frac{\varepsilon}{k} G_{k} - C_{2 \varepsilon} \frac{\varepsilon^{2}}{k} \rho$$

$$G_{k} = \left(-\rho \overline{u_{i}^{\prime} u_{j}^{\prime}} \right) \frac{\partial u_{j}}{\partial X_{i}}$$
(7)

The G_k is the perturbation energy production, σ_k is effective Prantdl for turbulence energy, and σ_k is turbulence energy loss. $C_{l\varepsilon}$ and $C_{2\varepsilon}$ are constants and μ_t is perturbation viscosity which is defined as:

$$\mu_t = C_\mu \, \frac{k^2}{\varepsilon} \, \rho \tag{8}$$

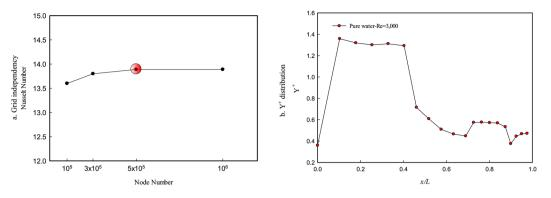


Figure 3. Grid independence and Y+ distribution.

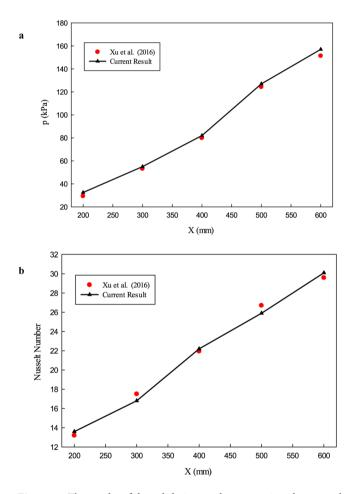


Figure 4. The results of the validation study; comparison between the current study and Xu *et al.*⁵⁴ for (**a**) pressure drop and (**b**) average Nu number.

where C_{μ} is a constant value which is equal to 0.09 for $C_{1\epsilon} = 1.44$, $C_{2\epsilon} = 1.92$, $\sigma_k = 1$ and $\sigma_{\epsilon} = 1.3^{62}$.

In the current numerical simulation, SIMLPLE method is used for the velocity and pressure coupling, the second-order upwind schemes are imposed on all the transport equations, and the convergence criteria are considered 10^{-6} .

The following equations have been used to calculate the local Nu number along the microchannel walls:

$$Nu_{ave} = \frac{q''D_h}{k_f(T_w - T_m)}$$
⁽⁹⁾

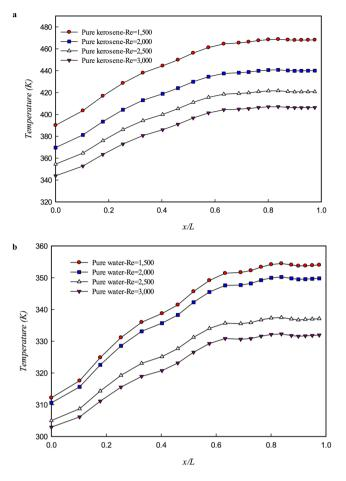
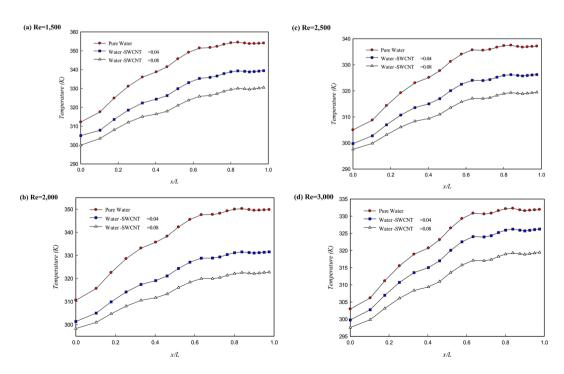
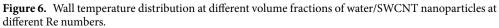
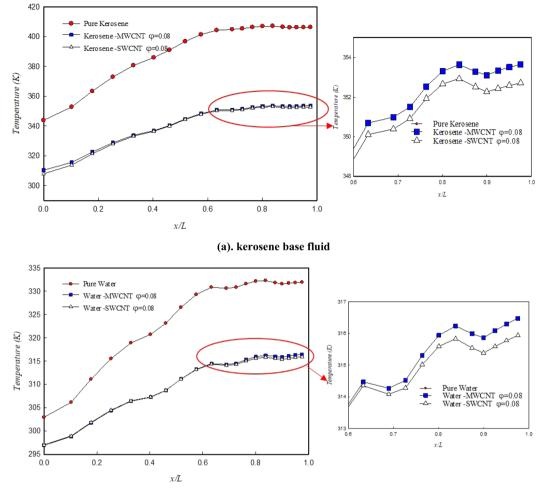


Figure 5. Wall temperature distribution at different Re numbers for (a) kerosene (b) water.





SCIENTIFIC REPORTS | (2020) 10:7243 | https://doi.org/10.1038/s41598-020-64142-w



(b) water-based fluid

Figure 7. Variations of the wall temperature distribution for SWCNT and MWCNT nanoparticles in water and kerosene at Re number of 3,000.

where the values of T_w and T_m refer to the average temperature of the wall and bulk temperature of the fluid⁶³,

respectively, and q'' is the heat flux applied to the surfaces of microchannels. The following equation is used for calculating the fanning friction factor⁶⁴:

$$f = 2\Delta P \frac{D_h}{L} \frac{1}{\rho u_{in}^2} \tag{10}$$

where $\Delta P_{,L}$ and u_{in} refer to pressure drop, the channel length, and inlet velocity of the fluid in the microchannels, respectively. The pumping power is calculated from the following equation⁶⁴:

$$Pp = A \ u_{in} \ \Delta P \tag{11}$$

where A is the inlet cross-sectional area of the microchannel. To evaluate the heat transfer performance of the microchannel, the performance evaluation criterion (PEC) is defined as follows⁶⁵:

$$PEC = \frac{\left(Nu_{ave}/Nu_{ave,\varphi=0}\right)}{\left(f/f_{\varphi=0}\right)^{(1/3)}}$$
(12)

where Nu_{ave} , $Nu_{ave,\varphi=0}$ represent the Nu number of the nanofluid and base fluid (water) at the same Re number, respectively. Moreover, f, $f_{\varphi=0}$ represent the nanofluid and base fluid average friction coefficient number at the same Re number, respectively.

Mesh independence. In order to guarantee the minimum effect of grid number on the numerical results, different grid sizes have been applied in the computational domain. Fluid flow and heat transfer have been

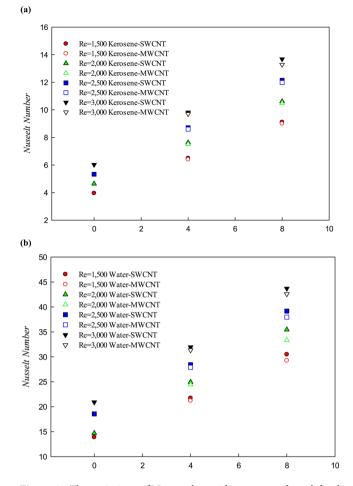


Figure 8. The variations of Nu number with respect to the solid volume fraction of SWCNT and MWCNT nanoparticles in water and kerosene at different Re numbers.

simulated at the Re = 200, and the result is presented in Fig. 3a. As can be seen, when the total number of grid increase from 500,125 to 1,053,563, the change of Nu number is less than 2%. Thus the rest of the simulations have been done with a 500,125 grid number. In the conducted simulation, standard wall function is used, and Y+ distribution is presented in Fig. 3b. As can be seen, the maximum value of Y^+ is 1.4, that is consistent with the used turbulence model.

Validation of numerical results. In order to ensure the accuracy of the numerical results, the numerical results have been compared with the experimental results presented by Xu *et al.*⁵⁴. They investigated the fluid flow and heat transfer in the fractal silicon microchannel. In Fig. 4, the comparison of the Nu number and pressure loss has been presented. As can be seen, the current result has excellent compatibility with experimental data that show the accuracy of the numerical method employed in the presented study.

Results and discussion

Figure 5 shows the effects of Re number on the wall temperature distribution along path L_1 , L_2 , L_3 , and L_4 for pure water (a) and pure kerosene (b). As can be seen, the wall temperature increased along the path. In other words, the temperature difference between the wall and fluid decreased along the path, which leads to reducing the heat transfer rate. The comparison of the wall temperature distribution for pure water and kerosene shows that the maximum wall temperature when working fluid is water is less than that of the kerosene. Therefore, the thermophysical properties of pure water are more suitable for use in a fractal microchannel. Kerosene in the same geometry and Re numbers has less heat transfer capability compared to pure water. As can be seen in Fig. 5, the wall temperature of the inlet is lower than the temperature of the outlet; this means that maximum temperature accrues at the last branch (L4: x/L > 0.8). The reason for this phenomenon is the high flow rate and high local Re number in the main branch and the decrease of mass flow rate along the path by dividing the flow between the branches that reduce the heat transfer and increasing the wall temperature.

Moreover, the effects of the Re number on the temperature distribution can also be analyzed based on Fig. 5. Increasing fluid velocity leads to increasing the heat transfer coefficient. Moreover, increasing the cooling fluid's development length leads to postponing the thermal development. Due to this behavior, the temperature of the walls has been significantly reduced by increasing the velocity of the fluid; for water at Re = 1,500, the maximum temperature is 354 K, whereas at Re = 3,000 maximum temperature is 332 K.

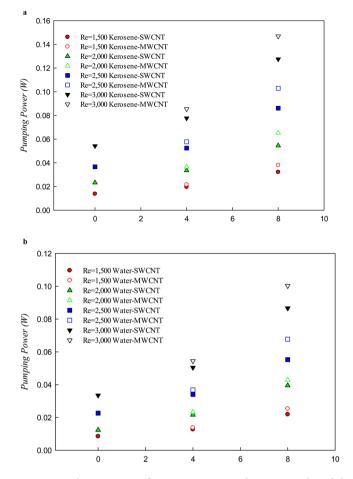


Figure 9. The variations of pumping power with respect to the solid volume fraction of SWCNT and MWCNT nanoparticles in water and kerosene at different Re numbers.

The effects of adding the SWCNT nanoparticles to water in solid volume fractions 0, 0.04, and 0.08 and at the Re numbers ranging from 1,500–3,000 on the wall temperature distribution have been presented in Fig. 6. Adding the solid nanoparticles enhances the thermophysical properties such as thermal conductivity of the cooling fluid that leads to increase the heat transfer, as can be seen in Fig. 6. It is noteworthy to note that increasing fluid velocity and volume fraction of solid nanoparticles leads to decreasing the temperature gradient along the path. As a result, the wall temperature distribution will be uniform, and its maximum temperature reduced.

The effect of solid volume fraction of SWCNT and MWCNT nanoparticles on the wall temperature distribution on the kerosene (a) and water (b) as working fluid at the Re number of 3,000 have been presented in Fig. 7. The qualitative process of temperature changes along the fractal microchannel is similar for water and kerosene. But what makes the quantitative changes in reducing the temperature of the walls of channels is the type of fluid and nanoparticles' thermophysical properties. As can be seen in Fig. 7, in the same conditions, such as the same solid volume fraction and Re number, the wall temperature reduction by using the water-based nanofluid is more significant than that of the kerosene-based nanofluid. Furthermore, the SWCNT nanoparticle has a better performance than the MWCNT nanoparticle.

The average Nu number with respect to solid volume fraction at different Re numbers for kerosene and water-based nanofluid have been presented in Fig. 8. It should be noted that the geometrical structure of the microchannel and the path for all the cases presented in Fig. 8 are identical. The difference between the behaviors (Nu number) corresponds to the base fluid and the solid volume fractions. Comparing between the Nu number of the two base fluid (water and kerosene) shows that using water as a base fluid has greatly affected the rate of heat transfer so that in the same nanoparticle volume fraction and Re numbers, the average Nu number of water-based nanofluid (Fig. 8b) has increased approximately 4 times in comparison with the kerosene-based nanofluid (Fig. 8a). The use of the SWCNT nanoparticle in comparison to the MWCNT nanoparticle for both the base fluids has greatly differentiated the Nu number increase, which is more noticeable by growing the Re number and the solid volume fraction. On the other hand, the use of nanoparticles in both the base fluids at the higher Re numbers resulted in more enhancement in the Nu number. It appears that the use of nanoparticles in high Re numbers can considerably improve the heat transfer performance compared to lower Re numbers.

Figure 9 presents the variations of the pumping power with respect to the solid volume fraction of the SWCNT and MWCNT nanoparticles in the base fluids (water and kerosene) at different Re numbers. In addition to geometrical parameters, the pumping power also depends on thermophysical properties such as density,

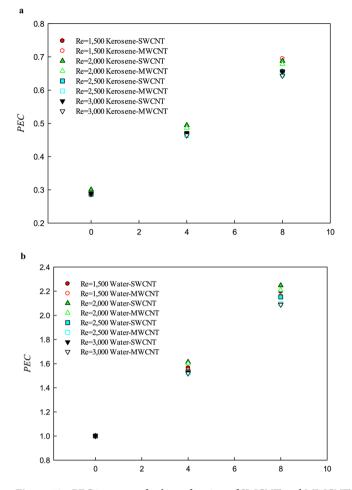


Figure 10. PEC in terms of volume fraction of SWCNT and MWCNT nanoparticles in the water and kerosene at different Re numbers.

dynamic viscosity, and the inlet velocity. As can be seen, when the working fluid is kerosene, the pumping power is more than when the working fluid is water. By adding the nanoparticles to the base fluid, the density and the viscosity of the cooling fluid increased, which significantly increased the pumping power for both nanofluids with increasing volume fraction. In fact, by adding the nanoparticles to the base fluid, which leads to increasing the density and viscosity of the cooling fluid, the movement of the nanofluid in the fractal microchannel needs more pumping power. Increasing the pumping power will be more significant by increasing the nanoparticle volume fraction at higher Re numbers. Although the density and viscosity of the kerosene-based nanofluid are lower than water-based nanofluid at the same nanoparticle volume fraction, at the same Re numbers, the pumping power of kerosene-based nanofluid compared with the water-based nanofluid was significantly increased. The reason for this behavior is due to an increase in the ratio of viscosity to the density of the base fluid, which in the calculation of the Re number at the same hydraulic diameter value leads to an increase in the inlet velocity of the nanofluid. As shown in Fig. 9, the MWCNT nanofluid leads to having higher pumping power than the SWCNT nanoparticle in the two studied base fluids.

Figure 10 shows the PEC with respect to the solid volume fraction of SWCNT and MWCNT nanoparticles in the two studied base fluids (water and kerosene) at the Re numbers of 1,500, 2,000, 2,500, and 3,000. The PEC is the ratio of increasing the Nu number to the increase in friction coefficient for each solid volume fraction compared to the base fluid. The variations in the PEC are affected by the heat transfer process, and the friction coefficient that can lead to different behaviors in the studied Re numbers. Factors like the addition of nanoparticle volume fractions, fluid velocity, and fluid type affect the heat transfer and flow field. Depending on the method used to increase the heat transfer, and based on the increment of friction coefficient, the behavior of the PEC can be different. As shown in Fig. 10, the addition of nanoparticle increases the PEC, which is due to an increase in the Nu number. As can be seen in Fig. 10, at the same Re number and the same solid volume fraction, the PEC for the water-based nanofluid is approximately 3 times greater than that of the kerosene-based nanofluid.

Moreover, the highest value of the PEC is found in the solid volume fractions of 4% and 8% at the Re number 2,000. Figure 10 shows that with increasing the Re number, the effects of increasing the friction coefficient is more than that of the Nu number, so that in the Re number of 3,000, at both the solid volume fractions (4 and 8%), the lowest value of the PEC is obtained. The analysis of the PEC for the kerosene-based nanofluid shows that the use of this nanofluid for cooling applications in the fractal silicon microchannel is not appropriate under the studied

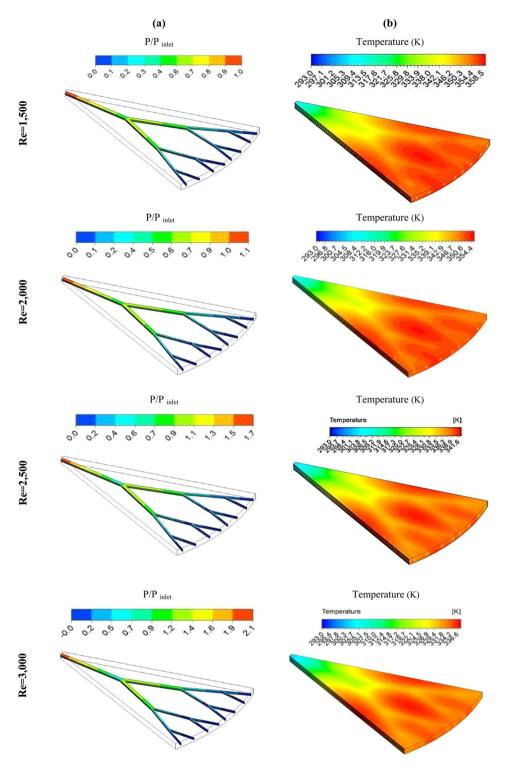
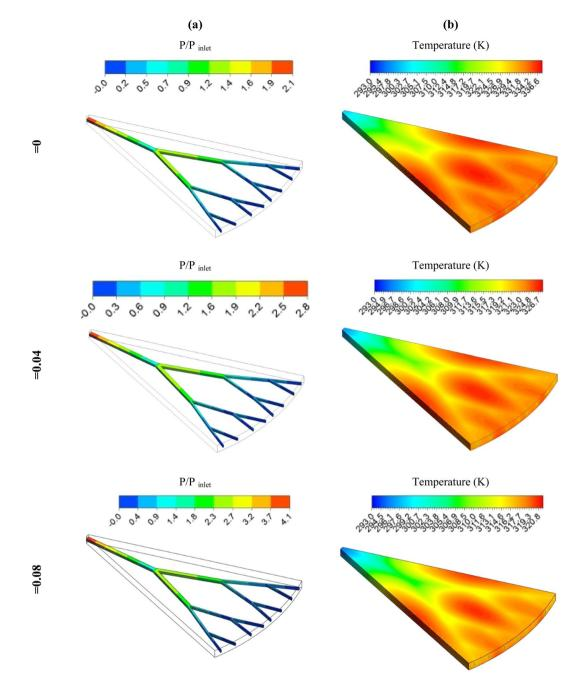
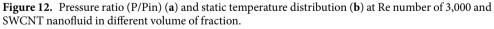


Figure 11. The variations of (a) pressure ratio and (b) static temperature distribution at different Re numbers for pure water.

conditions from the engineering and economics viewpoint, but the use of the water-based nanofluid is recommended in all the studied conditions.

Figure 11 presents the pressure distribution (11a) and static temperature distribution (11b) at different Re numbers for pure water. As it was observed, increasing the fluid velocity (Re number), the heat transferred from the wall to the fluid inside the fractal microchannel has improved, and the wall temperature has decreased. The effect of decreasing temperature with increasing fluid velocity in the outlet sections of each branch has created a distinct difference in temperature distribution. According to the temperature distribution, at the beginning regions of the fractal microchannel, the heat transfer is always maximized due to the high-temperature difference





between the fluid and the silicon microchannel, and the temperature in these regions is close to the fluid inlet temperature. The use of the fractal structure is compensated for the heat transfer loss and the creation of heat transfer areas. By increasing the number of fractal tree branches, the temperature distribution in these areas becomes more uniform, and it prevents the formation of extreme temperature gradients. Moreover, as the Re number increases, the thermal gradients are eliminated, especially at the outlet section. However, the pressure drop enhances with increasing fluid velocity. The pressure drop is also increased by decreasing the diameter of the microchannel, and this behavior is more noticeable at the branches near the outlet section. Regarding the behavior of the pressure contours in Fig. 11, the increase in the Re number leads to maximizing the pressure loss, and in the channels with a smaller diameter, the pressure loss is more than the other channels.

In order to investigate the effects of adding the nanoparticles in different solid volume fractions in the water on the pressure distribution ratio (P/P_{in}) (a) and the static temperature distribution (b) at Re number of 3,000 for three solid volume fraction of the SWCNT have been presented in Fig. 12. As can be seen, the temperature gradients have been eliminated by increasing the volume fraction of nanoparticles, and the uniform temperature distribution has been achieved in the fractal silicon microchannel. In some areas where no fluid flow paths exist, hot

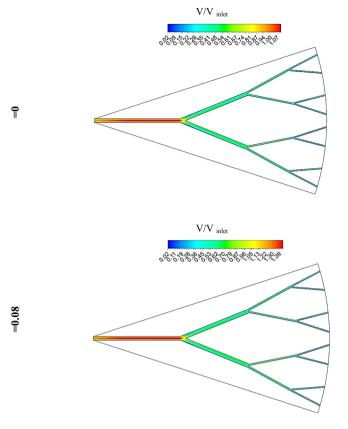


Figure 13. Velocity distribution at Re number of 3,000 pure water and water- SWCNT ($\phi = 0.08$).

.....

areas have been witnessed that can be improved by using more tree-like structures. The presence of the nanoparticle with the higher solid volume fractions will significantly improve the thermophysical properties, especially the thermal conductivity of the cooling fluid that accelerates the heat transfer and causes uniformity of the temperature distribution of the walls. On the other hand, the addition of the nanoparticles in the base fluid increases fluid properties such as density and viscosity, which leads to having a higher pressure drop. Increasing the heat transfer is the advantage of using nanofluid, and increasing pressure drop is the main disadvantage, which the PEC is the criterion for its performance evaluation. According to the results, the PEC of the water-based SWCNT nanofluid is more than the other investigated cases.

In Fig. 13 contour of velocity distribution when the working flow is pure water and water-SWCNT ($\varphi = 0.08$) at Re = 3,000 are shown. As seen in the main branch, velocity is maximum, and sub-branch the flow is divided, and velocity decreases. By reduction of velocity heat transfer rate decrease and wall temperature increase on a branch near the outlet.

Conclusion

In the present numerical study, the heat transfer and fluid flow were simulated in a fractal microchannel with two working fluids of water and kerosene suing SWCNT and MWCNT nanoparticles in different solid volume fractions ranging from 0 to 8 vol. % employing finite volume method. Investigating the flow and temperature fields of the nanofluids in fractal silicon microchannel and analysis of the temperature distribution, pressure drop, Nu number, PEC, temperature, and pressure distribution at each investigated Re numbers, distinguish the current study from other similar studies. The results showed that due to the contact of cooling fluid with the hot walls of the microchannel, fluid temperature increases that cause reducing the heat transfer between hot walls and working fluid. This behavior has created a significant static wall temperature gradient. As the Re number increases, the heat transfer coefficient increases, which leads to decreasing the wall temperature. The results showed that in both the studied nanofluids, the temperature drop across the fractal microchannel wall is significant, and the MWCNT nanoparticle is more suitable than the SWCNT nanoparticle. Although adding the nanoparticles lead to improving the heat transfer, they significantly increase the pumping power by increasing the density and viscosity of the cooling fluid. According to the obtained results, the addition of the studied nanoparticles increases the PEC, which is caused by the increase of the Nu number. The results of the current study showed that the SWCNT-water nanofluid has the maximum PEC, and using this nanofluid in a fractal microchannel is highly recommended.

Received: 29 January 2020; Accepted: 13 April 2020; Published online: 29 April 2020

References

- Pourfattah, F., Abbasian Arani, A. A., Babaie, M. R., Nguyen, H. M. & Asadi, A. On the thermal characteristics of a manifold microchannel heat sink subjected to nanofluid using two-phase flow simulation. *International Journal of Heat and Mass Transfer* 143, 118518 (2019).
- Yahyaee, A., Bahman, A. & Blaabjerg, F. A Modification of Offset Strip Fin Heatsink with High-Performance Cooling for IGBT Modules. *Applied Sciences* 10, 1112 (2020).
- Akbari, M. et al. Enhancement of thermo-mechanical behavior of IGBT modules through engineered threshold voltages. In 2019 21st European Conference on Power Electronics and Applications, EPE 2019 ECCE Europe (Institute of Electrical and Electronics Engineers Inc., https://doi.org/10.23919/EPE.2019.8915545 2019).
- Bahman, A. S., Ma, K. & Blaabjerg, F. A Lumped Thermal Model Including Thermal Coupling and Thermal Boundary Conditions for High-Power IGBT Modules. *IEEE Transactions on Power Electronics* 33, 2518–2530 (2018).
- Choi, S. U. S. & Eastman, J. A. Enhancing thermal conductivity of fluids with nanoparticles. in (Argonne National Lab., IL (United States), 1995).
- Asadi, A. & Pourfattah, F. Heat transfer performance of two oil-based nanofluids containing ZnO and MgO nanoparticles; a comparative experimental investigation. *Powder Technology* 343, 296–308 (2019).
- Asadi, A. A guideline towards easing the decision-making process in selecting an effective nanofluid as a heat transfer fluid. Energy Conversion and Management 175, 1–10 (2018).
- Nguyen-Thoi, T., Sheikholeslami, M., Shah, Z., Kumam, P. & Shafee, A. Magnetohydrodynamic nanofluid radiative thermal behavior by means of Darcy law inside a porous media. *Scientific Reports* 9, (2019).
- Ali, F. et al. Effects of Different Shaped Nanoparticles on the Performance of Engine-Oil and Kerosene-Oil: A generalized Brinkman-Type Fluid model with Non-Singular Kernel. Scientific Reports 8, (2018).
- Asadi, M. & Asadi, A. Dynamic viscosity of MWCNT/ZnO-engine oil hybrid nanofluid: An experimental investigation and new correlation in different temperatures and solid concentrations. *International Communications in Heat and Mass Transfer* 76, 41–45 (2016).
- Asadi, A., Asadi, M., Rezaei, M., Siahmargoi, M. & Asadi, F. The effect of temperature and solid concentration on dynamic viscosity of MWCNT/MgO (20–80)–SAE50 hybrid nano-lubricant and proposing a new correlation: An experimental study. *International Communications in Heat and Mass Transfer* 78, 48–53 (2016).
- Asadi, A., Asadi, M., Siahmargoi, M., Asadi, T. & Gholami Andarati, M. The effect of surfactant and sonication time on the stability and thermal conductivity of water-based nanofluid containing Mg(OH)<inf>2</inf> nanoparticles: An experimental investigation. *International Journal of Heat and Mass Transfer* 108, (2017).
- 13. Asadi, A. *et al.* Effect of sonication characteristics on stability, thermophysical properties, and heat transfer of nanofluids: A comprehensive review. *Ultrasonics Sonochemistry* **58**, 104701 (2019).
- Babar, H. & Ali, H. M. Towards hybrid nanofluids: Preparation, thermophysical properties, applications, and challenges. *Journal of Molecular Liquids* 281, 598–633 (2019).
- Asadi, A. et al. Recent advances in preparation methods and thermophysical properties of oil-based nanofluids: A state-of-the-art review. Powder Technology, https://doi.org/10.1016/J.POWTEC.2019.04.054 (2019).
- Sajid, M. U. & Ali, H. M. Thermal conductivity of hybrid nanofluids: A critical review. International Journal of Heat and Mass Transfer 126, 211–234 (2018).
- Sajid, M. U. & Ali, H. M. Recent advances in application of nanofluids in heat transfer devices: A critical review. *Renewable and Sustainable Energy Reviews* 103, 556–592 (2019).
- Chamkha, A. J., Molana, M., Rahnama, A. & Ghadami, F. On the nanofluids applications in microchannels: A comprehensive review. *Powder Technology* 332, 287–322 (2018).
- Mahian, O. et al. Recent advances in modeling and simulation of nanofluid flows—Part II: Applications. Physics Reports 791, 1–59 (2019).
- 20. Mahian, O. *et al.* Recent advances in modeling and simulation of nanofluid flows-Part I: Fundamentals and theory. *Physics Reports* **790**, 1–48 (2019).
- Bahiraei, M., Jamshidmofid, M. & Goodarzi, M. Efficacy of a hybrid nanofluid in a new microchannel heat sink equipped with both secondary channels and ribs. *Journal of Molecular Liquids* 273, 88–98 (2019).
- Dadsetani, R., Salimpour, M. R., Tavakoli, M. R., Goodarzi, M. & Pedone Bandarra Filho, E. Thermal and mechanical design of reverting microchannels for cooling disk-shaped electronic parts using constructal theory. *International Journal of Numerical Methods for Heat and Fluid Flow* 30, 245–265 (2019).
- Arani, A. A. A. et al. Heat transfer improvement of water/single-wall carbon nanotubes (SWCNT) nanofluid in a novel design of a truncated double-layered microchannel heat sink. International Journal of Heat and Mass Transfer 113, 780–795 (2017).
- Dadsetani, R., Sheikhzadeh, G. A., Hajmohammadi, M. R. & Safaei, M. R. Introduce a novel configuration of microchannel and highconductivity inserts for cooling of disc-shaped electronic components. *International Journal of Numerical Methods for Heat and Fluid Flow*, https://doi.org/10.1108/HFF-02-2019-0105 (2019).
- 25. Nojoomizadeh, M., D'Orazio, A., Karimipour, A., Afrand, M. & Goodarzi, M. Investigation of permeability effect on slip velocity and temperature jump boundary conditions for FMWNT/Water nanofluid flow and heat transfer inside a microchannel filled by a porous media. *Physica E: Low-dimensional Systems and Nanostructures* 97, 226–238 (2018).
- Çelik, İ. Squeezing flow of nanofluids of Cu-water and kerosene between two parallel plates by Gegenbauer Wavelet Collocation method. *Engineering with Computers*, https://doi.org/10.1007/s00366-019-00821-1 (2019).
- Ehsan, G. et al. Simulation of water/FMWCNT nanofluid forced convection in a microchannel filled with porous material under slip velocity and temperature jump boundary conditions. International Journal of Numerical Methods for Heat &; Fluid Flow ahead-of-p, (2019).
- Arabpour, A., Karimipour, A., Toghraie, D. & Akbari, O. A. Investigation into the effects of slip boundary condition on nanofluid flow in a double-layer microchannel. *Journal of Thermal Analysis and Calorimetry* 131, 2975–2991 (2018).
- Barral, N. & Alauzet, F. Three-dimensional CFD simulations with large displacement of the geometries using a connectivity-change moving mesh approach. *Engineering with Computers* 35, 397–422 (2019).
- Alsabery, A. I., Sheremet, M. A., Chamkha, A. J. & Hashim, I. MHD convective heat transfer in a discretely heated square cavity with conductive inner block using two-phase nanofluid model. *Scientific Reports* 8, (2018).
- 31. Khan, A. *et al.* MHD flow of sodium alginate-based casson type nanofluid passing through a porous medium with Newtonian heating. *Scientific Reports* **8**, (2018).
- Ghodoossi, L. Thermal and hydrodynamic analysis of a fractal microchannel network. *Energy Conversion and Management* 46, 771–788 (2005).
- Liu, H.-L., An, X.-K. & Wang, C.-S. Heat transfer performance of T-Y type micro-channel heat sink with liquid GaInSn coolant. International Journal of Thermal Sciences 120, 203–219 (2017).
- 34. Xu, S., Wang, W., Fang, K. & Wong, C. N. Heat transfer performance of a fractal silicon microchannel heat sink subjected to pulsation flow. *International Journal of Heat and Mass Transfer* **81**, 33–40 (2015).
- 35. Zhang, C. et al. Investigations of thermal and flow behavior of bifurcations and bends in fractal-like microchannel networks: Secondary flow and recirculation flow. International Journal of Heat and Mass Transfer 85, 723–731 (2015).

- 36. Zhang, C. et al. Numerical and experimental studies on laminar hydrodynamic and thermal characteristics in fractal-like microchannel networks. Part A: Comparisons of two numerical analysis methods on friction factor and Nusselt number. International Journal of Heat and Mass Transfer 66, 930–938 (2013).
- Mu, Y.-T., Chen, L., He, Y.-L. & Tao, W.-Q. Numerical study on temperature uniformity in a novel mini-channel heat sink with different flow field configurations. *International Journal of Heat and Mass Transfer* 85, 147–157 (2015).
- Shui, L., Huang, B., Dong, K. & Zhang, C. Investigation of Heat Transfer and Flow Characteristics in Fractal Tree-Like Microchannel With Steam Cooling. In Volume 5A: Heat Transfer V05AT16A008, https://doi.org/10.1115/GT2017-63973 (ASME, 2017).
- Chen, P.-C., Wang, Y.-N. & Wu, M.-H. Development of bifurcation microchannel to uniformly distribute a liquid plug. Chemical Engineering Research and Design 102, 253–260 (2015).
- Pourfattah, F., Motamedian, M., Sheikhzadeh, G., Toghraie, D. & Ali Akbari, O. The numerical investigation of angle of attack of inclined rectangular rib on the turbulent heat transfer of Water-Al2O3 nanofluid in a tube. *International Journal of Mechanical Sciences* 131-132, 1106-1116 (2017).
- Karimipour, A., Bagherzadeh, S. A., Taghipour, A., Abdollahi, A. & Safaei, M. R. A novel nonlinear regression model of SVR as a substitute for ANN to predict conductivity of MWCNT-CuO/water hybrid nanofluid based on empirical data. *Physica A: Statistical Mechanics and its Applications* 521, 89–97 (2019).
- 42. Bagherzadeh, S. A., D'Orazio, A., Karimipour, A., Goodarzi, M. & Bach, Q. V. A novel sensitivity analysis model of EANN for F-MWCNTs-Fe 3 O 4 /EG nanofluid thermal conductivity: Outputs predicted analytically instead of numerically to more accuracy and less costs. *Physica A: Statistical Mechanics and its Applications* 521, 406–415 (2019).
- 43. Karimipour, A., D'Orazio, A. & Goodarzi, M. Develop the lattice Boltzmann method to simulate the slip velocity and temperature domain of buoyancy forces of FMWCNT nanoparticles in water through a micro flow imposed to the specified heat flux. *Physica A: Statistical Mechanics and its Applications* **509**, 729–745 (2018).
- Alrashed, A. A. A. A. et al. The numerical modeling of water/FMWCNT nanofluid flow and heat transfer in a backward-facing contracting channel. Physica B: Condensed Matter 537, 176–183 (2018).
- Asadi, A., Alarifi, I. M., Nguyen, H. M. & Moayedi, H. Feasibility of least-square support vector machine in predicting the effects of shear rate on the rheological properties and pumping power of MWCNT–MgO/oil hybrid nanofluid based on experimental data. Journal of Thermal Analysis and Calorimetry, https://doi.org/10.1007/s10973-020-09279-6 (2020).
- Alarifi, J. M., Nguyen, H. M., Naderi Bakhtiyari, A. & Asadi, A. Feasibility of ANFIS-PSO and ANFIS-GA Models in Predicting Thermophysical Properties of Al2O3-MWCNT/Oil Hybrid Nanofluid. *Materials* 12, 3628 (2019).
- 47. Asadi, M., Asadi, A. & Aberoumand, S. An experimental and theoretical investigation on the effects of adding hybrid nanoparticles on heat transfer efficiency and pumping power of an oil-based nanofluid as a coolant fluid. *International Journal of Refrigeration* **89**, 83–92 (2018).
- Goodarzi, H. et al. Numerical Simulation of Natural Convection Heat Transfer of Nanofluid With Cu, MWCNT, and Al2O3 Nanoparticles in a Cavity With Different Aspect Ratios. Journal of Thermal Science and Engineering Applications 11, (2019).
- Asadi, A., Asadi, M., Rezaniakolaei, A., Rosendahl, L. A. & Wongwises, S. An experimental and theoretical investigation on heat transfer capability of Mg (OH) 2 /MWCNT-engine oil hybrid nano-lubricant adopted as a coolant and lubricant fluid. *Applied Thermal Engineering* 129, 577–586 (2018).
- Alarifi, I. M., Alkouh, A. B., Ali, V., Nguyen, H. M. & Asadi, A. On the rheological properties of MWCNT-TiO2/oil hybrid nanofluid: An experimental investigation on the effects of shear rate, temperature, and solid concentration of nanoparticles. *Powder Technology* 355, 157–162 (2019).
- Asadi, A., Alarifi, I. M., Ali, V. & Nguyen, H. M. An experimental investigation on the effects of ultrasonication time on stability and thermal conductivity of MWCNT-water nanofluid: Finding the optimum ultrasonication time. Ultrasonics Sonochemistry 58, (2019).
- Asadi, A. *et al.* Heat transfer efficiency of Al2O3-MWCNT/thermal oil hybrid nanofluid as a cooling fluid in thermal and energy management applications: An experimental and theoretical investigation. *International Journal of Heat and Mass Transfer* 117, 474–486 (2018).
- Safaei, M. R., Togun, H., Vafai, K., Kazi, S. N. & Badarudin, A. Investigation of Heat Transfer Enhancement in a Forward-Facing Contracting Channel Using FMWCNT Nanofluids. *Numerical Heat Transfer, Part A: Applications* 66, 1321–1340 (2014).
- Xu, S., Li, Y., Hu, X. & Yang, L. Characteristics of heat transfer and fluid flow in a fractal multilayer silicon microchannel. International Communications in Heat and Mass Transfer 71, 86–95 (2016).
- 55. Rahmati, A. R. et al. Simultaneous investigations the effects of non-Newtonian nanofluid flow in different volume fractions of solid nanoparticles with slip and no-slip boundary conditions. *Thermal Science and Engineering Progress* 5, 263–277 (2018).
- Chen, S. & Rui, H. A node-centered finite volume method for a fracture model on triangulations. Applied Mathematics and Computation 327, 55-69 (2018).
- 57. Akbari, O. A. et al. Investigation of rib's height effect on heat transfer and flow parameters of laminar water-Al2O3 nanofluid in a rib-microchannel. Applied Mathematics and Computation 290, 135–153 (2016).
- Akbari, O. A. et al. A modified two-phase mixture model of nanofluid flow and heat transfer in a 3-D curved microtube. Advanced Powder Technology 27, 2175–2185 (2016).
- Khan, W. A., Khan, Z. H. & Rahi, M. Fluid flow and heat transfer of carbon nanotubes along a flat plate with Navier slip boundary. Applied Nanoscience 4, 633–641 (2014).
- 60. Rezaei, O. *et al.* The numerical investigation of heat transfer and pressure drop of turbulent flow in a triangular microchannel. *Physica E: Low-dimensional Systems and Nanostructures* **93**, 179–189 (2017).
- 61. Wilcox, D. C. Summary for Policymakers. in Climate Change 2013 The Physical Science Basis 289, 1-30 (1995).
- 62. Seifi, A. R. *et al.* Effects of external wind breakers of Heller dry cooling system in power plants. *Applied Thermal Engineering* **129**, 1124–1134 (2018).
- 63. Akbari, O. A., Toghraie, D. & Karimipour, A. Impact of ribs on flow parameters and laminar heat transfer of water–aluminum oxide nanofluid with different nanoparticle volume fractions in a three-dimensional rectangular microchannel. Advances in Mechanical Engineering 7, 168781401561815 (2015).
- 64. Parsaiemehr, M., Pourfattah, F., Akbari, O. A., Toghraie, D. & Sheikhzadeh, G. Turbulent flow and heat transfer of Water/Al2O3 nanofluid inside a rectangular ribbed channel. *Physica E: Low-dimensional Systems and Nanostructures* 96, 73–84 (2018).
- 65. Gravndyan, Q. *et al.* The effect of aspect ratios of rib on the heat transfer and laminar water/TiO2 nanofluid flow in a twodimensional rectangular microchannel. *Journal of Molecular Liquids* **236**, 254–265 (2017).

Author contributions

All authors contributed to discussions and preparation of the manuscript, Z. Lyu, F. Pourfattah, and A. Asadi were responsible for performing the simulations, A.A.A. Arani contributes to analyzing the data and writing some parts of the paper, L.K. Foong proposed the methodology of the research and led the project.

Competing interests

The authors declare no competing interests.

Additional information

Correspondence and requests for materials should be addressed to L.K.F.

Reprints and permissions information is available at www.nature.com/reprints.

Publisher's note Springer Nature remains neutral with regard to jurisdictional claims in published maps and institutional affiliations.

Open Access This article is licensed under a Creative Commons Attribution 4.0 International License, which permits use, sharing, adaptation, distribution and reproduction in any medium or format, as long as you give appropriate credit to the original author(s) and the source, provide a link to the Creative Commons license, and indicate if changes were made. The images or other third party material in this article are included in the article's Creative Commons license, unless indicated otherwise in a credit line to the material. If material is not included in the article's Creative Commons license and your intended use is not permitted by statutory regulation or exceeds the permitted use, you will need to obtain permission directly from the copyright holder. To view a copy of this license, visit http://creativecommons.org/licenses/by/4.0/.

© The Author(s) 2020