

OPEN

Horizontal and Vertical Distance Perception in Altered Gravity

Gilles Clément^{1*}, Angie Bukley², Nuno Loureiro³, Louise Lindblad⁴, Duarte Sousa⁵ & André Zandvilet⁶

The perception of the horizontal and vertical distances of a visual target to an observer was investigated in parabolic flight during alternating short periods of normal gravity (1g). microgravity (0g), and hypergravity (1.8g). The methods used for obtaining absolute judgments of egocentric distance included verbal reports and visually directed motion toward a memorized visual target by pulling on a rope with the arms (blind pulling). The results showed that, for all gravity levels, the verbal reports of distance judgments were accurate for targets located between 0.6 and 6.0 m. During blind pulling, subjects underestimated horizontal distances as distances increased, and this underestimation decreased in 0g. Vertical distances for up targets were overestimated and vertical distances for down targets were underestimated in both 1g and 1.8g. This vertical asymmetry was absent in 0g. The results of the present study confirm that blind pulling and verbal reports are independently influenced by gravity. The changes in distance judgments during blind pulling in 0g compared to 1g support the view that, during an action-based task, subjects base their perception of distance on the estimated motor effort of navigating to the perceived object.

The accurate perception of visual space is fundamental for orientation and locomotion. Grüsser¹ defined two major regions of perceptual space: personal space and extra-personal space. Extra-personal space is further divided into four action spaces: distances up to 2 m comprise grasping space; distances up to 8 m comprise the near-distant action space; distances up to 30 m comprise the far-distant action space; and finally, vista space is everything in the visual background that is beyond 30 m. Experimental results indicate that egocentric distances are accurately judged in the near-distant action space². In this space, depth cues, such as convergence, accommodation, as well as binocular stereo can provide accurate absolute distance information that is required for reaching, for instance. In the near-distant action space, locomotion control is aided by the eye-height scaled perspective, which provides accurately scaled egocentric distance³.

Perceived accurate absolute distance in the near-distant action space is particularly important for fall prevention. Several studies have shown that the perceived egocentric distance in the near-distant action space was influenced by the anticipated effort required to perform the task and by the physiological status of the observers⁴⁻⁹. For example, regardless of the actual target distance, subjects wearing a heavy backpack perceive greater distances than other subjects without a backpack⁴, people with large body sizes perceive greater distance than other people^{5,6}. Also, older subjects perceive greater egocentric distance than younger subjects, and this difference is not due to age-related difference in the use of eye height or texture gradient information^{7,8}. An explanation for these differences is that people with heavy backpack, bigger sizes, and the elderly, anticipate greater effort (as if imagining that they were walking to the target) than other people and thus bias their distance judgment consistent with expected effort⁹.

The perception of vertical distance (height) has received much less attention than the perception of horizontal distance¹⁰. However, in agreement with the effort-based explanation above, the *gravity theory* predicts that, in the action space, vertical distances will be judged as longer when viewed from the bottom of a vertical surface than they are from the top. This is because ascending requires more energy expenditure than descending. When one ascends, muscle contractions are required to pull the body weight up to a specific point. However, descending involves relaxing muscles for a partially controlled series of drops in the direction of gravity¹¹. Consequently, the gravity theory predicts shorter distance judgments when looking down than when looking up because it requires less energy to descend than to ascend.

¹Lyon Neuroscience Research Center, Bron, France. ²International Space University Org., Inc., Webster, Massachusetts, USA. ³Champalimaud Research, Champalimaud Centre for the Unknown, Lisbon, Portugal. ⁴Galactic Purpose Unipessoal Lda, Lisbon, Portugal. ⁵OHB, Bremen, Germany. ⁶European Space Research and Technology Center, Noordwijk, The Netherlands. *email: gilles.clement@inserm.fr





Figure 1. Experimental set-up for measuring lateral (left) and vertical (right) distance judgments. Subjects were either sitting upright and moving to their right/left or lying on their back and moving up/down by pulling on a rope. Photos courtesy of Novespace.

We tested the prediction from the gravity theory in experiments in which we compared the judgments of egocentric distance within the near-distant space in normal gravity (1g), in microgravity (0g), and in hypergravity (1.8g). Compared to 1g, shorter distance judgments were expected in 0g because moving in 0g requires less muscular effort, and longer distances judgments were expected in 1.8g because moving in 1.8g requires more muscular effort. We also compared the judgments of egocentric distance when looking up and down in various gravity levels. The hypothesis was that distance judgments when looking down are shorter than when looking up in 1g and 1.8g (because less effort is required when going down than going up), but that this asymmetry is absent in 0g (because the same muscular effort is required when going up and down).

Non-action based tasks and action-based tasks can be used to measure egocentric distance perception. Non-action based tasks typically include a verbal report with explicit distance scales, such as meters of feet. Action-based tasks usually include blind walking, blind rope pulling, or blind throwing to a previously seen target 7,12,13. Prior research activities have revealed that different results are obtained when the two types of tasks were executed. We therefore used both task types, the verbal report of distance and blind pulling, to assess the effect of gravity on egocentric distance perception. The fact that it is forbidden for test subjects to walk during the 1.8 g pull-ups and pull-outs of parabolic flights for safety reasons coupled with the impossibility for subjects to walk during in 0 g (their feet don't contact the floor in free-fall) drove our decision to use blind pulling. Previous experiments have shown that the responses from blind pulling correlate strongly with those of blind walking ^{14,15}. Both blind pulling and blind walking are open-loop processes based on one initial visual input that the brain processes to estimate the distance to be traveled. Being blindfolded, the test subjects must rely on proprioceptive and vestibular cues in concert with efferent copy to update body movement. Based only on this sensorimotor information, subjects reproduce distances of up to 9 m fairly accurately in 1 g¹⁴. By using both verbal reports and blind pulling, we were able to examine whether the ability to judge egocentric distance in the horizontal and vertical directions was influenced by the gravity level and the expected muscular effort.

Methods

Participants. Nine subjects (7 males, 2 females) aged from 23 to 62 (mean 41.7 years) participated in these studies. Distance judgments were measured during two campaigns of parabolic flight (186 parabolas) on board the Novespace Airbus 300 Zero G aircraft. The experiment was undertaken with the informed and written consent of each subject for both study participation and publication of image in an online open-access publication. The test procedures were approved by the European Space Agency medical board (Cologne, Germany) and by the *Comité de Protection des Personnes Nord Ouest III* (Caen, France), and were performed in accordance with the ethical standards laid down in the 1964 Declaration of Helsinki.

Equipment. The equipment included a visual target (a tennis ball) that was positioned at different distances from the subject at eye level, and a sled mounted on a 7-m long rail attached to the aircraft floor. The rail was attached to the aircraft's seat tracks, along the x-direction of the aircraft, using supporting beams and nut fittings. The subjects moved along the rail by pulling on a rope that was tensioned with turnbuckles to vertical beams attached at both ends of the rail above the subjects' head¹⁵. For horizontal distance judgments, the subjects were seated upright and translated sideways to the right or left (Fig. 1, left). For vertical distance judgments, the subjects were lying on their back and translated upward or downward (Fig. 1, right).

Experimental protocol. An experimental trial started with the subject wearing a blindfold with his right/ left shoulder or head/feet against one of the vertical beams. An operator suspended a tennis ball on the rope at eye level at a predetermined distance. The subject lifted the blindfold, looked at the tennis ball, returned the blindfold, and verbally reported the perceived distance (in m and cm). The subject then pulled the rope to move the seat until she thought her nose was the closest to the tennis ball (in the meantime, the operator had removed the tennis ball). One operator noted the actual position of the visual target, the verbal estimate, and the final position of the subject. Another operator noted the time for the subject to complete the trial. The subject then returned with the sled to the original position by hand-pulls. At no point during the test did the subjects receive a feedback on their distance estimate performance. Two video cameras recorded the experiment in its entirety¹⁵.

Each subject was tested during 20 parabolas in 1 g, 0 g, and 1.8 g. Subjects were asked to judge 10 distances (ranging from 0.6 m to 6.0 m) in the lateral directions (right and left) and 10 distances (ranging from 0.6 m to 5.0 m) in the vertical directions (up and down). Because the operators were also used as subjects the target distances were different across subjects. The subjects did not receive any feedback on their performance. The order of the target distances was also randomized across gravity levels and subjects.

Each parabola started with the aircraft flying in a straight and level flight at 1 g for 1 minute, followed by a pull up phase at 1.8 g, then a free-fall phase (0 g), and ended with a pull out phase at 1.8 g. The 1.8 g and 0 g phases lasted about 23 sec. During each parabola, subjects were tested during one trial in the 1 g phase, one trial in the 0 g phase, and one trial in the 1.8 g pull out phase. All subjects had previous experience of parabolic flight. Six subjects took prophylactic medication (a combination of promethazine and dextroamphetamine) before boarding the plane, and none of them showed symptoms of motion sickness during the flight. These medications are well known for their drowsiness effects, which could affect the subjects' performance. However, control measurements in 1 g were performed on board the aircraft during straight and level flight between successive parabolas, while the medicated subjects were under the influence of the drug. This was to ensure that the changes seen across the various gravity levels were not due to the effect of the medication 15.

Data analysis. The distance judgments were plotted as function of true target distances for each subject, gravity level, and direction. For each condition, the errors between actual target distances and distance judgments were calculated. The percent asymmetry in distance judgments was calculated as the difference in the distance judgment error between left/right targets and between up/down targets.

Because previous studies have shown that the speed of blind walking increased as participants gained confidence with the repetition of trials¹⁶, we also measured the duration of each trial and calculated the speed of motion during blind pulling.

The distance traveled or reported was fitted by the output of Lappe *et al.*¹⁷ leaky spatial integrator model. For the task of moving to a previously seen distance, this model predicts perceived distance (x) at which the subject believed they had reached the target for a given target distance (d) according to the following equation:

$$x = -(1/a) * ln(k/(d * a + k))$$
 (1)

where k is the sensory gain (k = 1 for an ideal observer) and a represents the leaky integrator constant or leak rate (a = 0 for an ideal observer)¹⁸.

The mean distance error, percent asymmetry, and speed of motion were then binned for 5 classes of distances for the horizontal distance tests (0.6–1.6 m; 1.7–2.7 m; 2.8–3.8 m; 3.9–4.9 m; 5.0–6.0 m) and the vertical distance tests (0.6–1.4 m; 1.5–2.3 m; 2.4–3.2 m; 3.3–4.1 m; 4.2–5.0 m).

The binned distance error, percent asymmetry, and speed of motion were compared across the 3 gravity levels with repeated measures ANOVAs in Excel. Using an alpha error of 0.05 as the decision rule, the null hypothesis was that there is no difference across gravity level and target distance. Tests of distribution and homogeneity of variances were also performed to check the normality assumption for ANOVAs.

Results

Horizontal (lateral) distance perception. The distance judgments obtained for blind pulling and verbal reports during the horizontal distance tests are shown in Fig. 2. For all gravity levels, subjects accurately judged distances when using verbal reports, but generally underestimated distances when using blind pulling.

A repeated measures ANOVA with 2 factors (distance error: 5 bins; gravity level: 1 g, 0 g, 1.8 g) indicated that the error in distance judgments during blind pulling significantly changed with target distance for both the right targets $[F(4,134)=6.41,\,P<0.001,\,Fig.\,3A]$ and the left targets $[F(4,134)=8.02,\,P<0.001,\,Fig.\,3B]$. The error in distance judgments during blind pulling was not significantly different across the 3 gravity levels for either the right $[F(2,134)=2.66,\,P=0.07]$ or the left targets $[F(2,134)=0.84,\,P=0.43]$. However, a repeated measured ANOVA with 2 factors (distance error; 5 bins: gravity level: 1 g, 0 g) indicated that the error in distance judgments during blind pulling was significantly different in 0 g compared to 1 g for both the right targets $[F(1,89)=4.62,\,P=0.03]$ and the left targets $[F(1,89)=4.00,\,P=0.048]$. Post hoc paired samples t-test corrected for multiple comparisons (Bonferroni) indicated that the error in distance judgments during blind pulling was significantly (P<0.05) larger in 0 g compared to 1 g for the right targets at distances ranging from 2.8–4.9 m and for the left targets at distances ranging from 0.6–1.6 m and 5.0–6.0 m (Fig. 3A,B).

A repeated measures ANOVA with 2 factors (distance error: 5 bins; gravity level: 1 g, 0 g, 1.8 g) indicated that the error in distance judgments in verbal reports significantly changed with target distances when targets were presented to the subject's right [F(4,134)=4.01,P=0.004] (Fig. 3C), but not to the subject's left [F(4,134)=0.32,P=0.86] (Fig. 3D). There was no significant effect of gravity on the error in distance judgments in verbal reports for right targets [F(2,134)=0.96,P=0.39] and for left targets [F(2,134)=2.38,P=0.09].

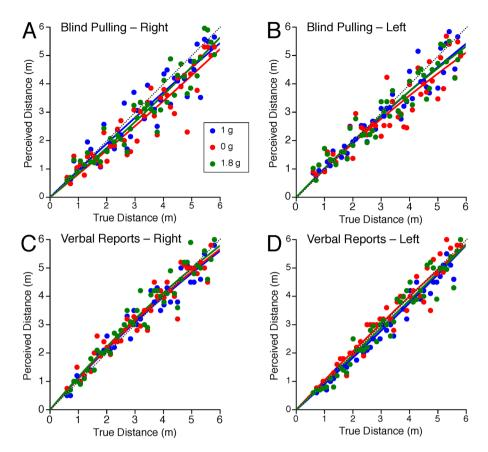


Figure 2. Lateral distance judgments. Each dot represents an individual distance estimate during blind pulling to right (\mathbf{A}) and left (\mathbf{B}) targets, and during verbal reports to right (\mathbf{C}) and left (\mathbf{D}) targets in the 3 gravity levels. The dotted line represents a perfect response. The distance traveled or reported was fitted by the output of Lappe *et al.*¹⁷ leaky spatial integrator model according to the equation [1]. The sensory gain (\mathbf{k}) and leaky integrator constant (\mathbf{a}) are reported in Table 1.

In 1 g, the average asymmetry between the distance judgments of the right and left targets during blind pulling ranged from 0% to 15% (Fig. 4A,B). During blind pulling, this right-left asymmetry did not change significantly with target distances [F(4,134)=0.73, P=0.58] or across the gravity levels [F(2,134)=1.09, P=0.34] (Fig. 4A). The right-left asymmetry in the error in distance judgments in verbal reports significantly decreased with target distances [F(4,134)=3.87, P<0.001], i.e. it went from a positive asymmetry for near distances (left targets were perceived farther than right targets) to no asymmetry for farther distances. However, this asymmetry was not affected by the gravity levels [F(2,134)=1.73, P=0.81] (Fig. 4B).

The duration of the trials ranged from 2.3 to 12.6 s. The speed of motion during blind pulling increased with target distance [right targets: F(4,134) = 43.58, P < 0.001; left targets: F(2,134) = 42.93, P < 0.001]. Motion speed was marginally significantly different across gravity levels [right targets: F(2,134) = 3.00, P = 0.053; left targets: F(2,134) = 3.04, P = 0.052] (Fig. 4C,D). Post hoc paired samples t-test corrected for multiple comparisons (Bonferroni) indicated that the speed of motion for the right targets increased significantly (P < 0.05) in 1.8 g compared to 1 g and 0 g for the longest distances (F = 0.05). The speed of motion for the left targets increased significantly (P < 0.05) in 1.8 g compared to 0 g for the shortest distances (F = 0.05).

Vertical distance perception. The distance judgments obtained for blind pulling and verbal reports during the vertical distance tests are shown in Fig. 5. For all gravity levels, subjects overestimated upward distances and underestimated downward distances in their verbal reports. During blind pulling, subjects also overestimated upward distances and underestimated downward distances in 1 g.

When targets were presented to the subject's up or down, a repeated measures ANOVA with 2 factors (distance: 5 bins; gravity level: 1 g, 0 g, 1.8 g) indicated that the error in distance judgments during blind pulling significantly changed with target distance [up targets: F(4,134) = 4.46, F(4,

Methods	Direction	g level	a	k	\mathbb{R}^2
Blind pulling	right	1 g	0.024	1.030	0.872
		0 g	-0.029	1.238	0.856
		1.8 g	-0.039	1.188	0.904
Blind pulling	left	1 g	0.041	0.989	0.912
		0 g	0.065	0.988	0.841
		1.8 g	0.062	0.949	0.906
Verbal reporting	right	1 g	0.072	0.867	0.944
		0 g	0.077	0.847	0.929
		1.8 g	0.075	0.828	0.937
Verbal reporting	left	1 g	-0.027	1.116	0.956
		0 g	0.027	0.947	0.932
		1.8 g	-0.005	1.045	0.946
Blind pulling	up	1 g	0.144	0.705	0.894
		0 g	0.127	0.834	0.802
		1.8 g	0.099	0.841	0.824
Blind pulling	down	1 g	0.192	0.950	0.827
		0 g	0.145	0.861	0.863
		1.8 g	0.215	0.886	0.759
Verbal reporting	up	1 g	0.028	0.847	0.948
		0 g	0.102	0.718	0.949
		1.8 g	0.044	0.823	0.935
Verbal reporting	down	1 g	-0.013	1.097	0.947
		0 g	-0.029	1.119	0.910
		1.8 g	-0.033	1.151	0.930

Table 1. Outputs (a and k) of Lappe *et al.*¹⁷ leaky spatial integrator model fit to the whole data set according to the equation [1] for vertical and lateral distances travelled and reported. R^2 indicates how close the data are to the fitted regression line.

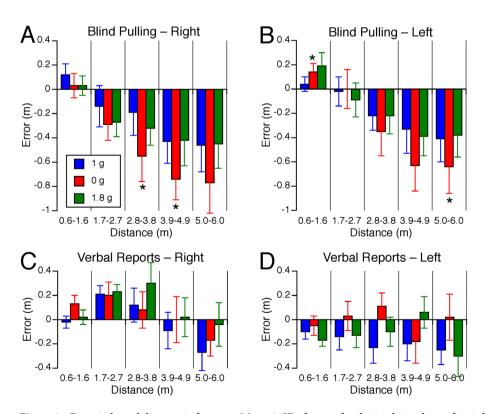


Figure 3. Error in lateral distance judgments. Mean \pm SE of errors for the 9 subjects binned in 5 distance ranges during blind pulling to right (**A**) and left (**B**) targets, and during verbal reports to right (**C**) and left (**D**) targets in the 3 gravity levels. Positive error means that the subjects overestimated distance; negative error means that they underestimated distances. *P < 0.05 relative to 1 g; † P < 0.05 relative to 0 g.

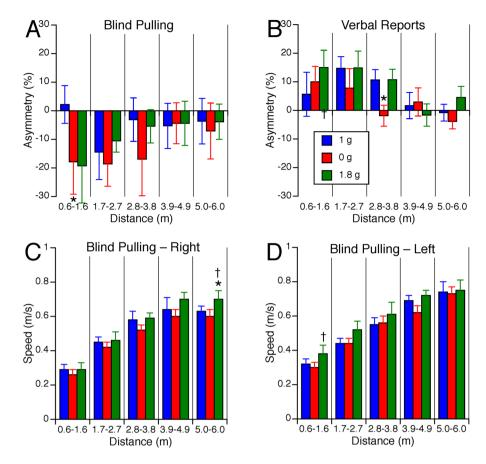


Figure 4. Asymmetry of horizontal distance judgments during blind pulling (**A**) and verbal reports (**B**). Positive asymmetry means that left targets were perceived farther than right targets. Speed of motion during blind pulling towards right (**C**) and left targets (**D**). Mean \pm SE for the 9 subjects binned in 5 distance ranges during blind pulling. *P < 0.05 relative to 1 g; †P < 0.05 relative to 0 g.

The error in distance judgments in verbal reports changed significantly with target distances when targets were presented to the subject's down direction [F(4,134) = 3.53, P < 0.01] (Fig. 6D), but not to the subject's up direction [F(4,134) = 1.12, P = 0.31] (Fig. 6C). There was no significant effect of gravity on the error in distance judgments in verbal reports for up targets [F(2,134) = 0.61, P = 0.54] and for down direction targets [F(2,134) = 0.49, P = 0.62].

In 1 g, the average asymmetry in distance judgments between the up and the down targets ranged from 15% to 30%, depending on target distance (Fig. 7A,B). During blind pulling, the up-down asymmetry in the error in distance judgments was significantly different across the gravity levels [F(2,134)=10.17, P<0.001]. This vertical asymmetry did not significantly changed with target distances [F(4,134)=1.26, P=0.29]. Post hoc paired samples t-test corrected for multiple comparisons (Bonferroni) indicated that the up-down asymmetry significantly decreased in 0 g compared to 1 g for all target distances except for the shortest distances (Fig. 7A). The up-down asymmetry also significantly decreased in 0 g compared to 1.8 g for the longest distances (3.3–4.1 m and 4.2–5.0 m). During verbal reports, the up-down asymmetry in the error in distance judgments significantly changed with target distances [F(4,134)=2.50, P=0.05], but stayed the same across all three gravity levels [F(2,134)=0.29, P=0.74] (Fig. 7B).

The duration of the trials ranged from 2.0 to 10.1 s. The speed of motion during blind pulling significantly increased with target distance [up targets F(4,134) = 82.71, P < 0.001; down targets: F(4,134) = 99.9, P < 0.001] and was significantly different across gravity levels [up targets: F(2,134) = 4.12, P = 0.02; down targets: F(2,134) = 5.60, P < 0.01]. Post hoc paired samples t-test corrected for multiple comparisons (Bonferroni) indicated that the speed of blind pulling significantly increased (P < 0.05) in 1.8 g compared to 1 g for the up targets ranging from 3.3–4.1 m and 4.2–5.0 m, and in 1.8 g compared to 0 g for the up targets ranging from 1.5–2.3 m (Fig. 7C). The speed also significantly increased in 1.8 g compared to 1 g for the down targets at both the shortest and longest distances, and in 1.8 g compared to 0 g for the shortest distances (Fig. 7D).

Discussion

The results of this study indicate that there is an asymmetry in vertical distance judgments in the action space in normal gravity: distances of up targets are overestimated, whereas distances of down targets are underestimated. This asymmetry was present in both verbal reports and blind pulling judgments in both 1 g and 1.8 g. In 0 g, the up-down asymmetry of distance judgments was present in verbal reports, but not during blind pulling.

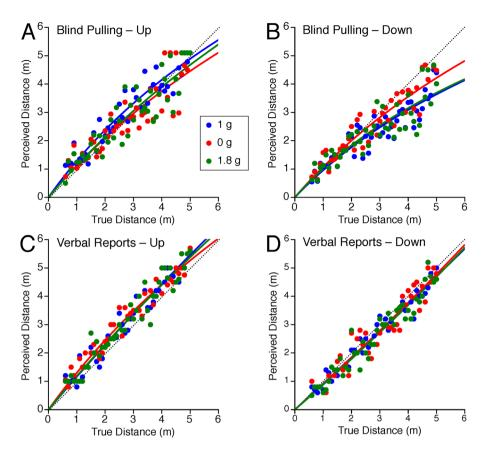


Figure 5. Vertical distance judgments. Each dot represents an individual distance estimate during blind pulling to up (**A**) and down (**B**) targets, and during verbal reports to up (**C**) and down (**D**) targets in the 3 gravity levels. The dotted line represents a perfect response. The distance traveled or reported was fitted by the output of Lappe *et al.*¹⁷ leaky spatial integrator model according to the equation [1]. The sensory gain (k) and leaky integrator constant (**a**) are reported in Table 1.

Horizontal distance judgments were symmetrical in 1 g, and changes in the gravity level did not alter this symmetry during either blind pulling or verbal reporting. However, overall horizontal distance judgments were underestimated in 0 g compared to 1 g. This result is in agreement with our previous study where sitting subjects judged the distance of targets presented straight-ahead and were blind pulling in the forward direction¹⁵. In this previous study, distances were also underestimated in 0 g compared to 1 g during blind pulling, and to a lesser degree in verbal reports. The results from the present study confirm that horizontal distance judgments during blind pulling are more affected by 0 g than those using verbal reports.

Difference between verbal reports and blind pulling. The cognitive mechanisms used for pulled distances and verbal reports are quite different. Both mechanisms require an estimation of the distance between the target object and the observer. The verbal report requires converting a perceived visual distance in an abstract reference frame (meters or feet), which is influenced by the environmental setting coupled with the experience and expectations of the subject¹⁹. On the other hand, pulled distance requires converting the perceived distance into a physical action (moving the body), which involves the otoliths, proprioceptive stimulation, and motor commands¹⁵. Of the two responses, blind pulling is the more natural response because no mental transformation of the target location is required. Subjects use their own internal reference frame to determine the location of the target²⁰. As a result, verbal reports are generally less accurate than blind-walking judgments: previous studies have shown that verbal reports are typically underestimated for distances greater than 3 m^{12,13}, as is the case in the present study.

Some authors have argued that a single underlying representation is responsible for perception, whether a participant is asked to generate a verbal estimate or walk blindfolded to the previously seen target¹⁴. Alternatively, other researchers argue for two distinct internal representations of perceived distance: one allocentric related to object location in spatial references, and one egocentric linked to individual action-based tasks²¹. The results of the present study and our previous study¹⁵ showing that blind pulling and verbal reports are independently influenced by gravity support the view that different representations underlie the performance of the two tasks.

Asymmetry of vertical distance perception. Two theories have been put forward to explain the asymmetry in vertical distance perception in the action space. The assumption that the estimated motor effort required

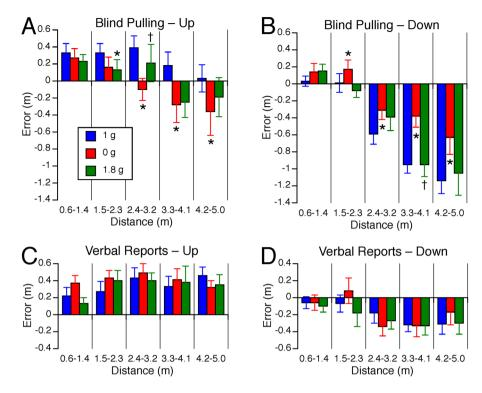


Figure 6. Error in vertical distance judgments. Mean \pm SE of errors for the 9 subjects binned in 5 distance ranges during blind pulling to up (**A**) and down (**B**) targets, and during verbal reports to up (**C**) and down (**D**) targets in the 3 gravity levels. Positive error means that the subjects overestimated distance; negative error means that they underestimated distances. *P < 0.05 relative to 1 g; † P < 0.05 relative to 0 g.

to reach a perceived object or target influences distance perception is the basis for the *gravity theory*⁴. Consistent with this assumption, upward distances are over estimated and downward distances are underestimated. Another theory known as the *evolved navigation theory* is based on the idea that there is an evolutionary advantage in overestimating the risk of falling²². During descent, posture is less stable and visibility is reduced. As a result, falls occur more often during a descent than during ascending. Contrary to the gravity theory, this theory says that downward distances are overestimated. In 1 g, we found that upward distances were overestimated and downward distances were underestimated. The observed effect is in the direction predicted by the gravity theory, and opposite to the prediction of the evolved navigation theory. In 0 g, the same effort is generated for moving up as for moving down. Therefore, the lack of asymmetry in the perception of vertical distances seen in 0 g is also in agreement with the gravity theory.

Several studies have shown that energetic costs are associated with the asymmetry of vertical distance judgments. For example, for individuals carrying a heavy backpack, distances appear to be farther and hills appear to be steeper⁴. To people who are heavy, staircases appear to be steeper than they do to lighter individuals⁸. The same is true for individuals who are fatigued²³. Objects on a ground appear farther to observers who intend to throw a heavy ball compared with observers who throw a light ball⁹. An up-hill walk of a given distance requires more energy, hence appears to be farther away as compared to the same distance to be covered on flat ground²⁴.

Interestingly, at each gravity level that we tested, the motor effort deployed by the subject was the same when moving "up" or "down", because they were moving along a direction that was perpendicular to gravity. The observed up-down asymmetry in their verbal reports and blind pulling in 1 g suggests that it is the estimated motor effort required for moving along a *mental representation* of the vertical direction aligned with gravity that is asymmetrical. In absence of this gravitational reference in 0 g, the spatial orientation system switches from an allocentric reference to an egocentric ref. ²⁵. The brain then determines that the effort for moving up is the same as for moving down, and the blind pulling judgments become symmetrical.

The "paternalistic vision hypothesis" of the gravity theory, which proposes that visual perception distorts the world according to the perceiver's abilities, has been strongly criticized recently²⁶. An alternate interpretation for our finding is the possible differences in sensitivity to horizontal and vertical motions, and to the asymmetric sensitivity to upward and downward vertical motion^{27,28}. The pioneering work of Fernandez & Goldberg²⁹ demonstrated that the utricular sensitivity to horizontal plane motion in monkeys was higher than the saccular sensitivity to vertical plane motion. However, this result has been challenged by recent studies^{30,31} which showed that the monkey otolith afferents had similar gains during active and passive horizontal and vertical translations. Psychophysical studies, on the other hand, have reported that perceptual sensitivity was higher for vertical as compared to horizontal translations, and higher for downward as compared to upward translations^{27,28}. The discrepancy between neurophysiologic data and perception data could reside in higher level processing of the vestibular signals, in multisensory integration or in cognitive factors.

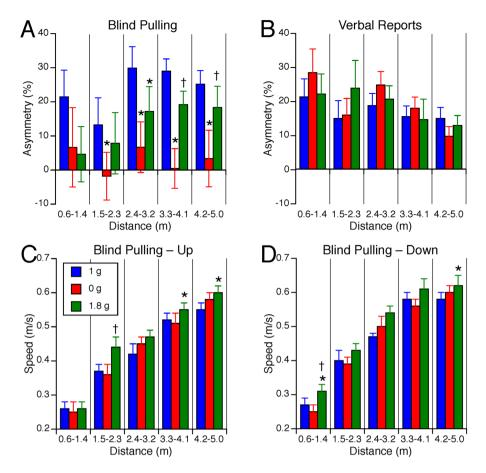


Figure 7. Asymmetry of vertical distance judgments during blind pulling (**A**) and verbal reports (**B**). Positive asymmetry means that up targets were perceived farther than down targets. Speed of motion during blind pulling towards up (**C**) and down targets (**D**). Mean \pm SE for the 9 subjects binned in 5 distance ranges during blind pulling. *P < 0.05 relative to 1 g; †P < 0.05 relative to 0 g.

Previous space experiments have shown that the asymmetry of the velocity of vertical eye movements, arm movements, and self-motion perception commonly observed in 1 g was no longer present in 0 g $^{32-34}$. This vertical asymmetry in 1 g is also present when subjects are supine, which suggests that this asymmetry is not only due to the slowing of movements when counteracting gravity during an upward movement. Asymmetries in the perception of upward and downward motion reflect high-level processes in the central neural system, where higher sensitivity to the perception of downward motion would help detecting falls and maintaining balance^{27,28}. It has been proposed that this vertical asymmetry is also due to an internal model of gravity that maintains invariant motor trajectories for effort optimization in Earth's gravity³⁵.

Effects of gravity on distance judgments during blind pulling. We did not observe an increase in perceived distance in 1.8 g compared to 1 g during both horizontal and vertical blind pulling. This result did not confirm the findings from Proffitt *et al.*¹⁴ that subjects carrying a heavy backpack on Earth overestimate distance for distances exceeding 4 m. This discrepancy could be due to a different strategy used by our subjects in 1.8 g. At all three gravity levels, our subjects were pulling faster as the distance of the targets increased, presumably because they felt pressed by the time constraints of parabolic flight. The speed of blind pulling was not different between 1 g and 0 g for both the lateral (Fig. 4C,D) and vertical (Fig. 7C,D) distances. Therefore, the change in the asymmetry of vertical distances in 0 g (Fig. 7A) was not due to a change in the speed of motion during blind pulling. However, the speed of blind pulling was faster in 1.8 g than in 1 g for distances exceeding 4 m (Figs. 4C and 7C,D). For these distances, our subjects completed the blind pulling task in 7.2 s in 1.8 g, compared to 7.7 s in 1 g. This difference in speed could explain why our subjects did not overestimate distances in 1.8 g for the longest distances tested. Interestingly, Thomson¹² had shown that blind walking responses were very accurate when completed in less than 8 s, and declined rapidly in accuracy when taking longer than 8 s. He interpreted these results in terms of representations of space in memory that remain at high-fidelity for 8 s.

In agreement with previous studies^{36–41}, our results confirm that, in addition to visual depth cues, the otoliths, proprioceptive, and haptic cues also contribute to distance perception. For instance, when subjects invert their heads upside-down, the distance of targets viewed from between the legs is perceived longer than distances observed when subjects stand upright^{38,39}. Subjects with their body upright and their head tilted upward overestimate the distance of objects presented above the horizon; when their head is tilted downward, they underestimate the distance⁴¹. Similarly, when the body is tilted backward, the perceived length of a rod is overestimated meaning that the distance to the wall appeared to be shorter⁴⁰. When the body is tilted forward, this causes errors in the reaching movement because subjects underestimate the distance between their body and the virtual object⁴².

The results from these ground-based studies indicate that gaze, head, and body positions relative to gravity contribute to perceived distance. In the normal upright posture, the eyes are in the primary position, and the head and trunk are kept upright with respect to the direction of the gravity. Raising or lowering the eyes produces unusual proprioceptive information of the eye. Also, tilting the head upward while keeping the trunk erect produces unusual proprioceptive information of the neck, as well as different static otolith stimulation. Similarly, bending the trunk produces unusual proprioceptive information of the trunk and otolith stimulation.

These findings have important implications for spaceflight. The direction of gaze and body posture are altered in microgravity during spaceflight and after return to Earth gravity²⁵. Perceptual distortions of three-dimensional space have been observed in microgravity during parabolic⁴³ and orbital flight⁴⁴, as well as in patients with vestibular disorders⁴⁵ and in healthy subjects during galvanic vestibular stimulation⁴¹. In space, astronauts become increasingly dependent on their vision for spatial orientation because the proprioceptive and static otolithic signals are altered in reduced gravity. Therefore, a risk to astronauts working on the surface of the Moon or Mars could be the misperception of distance⁴⁶. Crewmembers should be made aware of potential underestimation of the distance of objects in reduced gravity and devices for measuring distance such as radar distance measurement, laser range, or GPS should be provided as countermeasures.

Data availability

All data generated or analyzed during this study are included in this article.

Received: 2 December 2019; Accepted: 12 March 2020;

Published online: 25 March 2020

References

- 1. Grüsser, O. J. Multimodal structure of the extrapersonal space. In: *Spatially Oriented Behavior* (ed. Hein, A. & Jeannerod, M.) 327–352 (Springer: New York, 1983).
- 2. Loomis, J. M., Da Silva, J. A., Philbeck, J. W. & Fukusima, S. S. Visual perception of location and distance. Curr Direct Psychol Sci 5, 72–77 (1996).
- 3. Creem-Regehr, S. H, Stefanucci, J. K. & Thompson, W. B. Perceiving absolute scale in virtual environments: How theory and application have mutually informed the role of body-based perception. In: *Psychology of Learning and Motivation* (ed. Federmeir, K. D.) Vol 62, 195–224 (Amsterdam: Elsevier, 2015).
- 4. Proffitt, D. R., Stefanucci, J., Banton, T. & Epstein, W. The role of effort in perceiving distance. Psychol Sci 14, 106-112 (2003).
- 5. Stefanucci, J. K. & Guess, M. N. Big people, little world: The body infuences size perception. Perception 38, 1782–1795 (2009).
- 6. Sugovic, M. & Witt, J. K. An older view on distance perception: Older adults perceive walkable extents as farther. *Exp Brain Res* 226, 383–391 (2013).
- 7. Bian, Z. & Andersen, G. J. Aging and the perception of egocentric distance. Psychol Aging 28(3), 813-825 (2013).
- 8. Sugovic, M., Turk, P. & Witt., J. W. Perceived distance and obesity: It's what you weigh, not what you think. *Acta Psychologica* 165, 1–8 (2016).
- 9. Witt, J. K., Proffitt, D. R. & Epstein, W. Perceiving distance: A role of effort and intent. Perception 33, 577-590 (2004).
- 10. Stefanucci, J. K. & Proffitt, D. R. The roles of altitude and fear in the perception of height. J Exp Psychol Hum Percept Perf 35(2), 424–438 (2009).
- 11. Teh, K. C. & Aziz, A. R. Heart rate, oxygen uptake, and energy cost of ascending and descending the stairs. *Med Sci Sports Exerc* 34, 695–699 (2002).
- 12. Thomson, J. A. Is continuous visual monitoring necessary in visually guided locomotion? *J Exp Psychol Hum Percept Perf* **9**, 427–443 (1983).
- Loomis, J. M., Da Silva, J. A., Fujita, N. & Fukusima, S. S. Visual space perception and visually directed action. J Exp Psychol Hum Percept Perform 18, 906–921 (1992).
- 14. Philbeck, J. W. & Loomis, J. M. A comparison of two indicators of perceived egocentric distance under full-cue and reduced cue conditions. J Exp Psychol Hum Percept Perf 23, 72–85 (1997).
- 15. Clément, G., Loureiro, N., Sousa, D. & Zandvliet, A. Perception of egocentric distance during gravitational changes in parabolic flight. *PLoS ONE* 11(7), e0159422, https://doi.org/10.1371/journal.pone.0159422 (2016).
- 16. Elliott, D. The influence of walking speed and prior practice on locomotor distance estimation. J Mot Behav 19, 476-485 (1987).
- 17. Lappe, M., Jenkin, M. & Harris, L. R. Travel distance estimation from visual motion by leaky path integration. *Exp Brain Res* 180, 35–48 (2007).
- 18. Harris, L. R. et al. The relative contributions of radial and laminar optic flow to the perception of linear self-motion. J Vision 12, 7 (2012).
- 19. Andre, J. & Rogers, S. Using verbal and blind-walking distance judgments to investigate the two visual systems hypothesis. *Attent Percept Psychophys* **68**(3), 353–361 (2006).
- 20. Etchemendy, P. E. et al. Direct-location versus verbal report methods for measuring auditory distance perception in the far field. Behav Res 50, 1234–1237 (2018).
- 21. Goodale, M. A. & Milner, A. D. Separate visual pathways for perception and action. Trends Neurosci 15, 20-25 (1992).
- 22. Jackson, R. E. & Cormack, L. K. Evolved navigation theory and the descent illusion. Percept Psychophys 69, 353-362 (2007).
- 23. Taylor-Covill, G. A. H. & Eves, F. F. Slant perception for stairs and screens: Effects of sex and fatigue in a laboratory environment. *Perception* 42, 459–469 (2013).
- 24. Stefanucci, J. K., Proffitt, D. R., Banton, T. & Epstein, W. Distances appear different on hills. *Percept. Psychophys* 67, 1052–1060 (2005).
- 25. Clément, G. & Reschke, M. F. Neuroscience in Space. (New York: Springer, 2008).
- 26. Firestone, C. How 'paternalistic' is spatial perception? Why wearing a heavy backpack doesn't-and couldn't-make hills look steeper. Perspect Psychol Sci 8, 455–473 (2013).
- 27. MacNeilage, P. R., Banks, M. S., DeAngelis, G. C. & Angelaki, D. E. Vestibular heading discrimination and sensitivity to linear acceleration in head and world coordinates. *J Neurosci* 30(27), 9084–9094 (2010).
- 28. Nesti, A., Barnett-Cowan, M., MacNeilage, P. R. & Bülthoff, H. H. Human sensitivity to vertical self-motion. *Exp Brain Res* 232, 303–314 (2014).

- 29. Fernandez, C. & Goldberg, J. M. Physiology of peripheral neurons innervating otolith organs of the squirrel monkey. II. Directional selectivity and force-response relations. *J Neurophysiol* 39, 985–995 (1976).
- 30. Jamali, M., Sadeghi, S. G. & Cullen, K. E. Response of vestibular nerve afferents innervating utricle and saccule during passive and active translations. *J Neurophysiol* **101**(1), 141–149 (2009).
- 31. Yu, X. J., Dickman, J. D. & Angelaki, D. E. Detection thresholds of macaque otolith afferents. J Neurosci 32(24), 8306-8316 (2012).
- 32. Clément, G. Alteration of eye movements and motion perception in microgravity. Brain Res Rev 28, 161-172 (1998).
- 33. McIntyre, J., Berthoz, A. & Lacquaniti, F. Reference frames and internal models for visuo-manual coordination: what can we learn from microgravity experiments? *Brain Res Rev* 28, 143–154 (1998).
- 34. De Saedeleer, C. et al. Weightlessness alters up/down asymmetries in the perception of self-motion. Exp Brain Res 226, 95–106 (2013).
- 35. Gaveau, J., Berret, B., Angelaki, D. E. & Papaxanthis, C. Direction-dependent arm kinematics reveal optimal integration of gravity cues. *eLife* 5, e16394 (2016).
- 36. Lackner, J. R. & DiZio, P. Vestibular, proprioceptive, and haptic contributions to spatial orientation. *Ann Rev Psychol* **56**, 115–147 (2005)
- 37. Cohen, M. & Stoper, A. Effects of gravitational and optical stimulation on the perception of target elevation. *Percept Psychophys* 63, 29–35 (2001).
- 38. Higashiyama, A. & Adachi, K. Perceived size and perceived distance of targets viewed from between the legs: Evidence for proprioceptive theory. Vis Res 46, 3961–3976 (2006).
- 39. Toskovic, O. Brave upside down world-Does looking between the legs elongate or shorten the perceived distance? *Psihologija* 43, 21-31 (2010)
- 40. Harris, L. & Mander, C. Perceived distance depends on the orientation of both the body and the visual environment. *J Vision* 14, 17 (2014).
- Torok, A. et al. Up, down, near, far: An online vestibular contribution to distance judgment. PLoS ONE 12(1), e0169990, https://doi. org/10.1371/journal.pone.0169990 (2017).
- 42. Scotto Di Cesare, C., Sarlegna, F. R., Bourdin, C., Mestre, D. R. & Bringoux, L. Combined influence of visual scene and body tilt on arm pointing movements: Gravity matters! *PLoS One* **9**, e99866 https://doi.org/10.1371/journal.pone.0099866 PMID: 24925371 (2014).
- 43. Villard, E., Tintó Garcia-Moreno, F., Peter, N. & Clément, G. Geometric visual illusions in microgravity during parabolic flight. NeuroReport 16, 1395–1398 (2005).
- 44. Clément, G., Skinner, A. & Lathan, C. Distance and size perception in astronauts during long-duration spaceflight. *Life* 3, 524–537 (2013).
- 45. Clément, G., Fraysse, M.-J. & Deguine, O. Mental representation of space in vestibular patients with otolithic or rotatory vertigo. Neuroreport 20, 457–461 (2009).
- 46. Paloski, W. H. *et al.* Risk of sensory-motor performance failures affecting vehicle control during space missions: A review of the evidence. *J Gravit Physiol* **15**(2), 1–29 (2008).

Acknowledgements

This research was funded by the European Space Agency and the Centre National d'Etudes Spatiales. We would like to thank Novespace and University of Caen for their help with experiment preparation.

Author contributions

G.C., A.B., N.L., D.S., L.L., and A.Z. contributed to study design, data collection, and data analysis. G.C. wrote the manuscript with input from all authors.

Competing interests

The authors declare no competing interests.

Additional information

Correspondence and requests for materials should be addressed to G.C.

Reprints and permissions information is available at www.nature.com/reprints.

Publisher's note Springer Nature remains neutral with regard to jurisdictional claims in published maps and institutional affiliations.

Open Access This article is licensed under a Creative Commons Attribution 4.0 International License, which permits use, sharing, adaptation, distribution and reproduction in any medium or format, as long as you give appropriate credit to the original author(s) and the source, provide a link to the Creative Commons license, and indicate if changes were made. The images or other third party material in this article are included in the article's Creative Commons license, unless indicated otherwise in a credit line to the material. If material is not included in the article's Creative Commons license and your intended use is not permitted by statutory regulation or exceeds the permitted use, you will need to obtain permission directly from the copyright holder. To view a copy of this license, visit https://creativecommons.org/licenses/by/4.0/.

© The Author(s) 2020