SCIENTIFIC REPORTS

natureresearch

There are amendments to this paper

OPEN

Arbuscular mycorrhizal fungi promote the growth of plants in the mining associated clay

Ziheng Song^{1,2}, Yinli Bi^{1,2*}, Jian Zhang, Yunli Gong¹ & Huihui Yang¹

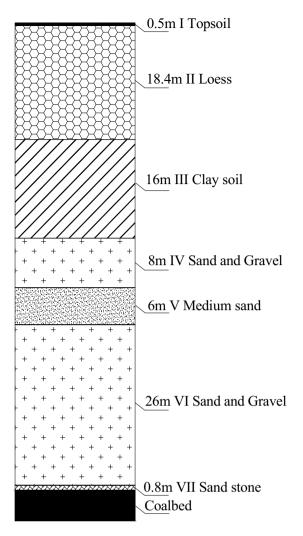
It is urgent to restore the ecological function in open-pit mining areas on grassland in Eastern China. The open-pit mines have abundant of mining associated clay, which is desirable for using as a soil source for ecological restoration. The mining associated clay in Hulunbuir district, Inner Mongolia was selected and mixed with a sandy soil at a ratio of 1:1 (S_C soil). Also, effects of arbuscular mycorrhizal fungi (AMF) inoculation on soil functions were studied. The aboveground and underground biomass of maize in S_C soil was 1.49 and 2.41 times higher than that of clay soil, respectively. In the topsoil and S_C soil, the growth hormone (IAA) and cytokinin (CTK) levels of maize were higher than that of clay, while abscission acid (ABA) levels were lower. The inoculation with AMF could significantly improve the biomass of maize and enhance the stress resistance of plants. Through structural equation model (SEM) analyses, it was found that the soil type and AMF inoculation had the most direct impact on maize growth and biomass content. These finds extend our knowledge regarding a low-cost method for physical and biological improvement of mining associated clay, and to provide theoretical support for large-scale application in the future.

Coal is one of the main energy sources in China, but coal mining can be harmful to environment, especially the open-pit mining has a direct impact on the environment¹⁻³. The dump soil area generated by opencast mining leads to serious disturbance of soil layer structure⁴. Open-pit stripped materials contain thick associated clay layers, which can be utilized as resources to alleviate the problem of surface soil barrenness in mining areas. Anikwe⁵ found that adding rice husks into soil improved the clay permeability, soil aeration, and microbial activity. It was proposed that mixing sand and clay can effectively reduce soil compaction and improve the nutrient availability of clay particles⁶. Tahir⁷ found that microorganisms inoculated in soil were more likely to adhere to clay particles, thus efficiently and sustainably promoting soil functions. The associated clay has high content of organic matters and strong capacity of water-holding. However, it has low nutrient availability, thus it is not suitable for crop planting.

Arbuscular mycorrhizal fungi (AMF) are soil microorganisms, which are capable of forming potential symbiotic relationships with the roots of host plants^{8,9}. Mycorrhizal mycelium can enhance the absorption range of roots and improve the resistance of plants to external stress^{8,10–13}, especially in the environment of high-pressure open-pit mines, they can promote plant growth and improve the vegetation recovery in the mine reclamation area¹⁴. Compared with inoculation of arbuscular mycorrhizal fungi (AMF) into topsoil, inoculation of AMF into clay can better promote plant growth and increase nutrient availability^{15,16}. As a biological modifier, AMF can effectively improve soil structure and promote plant growth under both normal and stressed conditions^{17,18}. AMF can also affect the root morphology of plants, enhance the ability of root branching, expand the absorption range of root, and thus increase the absorption of water and nutrients^{19,20}. In addition, AMF can effectively increase the absorption and utilization of mineral nutrients by plants^{21,22}.

Excessive clay content in mining-associated clay can inhibit plant growth, and the stress of clay on plants can be reduced by changing soil properties. The stress resistance of plants can be increased by inoculating AMF. In order to make efficient use of the associated clay in the open-pit mining, this study adopted a 1:1 ratio of sand and inoculated mycorrhizal to solve problems of low survival rate of plants and inability to directly utilize associated clay in tended to develop a low-cost method for physical and biological

¹State Key Laboratory of Coal Resources and Safe Mining, College of Geoscience and Surveying Engineering, China University of Mining and Technology (Beijing), Beijing, 100083, P.R. China. ²These authors contributed equally: Ziheng Song and Yinli Bi. *email: ylbi88@126.com





			Particle size		Water holding	Available N	Available P	bacteria	fungus	
soil	pН	EC (μ S cm ⁻¹)	Sand (%)	Silt (%)	Clay (%)	capacity(%)	$(mg kg^{-1})$	(mg kg ⁻¹)	cfu g ⁻¹	
Top soil	7.52	237	35.5	21.7	42.8	35.23	124.37	13.71	$5.4 imes10^5$	1700
Clay soil	7.8	287	0	1.9	98.1	46.54	86.9	17.04	200	0
Sandy soil	7.23	0.08	97.6	2.4	0	23.51	14	4.95	$3.2 imes 10^5$	100

Table 1. Selected initial physico-chemical properties of sandy soil, clay soil, and top soil used in this study.

improvement of mining associated clay, and to provide theoretical support for large-scale application and promotion in the future.

Materials and Methods

Soil and materials. The clay used in the experiment was collected from an open-pit mine in a grassland of Eastern China (Hulunbuir district, Inner Mongolia). The study area contains seven layers of overlying rock and soil. The geological profile is shown in Fig. 1. The first layer (layer I in Fig. 1) is topsoil with a maximum thickness of 0.5 m. The second layer (layer II) is loess with a thickness of 18.4 m. The third layer (layer III) is clay with a thickness of 16 m. The fourth layer (layer IV) is sandy gravel layer with a thickness of 8 m. The fifth layer (layer V) is medium sand with a thickness of 6 m. The sixth layer (layer VI) is sand gravel with a thickness of 26 m. The seventh layer (layer VII) is sandstone with a thickness of 0.8 m. Since the layers below layer III are composed of hard rocks which are not suitable for studying as surface soil, only Layer III (Clay) was chosen as the research object for analyzing its feasibility as a substitute material for topsoil. The basic index of soil is listed in Table 1. The sandy soil used in the experiment was collected from a river near the open-pit mine.

Experimental design. The air-dried topsoil, clay soil, and sandy soil were sifted through a 2 mm sieve to remove plant residues and large particulate matter. Four soil types were used: topsoil, clay soil, sandy soil, and a

Treatment	Soil treatment	AMF	Denoted	
М	Top soil		Top soil + M	
	Clay soil	E mosseae	Clay soil + M	
	Sandy soil	inoculum	Sandy soil + M	
	Clay soil + sandy soil (1:1 W/W)		S_C soil + M	
СК	Top soil		Top soil	
	Clay soil	sterilized	Clay soil	
	Sandy soil	F. mosseae	Sandy soil	
	Clay soil + sandy soil (1:1 W/W)	moculum	S_C soil	

Table 2. Experimental Design.

mixture of clay soil and sandy soil at a ratio of 1:1 (W/W, denoted as S_C soil) (Table 2). In order to reduce the influence of soil indigenous soil borne microorganisms in different soils on the experimental results, all soils were sterilized at 121 °C and 100 kPa for 2 h At the beginning of the experiment, a mixed matrix was evenly stirred and packed into a plastic pot with a dimension of 19 cm (height)*20 cm (diameter of pot mouth)*16 cm (diameter of pot bottom), 5 kg for each basin. At the same time, inoculation (M) and non-inoculation (CK) were designed for each soil substrate. A total of 8 treatments, each with three replicates, were carried out in a sunlight greenhouse in the Microbial Reclamation Laboratory of China University of Mining and Technology (Beijing) with an average diurnal temperature range of 18–30 °C.

For using the soils for planting, full-grained maize seeds (variety Pinnuo 28) were selected. They were soaked in a solution of 10% H₂O₂ for 10 minutes and incubated at 25 °C for 24 h. Then they were sowed in a pot and buried in a hole with a depth of 3–5 cm (1 seed per hole, 3 seeds per pot). Before planting, the soil was watered to the maximum water holding capacity. After 24 hours of natural water balance, nutrient solution was added to adjust the concentration of N and P to 150 g/kg and 45 g/kg, respectively. The AMF inoculum, provided by the Institute of Plant Nutrition and Resources, Beijing Academy of Agriculture and Forestry Sciences, consisted of spores (1610 spores per 100 g of soil), external mycelium, and mycorrhizal root fragments (90% mycorrhizal colonization rate). The seeds in the AM treatment were simultaneously given 50 g of *Funneliformis mosseae* (*F. mosseae*) inoculum per hole, and the seeds in the CK treatment were given 50 g of sterilized *F. mosseae* inoculum per hole. Only one plant per hole remained at the three-leaf stage. After sowing, the plant was placed in a greenhouse for cultivation with natural light. Only one plant per pot remained at the trifoliate stage. The water content was adjusted to 60% of the maximum moisture content every 5 days, and the planting time is 60 days.

Determination of Indicators and methods. Maize was harvested after 60 days of planting. The abundance of AMF hyphae in the soil is typically measured using the modification by Miller *et al.*²³, briefly, extracted the hyphae from a 5 g soil of each sample by stirring it into 90 mL of 20 g/L sodium hexametaphosphate on a stir plate, suction filtering subsample through filter paper ($1.2 \mu m$ mesh), staining overnight with trypan blue, and quantifying AMF hyphal abundance using the gridline intercept method at 400x magnification. Maize biomass and plant hormones were calculated. Endogenous plant hormones IAA, CTK, ABA were determined by ELISA with enzyme-labeled kit produced by the Shanghai-based Immunity Company. Specific methods are described in Bi *et al.*²⁴.

Fifteen root segments were randomly (1.5 cm length) selected in each treatment and stained with 0.05% trypan blue²⁵. The equation of mycorrhizal colonization rate is as follows.

$$MCR = MR/TR \times 100\%$$
(1)

where MCR is mycorrhizal colonization rate, MR is the number of mycorrhizal root segments, TR is the total number of root segments.

The mycorrhizal responsiveness was defined as improvement of biomass in this study. The equation of percentage increase in plant biomass in response to mycorrhizal colonization is as follows.

$$MR = (TBI - TBN)/TBI \times 100\%$$
⁽²⁾

where MR is the mycorrhizal responsiveness, TBI is the total biomass of inoculated maize, TBN is the total biomass of non-inoculated maize.

Soil samples were collected from the top 10 cm of the profile with a spiral drill (diameter 35 mm). Three soil cores were collected from each pot and combined into one sample. Plant residues in the soil were separated with hands. After separation, soil samples were placed in plastic bags for analyzing soil enzyme activity before being stored at 4 °C. A method described by Wu *et al.*²⁶ was used to determine the soil urease activity. Briefly, soil samples were incubated with 10% urea solution at pH 7.1 at 37 °C for 24 h, and then phenol sodium hypochlorite solution was added. After proper dilution using ultrapure water, quantitative analysis of ammonium concentration was performed with a spectrophotometer (Leng Guang Tech 752sp, CHN) by reading the absorbance at 578 nm. The activity of acid phosphatase in soils was determined by a method developed by Tabatabai²⁷. The pH of acid phosphatase was 6.5, the pNP(p-nitrophenol) released from phosphatase was colorimetrically determined by reading the absorbance at the wavelength of 400 nm, and the enzyme activity was expressed as the amount of p-nitrophenol produced per gram of soil.

	Mycorrhizal infection rate %	Mycelium density m g ⁻¹	above-ground biomass g plant ⁻¹	underground biomass g plant ⁻¹	Mycorrhizal responsiveness %	
Top soil	0	0	$11.07 \pm 1.1b$	$1.58\pm0.04b$	29.45	
Top soil + M	$83\pm 3a$	3.61±0.11a	$14.2 \pm 0.22a$	$2.17 \pm 0.13a$	29.45	
Sandy soil	0	0	8.17±0.27 cd	$0.94 \pm 0.13 cd$	25.48	
Sandy soil + M	$83\pm 3a$	$3.88 \pm 0.09a$	10.16±0.84bc	$1.27\pm0.07c$	23.40	
Clay soil	0	0	$7.08 \pm 0.59d$	$0.7\pm0.06d$	11.85	
Clay soil + M	$80\pm 2a$	$1.54 \pm 0.21b$	7.86±0.34bcd	$0.82 \pm 0.05c$	11.85	
S_C soil	0	0	$10.57\pm0.45b$	$1.61\pm0.07b$	34.83	
S_C soil + M	$83\pm 3a$	$3.79 \pm 0.13a$	$14.25 \pm 0.8a$	$2.17 \pm 0.14a$		

Table 3. Effects of different treatments on plant biomass.

Statistical analysis. In this study, SAS 9.0 statistical software was used to analyze the variance of the experimental data, with a significant level of 5%. Drawing was conducted by using R^{28} .

Results

Effects of AMF on plant growth in different soils. The amount of biomass in different soils was in a range of 7.76 g to 16.42 g, with Clay Soil being the lowest at 7.76 g, while S_C Soil-M being the highest, at 16.42 g (Table 3). The order of both aboveground biomass and underground biomass was S_C soil > Top soil > Sandy soil > Clay soil. The contents of biomass in Top soil and S_C soil were significantly higher than that in Clay soil and Sandy soil (P < 0.05). The aboveground and underground biomass in S_C soil were 1.49 and 2.41 times of that in Clay soil, respectively. After inoculation, the mycelium infection rate was higher than 80%, and the mycelium density in Clay soil + M was the lowest at 1.54 m/g, which was significantly lower than that in Top soil + M, Sandy soil + M, and S_C soil + M. The inoculation significantly increased the amount of biomass in Top soil, S_C soil, and Sandy soil, and the above-ground part increased by 28.3%, 34.8%, and 24.4%, respectively, while the underground part increased by 29.45% in Top soil. There was no notable increase of maize biomass by inoculation in Clay soil, and the mycorrhizal responsiveness in Clay soil was only 11.85%.

Values are means \pm standard deviation of triplicate measurements. Mean values with the same letter are not significantly different among treatments at the 5% level.

Effect of AMF on soil enzyme activity. Urease produces ammonia as one of the nitrogen sources for plants, and it can be used to characterize the nitrogen status of soil. For evaluating the strength of phosphorus bioconversion in soil, phosphatase activity can be used as an index, since acid phosphatase can accelerate the dephosphorization of organophosphorus.

The activities of urease and acid phosphatase in S_C soil were not significantly different from that in Top soil (Fig. 2). While the activities of urease and acid phosphatase in Clay soil was significantly lower than that in Top soil. The content of urease in Sandy soil was not significantly different from that in Top soil, but the content of acid phosphatase was significantly lower than that in Top soil. The lowest urease activity was $51.48 \mu g NH_4 - N/g/24 h$ in Sandy Soil treatment and 98.14 µg NH₄-N/g/24 h in Top soil-M treatment. In CK groups, the order of urease activity in soil was Top soil > S_C soil > Sandy soil > Clay soil. The urease activities of Top soil, S_C soil, and Sandy soil were significantly higher than that of Clay soil. After inoculation, urease activities of Top soil, Clay soil, and S_C soil were significantly higher than those in non-inoculated soil. The urease activities of Top soil and S_C soil increased by 28.6% and 20.56% after inoculation. The lowest acid phosphatase activity was 0.45 mol PNP/g/h while the highest was 0.93 mol PNP/g/h for Top Soil -M. There was no significant difference in the activity of acid phosphatase between different soil types, but all soil types were significantly higher than that of Sandy soil (P < 0.05). Similar to the soil urease activity, the acid phosphatase activity in Clay soil was significantly lower than that in other soil types. Compared with non-inoculation, acid phosphatase activity in Top soil, S_C soil, and Sandy soil was significantly increased by inoculation, which was 38.6%, 46.9%, and 30.2%, respectively. However, there was no notable change of acid phosphatase activity in Clay soil, which only increased by 8% after inoculation.

Effects of AMF on plant hormone levels in different treatments. Compared with three endogenous hormone levels (Fig. 3) in maize roots, the different soil types have significant effects on IAA, CTK and ABA. Plant biomass was positively correlated with IAA and CTK, and negatively correlated with ABA. Top soil and S_C soil had the highest IAA, CTK content and the lowest ABA content. Top soil and S_C soil had 1.32 times and 1.35 times of IAA content as many as Clay soil. CTK also had a similar pattern, showing that Top soil and S_C soil had higher contents of CTK than Sandy soil and Clay soil. In Top soil, the contents of IAA and CTK after inoculation increased by 22.2% and 5.4%, respectively, while ABA was inhibited by 24.7% after inoculation.

Multiple factors accounting for plant biomass. We established a structural equation model (SEM) to evaluate the direct and indirect effects of multiple drivers on plant biomass (Fig. 4). An important function of SEM is to partition the direct and indirect effects that variables might have on each other. Our model could explain 88% of the variation in plant biomass. Soil type and inoculation of *F. mosseae* could directly affect the biomass, and also indirectly affect it by affecting the activities of urease and phosphatase. Soil type and inoculation

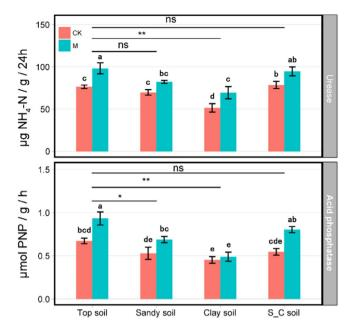


Figure 2. Soil enzyme activities of different soil types and treatments. Values are means \pm standard deviations of triplicate measurements. Mean values with the same letter are not significantly different among treatments at the 5% level.

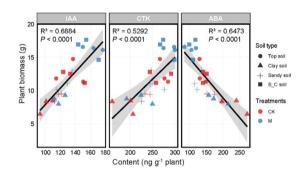


Figure 3. Plant Hormone Levels in Different Treatments of different soil types and treatments.

.....

of *F. mosseae* had direct effects on biomass. Another important function of SEM is to assess the intensity of the (direct and indirect) effects of these multi-drivers. We calculated the standardized direct, indirect, and total effects. In terms of total effects, soil type was the most important positive factor affecting plant biomass, followed by *F. mosseae* inoculation.

Discussion

Improving mining associated clay properties by mixing sand soil. Due to the urgent need of soil reconstruction in the special environment of open-pit mines, it is important to use the associated clay as a topsoil replacement. Enzymes activities are considered as important "sensors" for microbial population and for soil chemical and physical conditions²⁹. The importance of microbial enzymes in an ecosystem has been extensively demonstrated and therefore microbial enzymes activities have been used to test the effects of different treatments on soil quality^{30–33}. The improved enzyme activity of soils is largely due to the increasing of organic matter in the soils. For example, Akhtar et al.³⁴ found that the activities of urease and phosphatase in the soil increased significantly after covering the silty clay with straw, because the straw mulching became a substrate for soil enzymes³⁵. Innangi *et al.*³⁶ found that the soil urease activity increased during the mineralization of organic matter by using olive fruit residue to improve the soil. However, it is not practical to use organic matter for improving soils at a large-scale soil reconstruction in areas with open-pit dumps. In this current study, we found that the soil urease and acid phosphatase activities can be increased by mixing a widely available sandy clay with pure clay, urease activities in S_C soil is 1.52 times and 1.12 times of that in clay soil and sandy soil, respectively. The activity of phosphatase shows a similar pattern, which is S_C soil higher than clay soil and sandy soil. Urease activity is highest in top soil, then in S_C soil, which is in agreement with previous studies, because the topsoil contained the highest content of organic matters compared with other soil types. The acid phosphatase in clay is 0.45 µmol PNP/g/h, which lower than that in other treatments, which is related to the low biomass of underground part of corn, because the enhancement of rhizosphere acid phosphatase activity can be directly produced by plant roots

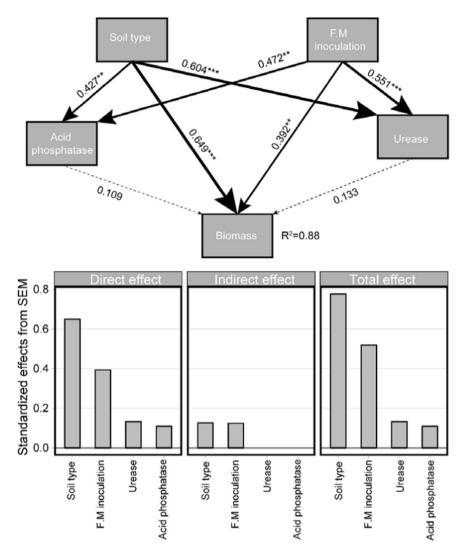


Figure 4. A structural equation model showing the direct and indirect effects of soil type, treatment, acid phosphatase, and urease on the plant biomass. Solid and dashed arrows indicate significant and nonsignificant relationships, respectively. The width of the arrows is proportional to the strength of the path. R² denotes the proportion of variance. Standardized effects (total, direct, and indirect effects) are derived from the structural equation model. The hypothetical model fits our data well: $\chi 2 = 1.37$, P = 0.50, df = 2, GFI = 0.98, and RMSEA = 0.00.

or indirectly by stimulating microorganisms³⁷. Water content also has an effect on soil enzyme activities. Zhang *et al.*³⁸ reported that urease and phosphatase activities in alternate wetting and drying environments with relative drying conditions are higher than those in continuous immersion conditions. In the current study, the yield of corn in clay was the lowest. Although clay has excellent water-holding and nutrient-storage capacities, it will lead to difficulties in transporting water and nutrient when its content is too high, resulting in the poor development of root system. As a result, we adjusted the clay to 60% of its maximum water holding capacity. For the S_C soil, it had a good balance between water retention and nutrient transportation, so urease and acid phosphatase activities in S_C soil were higher than that in clay or sand.

Improving mining associated clay matrix by inoculating AMF. Taher³⁹ investigated the growth of plants with AMF in tailings of coal mining areas. They found that plants could grow larger through the interaction with fungal communities regardless of soil types. Our current study also found that AMF can effectively increase the plant biomass when water content decreased and soil type changed. In addition, Taher¹⁴ found that the growth rate of trees in mining area was significantly slower than that in natural area, and colonizing trees with AMF could enhance the adaptability of trees to the mining environment. Also, AMF might promote plant growth in the case of drought or soil compaction

Inoculation can improve the enzyme activity in soil and alleviate the stress of mining associated clay, this is consistent with our research results, after AMF inoculation, urease activity in Top soil, Sandy soil, S_C soil and Clay soil increased by 28.6%, 17.8%, 34.6% and 20.6% respectively. AMF is interrelated with most plant

speciation⁴⁰, the contribution rates of mycorrhiza in Top soil, Sandy soil, Clay soil, S_C soil are 29.45%, 25.48%, 11.85%, 34.83%, respectively, so it can be a key factor in the ecological reclamation of mining areas. AMF improves the effectiveness of P and N⁴¹, as well as other nutrients such as micronutrientsfor plant growth, and also promotes the absorption of fertilizer by plants⁴², this is also the same as our results, the biomass of plant roots increased by 17~37% after AMF inoculation. In this study, we found that AMF inoculation could improve the biomass of plants with varied degree of improvement at different soil conditions. The biomass of maize in pure clay was the lowest. Although the biomass in pure clay was significantly improved by AMF inoculation, the mycelium density and biomass in pure clay were lower than those in other soil types. It might be ascribed to the limited spread of mycelium in clay. This study may suffer the following limitations because we used the autoclaved soil is to mitigate the impacts of soil indigenous soil borne microorganisms to get a causal relationship between adding Arbuscular mycorrhizal fungi (*F. mosseae*) and plant growth. While the autoclave process may also alter soil physiochemical properties, thus we adjusted the soil nutrients to the same level before carried out plant growth experiments to minimize the potential impacts. Nevertheless, we suggested more filed studies were needed to give more a robust evidence. However, in other soil types, mycelia could spread well and increase the adsorption of nutrients by plants.

Effects of different treatments on physiological and biochemical characteristics of plant

growth. Seleiman et al.⁴³ planted corns in silty clay (silty clay 41.9%, clay 42.5%, fluvial, lacustrine) and sandy soil (silty clay 4.6%, clay 6.8%, marine), and found that silty clay produced a high yield of maize. The mining associated clay used in this current study was a kind of heavy clay (silt content 0%, clay content 98.1%), and the yield was even lower than that of sandy soil. Therefore, we hypothesized that the high clay content in clay soil could cause stress on plant growth, resulting in a decline in yield. To confirm our hypothesis, we analyzed the plant hormones. Plant hormones (plant growth regulators) are compounds that function at very low concentrations to regulate various cellular processes and plant responses to changes in environment^{44,45}. Among them, ABA is the key hormone that regulates the response of plants to abiotic stress⁴⁶. The IAA content of maize in Clay soil is 75.37% of that in Top soil, indicating that plant growth is under stress, and IAA and CTK have been considered to be related to plant yield and productivity^{47,48}. Our results are consistent with previous studies. The level of IAA and CTK in topsoil and S_C treatment was higher than that in clay and sand treatment. Meanwhile, the biomass of maize in Top soil was 1.62 times of that in Clay soil, and that of S_C soil was 1.56 times of that in Clay soil. Some studies have suggested that in the case of insufficient water in plants, cell dehydration leads to a decrease in IAA level⁴⁹ and an increase in ABA⁵⁰. Therefore, the levels of IAA and CTK hormones in sandy soil will be reduced and ABA content will be increased. In this study, we found that that with time clay was drying out and cracking. No cracking were found in the top soil and the S_C treatment.

In this current study, we found that AMF inoculation could alleviate plant hormone imbalance caused by different soil types, by significantly increase the levels of IAA and CTK, reduce the ABA level of maize roots, and significantly increase the biomass of maize. This result is in agreement with previous reports that inoculation with AMF has a tendency to increase plant hormone levels (auxin, cytokinin)⁵¹, and the IAA, CTK, and other plant hormones released by AMF inoculation can contribute to plant growth³⁹. In our study, we found that the IAA of plants in clay increased by 17.26% after AMF inoculation, indicating that AMF inoculation can alleviate this stress and promote the growth of plants at the same time. In addition, AMF not only provides mineral nutrition for plants to exchange carbon assimilates, but also alters the homeostasis of plant hormones. Based on results from previous studies by others and our current results, we believe that AMF can alleviate plant stress and promote plant growth.

Conclusion

Our study represents the first attempt to improve the mining associated clay in grassland open-pit mines in eastern China. We found that mixing sandy soil with clay could promote the activity of soil enzymes and significantly increase the yield of maize compared with pure clay. SEM analysis showed that the main factor affecting maize biomass was soil type, followed by inoculation of *F. mosseae*. After inoculation with AMF, the yield of maize was increased, the stress resistance of maize was enhanced, and also increased the activity of soil enzymes. AMF could also act as biological improvers in mining associated clay. The excessive clay content in clay resulted in stress on plant growth, decrease of soil enzyme activity, decrease of IAA and CTK levels, increase of ABA levels, and lowered the biomass of both above-ground and underground parts of plants. Mixing clay and sandy soil at a ratio of 1:1 could alleviate the stress on plants and increase the plant biomass and soil enzyme activities to a level similar to that of top soil. We believe that mixing mining associated clay soil with sandy soil can effectively improve the mining associated clay soil quality. And AMF inoculation can further promote plant growth.

Received: 7 June 2019; Accepted: 29 January 2020; Published: 14 February 2020

References

- 1. Hendrychová, M. *et al.* Soil properties and species richness of invertebrates on afforested sites after brown coal mining. *Restor. Ecol.* **20**, 561–567 (2012).
- 2. Ngugi, M. R. *et al.* Soil moisture dynamics and restoration of self-sustaining native vegetation ecosystem on an open-cut coal mine. *Restor. Ecol.* **23**, 615–624 (2015).
- 3. Shi, P. L. *et al.* The response of soil bacteria communities to mining subsidence in the west China aeolian sand area. *Appl. Soil. Ecol.* **121**, 1–10 (2017).
- 4. Wang, J. M. *et al.* Changes in carbon sink value based on RS and GIS in the Heidaigou opencast coal mine. *Environ. Earth Sci.* **71**, 863–871 (2014).
- Anikwe, M. A. N. Amelioration of a heavy clay loam soil with rice husk dust and its effect on soil physical properties and maize yield. Bioresource Technol. 74, 169–173 (2000).

- Pal, S. et al. Influence of clay concentration, residue C/N and particle size on microbial activity and nutrient availability in clayamended sandy soil. J. Soil Sci. Plant Nut. 16(2), 350–361 (2016).
- Tahir, S. et al. Clay addition to sandy soil-Influence of clay type and size on nutrient availability in sandy soils amend with residues differing in C/N ratio. Pedosphere 27(2), 293–305 (2017).
- Abdallah, E. F. et al. Enhancing growth performance and systemic acquired resistance of medicinal plant Sesbania sesban (L.) Merr using arbuscular mycorrhizal fungi under salt stress. Saudi J. Biol. Sci. 22(3), 274–283 (2015).
- 9. Harley, J. L. et al. Mycorrhizal symbiosis. Q. Rev. Biol. 3(3), 273-281 (2013).
- 10. Fillion, M. *et al.* Increasing phosphorus removal in willow and poplar vegetation filters using arbuscular mycorrhizal fungi. *Ecol. Eng.* **37**(2), 199–205 (2011).
- Pavithra, D. et al. Arbuscular mycorrhizal fungi inoculation enhances drought stress tolerance of plants. Groundwater Sustain Dev., https://doi.org/10.1016/j.gsd.2018.03.005. (2018)
- 12. Rao, A. V. et al. Influence of mycorrhizal fungi on the growth of different tree species and their nutrient uptake in gypsum mine spoil in India. Appl. Soil. Ecol. 17(3), 279–284 (2001).
- 13. Zhao, R. *et al.* Arbuscular mycorrhizal fungi affect the growth, nutrient uptake and water status of maize (Zea mays, L.) grown in two types of coal mine spoils under drought stress. *Appl. Soil Ecol.* **88**(88), 41–49 (2015).
- Taheri, W. I. *et al.* Adaptation of Liquidambar styraciflua to coal tailings is mediated by arbuscular mycorrhizal fungi. *Appl. Soil Ecol.* 48, 251–255 (2011).
- 15. Paola, A. et al. Short term clay mineral release and re-capture of potassium in a Zea mays field experiment. Geoderma 264, 54-60 (2016).
- 16. Takaya, C. A. *et al.* Phosphate and ammonium sorption capacity of biochar and hydrochar from different wastes. *Chemosphere* **145**, 518–527 (2016).
- 17. Rabie, G. H. *et al.* Role of bioinoculants in development of salt-tolerance of Vicia faba plants under salinity stress. *Afr. J. Biotechnol.* 4, 210–222 (2005).
- Cho, K. et al. Mycorrhizal symbiosis and response of sorghum plants to combined drought and salinity stresses. J. Plant Physiol. 163, 517–528 (2006).
- 19. Aroca, R. *et al.* Arbuscular mycorrhizal symbiosis influences strigolactone production under salinity and alleviates salt stress in lettuce plants. *J. Plant Physiol.* **170**, 47–55 (2013).
- Ahanger, M. A. *et al.* Arbuscular Mycorrhiza in crop improvement under environmental stress. In: Ahmad, P. & Rasool, S. (Eds.). In: Emerging Technologies and Management of Crop Stress Tolerance, vol. 2. Academic Press, USA, pp. 69–95, ISBN-13: 978-0128008751 (2014).
- Neumann, E. et al. Does the presence of arbuscular mycorrhizal fungi influence growth and nutrient uptake of a wild-type tomato cultivar and a mycorrhiza-defective mutant, cultivated with roots sharing the same soil volume? New Phytol. 166, 601–609 (2005).
- 22. Hart, M. M. *et al.* Using arbuscular mycorrhizal fungi to improve the nutrient quality of crops; nutritional benefits in addition to phosphorus. *Sci. Hortic.* **148**, 206–214 (2012).
- 23. Miller, R. W. et al. Heavy metals in crops as affected by soil types and sewage sludge rates. Commun. Soil Sci. 26, 703-711 (1995).
- 24. Bi, Y. *et al.* Arbuscular mycorrhizal fungi alleviate root damage stress induced by simulated coal mining subsidence ground fissures. *Sci. Total Environ.* **652**, 398–405 (2018).
- Phillips, J. M. et al. Improved procedures for clearing roots and staining parasitic and vesicular-arbuscular mycorrhizal fungi for rapid assessment of infection. Trans. Br. mycol. soc 55(1), 158–161 (1970).
- Wu, W. et al. Inorganic phosphorus fertilizer ameliorates maize growth by reducing metal uptake, improving soil enzyme activity and microbial community structure. Ecotox. Environ. Safe. 143, 322–329 (2017).
- 27. Tabatabai M. A. et al. Use of p-nitrophenyl phosphate for assay of soil phosphatase activity, Soil Biol. Biochem. 1301-307 (1969).
- R Core team, A Language and Environment for Statistical Computing; R Foundation for Statistical Computing: Vienna, Austria., http://www.R-project.org (2017).
- 29. Burns, R. G. *et al.* Soil enzymes in a changing environment: current knowledge and future directions. *Soil Biol. Biochem.* **58**, 216–234 (2013).
- Bowles, T. M. et al. Soil enzyme activities, microbial communities, and carbon and nitrogen availability in organic agroecosystems across an intensively-managed agricultural landscape. Soil Biol. Biochem. 68, 252–262 (2014).
- Criquet, S. et al. Effects of organic and mineral amendments on available P and phosphatase activities in a degraded Mediterranean soil under short-term incubation experiment. Soil Tillage Res. 98, 164–174 (2008).
- 32. Marcote, I. *et al.* Influence of one or two successive annual applications of organic fertilisers on the enzyme activity of a soil under barley cultivation. *Bioresour. Technol.* **79**, 147–154 (2001).
- Ninh, H. T. et al. Organic amendment effects on potato productivity and quality are related to soil microbial activity. Plant Soil 386, 223–236 (2015).
- Akhtara, K. Changes in soil enzymes, soil properties, and maize crop productivity under wheat straw mulching in Guanzhong, China. Soil Till. Res. 182, 94–102 (2018).
- 35. Martens, D. A. *et al.* Production and persistence of soil enzymes with repeated addition of organic residues. *Soil Sci.* **153**, 53–61 (1992).
- 36. Innangi, M. et al. Effects of olive pomace amendment on soil enzyme activities. Appl Soil Ecol 119, 242-249 (2017)
- George, T. S. et al. Phosphatase activity and organic acids in the rhizosphere of potential agroforestry species and maize. Soil Biol. Biochem. 34, 1487–1494 (2002).
- Zhang, J. et al. Influence of water potential and soil type on conventional japonica super rice yield and soil enzyme activities. J. Integr. Agr. 16(5), 1044–1052 (2017).
- Taheri, W. I. et al. Adaptation of plants and arbuscular mycorrhizal fungi to coal tailings in Indiana. Appl. Soil Ecol. 45, 138–143 (2010).
- 40. Smith S. E. Mycorrhizal Symbiosis, 3rd ed. Elsevier (2008).
- 41. Govindarajulu, M. et al. Nitrogen transfer in the arbuscular mycorrhizal symbiosis. Nature 435, 819-823 (2005).
- 42. Cozzolino, V. *et al.* Impact of arbuscular mycorrhizal fungi applications on maize production and soil phosphorus availability. *J. Geochem. Explor.* **129**, 40–44 (2013).
- Seleiman, F. M. et al. Maize productivity, heavy metals uptake and their availability in contaminated clay and sandy alkaline soils as affected by inorganic and organic amendments. Chemosphere 204, 514–522 (2018).
- 44. Fahad, S. et al. Phytohormones and plant responses to salinity stress: a review. Plant Growth Regul. 75, 391-404 (2015).
- 45. Wani, S. H. Phytohormones and their metabolic engineering for abiotic stress tolerance in crop plants. Crop J. 4, 162–176 (2016).
- 46. Kazan, K. Diverse roles of jasmonates and ethylene in abiotic stress tolerance. Trends Plant Sci. 20, 219-229 (2015).
- 47. Busov, V. B. et al. Genes for control of plant stature and form. New Phytol. 177, 589-607 (2008).
- 48. Ciura, J. et al. Phytohormones as targets for improving plant productivity and stress tolerance. J. Plant Physiol. 229, 32-40 (2018).
 - Waqas, M. *et al.* Endophytic fungi produce gibberellins and indoleacetic acid and promotes host-plant growth during stress. *Molecules* 17(9), 10754–10773 (2012).
 - Kaushal, M. Plant-growth-promoting rhizobacteria: drought stress alleviators to ameliorate crop production in drylands. Ann. Microbiol. 66(1), 35–42 (2016).
 - 51. Fitze, D. et al. Auxins in the development of an arbuscular mycorrhizal symbiosis in maize. J. Plant Physiol. 162, 1210–1219 (2005).

Acknowledgements

This work was funded by the State Key Research Development Program of China [Grant Number 2016YFC0501106].

Author contributions

Z. Song and Y. Bi contributed equally to this work. Z. Song and Y. Bi designed experiments; Z. Song, J. Zhang and H. Yang collected soil samples; Z. Song, J. Zhang and Y. Gong carried out experiments; Z. Song and J. Zhang analyzed experimental results. Z. Song and Y. Bi wrote the manuscript.

Competing interests

The authors declare no competing interests.

Additional information

Correspondence and requests for materials should be addressed to Y.B.

Reprints and permissions information is available at www.nature.com/reprints.

Publisher's note Springer Nature remains neutral with regard to jurisdictional claims in published maps and institutional affiliations.

Open Access This article is licensed under a Creative Commons Attribution 4.0 International License, which permits use, sharing, adaptation, distribution and reproduction in any medium or format, as long as you give appropriate credit to the original author(s) and the source, provide a link to the Creative Commons license, and indicate if changes were made. The images or other third party material in this article are included in the article's Creative Commons license, unless indicated otherwise in a credit line to the material. If material is not included in the article's Creative Commons license and your intended use is not permitted by statutory regulation or exceeds the permitted use, you will need to obtain permission directly from the copyright holder. To view a copy of this license, visit http://creativecommons.org/licenses/by/4.0/.

© The Author(s) 2020