SCIENTIFIC REPORTS natureresearch

OPEN Controllable unidirectional transport and light trapping using a one-dimensional lattice with non-Hermitian coupling

Lei Du^{1,2,3}, Yan Zhang^{1*} & Jin-Hui Wu^{1*}

We propose a one-dimensional tight-binding lattice with special non-Hermitian coupling, the imaginary part of which is modulated by an effective Peierls phase arising from the synthetic magnetic field. Such a non-Hermitian lattice supports robust unidirectional transport that is reflectionless and immune to defects; it thus can serve as a frequency-selectable light filter. To achieve more applications, we further construct two well-designed structures involving this lattice, namely a heterostructure and a sandwich structure. An optical diode can be realized using the heterostructure, while tunable light trapping and reversal can be realized through phase modulations on the sandwich structure. The results in this paper may not only open up a new path for unconventional light transport but also have potential applications for optical communication.

Controllable light transport has long been an important research objective due to its significant potential in practical applications¹. In particular, unidirectional transport, which can be used to realize optical isolators and circulators, plays a key role in modern optics^{2–13}. Generally speaking, unidirectional light transport can be observed in an asymmetric hybrid system², especially via introducing the nonlinearity³⁻⁷, where the unidirectionality arises from the synergy between the asymmetry and the nonlinearity. Alternatively, unidirectional light transport can be realized in a two- or three-dimensional photonic system with topological protection⁸⁻¹². As is well known, topologically protected edge (surface) states, which are guided by synthetic gauge fields and propagate along the boundaries of systems, exhibit prominent advantages owing to their robustness, i.e., their immunity to disorders and defects. Such schemes, however, can be implemented only in two- or higher-dimensional photonic systems.

On the other hand, non-Hermitian lattices have attracted considerable research attention in recent years because they facilitate the observation of many novel phenomena that are absent in Hermitian cases, such as non-Hermitian induced delocalization in disorder lattices¹⁴⁻²¹, invisible defects and potentials²²⁻²⁴, topological phase transitions²⁵⁻²⁸, anomalous edge states^{29,30}, and non-Hermitian induced flat bands³¹⁻³⁴. More importantly, well-designed non-Hermitian lattices can serve as a powerful platform for realizing unidirectional light transport³⁵⁻⁴⁰, while common Hermitian ones require various special effects^{3,4,7-11,41,42}. For instance, unidirectional non-Hermitian induced transparency has been realized in a one-dimensional non-Hermitian lattice^{35,36}. In that work, imaginary gauge fields, which are achieved by exploiting auxiliary ring resonators with gain and loss media in different half perimeters, are introduced to obtain non-reciprocal hopping rates. Thus, waves are amplified along a propagating direction and undergo attenuation in the opposite direction. Such schemes make robust unidirectional light transport possible and may have applications in directional amplification. However, they suffer from poor tunability. Subsequently, a seminal work⁴³ demonstrated that a zigzag lattice with imaginary (non-Hermitian) next-nearest-neighbor coupling supports tunable light transport because the coupling is modulated by the effective Peierls phase; however, the transport is bidirectional so that the model lacks non-reciprocity. In this context, combining non-Hermitian induced unidirectionality with tunability may be useful for exploring more novel transport phenomena.

In this paper, we reveal that a class of non-Hermitian one-dimensional lattices can support tunable robust unidirectional transport that is reflectionless and immune to defects. Specifically, the coupling is non-Hermitian with the imaginary part being modulated by a synthetic magnetic field. We consider a well-designed dimerized

¹Center for Quantum Sciences and School of Physics, Northeast Normal University, Changchun, 130024, China. ²Beijing Computational Science Research Center, Beijing, 100193, China. ³Scuola Normale Superiore, 56126, Pisa, Italy. *email: zhangy345@nenu.edu.cn; jhwu@nenu.edu.cn

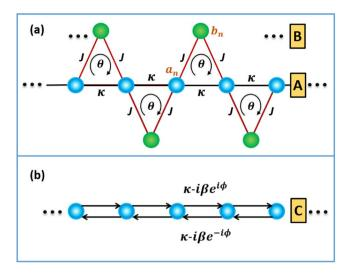


Figure 1. (a) Schematic illustration of dimerized sawtooth lattice. (b) Effective one-dimensional non-Hermitian lattice.

sawtooth lattice as a potential implementation of the non-Hermitian lattices and show that it is possible to realize by adjusting the synthetic magnetic field a frequency-selectable filter, i.e., one can select the wave number of the outgoing wave. Furthermore, we construct two structures involving the non-Hermitian lattice: a heterostructure and a sandwich structure. The former supports unidirectional transmissionless transport and thereby can be used as an optical diode. The latter can be used to realize controllable light trapping and reversal, where the trapping duration and region can be controlled readily with high efficiency.

Model and Methods

To implement the special non-Hermitian lattice, we consider a dimerized sawtooth lattice as shown in Fig. 1(a). Each unit cell comprises a main site A with on-site potential $U_{a,n}$ and an auxiliary site B with on-site potential $U_{b,n}$, where n denotes the index of the unit cells. The coupling between adjacent A and B sites (adjacent A sites) is denoted by $J(\kappa)$. Practical implementations of such a binary lattice have been demonstrated in coupled-resonator optical waveguides^{44,45}. In this paper, we consider an array of microring resonators for concreteness. Then, the real part of the potential $V_{a(b),n} = \text{Re}[U_{a(b),n}]$ denotes the resonance frequency of the nth main (auxiliary) resonator, while the imaginary part $\gamma_{a(b),n} = \text{Im}[U_{a(b),n}]$ denotes the loss or gain rate. For simplicity, we assume in the following $U_{a,n} = U_a = V_a + i\gamma_a$ and $U_{b,n} = U_b = V_b + i\gamma_b$. Let a_n and b_n denote the field amplitudes of sites A and B in the nth unit cell, respectively. Then, the evolution equations of the system under the tight-binding approximation are given by

$$i\frac{da_n}{dt} = U_a a_n + \kappa (a_{n+1} + a_{n-1}) + J(e^{i\theta}b_n + e^{-i\theta}b_{n-1}),$$
(1)

$$i\frac{db_n}{dt} = U_b b_n + J(e^{i\theta}a_{n+1} + e^{-i\theta}a_n),$$
(2)

where θ is the effective Peierls phase arising from the synthetic magnetic field. In a system of charged particles, the Peierls phase is introduced by exposing the system to an actual magnetic field. However, in the case of uncharged particles such as cold atoms and photons, the Peierls phase can be obtained by artificially engineering the synthetic magnetic field. To date, synthetic magnetic fields have been successfully created for photons with various technologies^{39,46-49}. In particular, the introduced Peierls phase can be dynamically controlled via electro-optical modulations⁴⁷ and optomechanical interactions⁴⁹.

According to the energy band theory^{50,51}, if $|U_b - U_a \pm 2\kappa| \gg J$, we approximately have

$$0 = U_b b_n + J(e^{i\theta} a_{n+1} + e^{-i\theta} a_n),$$
(3)

which implies that the auxiliary sites *B* can be eliminated adiabatically when we assume that the structure is excited in sublattice A^{43,52}. In fact, similar elimination methods have been widely used in other systems such as atomic ones^{53,54}. By substituting Eq. 3 back to Eq. 1 according to the adiabatic elimination, we attain the effective evolution equation for the sublattice A with a_n^{eff}

$$i\frac{da_{n}^{eff}}{dt} = U_{eff}a_{n}^{eff} + J_{1}a_{n+1}^{eff} + J_{2}a_{n-1}^{eff},$$
(4)

where $U_{eff} = U_a - 2J^2/U_b$ is the effective on-site potential of A, $J_1 = \kappa - J^2 e^{2i\theta}/U_b$ and $J_2 = \kappa - J^2 e^{-2i\theta}/U_b$ are the effective couplings in two opposite directions which clearly break the time-reversal symmetry. For convenience,

we removed the real part of U_{eff} by setting $V_a = 0$ because a nonvanishing real part does not deform the energy band. Note that if $V_b = 0$, the non-Hermitian couplings $\kappa - i\beta e^{\pm 2i\theta}$ with $\beta \equiv -J^2/\gamma_b$ can be obtained, the imaginary parts of which depend on the phase θ . Then, as shown in Fig. 1(b), the sawtooth lattice is equivalent to a non-Hermitian one *C* of amplitude $c_n (c_n \equiv a_n^{eff})$. This case is considerably different from common Hermitian lattices with $\kappa_{nm} = \kappa_{mn}^*$, which will be discussed in the next section. The evolution equation of the non-Hermitian lattice is given by

$$\frac{i\frac{dc_n}{dt}}{dt} = -i\gamma c_n + (\kappa - i\beta e^{i\phi})c_{n+1} + (\kappa - i\beta e^{-i\phi})c_{n-1}$$
(5)

with $\phi = 2\theta$ and $\gamma = 2\beta - \gamma_a$. Note that the Peierls phase ϕ in Eq. 5 cannot be eliminated by any gauge transformation; hence, the light transport may depend on the phase.

By assuming the solutions to Eq. 5 in the form of $c_n = Cexp(iqn - iEt)$, the energy band of the lattice can be given by

$$E(q) = 2\kappa \cos(q) - 2i\beta \cos(q + \phi) - i\gamma, \tag{6}$$

where $-\pi \le q \le \pi$ is the Bloch wave number (quasi-momentum) in the first Brillouin zone, with $-\pi < q < 0$ ($0 < q < \pi$) corresponding to a right-(left-)going wave. Clearly, the imaginary part of the energy describing the absorption or amplification can be modified by the phase ϕ , while the real part describing the dispersion relation is independent of ϕ . According to Eq. 6, the condition for lossless transport is given by the phase matching relation $q + \phi = \pm \pi$.

Using Eq. 6, one can obtain the group velocity

$$v_g = \operatorname{Re}\left(\frac{dE}{dq}\right) = -2\kappa\,\sin(q)$$
(7)

and the diffraction coefficient

$$D = -\operatorname{Re}\left(\frac{d^2E}{dq^2}\right) = 2\kappa\,\cos(q)\tag{8}$$

of a wave in the non-Hermitian lattice. Note that $\gamma = \beta = 0$ corresponds to a Hermitian lattice, while a purely dissipative optical system requires $\gamma \ge 2\beta (\gamma_a \le 0)^{43}$.

Figures 2(a-c) plot the q-space energy bands of the non-Hermitian lattice C with different values of phi, while Fig. 2(d-f) show the upper q-space energy bands focused on of the sawtooth lattice A + B for comparison. The high coincidence of band structures of the two cases proves that the adiabatic elimination used is quite reasonable when the elimination condition is met involving enough large $|U_a - U_b|$. As predicted in Eq. 6 and shown in Fig. 2, the imaginary part (especially the position of the maximum $Im(E)_{max} = 0$) may change with the phase ϕ , but the real part remains invariable. In ref. ⁴³, the imaginary part of the energy band was fixed and had two symmetric local maximums, leading to phenomena that were obviously different from ours discussed in the next section, although the relative position between the real and imaginary parts could also be controlled.

Results and Discussion

Robust unidirectional light transport. The spreading dynamics of excitations in the Hermitian and non-Hermitian lattices can be studied by examining the spatial-time evolution of the normalized field amplitude $|\rho_n(t)|^{35,36,43}$, i.e.,

$$\rho_n(t) = \sqrt{\frac{|c_n(t)|^2}{\sum_n |c_n(t)|^2}},$$
(9)

for the single-site excitation $c_n(0) = \delta_{n,0}$ and the Gaussian excitation

$$c_n(0) \propto \exp\left[-\frac{(n-n_0)^2}{w_0^2} + iq_0n\right],$$
 (10)

where n_0 , q_0 , and w_0 denote, respectively, the incident site, initial wave number and width of the Gaussian wave packet.

We consider first an uniform lattice. For single-site excitation, the incident wave include all Bloch wave numbers in the first Brillouin zone, exhibiting a ballistic propagation⁵⁵ in a common Hermitian lattice, as shown in Fig. 3(a). In Fig. 3(b), however, the incident wave exhibits unidirectional propagation with the velocity mainly corresponding to Im(E) = 0 through the non-Hermitian lattice *C*. The propagation direction, group velocity, and diffusion of waves vary periodically with ϕ according to Eqs. 7 and 8. The physical reason is that, only the wave component with $q = \pm \pi - \phi$ can propagate without loss as mentioned above, the other components decay rapidly during propagation, corresponding to *evanescent* waves. In particular, the group velocity reaches the maximum $v_g = 2\kappa$ and the diffusion becomes weakest if $\phi = \pm \pi/2$, with the sign of ϕ determining the propagation direction. However, one can select the lossless wave component by adjusting the phase ϕ according to the phase matching relation. Based on this, the non-Hermitian lattice can serve as a frequency-selectable filter, with which outgoing waves of desired wave numbers can be obtained.

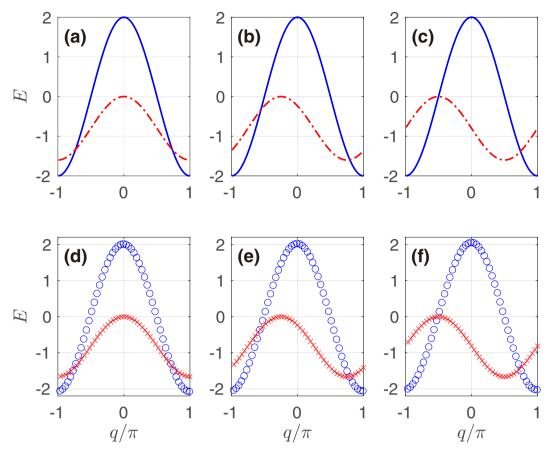


Figure 2. Real (blue solid line) and imaginary (red dot-dashed line) parts of q-space energy bands of the non-Hermitian lattice C with (**a**) $\phi = -\pi$; (**b**) $\phi = -3\pi/4$; and (**c**) $\phi = -\pi/2$ for $\gamma = 2\beta = 0.8\kappa$. Real (blue circle) and imaginary (red cross) parts of the upper q-space energy bands of the sawtooth lattice A + B with (**d**) $2\theta = -\pi$; (**e**) $2\theta = -3\pi/4$; and (**f**) $2\theta = -\pi/2$ for $U_a = 0$, $U_b = -40i\kappa$ and $J = 4\kappa$. The energy scale is in arbitrary units.

It is worth mentioning that the unidirectional light transport is robust against lattice defects. To prove this, in Fig. 3(c-f), we introduce defects $V_{def} = V_c(\delta_{n,10} + \delta_{n,20})$ [$V_{def} = V_c(\delta_{n,-5} + \delta_{n,5})$] with the purely real amplitude V_c and replace $-i\gamma c_n$ by ($V_{def} - i\gamma$) c_n in Eq. 5. Then dynamic evolution can be observed in the non-Hermitian (Hermitian) lattice with defects by setting $\gamma = 2\beta = 0.8\kappa$ ($\gamma = \beta = 0$). It can be found that the wave is immune to defects in the non-Hermitian net, i.e., the transport is highly robust, while the wave undergoes multiple scatterings between the defects in the Hermitian one, as in a Fabry-Perót cavity. Moreover, the robust unidirectional transport can also be observed for the Gaussian excitation essentially including only a narrow range of Bloch wave numbers. Compared with the Hermitian case shown in Fig. 3(e,f) shows that the Gaussian wave with initial wave number q_0 is immune to defects in the non-Hermitian lattice with the robustness becoming strongest when $\phi = -(q_0 \pm \pi)$.

The underlying physics is as follows. For the common Hermitian lattice, the purely real energy band is symmetric with respect to q = 0, i.e., the energy band is degenerate. In this case, the reflected wave with wave number $q' = -q_0$ and energy $E(q') = E(q_0)$ is allowed to propagate due to the elastic scattering, with q_0 and $E(q_0)$ being the wave number and energy of the incident wave, respectively. In the non-Hermitian lattice with $\phi = \pm \pi$ [see Fig. 2(a)], the energy band remains degenerate so that the reflected wave can still be observed. When $\phi \neq \pm \pi$, however, the degeneracy of the complex energy band may be broken by the motion of the imaginary part [see Fig. 2(b,c)], and thus $E(q') = E(q_0)$ has no real solution except for $q' = q_0$, implying that the reflected wave becomes evanescent^{36,43}. Therefore, the non-Hermitian lattice can support unidirectional light transport without reflection and immune to defects.

On the basis of the non-Hermitian lattice, we construct a heterostructure that is formed by connecting a non-Hermitian lattice *C* at the left with a Hermitian lattice at the right. As shown in Fig. 4(a), the left-incident wave with initial wave number q_0 shows strong transmission from left to right and no reflection when $\phi = -(q_0 \pm \pi)$. However, it is found in Fig. 4(b) that, any right-incident wave cannot penetrate the left non-Hermitian part and is almost totally reflected back with the same phase. This tunable unidirectional transmissionless phenomenon is the key to realizing optical diodes.

Light trapping and reversal. In this section, we consider a one-dimensional sandwich structure, where the two side parts are non-Hermitian lattices and the middle part can be switched between Hermitian and non-Hermitian ones by adjusting the phases. Specifically, in the middle part as shown in Fig. 5(a), we introduce

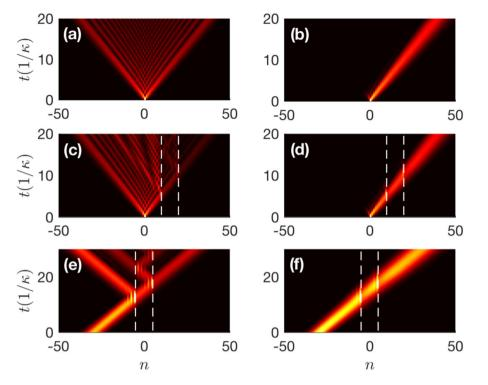


Figure 3. Dynamical evolutions of $|\rho_n(t)|$ for single-site (Gaussian) excitation in the Hermitian lattice $(\gamma = \beta = 0)$ in (**a**,**c**,**e**) and the non-Hermitian lattice $(\gamma = 2\beta = 0.8\kappa)$ with $\phi = -\pi/2$ in (**b**) and (**d**,**f**). The dynamics in the Hermitian lattice do not depend on ϕ . The white dashed lines denote the defects $V_c = 2\kappa$ at the sites n = 10, 20 ($n = \pm 5$) in (**c**,**d**) [in (**e**,**f**)]. The initial conditions are $c_n(0) = \delta_{n,0}$ for the single-site excitation and $n_0 = -30, w_0 = 5, q_0 = -\pi/2$ for the Gaussian excitation.

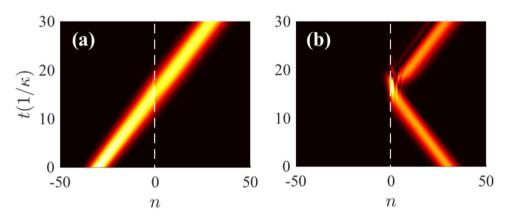


Figure 4. Dynamical evolutions of $|\rho_n(t)|$ for Gaussian excitation in the heterostructure with (**a**) $n_0 = -30$, $q_0 = -\pi/2$ (left-incident wave) and (**b**) $n_0 = 30$, $q_0 = \pi/2$ (right-incident wave). The white dashed lines denote the interface site n = 0. The other parameters are the same as those in Fig. 3.

two identical auxiliary sites (an upper one and a lower one) between every two adjacent main sites. The coupling rates between each main site and its adjacent auxiliary sites are the same, while the effective Peierls phases arising from the upper and lower auxiliary sites are φ_1 and φ_2 , respectively. When $\varphi_1 = -\varphi_2 = \pm \pi/2$, the middle part is Hermitian, i.e., the effective coupling between adjacent main sites is real due to the offset between the upper and lower auxiliary sites; when $\varphi_1 = \varphi_2 = \phi$, however, the middle part becomes non-Hermitian as shown in Fig. 1(b).

Firstly, the sandwich structure is prepared as shown in Fig. 5(b), i.e., the tunable middle part is Hermitian and the effective Peierls phases of the two side parts are opposite. The sandwich structure is excited by a right-going Gaussian wave with initial wave number $q_0 < 0$, which is input upon the left non-Hermitian part with matching phase $\phi_0 = -(q_0 + \pi)$. Taking all above conditions into account, the evolution equations of the sandwich structure can be written as

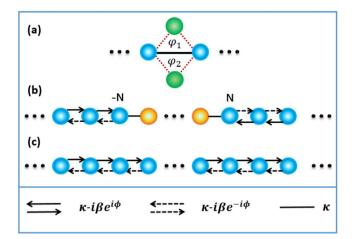


Figure 5. Schematic illustration of (a) the implementation scheme of the switchable middle part, (b) the sandwich structure used for light trapping, and (c) the uniform non-Hermitian lattice used for light retrieving. The green circles denote the auxiliary sites, while the blue (yellow) circles denote the main sites of the non-Hermitian (Hermitian) part. Sites $n = \pm N$ are the interfaces of this sandwich structure.

$$i\frac{dc_{n}}{dt} = \begin{cases} -i\gamma c_{n} + \nu_{1}c_{n+1} + \nu_{2}c_{n-1} & n < -N, \\ i\xi c_{n} + \kappa c_{n+1} + \nu_{2}c_{n-1} & n = -N, \\ \kappa (c_{n+1} + c_{n-1}) & |n| < N, \\ i\xi c_{n} + \nu_{2}c_{n+1} + \kappa c_{n-1} & n = N, \\ -i\gamma c_{n} + \nu_{2}c_{n+1} + \nu_{1}c_{n-1} & n > N, \end{cases}$$
(11)

with $\nu_{1,2} = \kappa - i\beta e^{\pm i\varphi_0}$. Sites $n = \pm N$ are the two interfaces between the middle and side parts. According to Eq. 11, $\operatorname{Im}[E_N(q_0)] = \operatorname{Im}[E_{-N}(-q_0)] = \operatorname{Im}[i\beta \exp(2iq_0)]$. This implies that within the middle part, whenever the wave is scattered at the interface sites $n = \pm N$ owing to the abrupt changes in the energy band, it may suffer attenuation or amplification which is determined by q_0 . The cumulative effect of the attenuation or amplification is considerable because the wave may be scattered a few times before complete decay. To offset this effect, we introduce additional imaginary potentials $i\xi$ at the interface sites. Here, we consider that the wave of $q_0 = -\pi/2$ is input from the left side. Thus, owing to the attenuation effect $\operatorname{Im}[i\beta \exp(2iq_0)] = -\beta$, we assume $\xi = \beta$ which is equivalent to a finite gain compensation.

As shown in Fig. 6(a), the left-incident wave propagates unidirectionally through the left non-Hermitian part. Once entering the middle Hermitian part, the wave is scattered back and forth between the two interface sites so that the light is captured. Then, by adjusting all Peierls phases to $\phi_r = \phi_0$ at $t = t_r$ ($t_r \kappa = 30$, the sandwich structure is switched to a uniform non-Hermitian lattice being identical with the initial left part, as shown in Fig. 5(c). The evolution equation thus becomes

$$i\frac{dc_n}{dt} = (\kappa + i\beta e^{i\phi_r})c_{n+1} + (\kappa + i\beta e^{-i\phi_r})c_{n-1} + i[\xi(\delta_{n,N} + \delta_{n,-N}) - \gamma]c_n$$
(12)

with $\xi = \beta$. In this way, the light can be retrieved at the right side. Moreover, as shown in Fig. 6(b), by changing all phases to $\phi_r = -\phi_0$ in the retrieving step, it shows light reversal at the left (incident) side owing to phase matching⁵⁶. Fig. 6(c,d) depict the normalized amplitude profiles of the incident and retrieval waves in Fig. 6(a,b), respectively. We can find that the retrieval waves maintain the Gaussian shape in both cases, i.e., the trapping scheme is nearly shape-preserving.

Physically, the wave oscillation in the middle part occurs because reflected waves are allowed to propagate in the Hermitian lattice. However, by setting opposite Peierls phases for the two side parts, E'(q') = E(q) has no real solution except for q' = q, where E(E') and q(q') are the energy and Bloch wave number of the Hermitian (non-Hermitian) part, respectively, so that wave transmission from the Hermitian part to the non-Hermitian part is prevented due to the evanescent transmitted waves. Once the sandwich structure is switched to a uniform non-Hermitian lattice, the retrieval light can propagate robustly and unidirectionally with the direction determined by the retrieving phase $\phi_r = \pm \pi - q_0$. Moreover, the tunable light trapping scheme allows the flexible control of the trapping duration and region (the length of the middle part). This scheme obviously increases the interaction time between light and matter with low loss and thus can provide a excellent platform for the photonic quantum modulation⁵⁷.

Finally, to examine the effect of the additional imaginary potentials $i\xi$ on the retrieval efficiency, we plot in Fig. 7 the actual amplitude profiles of the incident and retrieval waves of the light trapping process in Fig. 6(a) with different offset coefficients ξ . Clearly, although we have introduced the gain compensation with $\xi = \beta = 0.4\kappa$ at the interface sites as discussed above, the actual amplitude of the retrieval wave is still much smaller than

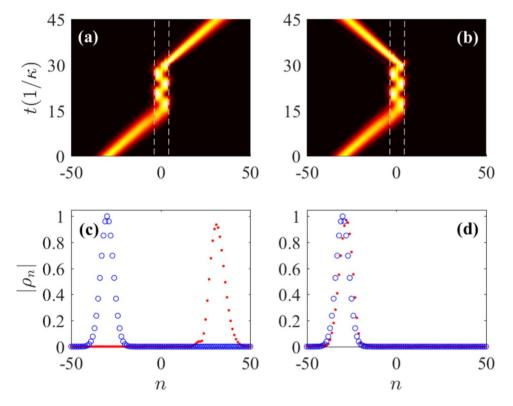


Figure 6. Dynamical evolutions of $|\rho_n(t)|$ for Gaussian excitation in the sandwich structure with (**a**) $\phi_r = -\pi/2$ and (**b**) $\phi_r = \pi/2$. The normalized amplitude profiles $|\rho_n|$ of the incident (blue circles) and retrieval (red dots) waves in (**a**,**c**) and in (**b**,**d**). The white dashed lines in (**a**,**b**) denote the interface sites with N = 3. Here, we assume $t_r = 30/\kappa$ and $\xi = \beta$. The other parameters are the same as those in Fig. 3.

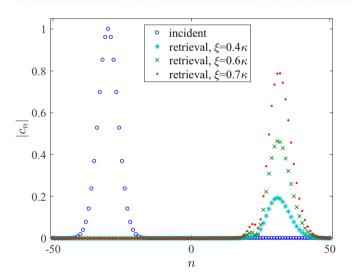


Figure 7. Actual amplitude profiles $|c_n|$ of the incident and retrieval waves with different offset coefficients ξ . All parameters except for ξ are the same as those in Fig. 3.

that of the incident one. This is because, for a Gaussian wave packet, some components with the wave number not satisfying $\phi + q_0 = \pm \pi$ may undergo different levels of loss in the non-Hermitian parts. However, by increasing ξ properly, the actual amplitude of the retrieval wave can be significantly enhanced with a satisfactory shape-preserving effect. Moreover, the efficiency can also be increased by introducing proper gain throughout the entire sample. Thus, the light trapping scheme can be optimized by means of finite gain compensations.

Conclusions

In summary, we proposed a one-dimensional lattice with special non-Hermitian coupling, the imaginary part of which can be modulated by the effective Peierls phase arising from a synthetic magnetic field. Such a non-Hermitian lattice can be achieved by reducing a dimerized sawtooth lattice containing an array of auxiliary sites via proper adiabatic elimination. We found that this non-Hermitian lattice can support robust unidirectional light transport that is reflectionless and immune to defects. Moreover, this lattice can serve as a tunable filter for selecting waves with desired wave numbers. To explore more novel applications, we further built two structures involving the non-Hermitian lattice, namely a heterostructure and a sandwich structure. The heterostructure could be used to realize unidirectional transmissionless transport, i.e., an optical diode scheme, while light trapping and reversal could be realized and controlled through phase modulations of the sandwich structure. This scheme can obviously increase the interaction time between light and matter. By introducing finite gain, the efficiencies of the trapping and reversal processes could be increased significantly. We hope that the results can not only open a new path for unconventional wave transport but also provide a promising platform for photon quantum modulation.

Received: 27 October 2019; Accepted: 24 December 2019; Published online: 24 January 2020

References

- 1. Luo, X.-W. et al. Synthetic-lattice enabled all-optical devices based on the orbital angular momentum of light. Nat. Commun. 8, 16097 (2017).
- 2. Balachandran, V., Benenti, G., Pereira, E., Casati, G. & Poletti, D. Perfect diode in quantum spin chains. Phys. Rev. Lett. 120, 200603 (2018).
- 3. Lepri, S. & Casati, G. Asymmetric wave propagation in nonlinear systems. Phys. Rev. Lett. 106, 164101 (2011).
- 4. Ambroise, J. D., Kevrekidis, P. G. & Lepri, S. Asymmetric wave propagation through nonlinear PT-symmetric oligomers. J. Phys. A: Math. Theor. 45, 444012 (2012).
- 5. Mascarenhas, E. et al. A quantum optical valve in a nonlinear-linear resonators junction. EPL 106, 54003 (2014).
- 6. Fratini, F., Mascarenhas, E., Safari, L., Poizat, J. P. & Santos, M. F. Fabry-perot interferometer with quantum mirrors: nonlinear light transport and rectification. Phys. Rev. Lett. 113, 243601 (2014).
- 7. AlKhawaja, U. & Sukhorukov, A. A. Unidirectional flow of discrete solitons in waveguide arrays. Opt. Lett. 40, 2719 (2015).
- 8. Hasan, M. Z. & Kane, C. L. Topological insulators. Rev. Mod. Phys. 82, 3045 (2010).
- 9. Qi, X.-L. & Zhang, S.-C. Topological insulators and superconductors. Rev. Mod. Phys. 83, 1057 (2011).
- 10. Rechtsman, M. C. et al. Photonic Floquet topological insulators. Nature (London) 496, 196 (2013).
- 11. Lu, L., Joannopoulos, J. D. & Soljacic, M. Topological photonics. Nature Photon 8, 821 (2014).
- 12. Zhao, H. et al. Non-Hermitian topological light steering. Science 365, 1163 (2019).
- 13. Werlang, T., Marchiori, M. A., Cornelio, M. F. & Valente, D. Optimal rectification in the ultrastrong coupling regime. Phys. Rev. E 89, 062109 (2014).
- 14. Hatano, N. & Nelson, D. R. Localization transitions in non-Hermitian quantum mechanics. Phys. Rev. Lett. 77, 570 (1996).
- 15. Hatano, N. & Nelson, D. R. Vortex pinning and non-Hermitian quantum mechanics. Phys. Rev. B 56, 8651 (1997).
- 16. Brouwer, P. W., Silvestrov, P. G. & Beenakker, C. W. J. Theory of directed localization in one dimension. Phys. Rev. B 56, R4333 (1997).
- 17. Shnerb, N. M. & Nelson, D. R. Winding numbers, complex currents, and non-Hermitian localization. Phys. Rev. Lett. 80, 5172 (1998).
- 18. Nelson, D. R. & Shnerb, N. M. Non-Hermitian localization and population biology. Phys. Rev. E 58, 1383 (1998).
- 19. Hatano, N. & Nelson, D. R. Non-Hermitian delocalization and eigenfunctions. Phys. Rev. B 58, 8384 (1998). 20. Yurkevich, I. V. & Lerner, I. V. Delocalization in an open one-dimensional chain in an imaginary vector potential. Phys. Rev. Lett. 82,
- 5080 (1999). 21. Kuwae, T. & Taniguchi, N. Two-dimensional non-Hermitian delocalization transition as a probe for the localization length. Phys.
- Rev. B 64, 201321 (2001). 22. Longhi, S. Invisibility in non-Hermitian tight-binding lattices. Phys. Rev. A 82, 032111 (2010).
- 23. Longhi, S. Kramers-Kronig potentials for the discrete Schrödinger equation. Phys. Rev. A 96, 042106 (2017).
- 24. Longhi, S. Reflectionless and invisible potentials in photonic lattices. Opt. Lett. 10, 1364 (2017).
- 25. Rudner, M. S. & Levitov, L. S. Topological transition in a non-Hermitian quantum walk. Phys. Rev. Lett. 102, 065703 (2009).
- 26. Rudner, M. S. & Levitov, L. S. Phase transitions in dissipative quantum transport and mesoscopic nuclear spin pumping. Phys. Rev.
- B 82, 155418 (2010) Zeuner, J. M. et al. Observation of a topological transition in the bulk of a non-Hermitian system. Phys. Rev. Lett. 115, 040402 27. (2015)
- 28. Longhi, S. Topological phase transition in non-Hermitian quasicrystals. Phys. Rev. Lett. 122, 237601 (2019).
- 29. Lee, T. E. Anomalous edge state in a non-Hermitian lattice. Phys. Rev. Lett. 116, 133903 (2016)
- 30. Alvarez, V. M. M., Vargas, J. E. B. & Torres, L. E. F. F. Non-Hermitian robust edge states in one dimension: Anomalous localization and eigenspace condensation at exceptional points. Phys. Rev. B 97, 121401 (2018).
- 31. Baboux, F. et al. Bosonic condensation and disorder-induced localization in a flat band. Phys. Rev. Lett. 116, 066402 (2016).
- 32. Ramezani, H. Non-Hermiticity induced flat band. Phys. Rev. A 96, 011802 (2017).
- 33. Leykam, D., Flach, S. & Chong, Y. D. Flat bands in lattices with non-Hermitian coupling. Phys. Rev. B 96, 064305 (2017).
- 34. Qi, B., Zhang, L. & Ge, L. Defect states emerging from a non-Hermitian flatband of photonic zero modes. Phys. Rev. Lett. 120, 093901 (2018).
- 35. Longhi, S., Gatti, D. & Valle, G. D. Robust light transport in non-Hermitian photonic lattices. Sci. Rep. 5, 13376 (2015).
- 36. Longhi, S., Gatti, D. & Valle, G. D. Non-Hermitian transparency and one-way transport in low-dimensional lattices by an imaginary gauge field. Phys. Rev. B 92, 094204 (2015).
- Longhi, S. Non-reciprocal transmission in photonic lattices based on unidirectional coherent perfect absorption. Opt. Lett. 40, 1278-1281 (2015).
- 38. Li, X. Q., Zhang, X. Z., Zhang, G. & Song, Z. Asymmetric transmission through a flux-controlled non-Hermitian scattering center. Phys. Rev. A 91, 032101 (2015).
- 39. Jin, L., Wang, P. & Song, Z. One-way light transport controlled by synthetic magnetic fluxes and PT-symmetric resonators. New J. Phys. 19, 015010 (2017)
- 40. Jin, L. & Song, Z. Incident direction independent wave propagation and unidirectional lasing. Phys. Rev. Lett. 121, 073901 (2018).
- 41. Bi, L. et al. On-chip optical isolation in monolithically integrated non-reciprocal optical resonators. Nat. Photon 5, 758-762 (2011).
 - 42. Fan, L. et al. An all-silicon passive optical diode. Science 335, 447-450 (2012).

- 43. Longhi, S. Non-Hermitian bidirectional robust transport. Phys. Rev. B 95, 014201 (2017).
- 44. Weimann, S. et al. Transport in Sawtooth photonic lattices. Opt. Lett. 41, 2414 (2016).
- 45. Vicencio, R. A. & Szameit, A. Observation of linear properties in a sawtooth photonic lattice, *Advanced Photonics*, paper JTu3A.59. (Optical Society of America, Washington, DC, 2014)
- 46. Umucalilar, R. O. & Carusotto, I. Artificial gauge field for photons in coupled cavity arrays. Phys. Rev. A 84, 043804 (2011).
- 47. Fang, K., Yu, Z. & Fan, S. Realizing effective magnetic field for photons by controlling the phase of dynamic modulation. *Nat. Photon* **6**, 782C (2012).
- Longhi, S. Aharonov-Bohm photonic cages in waveguide and coupled resonator lattices by synthetic magnetic fields. Optics Lett. 39, 5892 (2014).
- 49. Schmidt, M., Kessler, S., Peano, V., Painter, O. & Marquardt, F. Optomechanical creation of magnetic fields for photons on a lattice. Optica 2, 635 (2015).
- 50. Kittel, C. & Hellwarth, R. W. Introduction to solid state physics. Phys. Today 10, 43 (1957).
- 51. Ashcroft, N. W. & Mermin, N. D. Solid state physics. (Saunders, New York, 1976).
- 52. Longhi, S. Non-Hermitian tight-binding network engineering. Phys. Rev. A 93, 022102 (2016).
- 53. Zhang, Y., Gao, J.-W., Cui, C.-L., Jiang, Y. & Wu, J.-H. Comparison of steady and transient optical responses between a four-level Tripod system and a three-level Lambda system. *Phys. Lett. A* **374**, 1088 (2010).
- Wu, J.-H., Artoni, M. & LaRocca, G. C. Non-Hermitian degeneracies and unidirectional reflectionless atomic lattices. *Phys. Rev. Lett.* 113, 123004 (2014).
- 55. Eichelkraut, T. et al. Mobility transition from ballistic to diffusive transport in non-Hermitian lattices. Nat. Commun. 4, 2533 (2013).
- 56. Longhi, S. Stopping and time reversal of light in dynamic photonic structures via Bloch oscillations. Phys. Rev. E 75, 026606 (2007).
- 57. Wu, J.-H., Artoni, M. & LaRocca, G. C. All-optical light confinement in dynamic cavities in cold atoms. *Phys. Rev. Lett.* **103**, 133601 (2009).

Acknowledgements

The authors sincerely thank Prof. G. C. La Rocca and Prof. Yong Li for constructive suggestions and Dr. Yi-Mou Liu for insightful discussions. This work is supported by the National Natural Science Foundation of China (11534002, 11674049, 11704063, and 11704064), the Jilin Scientific and Technological Development Program (20180520205JH), the Science Foundation of the Education Department of Jilin Province during the 13th Five-Year Plan Period (JJKH20180010KJ), and the Fundamental Research Funds for the Central Universities (2412019FZ045).

Author contributions

Lei Du, Yan Zhang and Jin-Hui Wu conceived the idea and wrote the main manuscript text. Lei Du and Yan Zhang performed the calculations. All authors reviewed the manuscript. Correspondence to Yan Zhang.

Competing interests

The authors declare no competing financial interests.

Additional information

Correspondence and requests for materials should be addressed to Y.Z. or J.-H.W.

Reprints and permissions information is available at www.nature.com/reprints.

Publisher's note Springer Nature remains neutral with regard to jurisdictional claims in published maps and institutional affiliations.

Open Access This article is licensed under a Creative Commons Attribution 4.0 International License, which permits use, sharing, adaptation, distribution and reproduction in any medium or format, as long as you give appropriate credit to the original author(s) and the source, provide a link to the Creative Commons license, and indicate if changes were made. The images or other third party material in this article are included in the article's Creative Commons license, unless indicated otherwise in a credit line to the material. If material is not included in the article's Creative Commons license and your intended use is not permitted by statutory regulation or exceeds the permitted use, you will need to obtain permission directly from the copyright holder. To view a copy of this license, visit http://creativecommons.org/licenses/by/4.0/.

© The Author(s) 2020