

Received: 11 December 2018 Accepted: 19 March 2019 Published online: 01 April 2019

OPEN Switchable multifunctional terahertz metasurfaces employing vanadium dioxide

Xike Li¹, Shiwei Tang¹, Fei Ding², Shuomin Zhong³, Yuanging Yang², Tao Jiang¹ & Jun Zhou 101

In this paper, we design a type of switchable metasurfaces by employing vanadium dioxide (VO₂), which possess tunable and diversified functionalities in the terahertz (THz) frequencies. The properly designed homogeneous metasurface can be dynamically tuned from a broadband absorber to a reflecting surface due to the insulator-to-metal transition of VO2. When VO2 is in its insulating state, the metasurface can efficiently absorb the normally incident THz wave in the frequency range of 0.535-1.3THz with the average absorption of ~97.2%. Once the VO₂ is heated up and switched to its fully metallic state, the designed metasurface exhibits broadband and efficient reflection (>80%) in the frequency range from 0.5 to 1.3THz. Capitalizing on such meta-atom design, we further extend the functionalities by introducing phase-gradients when VO₂ is in its fully metallic state and consequently achieve polarization-insensitive beam-steering and polarization-splitting, while maintaining broadband absorption when VO₂ is in insulating state.

The capability of manipulating electromagnetic (EM) waves is of critical importance to many EM-based devices and systems in both fundamental and applied sciences. However, the typical EM devices relying on the gradually accumulated phase during wave propagation are suffering from curved or spatially-distributed shapes and bulky configurations, which limit their potential applications in EM integration for the ever-increasing demands on data-storage capacity and information processing speed. Additionally, EM devices that possess multiple diversified functionalities yet with miniaturized configurations are greatly desired. In recent years, metasurfaces, the two-dimensional analogues of metasurfaces that consist of planar arrays of nanostructures, have become an emerging research area due to their unprecedented control over scattered EM fields within the compact and ultrathin geometries, thereby releasing the nano-fabrication and decreasing the loss to some extent¹⁻⁴. By designing artificial meta-atoms and positioning them properly in a periodic or aperiodic manner, arbitrary optical responses with different local amplitudes, phases, and polarizations can be achieved. Therefore, a variety of novel physics phenomena and attractive EM devices have been demonstrated with metasurfaces, such as generalized Snell's law⁵⁻¹⁴, surface waves coupling¹⁵⁻¹⁸, focusing lenses¹⁹⁻²², holograms²³⁻²⁵, absorbers^{26,27}, as well as polarization generation and detection²⁸⁻⁵⁴. Besides the surface-confined configurations, compact footprints and arbitrary wavefront control, metasurfaces are capable of effectively integrating multiple distinct functionalities into one single device $^{35-44}$, superior to the aforementioned metasurfaces with single functionality.

However, in most of these approaches, the metasurfaces possess fixed functionalities once been fabricated, lacking the switchable ability and thus hindering practical applications. As such, it is highly desired to achieve switchable metasurfaces that are capable of integrating two or more diversified functionalities together and actively tuning different functionalities at the same time. To realize switchable metasurfaces, an effective way is to incorporate standard metasurfaces with phase-change materials (PCMs), such as chalcogenide GeSbTe(GST) alloys $^{45-54}$, vanadium dioxide (VO₂) $^{55-71}$. In spite of the significant achievements in PCMs integrated metasurfaces with dynamic responses, switchable metasurfaces exhibiting totally different functionalities that can be actively switched over a wide frequency range are still largely unexplored.

In this paper, we propose a type of switchable metasurfaces by employing the insulator-to-metal transition in VO₂, which possess tunable and diversified functionalities in the terahertz (THz) frequencies. The designed

¹Department of Physics, Faculty of Science, Ningbo University, Ningbo, 315211, China. ²SDU Nano Optics, University of Southern Denmark, Campusvej 55, Odense, DK-5230, Denmark. ³Faculty of Electrical Engineering and Computer Science, Ningbo University, Ningbo, 315211, China. Correspondence and requests for materials should be addressed to S.T. (email: tangshiwei@nbu.edu.cn) or F.D. (email: feid@mci.sdu.dk)

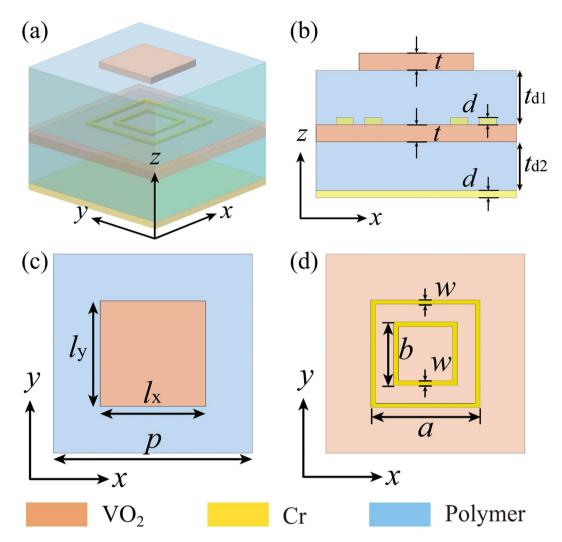


Figure 1. (a) 3D schematic of the unit cell of proposed switchable multifunctional THz metasurfaces employing VO₂. (b) Side view of the unit cell composed of six functional layers. (c,d) Top view of the unit cell in different cross-sections. The geometrical dimensions are $p=90~\mu\text{m}$, $l_x=l_y=30~\mu\text{m}$, $t=1~\mu\text{m}$, $t_{\rm d1}=30~\mu\text{m}$, $t_{\rm d2}=34~\mu\text{m}$, $a=55~\mu\text{m}$, $b=36~\mu\text{m}$, $w=1~\mu\text{m}$, and $d=0.3~\mu\text{m}$, respectively.

homogeneous metasurface can be dynamically tuned from a broadband absorber to a reflecting surface by thermally stimulus. At room temperature, VO_2 is an insulator and the metasurface can efficiently absorb the incident THz wave at normal incidence in the frequency range of 0.535-1.3 THz with the average absorption as high as ~97.2%. If VO_2 is heated up and switched to its fully metallic state, the metasurface could reflect the incident wave efficiently and the reflectivity is above 80% in the frequency spectrum ranging from 0.5 to 1.3 THz. Furthermore, we introduce phase-gradients by varying the topmost VO_2 antennas of the metasurface when VO_2 is in its fully metallic state and consequently realize beam-steering functionalities. Meanwhile, the metasurface can work as an efficient absorber when VO_2 is in its insulating state.

Design of the Switchable Multifunctional THz Metasurfaces

Figure 1 illustrates the basic unit cell of the VO₂ integrated THz metasurfaces, which is composed of six different functional layers. Specifically, the functional layers from top to bottom are periodic VO₂ brick-shaped antennas, a polyimide spacer layer, double chrome (Cr) square ring resonators (SRRs), a continuous VO₂ layer, a second polyimide layer and a bottom Cr substrate (Fig. 1(b)). At room temperature, VO₂ is an insulator with a low conductivity of σ = 200 S/m⁵⁶. In this regard, the unit cell is equivalent to a dielectric-covered metal-insulator-metal (MIM) resonator that consists of Cr SRRs, the second polyimide spacer, and the bottom Cr substrate. Therefore, the incident THz wave can transmit through the topmost VO₂ brick array and interact with Cr SRRs, resulting in highly-efficient absorption. On the other hand, once the temperature is increased above the phase-change temperature of T_c = ~340 K, VO₂ undergoes an insulator-to-metal transition and gains a high conductivity⁵⁶. When VO₂ is in its fully metallic state, the conductivity σ can reach as high as 2 × 10⁵ S/m^{59,61}. In this case, the VO₂ brick-shaped antennas interact strongly with the THz wave and the continuous VO₂ film can block all the transmission, thereby forming another MIM cavity composed of VO₂ brick array, the polyimide spacer and the

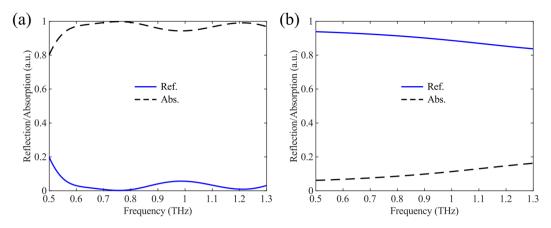


Figure 2. (a) Simulated absorption and reflection of the homogeneous metasurface at normal incidence when VO₂ is in its insulating state with $\sigma = 200$ S/m. (b) Simulated absorption and reflection of the homogeneous metasurface at normal incidence when VO₂ is in its fully metallic state with $\sigma = 2 \times 10^5$ S/m.

VO₂ continuous film. By tailoring the dimensions of such MIM cavity in which VO₂ functions as metal, one can realize reflecting surface and consequently manipulate the reflected wave at will.

To begin with, we analyze a three-dimensional (3D) homogeneous metasurface composed of periodic meta-atoms shown in Fig. 1(a) by using the commercially available software Comsol Multiphysics (ver. 5.3) based on finite element method (FEM) to determine the reflection coefficients. Periodic boundaries are applied in both the x- and y-directions, and the medium above the unit cell is chosen to be air and truncated using a perfectly matched layer (PML) to minimize reflection. An x- or y-polarized plane wave is normally incident on the top surface as the excitation source along the -z-direction. In our simulations, the relative permittivity of VO₂ is

described by Drude model $\varepsilon(\omega)=\varepsilon_{\infty}-\frac{\omega_{p}^{2}\frac{\sigma}{\sigma_{0}}}{\omega^{2}+i\cdot\omega\cdot\omega_{d}}$ with epsilon infinity $\varepsilon_{\infty}=12$, the plasma frequency $\omega_{p}=1.4\times10^{15}\,\mathrm{s}^{-1}$, the damping frequency $\omega_{d}=5.75\times10^{13}\,\mathrm{s}^{-1}$, and $\sigma_{0}=3\times10^{5}\,\mathrm{S/m}^{59,61}$. The conductivity σ of VO₂ is 200 S/m and $2\times10^{5}\,\mathrm{S/m}$ in insulating and fully metallic states corresponding to the temperature of ~298 K (room temperature) and ~358 K, respectively^{59,61}. The thickness of VO₂ structures is t=1 µm. The thickness of Cr SRRs is d=0.3 µm and the conductivity of Cr is set to be $2.2\times10^{5}\,\mathrm{S/m^{72}}$. The polyimide spacer layer is considered to be a lossy dielectric with a constant relative permittivity of $\varepsilon=2.4+0.005$ i. The other geometrical dimensions are p=90 µm, $t_{\rm a}=t_{\rm v}=30$ µm, $t_{\rm d1}=30$ µm, $t_{\rm d2}=34$ µm, $t_{\rm d2}=34$ µm, $t_{\rm d3}=36$ µm, and $t_{\rm d3}=36$ µm, and $t_{\rm d3}=36$ µm, respectively.

Figure 2 shows the simulated absorption and reflection spectra when VO_2 is in different states. From Fig. 2(a), it is clearly observed that this VO_2 incorporated metasurface can efficiently absorb the normally incident THz wave over an ultra-broadband spectrum when VO_2 is in its insulating state at room temperature. In particular, the calculated absorption is exceeding 90% in the frequency range of 0.535–1.3 THz with the average absorption reaching ~97.2%. Such broadband and efficient absorption is ascribed to the bottom MIM cavity formed by the Cr SRRs, the continuous VO_2 film, the second polyimide spacer and the bottom continuous Cr film, which can interact effectively with the incident wave. It is worth noticing that such MIM cavity can also be regarded as an asymmetric Fabry–Perot resonator⁷³. When the THz wave impinges on the structure, the interface between Cr SRRs and the continuous VO_2 film induces significant reflection/transmission phase. Thus, the conventional Fabry–Perot resonance condition will be modified as the propagation phase within the dielectric layer is no longer dominating.

To verify the underlying mechanism for wideband absorption, we plot the field distributions of the two absorption peaks at f= 0.757 and 1.212 THz, respectively (Fig. 3(a)). When the THz wave impinges on the metasurface, it can firstly transmit through the topmost VO₂ brick array which is transparent when VO₂ is an insulator at room temperature (Fig. 3(b)). After that, the incident wave interacts strongly with the MIM cavity, especially the Cr SRRs, resulting in electric dipole resonances. Similar to the previous work⁶¹, the induced dipole resonances at certain frequencies are related to the SRRs' arms that are parallel to the electric field of incident wave. Therefore, the two absorption peaks correspond to the resonances of the outer and inner SRRs, respectively. For instance, at f= 0.757 THz, the incident wave is mainly confined around the outer SRR with bigger size while the electromagnetic field near the inner SRR is weak. Once the inner or outer SRR is removed, the absorption becomes narrower with only one main peak. However, due to the coupling between inner and out SRRs, the resonance peak supported by single-sized SRR is not totally matched with the corresponding peak of double-sized SRRs, as shown in Fig. 3(b). Additionally, since Cr has more loss than other noble metals, such as gold and silver, these resonances have rather low quality-factor and they can merge together easily, thereby broadening the absorption bandwidth⁷².

Once the temperature increases gradually, the conductivity of VO_2 increases and the absorption decreases. If the temperature is kept above 358 K, VO_2 is switched to its fully metallic state and the designed unit cell transits to another MIM cavity consisting of topmost VO_2 brick array, the polyimide spacer, and the VO_2 continuous film, thus allowing for high reflection instead of absorption (Fig. 2(b)). As shown in Fig. 2(b), broadband and efficient reflection (>80%) is sustained in the frequency range from 0.5 to 1.3 THz when VO_2 becomes fully metallic, distinct from the case of broadband absorption when VO_2 is in the insulating state. Therefore, the designed VO_2

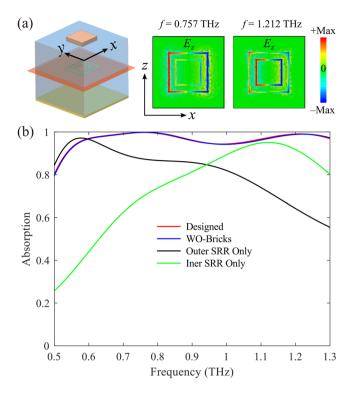


Figure 3. Mechanism of the broadband absorption when VO₂ is in its insulating state with $\sigma = 200 \, \text{S/m}$. (a) Normalized E_z distributions of the two absorption peaks at f = 0.757 and 1.212 THz in the x-y plane. (b) Simulated absorption spectra of different configurations.

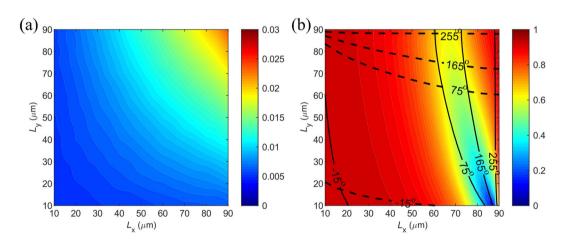


Figure 4. Calculated reflection as a function of the VO₂ brick dimensions at the design frequency of f=0.8 THz under x-polarization when VO₂ is (a) in the insulating state with σ =200 S/m and (b) in its fully metallic state with σ =2 × 10⁵ S/m. The reflectivity map is for x-polarization, while the lines are contours of the reflection phases for both x-polarization (solid lines) and y-polarization (dashed lines). Note that the reflectivity for y-polarization can be obtained by mirroring the map for x-polarization along the line l_x = l_y

integrated THz metasurface possesses switchable multiple functionalities, which can be switched from a broadband absorber to an efficient reflector by exploiting the temperature-controlled phase transition in VO_2 .

Switchable Multifunctional THz Metasurfaces with Phase-gradients

In addition to the switchable functionalities between broadband absorption and highly-efficient reflection with a homogeneous metasurface utilizing single meta-atom, the proposed metasurface can be further engineered with phase-gradients, thereby allowing for arbitrary beam-steering of the reflected THz wave when VO₂ is in its fully metallic state while maintaining wideband absorption with insulating VO₂. To achieve phase-gradients, we have calculated the reflection coefficients of each meta-atom at the design frequency of f = 0.8 THz by varying the lateral dimensions of the meta-atom (l_x and l_y) while the other parameters are kept fixed. As shown in Fig. 4(a),

when VO_2 is in its insulating state, the reflectivity is sufficiently low (less than 2%) regardless of the varied topmost VO_2 bricks with different dimensions, which is consistent with the previous discussion that the absorption is mainly determined by the SRRs-polymer-Cr cavity. In contrast to the ultra-low and nearly-constant reflectivity when VO_2 is in the insulating state at room temperature, the reflectivity and phase response of each unit cell can be engineered by changing the dimensions of VO_2 bricks at $f=0.8\,\mathrm{THz}$ when VO_2 is in its fully metallic state (Fig. 4(b)). For example, the reflectivity can be greatly modulated by l_x while l_y has little effect on x-polarized THz wave at $f=0.8\,\mathrm{THz}$, which is ascribed to the strong absorption induced by the gap-surface plasmon (GSP) resonance within the VO_2 -polyimide- VO_2 cavity. Meanwhile, the two degrees of freedom (dimensions l_x and l_y) allow us to vary the phases of reflected polarizations approximately within the whole phase space of $\sim 2\pi^{12,44}$. Close to the GSP resonance, the reflection phase varies rapidly over the range of π . Away from the resonance, the reflection phase is affected by the retardation of the incident wave when being reflected by the bottom reflected or by the process of coupling into GSPs. Here it should be mentioned that for larger l_x the reflection phase of x-polarized wave does depend on the value of l_y , which is ascribed to the coupling between neighboring elements. Therefore, one should consider this dependence when designing phase-gradients.

In order to extend the functionalities, we first integrate several isotropic VO₂ bricks in a supercell to create identical linear phase-gradients for both x- and y-polarizations along the x-direction when VO₂ is in its metallic state. In this case, we can achieve polarization-insensitive anomalous reflection while maintaining broadband efficient absorption when VO₂ is in its insulting state. Figure 5(a) illustrates the schematic of the supercell consisting of eight elements with a center-to-center distance of $p = 90 \,\mu\text{m}$, where four different square-shaped meta-atoms are selected from the intersection points between the solid and dashed lines in Fig. 4(b). In this regard, every meta-atom is arranged in pairs and the constructed supercell has a lateral period of 720 μ m along x-direction, which is large enough to avoid generating driven surface waves¹⁵. When VO₂ is an insulator at room temperature, the selected four meta-atoms have rather low reflectivity and the reflection phase plays little effect on the reflected field. Therefore, the resulting supercell can efficiently absorb the incident THz wave at the design frequency of $f = 0.8 \,\text{THz}$ for x-polarization with the absorption reaching as high as 98.7% (Fig. 5(b)). Additionally, the high-performance absorption is sustained over a wide frequency band. For instance, the calculated absorption is exceeding 83% from 0.5 THz to 1.3 THz, and the average absorption is \sim 97.1%, as shown in Fig. 5(c). Furthermore, the supercell exhibits polarization-insensitive absorption due to the selected isotropic meta-atoms that have identical responses for two linear polarizations (Fig. 5(d,e)).

Distinct from the insulating state, the selected four meta-atoms have considerably high reflectivity and the reflection phase can be utilized to mold the reflected fields when VO₂ is in its fully metallic state, according to the generalized Snell's law⁵. In particular, the supercell with eight elements provides a polarization-insensitive 2π phase span with a phase step of $\pi/2$ for two incident linear polarizations along the *x*-direction, thus enabling polarization-independent beam-steering for the reflected THz wave with the anomalous reflection peak appearing at an angle of ~31.4°. In order to verify the polarization-insensitive beam-steering, 3D full-wave simulations were conducted by modeling the periodic supercell shown in Fig. 6(a). Figure 6(b) displays the reflected electric filed E_{xx} at f=0.8 THz for *x*-polarization when VO₂ is in its fully metallic state, indicating the well-defined wavefront of a plane wave. In addition, the +1 diffraction order is dominating while other diffraction orders are greatly suppressed (Fig. 6(c)). Specifically, over 91.1% of the reflected light is routed to the +1 diffraction order and the absolute reflectivity reaches 67.0%. Given that around 26.5% of the incident THz light is absorbed when VO₂ is in fully metallic state, the achieved diffraction efficiency in the desired direction is moderately high^{74–76}. Here it is worth noting that though the 0 diffraction order is almost totally suppressed, the unwanted –1 diffraction order shows up at the design frequency, which may be ascribed to the variations in reflectivity produced by different elements comprising the supercell and the near-field coupling between different meta-atoms⁷⁷.

As expected, the *y*-polarized THz wave is also reflected to the +1-diffraction order (Fig. 6(d,e)). Compared to the performance of beam-steering for *x*-polarization, the reflected wave of *y*-polarization shows fewer distortions, assembling a better wavefront closer to a plane wave, as shown in Fig. 6(d). What's more, $\sim 96.5\%$ of the reflected light is contained within the +1-diffraction order at the design frequency of f=0.8 THz under *y*-polarized excitation, while the other diffraction orders are greatly suppressed with the intensities approaching 0. This slightly improved performance for *y*-polarization is related to the designed supercell that is periodically arranged in the *y*-direction with the period of $90 \, \mu m$, perfectly mimicking the periodic boundary condition used to calculate the reflection coefficients of the meta-atoms shown in Fig. 1(a).

Besides polarization-insensitive beam-steering for reflected THz waves, a more desired functionality in practical applications is to achieve polarization-splitting that can anomalously reflected x-polarized and y-polarized waves into different directions. Therefore, we propose a polarization beam splitter by designing opposite linear phase-gradients for the two incident polarizations since the angle of anomalous reflection is mainly determined by the introduced phase-gradient⁵. Similar to the polarization-insensitive design, here we discretize the reflection phases with a step of $\pi/2$, and the contour lines for the x- and y-polarizations are displayed with solid and dashed black curves in Fig. 4(b). By properly selecting the meta-atoms from the intersection points, four anisotropic VO_2 bricks are used to construct a supercell with eight meta-atoms, shown in Fig. 7(a). When VO_2 is in its insulating state at room temperature, all the elements comprising the supercell have sufficiently high absorption, therefore making the metasurface functions as a broadband absorber with high-performance (Fig. 7(b-e)). More importantly, the absorption is independent of the incident polarization since the top VO_2 antennas have negligible effect in the absorption process. From Fig. 7(c,e), one can clearly see the identical absorption efficiencies, which are consistent with the values in Fig. 5.

When VO₂ is in its fully metallic state, the supercell composed of eight elements supplies a 2π phase span with a constant phase step of $\pm \pi/2$ for x- and y-polarizations at f= 0.8 THz, resulting in efficient diffractions into ± 1 orders with angles of $\pm 31.4^\circ$, respectively (Fig. 8). As shown in Fig. 8(b,d), the two orthogonal linear polarizations are reflected at the opposite sides of the surface normal with identical angles, indicating the good

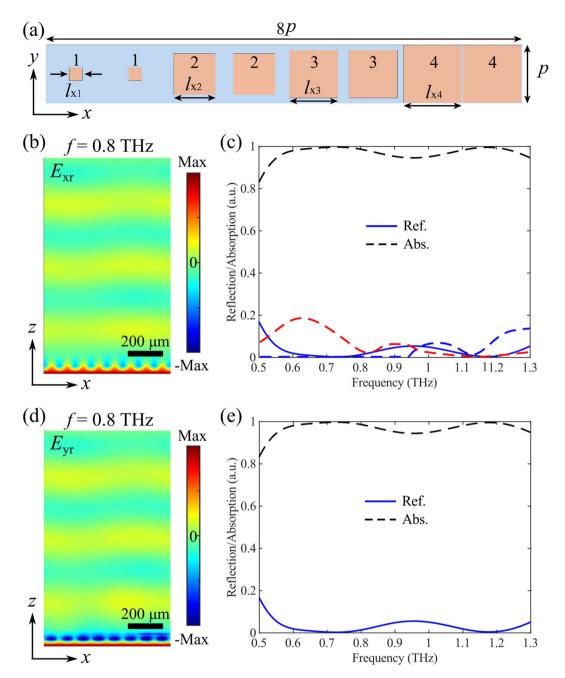


Figure 5. (a) Supercell of the polarization-insensitive switchable multifunctional THz metasurface that functions as a broadband absorber. The dimensions are $l_{\rm x1}=20~\mu{\rm m}$, $l_{\rm x2}=64~\mu{\rm m}$, $l_{\rm x3}=73.5~\mu{\rm m}$ and $l_{\rm x4}=88~\mu{\rm m}$. (b,c) Theoretical performance of the metasurface for x-polarization, displaying b) the x-component of the reflected electric field ($E_{\rm rx}$) at the design frequency of $f=0.8~\rm THz$, and (c) reflection and absorption spectra as a function of the frequency. (d,e) Theoretical performance of the metasurface for y-polarization, displaying d) the y-component of the reflected electric field ($E_{\rm ry}$) at the design frequency of $f=0.8~\rm THz$, and (e) reflection and absorption spectra as a function of the frequency. VO₂ is in its insulating state with $\sigma=200~\rm S/m$.

performance of polarization-splitting at f=0.8 THz. To further investigate the performance quantitively, we calculate the amount of the reflected THz wave into different orders as a function of the frequency. At the design frequency of f=0.8 THz, $\sim 92.1\%$ and $\sim 96.7\%$ of the reflected THz waves go to the ± 1 diffraction orders with the absolute reflectivities reaching 66.4% and 65.6% for x- and y-polarizations, respectively. When the frequency moves away from the designed value, the capability of polarization-splitting is still good, manifesting the broad operation bandwidth.

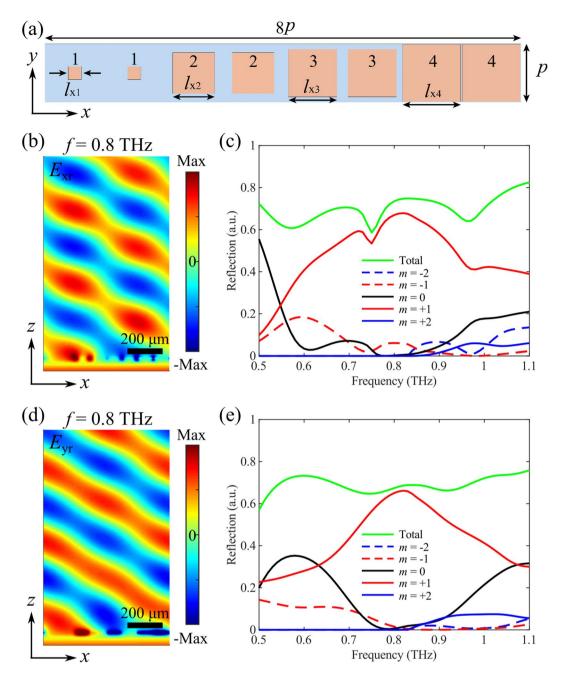


Figure 6. (a) Supercell of the polarization-insensitive switchable multifunctional THz metasurface that functions as a broadband beam-steerer. The dimensions are $l_{x1} = 20 \, \mu m$, $l_{x2} = 64 \, \mu m$, $l_{x3} = 73.5 \, \mu m$, and $l_{x4} = 88 \, \mu m$. The reflection phases of the meta-atoms 1–4 are -14.5° , 75.7°, 165.3°, and 254.9°, respectively, for both x- and y-polarizations. (b,c) Theoretical performance of the metasurface for x-polarization, displaying (b) the x-component of the reflected electric field (E_{tx}) at the design frequency of f = 0.8 THz, and (c) amount of incident THz wave reflected into the different diffraction orders as a function of the requency. (d,e) Theoretical performance of the metasurface for y-polarization, displaying (d) the y-component of the reflected electric field (E_{ty}) at the design frequency of f = 0.8 THz, and (e) amount of incident THz wave reflected into the different diffraction orders as a function of the frequency. VO₂ is in its fully metallic state with σ = 2 × 10⁵ S/m.

Potential Fabrication Process of the Proposed Structure

Regarding the potential fabrication pross of the proposed structure, we could combine the standard ultraviolet lithography with thin-film deposition techniques^{29,72}. The fabrication process begins with a double-side-polished silicon (Si) wafer, and the process is presented as Fig. 9: (a) 300-nm-thick Cr layer is deposited on Si substrate using e-beam evaporation; (b) 30- μ m-thick polyimide layer is spin coated and cured at ~300 °C; (c) 1- μ m-thick VO₂ layer is magneton sputtered and annealed at ~450 °C; (d) photoresist is spin coated and optical lithography; (e) 300-nm-thick Cr is deposed using e-beam evaporation; (f) the photoresist is dissolved by a lift-off process to form the Cr SRRs; (g) 34- μ m-thick polyimide layer is spin coated and cured at ~300 °C; (h) photoresist is spin

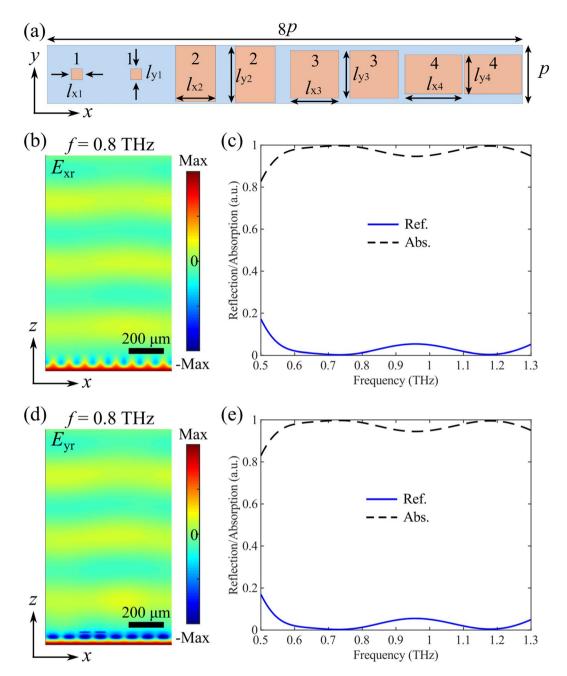


Figure 7. (a) Supercell of the polarization-sensitive switchable multifunctional THz metasurface that functions as a polarization-independent broadband absorber. The dimensions are $l_{\rm x1}=17~\rm \mu m$, $l_{\rm y1}=17~\rm \mu m$, $l_{\rm x2}=60.5~\rm \mu m$, $l_{\rm y2}=88.4~\rm \mu m$, $l_{\rm x3}=73.5~\rm \mu m$, $l_{\rm y3}=73.5~\rm \mu m$, $l_{\rm x4}=88.4~\rm \mu m$, and $l_{\rm y4}=60.5~\rm \mu m$. (b,c) Theoretical performance of the metasurface for x-polarization, displaying b) the x-component of the reflected electric field ($E_{\rm rx}$) at the design frequency of $f=0.8~\rm THz$, and (c) reflection and absorption spectra as a function of the frequency. (d,e) Theoretical performance of the metasurface for y-polarization, displaying d) the y-component of the reflected electric field ($E_{\rm ry}$) at the design frequency of $f=0.8~\rm THz$, and (e) reflection and absorption spectra as a function of the frequency. VO₂ is in its insulating state with $\sigma=200~\rm S/m$.

coated and optical lithography; (i) 1- μ m-thick VO₂ layer is magneton sputtered; (j) the photoresist is dissolved by a lift-off process to form the VO₂ bricks and the remaining VO₂ is then annealed at ~450 °C. As a final comment, it should be noted that our device would be insensitive to the proper multi-layer alignment errors during the fabrication since the proposed structure can be regarded as two independent devices isolated by the continuous VO₂ film when VO₂ is in different states (Fig. 10).

Conclusions

In conclusion, we have proposed a type of switchable THz metasurfaces with tunable and diversified functionalities by utilizing the insulator-to-metal transition in VO_2 .

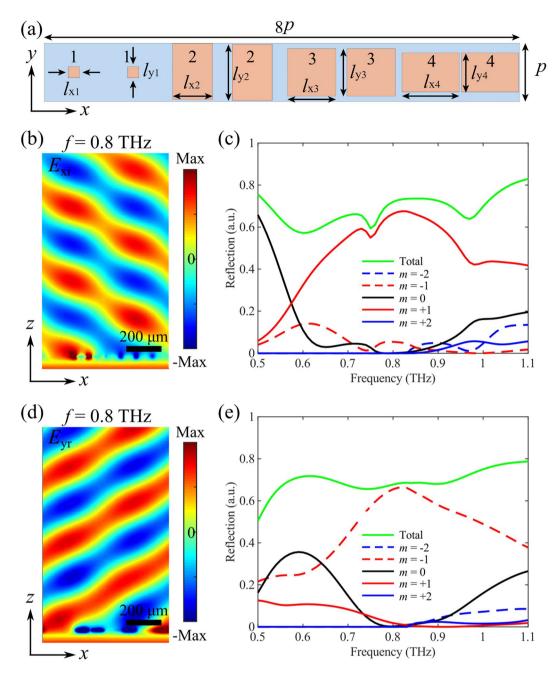


Figure 8. (a) Supercell of the polarization-sensitive switchable multifunctional THz metasurface that functions as a broadband polarization-splitter. The dimensions are $l_{\rm x1}=17~\mu{\rm m}$, $l_{\rm y1}=17~\mu{\rm m}$, $l_{\rm x2}=60.5~\mu{\rm m}$, $l_{\rm y2}=88.4~\mu{\rm m}$, $l_{\rm x3}=73.5~\mu{\rm m}$, $l_{\rm y3}=73.5~\mu{\rm m}$, $l_{\rm x4}=88.4~\mu{\rm m}$, and $l_{\rm y4}=60.5~\mu{\rm m}$. The reflection phases of the meta-atoms 1–4 are -15.1° (-15.1°), 74.8° (255.1°), 165.4° (165.4°) and 255.1° (74.8°), respectively, for *x*-polarization (*y*-polarization). (**b,c**) Theoretical performance of the metasurface for *x*-polarization, displaying b) the *x*-component of the reflected electric field ($E_{\rm rx}$) at the design frequency of $f=0.8~{\rm THz}$, and (**c**) amount of incident THz wave reflected into the different diffraction orders as a function of the frequency. (**d,e**) Theoretical performance of the metasurface for *y*-polarization, displaying (**d**) the *y*-component of the reflected electric field ($E_{\rm ry}$) at the design frequency of $f=0.8~{\rm THz}$, and (**e**) amount of incident THz wave reflected into the different diffraction orders as a function of the frequency. VO₂ is in its fully metallic state with $\sigma=2\times10^5~{\rm S/m}$.

The designed homogeneous metasurface can be dynamically switched from a broadband absorber to an efficient reflector by altering the working temperature. When VO_2 is in insulating state at room temperature, the metasurface is capable of absorbing the normally incident THz wave in the frequency range of 0.535–1.3 THz with the average absorption of ~97.2%. If the VO_2 is switched to fully metallic state at high temperature, the designed metasurface exhibits broadband and efficient reflection (>80%) in the frequency range from 0.5 to 1.3 THz. Based on the meta-atom design, we further extend the functionalities by introducing phase-gradients when VO_2 is in its fully metallic state and consequently achieve polarization-insensitive beam-steering and

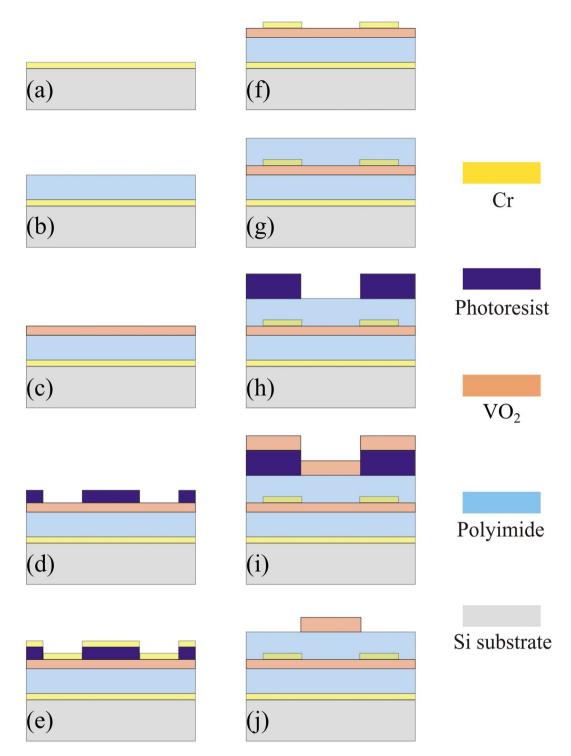


Figure 9. Potential fabrication process of the processed structure: (a) 300-nm-thick Cr layer is deposited on double-side-polished Si substrate; (b) 30- μ m-thick polyimide layer is spin coated and cured at high temperature (~300°C) (c) 1- μ m-thick VO₂ layer is magneton sputtered and annealed at ~450°C; (d) Photoresist is spin coated and optical lithography; (e) Cr is deposed. (f) Lift-off process; (g) 34- μ m-thick polyimide layer is spin coated and cured at high temperature (~300°C). (h) Photoresist is spin coated and optical lithography; (i) 1- μ m-thick VO₂ layer is magneton sputtered. (j) Lift-off process and the remaining VO₂ is annealed at ~450°C. The polyimide can survive at high temperature up to 450°C.

polarization-splitting, while maintaining broadband absorption in insulating state. It should be emphasized that the achieved two functionalities exhibit comparable and even superior performance once compared with the existing metasurface-based absorbers 72 and beam-steerers $^{74-76}$, in terms of efficiencies and operating bandwidth.

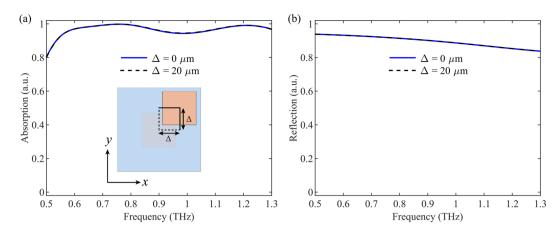


Figure 10. Tolerance analysis when there is multi-layer alignment error. (a) Simulated absorption of the homogeneous metasurface at normal incidence when VO_2 is in its insulating state with $\sigma = 200$ S/m. (b) Simulated reflection of the homogeneous metasurface at normal incidence when VO_2 is in its fully metallic state with $\sigma = 2 \times 10^5$ S/m. The inset in (a) shows the schematic of the mis-aligned structure. The geometrical parameters are the same as those in Fig. 1.

Additionally, the fully insulator-to-metal transition makes VO_2 an excellent candidate to bridge two isolated devices together, which is hard to achieve with other phase-change materials possessing limited tunability. Although VO_2 only exhibits volatile switching, it is easier to realize reversible tuning between insulating and metallic states with lower power consumption, superior to GST alloys which need high power density and protective layer. The proposed switchable THz metasurfaces can enable advanced applications in THz society, such as temperature sensor and imaging.

Data Availability

All relevant data are within the paper.

References

- 1. Kildishev, A. V., Boltasseva, A. & Shalaev, V. M. Planar photonics with metasurfaces. Science 339, 1232009 (2013).
- 2. Yu, N. & Capasso, F. Flat optics with designer metasurfaces. Nat. Mater. 13, 139 (2014).
- 3. Chen, H., Taylor, A. J. & Yu, N. A review of metasurfaces: Physics and applications. Rep. Prog. Phys. 79, 076401 (2016).
- 4. Ding, F., Pors, A. & Bozhevolnyi, S. I. Gradient metasurfaces: A review of fundamentals and applications. *Rep. Prog. Phys.* 81, 026401 (2017).
- 5. Yu, N. et al. Light propagation with phase discontinuities: Generalized laws of reflection and refraction. Science 334, 333–337 (2011).
- 6. Ni, X., Emani, N. K., Kildishev, A. V., Boltasseva, A. & Shalaev, V. M. Broadband light bending with plasmonic nanoantennas. *Science* 335, 427–427 (2012).
- 7. Sun, S. et al. High-efficiency broadband anomalous reflection by gradient meta-surfaces. Nano Lett. 12, 6223-6229 (2012).
- Pfeiffer, C. & Grbic, A. Metamaterial Huygens' surfaces: Tailoring wave fronts with reflectionless sheets. Phys. Rev. Lett. 110, 197401 (2013).
- 9. Pors, A., Albrektsen, O., Radko, I. P. & Bozhevolnyi, S. I. Gap plasmon-based metasurfaces for total control of reflected light. Sci. Rep. 3, 2155 (2013).
- 10. Cui, T. J., Qi, M. Q., Wan, X., Zhao, J. & Cheng, Q. Coding metamaterials, digital metamaterials and programmable metamaterials. Light: Science & Applications 3, e218 (2014).
- 11. Luo, W., Xiao, S., He, Q., Sun, S. & Zhou, L. Photonic spin Hall effect with nearly 100% efficiency. Adv. Opt. Mater. 3, 1102–1108 (2015).
- 12. Pors, A., Ding, F., Chen, Y., Radko, I. P. & Bozhevolnyi, S. I. Random-phase metasurfaces at optical wavelengths. Sci. Rep. 6, 28448 (2016).
- 13. Tang, S. W., Ding, F., Jiang, T., Cai, T. & Xu, H. Polarization-selective dual-wavelength gap-surface plasmon metasurfaces. *Opt. Express* 26, 23760–23769 (2018).
- Liu, Y., Liu, C., Song, K., Li, M. & Zhao, X. A broadband high-transmission gradient phase discontinuity metasurface. *Journal of Physics D: Applied Physics* 51, 095103 (2018).
- 15. Sun, S. *et al.* Gradient-index meta-surfaces as a bridge linking propagating waves and surface waves. *Nat. Mater.* **11**, 426 (2012).
- 16. Huang, L. et al. Helicity dependent directional surface plasmon polariton excitation using a metasurface with interfacial phase discontinuity. Light: Science & Applications 2, e70 (2013).
- 17. Pors, A., Nielsen, M. G., Bernardin, T., Weeber, J. & Bozhevolnyi, S. I. Efficient unidirectional polarization-controlled excitation of surface plasmon polaritons. *Light: Science & Applications* 3, e197 (2014).
- 18. Sun, W, He, Q, Sun, S. & Zhou, L. High-efficiency surface plasmon meta-couplers: Concept and microwave-regime realizations. Light: Science & Applications 5, e16003 (2016).
- 19. Chen, X. et al. Dual-polarity plasmonic metalens for visible light. Nat. Commun. 3, 1198 (2012).
- 20. Pors, A., Nielsen, M. G., Ériksen, R. L. & Bozhevolnyi, S. I. Broadband focusing flat mirrors based on plasmonic gradient metasurfaces. *Nano Lett.* 13, 829–834 (2013).
- 21. Huntington, M. D., Lauhon, L. J. & Odom, T. W. Subwavelength lattice optics by evolutionary design. *Nano Lett.* 14, 7195–7200 (2014).
- Khorasaninejad, M. et al. Metalenses at visible wavelengths: Diffraction-limited focusing and subwavelength resolution imaging. Science 352, 1190–1194 (2016).
- Chen, W. T. et al. High-efficiency broadband meta-hologram with polarization-controlled dual images. Nano Lett. 14, 225–230 (2013).
- 24. Zheng, G. et al. Metasurface holograms reaching 80% efficiency. Nat. Nanotechnol. 10, 308 (2015).

- 25. Li, X. et al. Multicolor 3D meta-holography by broadband plasmonic modulation. Science advances 2, e1601102 (2016).
- 26. Guo, W., Liu, Y. & Han, T. Ultra-broadband infrared metasurface absorber. Opt. Express 24, 20586-20592 (2016).
- 27. Song, Q. et al. Water-resonator-based metasurface: An ultrabroadband and near-unity absorption. Adv. Opt. Mater. 5, 1601103 (2017).
- 28. Pors, A., Nielsen, M. G. & Bozhevolnyi, S. I. Broadband plasmonic half-wave plates in reflection. Opt. Lett. 38, 513-515 (2013).
- 29. Grady, N. K. et al. Terahertz metamaterials for linear polarization conversion and anomalous refraction. Science 340, 1304–1307 (2013).
- 30. Ding, F., Wang, Z., He, S., Shalaev, V. M. & Kildishev, A. V. Broadband high-efficiency half-wave plate: A supercell-based plasmonic metasurface approach. ACS Nano 9, 4111–4119 (2015).
- 31. Pors, A., Nielsen, M. G. & Bozhevolnyi, S. I. Plasmonic metagratings for simultaneous determination of Stokes parameters. *Optica* 2, 716–723 (2015).
- 32. Maguid, E. et al. Photonic spin-controlled multifunctional shared-aperture antenna array. Science 352, 1202-1206 (2016).
- 33. Ding, F., Pors, A., Chen, Y., Zenin, V. A. & Bozhevolnyi, S. I. Beam-size-invariant spectropolarimeters using gap-plasmon metasurfaces. *ACS Photonics* 4, 943–949 (2017).
- 34. Ding, F., Chen, Y. & Bozhevolnyi, S. Metasurface-based polarimeters. Applied Sciences 8, 594 (2018).
- 35. Zhang, C. et al. Multichannel metasurface for simultaneous control of holograms and twisted light beams. ACS Photonics 4, 1906–1912 (2017).
- 36. Tang, S. W. et al. Multifunctional metasurfaces based on the "merging" concept and anisotropic single-structure meta-atoms. Applied Sciences 8, 555 (2018).
- 37. Zhong, S. et al. Transparent transmission-selective radar-infrared bi-stealth structure. Opt. Express 26, 16466–16476 (2018).
- 38. Xu, H. *et al.* Multifunctional microstrip array combining a linear polarizer and focusing metasurface. *IEEE Trans. Antennas Propag* **64**, 3676–3282 (2016).
- 39. Cai, T. et al. High-performance bifunctional metasurfaces in transmission and reflection geometries. Adv. Opt. Mater. 5, 1600506 (2017).
- Cai, T. et al. High-efficiency and full-space manipulation of electromagnetic wave fronts with metasurfaces. Phys. Rev. Appl. 8, 034033 (2017).
- 41. Xu, H. X., Tang, S., Ling, X., Luo, W. & Zhou, L. Flexible control of highly-directive emissions based on bifunctional metasurfaces with low polarization cross-talking. *Ann. Phys.-Berlin* **529**, 1700045 (2017).
- Pan, W., Cai, T., Tang, S., Zhou, L. & Dong, J. Trifunctional metasurfaces: Concept and characterizations. Opt. Express 26, 17447–17457 (2018).
- 43. Ding, F., Deshpande, R. & Bozhevolnyi, S. I. Bifunctional gap-plasmon metasurfaces for visible light: Polarization-controlled unidirectional surface plasmon excitation and beam steering at normal incidence. Light: Science & Applications 7, 17178 (2018).
- 44. Ding, F., Yang, Y., Deshpande, R. A. & Bozhevolnyi, S. I. A review of gap-surface plasmon metasurfaces: Fundamentals and applications. *Nanophotonics* 7, 1129–1156 (2018).
- 45. Wang, Q. et al. Optically reconfigurable metasurfaces and photonic devices based on phase change materials. *Nat. Photonics* 10, 60–65 (2016).
- 46. Wuttig, M., Bhaskaran, H. & Taubner, T. Phase-change materials for non-volatile photonic applications. *Nat. Photonics* 11, 465 (2017).
- 47. Du, K. et al. Control over emissivity of zero-static-power thermal emitters based on phase-changing material GST. Light: Science & Applications 6, e16194 (2017).
- 48. Tian, J. et al. Active control of anapole states by structuring the phase-change alloy Ge₂Sb₂Te₅. Nat. Commun. 10, 396 (2019).
- 49. Yin, X. et al. Beam switching and bifocal zoom lensing using active plasmonic metasurfaces. Light: Science & Applications 6, e17016
- Galarreta, C. R. et al. Nonvolatile reconfigurable Phase-Change metadevices for beam steering in the near infrared. Adv. Funct. Mater. 28, 1704993 (2018).
- 51. Zhang, M. et al. Plasmonic metasurfaces for switchable photonic spin-orbit interactions based on phase change materials. Advanced Science 5, 1800835 (2018).
- 52. Chu, C. H. et al. Active dielectric metasurface based on phase-change medium. Laser Photonics Rev. 10, 986-994 (2016).
- 53. Gholipour, B., Zhang, J., MacDonald, K. F., Hewak, D. W. & Zheludev, N. I. An all-optical, non-volatile, bidirectional, phase-change meta-switch. *Adv. Mater.* 25, 3050–3054 (2013).
- 54. Michel, A. U. et al. Reversible optical switching of infrared antenna resonances with ultrathin phase-change layers using femtosecond laser pulses. ACS Photonics 1, 833–839 (2014).
- 55. Driscoll, T. et al. Memory metamaterials. Science 325, 1518-1521 (2009).
- 56. Liu, M. et al. Terahertz-field-induced insulator-to-metal transition in vanadium dioxide metamaterial. Nature 487, 345 (2012).
- Jostmeier, T., Zimmer, J., Karl, H., Krenner, H. J. & Betz, M. Optically imprinted reconfigurable photonic elements in a VO₂ nanocomposite. Appl. Phys. Lett. 105, 071107 (2014).
- 58. Son, T. V., Ba, C., Vallée, R. & Haché, A. Nanometer-thick flat lens with adjustable focus. Appl. Phys. Lett. 105, 231120 (2014).
- 59. Lv, T. T. et al. Hybrid metamaterial switching for manipulating chirality based on VO₂ phase transition. Sci. Rep. **6**, 23186 (2016).
- 60. Wang, S., Kang, L. & Werner, D. H. Hybrid resonators and highly tunable terahertz metamaterials enabled by vanadium dioxide (VO₂). Sci. Rep. 7, 4326 (2017).
- 61. Ding, F., Zhong, S. & Bozhevolnyi, S. I. Vanadium dioxide integrated metasurfaces with switchable functionalities at terahertz frequencies. *Adv. Opt. Mater.* **6**, 1701204 (2018).
- 62. Song, Z., Wang, K., Li, J. & Liu, Q. H. Broadband tunable terahertz absorber based on vanadium dioxide metamaterials. *Opt. Express* 26, 7148–7154 (2018).
- 63. Dong, K. et al. A lithography-free and field-programmable photonic metacanvas. Adv. Mater. 30, 1703878 (2018).
- Zhou, G. et al. Broadband and high modulation-depth THz modulator using low bias controlled VO₂-integrated metasurface. Opt. Express 25, 17322–17328 (2017).
- 65. Charipar, N. A., Kim, H., Mathews, S. A. & Piqué, A. Broadband terahertz generation using the semiconductor-metal transition in VO₂. AIP Adv. 6, 015113 (2016).
- Zhao, Y. et al. Dynamic photoinduced controlling of the large phase shift of terahertz waves via vanadium dioxide coupling nanostructures. ACS Photonics 5, 3040–3050 (2018).
- 67. Zhang, Y. et al. Large phase modulation of THz wave via an enhanced resonant active HEMT metasurface. Nanophotonics 8, 153–170 (2018).
- 68. Shin, J., Park, K. H. & Ryu, H. Electrically controllable terahertz square-loop metamaterial based on VO₂ thin film. *Nanotechnology* 27, 195202 (2016).
- 69. Wang, D. et al. Multiband switchable terahertz quarter-wave plates via phase-change metasurfaces. IEEE Photonics J. 8, 1–8 (2016).
- Zhang, Y. et al. Photoinduced active terahertz metamaterials with nanostructured vanadium dioxide film deposited by sol-gel method. Opt. Express 22, 11070–11078 (2014).
- 71. Luo, Y. Y. *et al.* Terahertz conductivities of VO₂ thin films grown under different sputtering gas pressures. *J. Alloy. Compd.* **655**, 442–447 (2016).
- 72. Zhu, J. et al. Ultra-broadband terahertz metamaterial absorber. Appl. Phys. Lett. 105, 021102 (2014).

- 73. Kats, M. A., Blanchard, R., Genevet, P. & Capasso, F. Nanometre optical coatings based on strong interference effects in highly absorbing media. *Nat. Mater.* 11, 20–24 (2013).
- 74. Niu, T. et al. Terahertz reflectarray as a polarizing beam splitter. Opt. Express 22, 16148–16160 (2014).
- 75. Zang, X. et al. Metasurface for multi-channel terahertz beam splitters and polarization rotators. Appl. Phys. Lett. 112, 171111 (2018).
- 76. Cong, L. et al. All-optical active THz metasurfaces for ultrafast polarization switching and dynamic beam splitting. Light: Science & Applications 7, 28 (2018).
- 77. Deshpande, R., Zenin, V. A., Ding, F., Mortensen, N. A. & Bozhevolnyi, S. I. Direct characterization of near-field coupling in gap plasmon-based metasurfaces. *Nano Lett.* **18**, 6265–6270 (2018).

Acknowledgements

This work is supported by the National Natural Science Foundation of China (Grants No. 11604167, 61320106014, 61675104, 61701268), Natural Science Foundation of Zhejiang province, China (Grant No. LY19A040004), Natural Science Foundation of Ningbo City (No. 2016A610066, 2018A610093), K.C. Wong Magna Fund in Ningbo University, F.D. acknowledges the supporting of VILLUM Experiment (Grant No. 00022988) from VILLUM FONDEN.

Author Contributions

S.T. and F.D. proposed the idea. X.L, S.T. and F.D. contributed the in the design and theoretical calculation. S.T. and F.D. prepared the manuscript. J.Z. supervised the project. S.Z., Y.Y. and T.J. discussed the results and commented on the manuscript.

Additional Information

Competing Interests: The authors declare no competing interests.

Publisher's note: Springer Nature remains neutral with regard to jurisdictional claims in published maps and institutional affiliations.

Open Access This article is licensed under a Creative Commons Attribution 4.0 International License, which permits use, sharing, adaptation, distribution and reproduction in any medium or format, as long as you give appropriate credit to the original author(s) and the source, provide a link to the Creative Commons license, and indicate if changes were made. The images or other third party material in this article are included in the article's Creative Commons license, unless indicated otherwise in a credit line to the material. If material is not included in the article's Creative Commons license and your intended use is not permitted by statutory regulation or exceeds the permitted use, you will need to obtain permission directly from the copyright holder. To view a copy of this license, visit https://creativecommons.org/licenses/by/4.0/.

© The Author(s) 2019