SCIENTIFIC REPORTS

Received: 19 October 2018 Accepted: 14 February 2019 Published online: 07 March 2019

OPEN Research on the Hong-Ou-Mandel interference with two independent sources

Si Wang^{1,2,3}, Chen-Xi Liu^{1,2,3}, Jian Li^{1,2,3} & Qin Wang^{1,2,3}

In this paper, we carry out investigation on the HOM interference between two independent photons by using interference filters with different bandwidth both in theory and experiment. Our experimental results are consistent with the theoretical predictions. From the experimental and theoretical results, we find that interference filters with a narrower bandwidth can help to give a larger coherence length, due to the broadening of photon wave-packet in the spatial domain, resulting in an higher interference visibility. Furthermore, a combination of interference filters with different bandwidths may help to achieve a nice balance between coincidence counting rate and interference visibility. Our present work might provide valuable reference for further implementation of HOM interference in the field of quantum information.

Quantum interference plays an important role in quantum information processing, such as quantum cryptography¹, quantum teleportation², quantum repeater³, and linear optical quantum computation⁴⁻⁶. The Mach-Zehnder interferometer is usually used to detect the relative phase-shift between the two beams split from a single light source. In 1987, Hong, Ou and Mandel experimentally verified the interference with a beam splitter for two photons from a spontaneous parametric down conversion (SPDC) source, which is known as Hong-Ou-Mandel (HOM) interference. The HOM interference were performed in many experiments, such as the verification of Bell nonlocality^{7,8}, quantum key distribution⁹. Furthermore, with the help of polarization beam splitter (PBS), the HOM interferometer can also be performed for quantum logic operation¹⁰, and multi-photon entangled state generation, such as Greenberger-Horne-Zeilinger (GHZ) state^{11,12}, W state¹³, and cluster state¹⁴. Recently, interference with more photons is used for Boson sampling¹⁵ and quantum metrology¹⁶.

For two-photon cases, HOM interference is a second-order coherent effect in quantum optics that is caused by the combination of the indistinguishability and the probability amplitude that both photons are reflected and transmitted by the beam splitter¹⁷. Both the visibility and the width of HOM dip depend on the degree of indistinguishability of the two photons for temporal, spatial, or spectral character. Up to date, there have been plenty of interesting work studying on HOM interference. For example, Ou and Legero gave early discussions on time-resolved HOM interference between two independent heralded single-photon sources^{18,19}; Mosley et al. theoretically modelled photon-pairs in factorable states, and then experimentally realized HOM interference without spectral filters^{20,21}; Jin et al. studied HOM interference between different states, e.g., an pure heralded single-photon state and a weak coherent state²², two heralded single-photon sources or two thermal sources²³; Brańczyk displayed theoretical investigations on spectrally-resolved HOM interferences²⁴. Based on previous work, we made further investigation on HOM interference between two heralded photons from two independent SPDC processes, exploring the influence of spectral filtering. On one hand, we theoretically derived the coincidence probability of four-fold HOM interference considering the transmission functions in spectrum of interference filters and simulated it. On the other hand, we experimentally demonstrated the four-fold HOM interference and obtained a number of interference curves with different interference filters. At the bandwidth of 2 nm, both signal and idler from two SPDC sources, the visibility of HOM interference can reach 94.9% \pm 2.2% and the full width at half maximum (FWHM) is $254.4 \pm 12.4 \,\mu$ m.

This paper is organized as follows. In our paper, we firstly introduce the theory of HOM interference, including a basic model of two-photon interference and four-fold HOM interference with two independent SPDC

¹Institute of Quantum Information and Technology, Nanjing University of Posts and Telecommunications, Nanjing, 210003, China. ²Broadband Wireless Communication and Senser Network Technology, Key Lab of Ministry of Education, NUPT, Nanjing, 210003, China. ³Telecommunication and Networks, National Engineering Research Center, NUPT, Nanjing, 210003, China. Si Wang and Chen-Xi Liu contributed equally. Correspondence and requests for materials should be addressed to J.L. (email: jianli@njupt.edu.cn) or Q.W. (email: ginw@njupt.edu.cn)

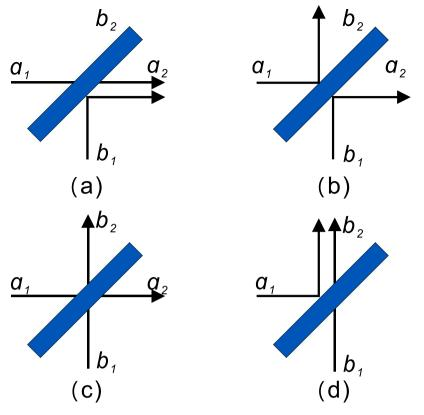


Figure 1. Four different ways for two photons to incident on a beam splitter.

sources. Secondly, we introduce the basic apparatuses and the experimental process in detail. Finally, the experimental results are discussed and a conclusion is summarized.

Results

Theory of HOM Interference. Considering a beam splitter which performs a unitary transformation from two input modes, a_1 and b_1 to two output ones a_2 and b_2 ,

$$\begin{cases} a_2 = \frac{1}{\sqrt{2}}(a_1 + b_1) \\ b_2 = \frac{1}{\sqrt{2}}(a_1 - b_1). \end{cases}$$
(1)

For each input mode, a single photon incidents on the splitter. There are four different input-output relations as shown in Fig. 1.

The input state of two photons before arriving at the beam splitter is

$$\psi^{in}\rangle = a_1^{\dagger}b_1^{\dagger}|0\rangle, \tag{2}$$

where a_1^{\dagger} and b_2^{\dagger} represent creation operators in beam splitter modes, *a* and *b*, respectively. The other properties of photons are labelled by 1 and 2. When some additional properties of two photons are identical, such as polarization, spectral mode^{25,26}, temporal mode²⁷, arrival time and transverse spatial mode, photons are indistinguishable. As a result, the two photons will always come out from the same output port due the destructive interference between the cases that both photons are transmitting and that both are reflected (see Fig. 1(b,c)). The process of two-photon interference can be modeled with a unitary \hat{U} as

$$\begin{split} \psi^{out} \rangle &= \widehat{U} |\psi^{in}\rangle \\ &= \widehat{U} (a_1^{\dagger} b_1^{\dagger}) |0\rangle \\ &= \left(\frac{1}{\sqrt{2}} a_2^{\dagger} + \frac{1}{\sqrt{2}} b_2^{\dagger} \right) \left(\frac{1}{\sqrt{2}} a_2^{\dagger} - \frac{1}{\sqrt{2}} b_2^{\dagger} \right) |0\rangle \\ &= \frac{1}{2} (a_2^{\dagger} a_2^{\dagger} - b_2^{\dagger} b_2^{\dagger}) |0\rangle. \end{split}$$
(3)

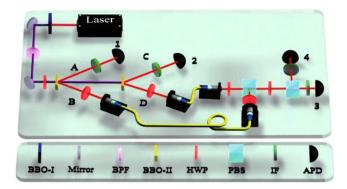


Figure 2. Experimental setup of HOM interference. There are two consecutive spontaneous parametric downconversion (SPDC) sources and an interferometer. BBO: a β -barium borate (BBO) crystal cut for collinear type-I phase-matching; BBO-II: type-II BBO; HWP: half-wave plate; 2 nm IF: interference filter with a full width at half maximum (FWHM) of 2 nm; APD: single-photon detector (The silicon avalanche photodiodes, SPCM-AQRH-13-FC by Excelitas Technologies, are used as single photon detectors, with the typical photon detection efficiency about 63% at 780 nm).

The original HOM interference was performed with two photons from a SPDC source. Here, let's consider the HOM interference with a polarization beam splitter for two independent photons heralded from two SPDC source. As shown in Fig. 2, the signal and idle photons from a non-collinear type-II beam-like SPDC source are respectively labeled as *A* and *B*. Photon *A* is detected by a single photon detector 1 as a trigger, and the heralded photon *B* is coupled into a single mode fiber and then collimated in horizontal polarization as an input mode of polarization beam splitter (PBS), which is transmittive for horizontally-polarized photon and reflective for vertically-polarized one. In the same way, the photon D, generated by the second SPDC source and heralded by detector 2, is collimated in the vertical polarization and sent to the other input of the PBS. The spatial modes of both photons are aligned carefully to ensure that they come out from the same output port mode, but in orthogonal polarization. An half-wavelength plate is inserted into the mode with the fast axis rotated 22.5 degrees relative to the horizontal direction, which transform the horizontal/vertical polarization into the diagonal/anti-diagonal one. A second PBS separate the horizontal polarization and the vertical one into two different spatial modes, which are coupled by two single-mode fibers, followed by two single-photon detectors 3 and 4. And four interferometric filters are inserted by the detectors to modulate the spectrum of the photons detected.

The joint spectral amplitude function of the signal and idler photon-pair for each SPDC are defined as $f_1(\omega_A, \omega_B)$ and $f_2(\omega_C, \omega_D)$ respectively, where the joint spectral amplitude is well approximated by $f(\omega_s, \omega_i) \propto \alpha(\omega_s, \omega_i) \varphi(\Delta k \cdot L)^{28,29}$. Here, $\alpha(\omega_s, \omega_i)$ is the pump spectral envelope function that assumed to be well described by a Gaussian function:

$$\begin{aligned} \alpha(\omega_s, \,\omega_i) &= \exp\left[-\left(\frac{\omega_p - \omega_{p_0}}{2\pi\sigma}\right)^2\right] \\ &= \exp\left[-\left(\frac{\omega_s + \omega_i - \omega_{p_0}}{2\pi\sigma}\right)^2\right], \end{aligned} \tag{4}$$

where ω_p and ω_{p} are the frequency and central frequency of the pump light respectively and σ denotes the pump spectral bandwidth. The phase-matching function $\varphi(\Delta k \cdot L)$ in a nonlinear crystal is given by

$$p(\Delta k \cdot L) = sinc(\Delta k \cdot L/2) = \frac{sin(\Delta k \cdot L/2)}{\Delta k \cdot L/2},$$
(5)

where L is the thickness of type-II BBO crystal. Δk can be calculated from the refractive index equation of light and the cutting angle of the crystal. The initial four-photon input state is given by

$$\begin{split} \left|\psi^{in}\right\rangle_{4} &= \int \int \int \int d\omega_{A} d\omega_{B} d\omega_{C} d\omega_{D} \\ & a^{\dagger}(\omega_{A}) b^{\dagger}(\omega_{B}) c^{\dagger}(\omega_{C}) d^{\dagger}(\omega_{D}) \\ & f_{1}(\omega_{A}, \omega_{B}) f_{2}(\omega_{C}, \omega_{D}) |0\rangle, \end{split}$$
(6)

where ω is the angular frequency. Similar to Eq. (3), the state after the second PBS is then given by

$$\begin{split} |\psi^{out}\rangle_{4} &= \widehat{U}|\psi^{in}\rangle_{4} \\ &= \frac{1}{2} \int \int \int \int d\omega_{A} d\omega_{B} d\omega_{C} d\omega_{D} e^{-i\omega_{D}\tau} \\ &\times f_{1}(\omega_{A}, \,\omega_{B}) f_{2}(\omega_{C}, \,\omega_{D}) a^{\dagger}(\omega_{A}) c^{\dagger}(\omega_{C}) \\ &\times [b^{\dagger}(\omega_{B}) b^{\dagger}(\omega_{D}) + b^{\dagger}(\omega_{D}) d^{\dagger}(\omega_{B}) \\ &- b^{\dagger}(\omega_{B}) d^{\dagger}(\omega_{D}) - d^{\dagger}(\omega_{B}) d^{\dagger}(\omega_{D})]|0\rangle, \end{split}$$
(7)

where, τ is the time delay between path *B* and path *D*. The operator describing a click for detector 1 is written as

$$\widehat{P}_{A} = \int d\omega_{1} a^{\dagger}(\omega_{1}) |0\rangle \langle 0|a(\omega_{1})\phi_{1}(\omega_{1}), \qquad (8)$$

and similar to other detectors 2, 3, and 4 can be similarly given by

$$\widehat{P}_{B} = \int d\omega_{2} b^{\dagger}(\omega_{2}) |0\rangle \langle 0|b(\omega_{2})\phi_{2}(\omega_{2}), \qquad (9)$$

$$\widehat{P}_{C} = \int d\omega_{3} c^{\dagger}(\omega_{3}) |0\rangle \langle 0|c(\omega_{3})\phi_{3}(\omega_{3}), \qquad (10)$$

$$\widehat{P}_D = \int d\omega_4 d^{\dagger}(\omega_4) |0\rangle \langle 0| d(\omega_4) \phi_4(\omega_4), \qquad (11)$$

where $\phi_1(\omega_1)$, $\phi_2(\omega_2)$, $\phi_3(\omega_3)$ and $\phi_4(\omega_4)$ are the transmission functions in spectrum of the four interference filters. This transmission function approximate a Gaussian function which can be written as $\phi(\omega) = exp\{-[(\omega - \omega_0)/2\pi\sigma_s]^2\}$, where ω_0 is the center frequency of single photon and σ_s is a parameter related to the half width of the filter. Then we can calculate the four-fold coincidence probability P_4 between two independent sources by the following formula:

$$p_{4} = Tr \Big[|\psi^{out}\rangle_{4} \langle \psi^{out}|_{4} \widehat{P}_{A} \otimes \widehat{P}_{B} \otimes \widehat{P}_{C} \otimes \widehat{P}_{D} \Big] \\ \langle \psi^{out}|_{4} \widehat{P}_{A} \otimes \widehat{P}_{B} \otimes \widehat{P}_{C} \otimes \widehat{P}_{D} | \psi^{out} \rangle_{4}.$$
(12)

Inserting Eqs (7–11) into Eq. (12) and using some operations, e.g. $\langle 0|a(\omega)a^{\dagger}(\omega')|0\rangle = \delta(\omega - \omega')$, we can write the coincidence probability as

$$p_{4} = \frac{1}{4} \iiint d\omega_{A} d\omega_{B} d\omega_{C} d\omega_{D}'$$

$$\times \iiint d\omega_{I} d\omega_{2} d\omega_{3} d\omega_{4}$$

$$\times \iiint d\omega_{I} d\omega_{2} d\omega_{3} d\omega_{4}$$

$$\times \iiint d\omega_{I} d\omega_{B} d\omega_{C} d\omega_{D}$$

$$\times f_{1}^{*} (\omega_{A}', \omega_{B}') f_{2}^{*} (\omega_{C}', \omega_{D}') f_{1} (\omega_{A}, \omega_{B}) f_{2} (\omega_{C}, \omega_{D})$$

$$\times \phi_{1}(\omega_{1}) \phi_{2}(\omega_{2}) \phi_{3}(\omega_{3}) \phi_{4}(\omega_{4}) e^{-i(\omega_{D} - \omega_{D}')\tau}$$

$$\times [\delta(\omega_{D} - \omega_{2}) \delta(\omega_{B} - \omega_{4}) - \delta(\omega_{B} - \omega_{2}) \delta(\omega_{D} - \omega_{4})]$$

$$\times [\delta(\omega_{L}' - \omega_{2}) \delta(\omega_{B}' - \omega_{4}) - \delta(\omega_{B}' - \omega_{2}) \delta(\omega_{D}' - \omega_{4})]$$

$$\times [\delta(\omega_{A} - \omega_{1}) \delta(\omega_{C} - \omega_{3}) \delta(\omega_{A}' - \omega_{1}) \delta(\omega_{C}' - \omega_{3})]. \qquad (13)$$

To simplify the Eq. (13), two new functions $g_1(\omega_B, \omega_B')$ and $g_2(\omega_D, \omega_D')$ were defined as

$$g_{1}(\omega_{B}, \omega_{B}^{'}) = \int d\omega_{A} f_{1}^{*}(\omega_{A}, \omega_{B}) f_{1}(\omega_{A}, \omega_{B}^{'}) \phi_{1}(\omega_{A}), \qquad (14)$$

$$g_{2}(\omega_{D}, \omega_{D}^{'}) = \int \mathrm{d}\omega_{C} f_{2}^{*}(\omega_{C}, \omega_{D}) f_{2}(\omega_{C}, \omega_{D}^{'}) \phi_{3}(\omega_{C}).$$
(15)

Using the nature of delta functions, therefore the expression of p_4 can be simplified as

$$p_{4} = \frac{1}{4} \iint d\omega_{2} d\omega_{4} \phi_{2}(\omega_{2}) \phi_{4}(\omega_{4}) \\ \times [g_{1}(\omega_{4}, \omega_{4})g_{2}(\omega_{2}, \omega_{2}) \\ - g_{1}(\omega_{4}, \omega_{2})g_{2}(\omega_{2}, \omega_{4})e^{-i(\omega_{2}-\omega_{4})\tau} \\ - g_{1}(\omega_{2}, \omega_{4})g_{2}(\omega_{4}, \omega_{2})e^{-i(\omega_{4}-\omega_{2})\tau} \\ + g_{1}(\omega_{2}, \omega_{2})g_{2}(\omega_{4}, \omega_{4})].$$
(16)

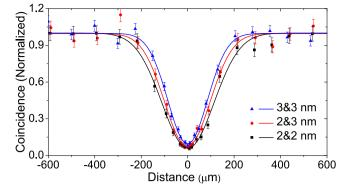


Figure 3. Experimental result of HOM interference curve. The coincidence probability (normalized) for photons from two independent SPDC sources pumped by pulsed lasers. These points represent experimentally measured data, and these full lines represent the results of Gaussian fitting based on these points. In all the interference curves, all interference filters are spectrally centered at 780 nm. The two heralding photons (*A&C*) pass through a 2 nm wide (at full width at half maximum) spectral filter. The two heralded photons (*B&D*) pass through three different sets of spectral filters: both with a 2 nm filter (square points, $V = 94.9\% \pm 2.2\%$); *B* with a 2 nm and *D* with a 3 nm filter (circular points, $V = 93.0\% \pm 2.3\%$); both with a 3 nm filter (Triangle points, $V = 90.8\% \pm 1.8\%$).

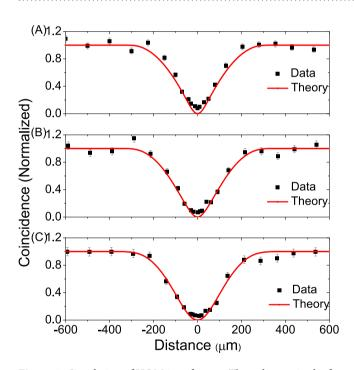


Figure 4. Simulation of HOM interference. The red curve in the figure is the theoretical curve of four-fold coincidence probability in port 1, 2, 3 & 4, and the black point is the actual measured data in the experiment. The error bars show the statistical fluctuation caused by finite data size.

.....

	VI	TF (μm)	EF (μm)
(A)	$90.8\% \pm 1.8\%$	226.7 ± 0.9	198.9 ± 7.7
(B)	$93.0\% \pm 2.3\%$	237.5 ± 0.6	226.8 ± 11.5
(C)	$94.9\% \pm 2.2\%$	248.2 ± 0.2	254.4 ± 12.4

Table 1. The interference filters at output port 3 & 4 are set with: (A) 3 & 3 nm, (B) 2 & 3 nm, (C) 2 & 2 nm; and the interference filters at output port 1 & 2 are all set at 2 nm.

Then we calculated the visibility of the HOM interference by

$$V = \frac{p_{max} - p_{min}}{p_{max}},\tag{17}$$

where p_{max} is the four-fold coincidence probability of no interference, and p_{min} is the four-fold coincidence probability of HOM dip. Based on the derivation above, we known that the coincidence probability which effect the interference visibility is related to the choice of interference filters. In general, $p_{max} = p_4(\tau = \infty)$, and $p_{min} = p_4(\tau = 0)$.

Experimental setup. In the experiment, a mode-locked Ti:Sapphire pulsed laser with it's center wavelength at 780 nm and the pulse length of less than 100 fs, is frequency-doubled into ultraviolet pulses at 390 nm by a β -barium borate (BBO) crystal cut for collinear type-I phase-matching. Then the 390 nm laser pumps two β -BBOs in sequence. Both of the crystals are 1 mm thick, and cut at angles $\theta_0 = 42.62^\circ$ and $\phi = 30^\circ$, for non-collinear type-II beam-like phase-matching. We get the two photon-pairs in mode A&B and C&D respectively. Finally, the photons in mode A and mode C enter into the single-photon detector respectively through two narrow-band filters with 2 nm FWHM. Two photons in mode B&D were coupled into a single mode fiber with an aspherical lens (*ModelF280FC*-780). What is more, the photons in mode B and mode D would pass through the interferometer via two optical fibers.

Due to the path difference between the two SPDC sources is about 0.81 m, we use two optical fibers with different lengths to compensate it within 0.5 m, so that these two photons in mode *B*&*D* could enter into the polarization beam splitter (PBS) at the same time. The length that the photons in mode *B* pass through the optical fibers is 2.57 m, *D* pass through the optical fibers is 2.01 m. Due to the fiber refractive index is 1.45, the difference between two optical fibers could approximately compensate the spatial distance between two BBO crystals. In addition, two photons in mode *B*&*D* are collimated and injected into the PBS at the same time by adjusting the distance in mode *D*.

During the experiment, the two-fold coincidence counting rates of both SPDC sources are about 7 kHz. To measure the HOM interference curve from the two independent photons, we record the four-fold coincidence counts while adjusting the position of collimator in mode *D*. The photons from port 3 and port 4 enter into the single-photon detector respectively by two narrow-band filters with different FWHW. The quadruple coincidence counting rate among the single-photon detectors (APDs) 1, 2, 3 & 4 is about 1 Hz when the position is far away from the dip. And, by changing the FWHM of narrow-band filter in port 3 & 4, we can gain many different kinds of HOM interference curves.

Discussion

It is meaningful to compare a variety of filters that have different kinds of bandwidths. According to the theoretical derivation, the interference visibility is related to the entangled light source and the spectrum of the interference filters. When keeping the spectrum parameter of the down-conversion light source in constant, the interference visibility is only related to the spectra of interference filters. By fixing the narrow-band filters in port 3&4, the spectrum of two triggered photons could be fixed, so the HOM interference curve could be changed by manipulating the interference filters before detectors in port 3 & 4.

In Fig. 3, we do comparison between HOM interference curves by setting interference filters with different bandwidths (2 nm or 3 nm), where the points are experimental data and curves correspond to the fitting results. Obviously, the interference curve presents a longer coherent length for the sets utilizing interference filters with a narrower bandwidth, see the curve marked with 2 & 2 nm. This is due to the broadening of the photon wave-packet in the spatial domain caused by a narrower interference filter. Meantime, a set of narrower interference filters (2 & 2 nm) can result in a lower coincidence counting rate compared with the set using a broader bandwidth (3 & 3 nm). On the other hand, we find that the HOM interference visibility between two independent sources also varies with the change of filtering. Among the above three sets, the one with two narrower interference filters 2 & 2 nm shows a highest visibility, which is due to the eliminating of the frequency distinguishability of photons by using narrower filters. The set of filters marked with 2 & 3 nm presents medium coincidence counts and a moderate visibility. Therefore, the combination of interference filters with difference bandwidths can give a nice balance between coincidence counting rate and interference visibility among the three curves.

In Fig. 4, we compare the experimental data with our theoretical predictions, where the points represent the experimental data and the curves refer to theoretical calculations. The experimental visibility of interference (VI), theoretical FWHM (TF) and experimental FWHM (EF) are listed out in Table 1, respectively. We find that the theoretical curves and experimental data are roughly in consistent with each other. Since light dispersion and purity of single photons are not taken into consideration in theoretical derivation, the visibility that we obtained is 100%. While in practical experiments, the above issues do exist and thus decrease the interference visibility. That is why the theoretical curve and the experimental data still have a slight deviation, see Fig. 4(A–C).

Conclusion

In summary, we have theoretically and experimentally investigated the four-fold HOM interference curves of two independent SPDC sources by employing different interference filters, getting pretty well consistence between experiment and theory. We find that a narrower interference filter can help to increase the interference visibility of HOM interference. Furthermore, by properly choosing combination of interference filters with different bandwidths, a nice balance between counting rates and interference visibility can be obtained. This work may provide valuable references for the implementation of HOM interferences, and further pave the way towards practical applications of quantum technologies.

References

- 1. Gisin, N., Ribordy, G., Tittel, W. & Zbinden, H. Quantum cryptography. Rev: Mod: Phys. 74, 145 (2002).
 - 2. Bouwmeester, D. et al. Experimental quantum teleportation. Nature. 390, 575 (1997).
 - 3. Briegel, H. J., Dür, W., Cirac, J. I. & Zoller, P. Quantum repeaters: the role of imperfect local operations in quantum communication. *Phys: Rev: Lett.* **81**, 5932 (1998).
 - 4. Knill, E., Laflamme, R. & Milburn, G. J. A scheme for efficient quantum computation with linear optics. Nature 409, 46 (2001).
 - 5. O'brien & Jeremy, L. Optical quantum computing. Science 318, 1567 (2007).
 - 6. Xu, J. S. et al. Demon-like algorithmic quantum cooling and its realization with quantum optics. Nat: Photonics. 8, 113–118 (2012).
 - Torgerson, J. R., Branning, D., Monken, C. H. & Mandel, L. Violations of locality in polarization-correlation measurements with phase shifters. *Phys. Rev. A.* 51, 4400 (1995).
 - 8. Liu, B. H. et al. Nonlocality from local contextuality. Phys: Rev: Lett. 117, 220402 (2016).
 - Wang, C. et al. Realistic device imperfections affect the performance of Hong-Ou-Mandel interference with weak coherent states. J: Lightwave Technol. 35, 4996–5002 (2017).
 - Gasparoni, S., Pan, J. W., Walther, P., Rudolph, T. & Zeilinger, A. Realization of a photonic controlled-NOT gate sufficient for quantum computation. *Phys. Rev. Lett.* 93, 020504 (2004).
- 11. Pan, J. W., Bouwmeester, D., Daniell, M., Weinfurter, H. & Zeilinger, A. Experimental test of quantum nonlocality in three-photon Greenberger-Horne-Zeilinger entanglement. *Nature* **403**, 515 (2000).
- 12. Huang, Y. F. et al. Experimental generation of an eight-photon Greenberger-Horne-Zeilinger state. Nat: commun. 2, 546 (2011).
- 13. Eibl, M., Kiesel, N., Bourennane, M., Kurtsiefer, C. & Weinfurter, H. Experimental realization of a three-qubit entangled W state. *Phys: Rev: Lett.* **92**, 077901 (2004).
- 14. Dai, H. N. et al. Holographic storage of biphoton entanglement. Phys: Rev: Lett. 108, 210501 (2012).
- 15. Crespi, A., Osellame, R. & Ramponi, R. Anderson localization of entangled photons in an integrated quantum walk. *Nat: Photonics.* 7, 322–328 (2013).
- 16. Su, Z. E. et al. Multiphoton interference in quantum fourier transform circuits and applications to quantum metrology. Phys: Rev: Lett. 119, 080502 (2017).
- 17. Fearn, H. & Loudon, R. Theory of two-photon interference. J: Opt: Soc: Am: B. 6, 917-927 (1989).
- Ou, Z. Y., Rhee, J. K. & Wang, L. J. Photon bunching and multiphoton interference in parametric down-conversion. *Phys: Rev: A.* 60, 593–604 (1999).
- 19. Legero, T., Wilk, T., Kuhn, A. & Rempe, G. Time-resolved two-photon quantum interference. Appl: Phys: B. 77, 797-802 (2003).
- 20. Mosley, P. J. et al. Heralded generation of ultrafast single photons in pure quantum states. Phys: Rev: Lett. 100, 133601 (2008).
- Mosley, P. J., Lundeen, J. S. & Smith, B. J. Conditional preparation of single photons using parametric downconversion: a recipe for purity. New J: Phys. 10, 093011 (2008).
- 22. Jin, R. B. et al. High-visibility nonclassical interference between intrinsically pure heralded single photons and photons from a weak coherent field. *Phys. Rev. A* 83, 031805 (2011).
- 23. Jin, R. B. et al. Spectrally resolved Hong-Ou-Mandel interference between independent photon sources. Opt: Express 23, 28836 (2015).
- Brańczyk, A. M. Hong-Ou-Mandel Interference. arXiv:quant-ph/1711.00080v1 (2017).
 Sharapova, P., Perez, A. M., Tikhonova, O. V. & Chekhova, M. V. Schmidt modes in the angular spectrum of bright squeezed
- vacuum. *Phys. Rev: A.* 91, 043816 (2015).
 26. Eckstein, A., Christ, A., Mosley, P. J. & Silberhorn, C. Highly efficient single-pass source of pulsed single-mode twin beams of light.
- Eckstein, A., Christ, A., Mosley, P. J. & Silberhorn, C. Highly efficient single-pass source of pulsed single-mode twin beams of light. *Phys: Rev. Lett.* 106, 013603 (2011).
- Ansari, V. *et al.* Tomography and purification of the temporal-mode structure of quantum light. *Phys. Rev. Lett.* **120**, 213601 (2018).
 Kaneda, F., Garay-Palmett, K., U'Ren, A. B. & Kwiat., P. G. Heralded single-photon source utilizing highly nondegenerate, spectrally
- factorable spontaneous parametric down conversion. Opt: Express 24, 10733 (2016).
- Lee, S. M., Kim, H., Cha, M. & Moon, H. S. Polarization-entangled photon-pair source obtained via type-II non-collinear SPDC process with PPKTP crystal. *Opt: Express.* 24, 2941 (2016).

Acknowledgements

We gratefully appreciate enlightened discussions with Tong-Jun Liu, Yang Wang and Chun-Hui Zhang. This work was financially supported by the National Key R&D Program of China (Grant Nos 2018YFA0306400, 2017YFA0304100), the National Natural Science Foundation of China (Grants Nos 61475197, 11774180, 61590932), the Natural Science Foundation of the Jiangsu Higher Education Institutions (Grant No. 15KJA120002), the Outstanding Youth Project of Jiangsu Province (Grant No. BK20150039) and the Postgraduate Research and Practice Innovation Program of Jiangsu Province.

Author Contributions

For this work, J.L. designed the experiment and assisted in data analyzing, S.W. and C.L. completed the experiment, processed data analyzing, and drew all the figures. Q.W. gave comments and discussions on this manuscript.

Additional Information

Competing Interests: The authors declare no competing interests.

Publisher's note: Springer Nature remains neutral with regard to jurisdictional claims in published maps and institutional affiliations.

Open Access This article is licensed under a Creative Commons Attribution 4.0 International License, which permits use, sharing, adaptation, distribution and reproduction in any medium or format, as long as you give appropriate credit to the original author(s) and the source, provide a link to the Creative Commons license, and indicate if changes were made. The images or other third party material in this article are included in the article's Creative Commons license, unless indicated otherwise in a credit line to the material. If material is not included in the article's Creative Commons license and your intended use is not permitted by statutory regulation or exceeds the permitted use, you will need to obtain permission directly from the copyright holder. To view a copy of this license, visit http://creativecommons.org/licenses/by/4.0/.

© The Author(s) 2019