

Correction: Author Correction

Received: 21 May 2018 Accepted: 31 August 2018

Published online: 17 September 2018

OPEN Kondo-like transport and magnetic field effect of charge carrier fluctuations in granular aluminum oxide thin films

C. Barone 1, H. Rotzinger, C. Mauro 1,3, D. Dorer, J. Münzberg, A. V. Ustinov, & S. Pagano 1

Granular aluminum oxide is an attractive material for superconducting quantum electronics. However, its low-temperature normal state transport properties are still not fully understood, while they could be related to the unconventional phenomenon of the superconductivity in this material. In order to obtain useful information on this aspect, a detailed study of charge carrier fluctuations has been performed in granular aluminum oxide films. The results of electric noise measurements indicate the presence of a Kondo-type spin-flip scattering mechanism for the conducting electrons in the normal state, at low temperatures. Moreover, the magnetic field dependence of the noise amplitude suggests that interface magnetic moments are the main source of fluctuations. The identification of the nature of fluctuation processes is a mandatory requirement for the improvement of quality and performance of quantum devices.

Quantum computation is one of the most attracting research fields, due to the possibility of implementing computational machines much more performant than classical computers¹. In the last yeas, great progresses have been achieved both from a theoretical and technological side², with the realization of proof-of-concept algorithms on quantum processors^{3,4}.

Among the most useful materials for quantum electronics, superconductors allow in principle the realization of scalable quantum integrated circuits. In particular, aluminum has already shown its potentials thanks to its low surface dielectric loss tangent⁵ and to the growth of a controllable oxide barrier between the electrodes of Josephson junctions. For quantum circuits where an enhanced kinetic inductance is of interest, granular aluminum oxide (AlO_x) is, among other materials, an interesting candidate. It offers a good combination of a low microwave loss superconducting state, as well as a very high normal state sheet resistance⁶. However, several issues regarding the normal state transport properties of AlO_x thin films deserve to be still understood, while they can have a relation with the unconventional superconducting mechanism in this type of material.

More in details, the origin of a metal-to-insulator transition, frequently observed above the superconducting critical temperature in AlO_x samples, is still a matter of debate and different theoretical interpretations have been proposed. As a first hypothesis, weak-localization effects, arising from electron interference, were considered responsible for the reduction of the low-temperature normal state conductivity of percolative superconducting aluminum films⁷. Later on, the low-temperature normal state resistance behaviour of granular aluminum films was explained in terms of a Kondo-like transport mechanism⁸. Recently, a low-temperature Mott transition has been identified in granular aluminum, as a consequence of a nanosize grains decoupling induced by a progressive reduction of the intergrain tunneling probability9. All these models have a solid physical background and seem to satisfactorily apply to the case of granular metals. Therefore, on the basis of standard electric transport investigations, it is very difficult to disentangle between them. A more sensitive experimental technique is then required.

In this respect, electric noise spectroscopy has proved to be a very effective and efficient method for studying the kinetic processes of the charge carriers in several systems. As examples, it has strongly contributed to clarify

¹Dipartimento di Fisica "E.R. Caianiello" and CNR-SPIN Salerno, Università di Salerno, I-84084 Fisciano, Salerno, Italy. ²Physikalisches Institut, Karlsruhe Institute of Technology, 76131, Karlsruhe, Germany. ³Dipartimento di Ingegneria, Università del Sannio, I-82100, Benevento, Italy. ⁴Russian Quantum Center, National University of Science and Technology MISIS, 119049, Moscow, Russia. Correspondence and requests for materials should be addressed to C.B. (email: cbarone@unisa.it)

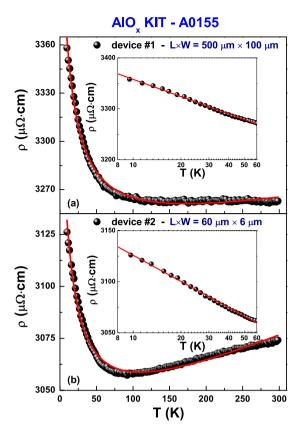


Figure 1. Resistivity versus temperature plots. The data refer to the large-strip device #1 (a) and to the small-strip device #2 (b). The red solid lines are the best fitting curves using equation (1) with the Kondo resistivity as the "insulating" term ρ_I . The enlargements of the low-temperature region (8–60 K) are shown as insets with a logarithmic temperature scale.

unsolved fundamental questions regarding the electronic properties of manganites ^{10,11}, iron-based superconductors ^{12,13}, carbon nanotube composites ¹⁴, and perovskite-based solar cells ¹⁵. Moreover, the study and control of fluctuation mechanisms plays a crucial role to improve the efficiency of the future devices for quantum information processing ¹⁶. Indeed, it is evident that an improvement of the quality of quantum computing devices is obtained by isolating the quantum bits (qubits) from external decoherence sources. The identification of the origin of charge carriers fluctuations is, therefore, essential for the reduction of these sources of decoherence ¹⁶.

In view of all these considerations, detailed DC electric and magneto-transport measurements, as well as voltage-noise analysis, of granular aluminum thin films are here reported. Different theoretical models have been considered and analyzed, in order to reproduce the experimental findings. The results obtained contribute to shed light on the normal state conductivity mechanisms, providing, also, interesting information that could help for a better understanding of the unconventional phenomenon of the superconductivity in granular films.

Results and Discussion

DC electrical transport measurements. The resistivity temperature dependence is shown in Fig. 1 for the large-strip device (device #1 in Fig. 1(a)) and for the small-strip device (device #2 in Fig. 1(b)). An evident increase at low temperatures is observed, in agreement with earlier findings in similar resistive films^{7,8}. Moreover, a characteristic minimum is clearly found only for the smaller device, see Fig. 1(b). In general, the ρ vs T behaviour can be modeled by two additive contributions: a metal-like and a generic "insulating" term as

$$\rho(T) = AT^n + \rho_I(T),\tag{1}$$

where the metallic resistivity AT^n is a power law with n=1, 2, or 5. In particular: n=1 indicates the presence of charged-impurity resistivity contributions 17,18 , n=2 is characteristic of the standard metallic Fermi-liquid behaviour, n=5 reveals resistivity contributions due to lattice vibration 19 . The "insulating" term ρ_I can be analyzed in terms of different models, as 20 : (I) Mott variable-range hopping (VRH), (II) Efros-Shklovskii (ES) localization, (III) two-dimensional (2D) weak localization (WL), (IV) three-dimensional (3D) weak localization (WL), (V) fluctuation-induced tunneling (FIT), and (VI) Kondo effect. The explicit temperature dependencies are reported in Tables 1 and 2. All these models are generally able to reproduce well the data, giving very similar values of statistical parameters (i.e., reduced χ^2 and coefficient of determination r^2) as shown in Tables 1 and 2, where the coefficients related to the metallic resistivity term are also reported. The various parameters describing the ρ_I term are discussed in details in ref. As an example, the curve corresponding to the Kondo-resistivity term is shown

Model	$A (\mu \Omega cm K^{-n})$	n	$\rho_I(T)$ -dependence	$\chi^2 imes 10^{-6}$	r ²
VRH	17.2 ± 0.8	0.36 ± 0.08	$Bexp\left[\left(\frac{T_0}{T}\right)^{0.25}\right]$	2.75	0.987
ES localization	0.32 ± 0.03	0.9±0.1	$Bexp\left[\left(\frac{T_0}{T}\right)^{0.5}\right]$	3.34	0.985
2DWL	307 ± 22	0.15 ± 0.04	$[G_0 + G_1 ln(T)]^{-1}$	2.62	0.988
3DWL	2.8 ± 0.4	0.8 ± 0.2	$[G_0 + G_1 T^{p/2}]^{-1}$	6.11	0.928
FIT	0.080 ± 0.004	1.0 ± 0.1	$\rho_0 exp\left[\frac{T_1}{T+T_0}\right]$	2.13	0.991
Kondo effect	0.52 ± 0.04	0.92 ± 0.09	$\rho_0 ln \left[\frac{T_0}{T} \right]$	2.43	0.989

Table 1. Comparison between different theoretical models of ρ vs T curves for device #1.

Model	$A (\mu \Omega cm K^{-n})$	n	$\rho_I(T)$ -dependence	$\chi^2 imes 10^{-6}$	r ²
VRH	6.0 ± 0.2	0.53 ± 0.05	$Bexp\left[\left(\frac{T_0}{T}\right)^{0.25}\right]$	7.71	0.979
ES localization	0.39 ± 0.02	0.9±0.1	$Bexp\left[\left(\frac{T_0}{T}\right)^{0.5}\right]$	7.94	0.974
2DWL	71 ± 7	0.29 ± 0.03	$[G_0 + G_1 ln(T)]^{-1}$	6.97	0.981
3DWL	0.7 ± 0.2	0.9 ± 0.2	$[G_0 + G_1 T^{p/2}]^{-1}$	14.9	0.863
FIT	0.154 ± 0.004	1.0 ± 0.1	$\rho_0 exp\left[\frac{T_1}{T+T_0}\right]$	6.41	0.983
Kondo effect	0.50 ± 0.04	0.93±0.09	$\rho_0 ln \left[\frac{T_0}{T} \right]$	7.04	0.980

Table 2. Comparison between different theoretical models of ρ vs T curves for device #2.

in Fig. 1 as a red solid line. The good agreement between theory and data is also shown by the enlargement of the low-temperature region, reported in the insets of Fig. 1 with a logarithmic temperature scale.

By analyzing the values of n, however, it is observed that, in the case of VRH and 2DWL, they are very far from the values predicted by the theory for the different scattering mechanisms producing the metallic resistivity term. Moreover, the best fitting curves obtained with ES localization give values of T_0 parameter several orders of magnitude smaller than those of aluminum compounds, which are usually characterized by a very high energy barrier.

Therefore, the only theoretical interpretations, capable to reproduce the experimental resistivity data and reasonable from a physical point of view, are: 3DWL, FIT, and Kondo effect. It is important to stress that the standard DC electrical analysis alone is not sufficient to precisely identify the exact physical origin of the transport mechanisms at work. In this respect, more sensitive measurements and an additional experimental analysis, performed with noise spectroscopy, can help in determining the cause of the observed resistivity behaviour.

Voltage-noise spectral density measurements. In the analysis of fluctuation processes, a crucial aspect is to establish the frequency composition of the measured voltage-noise spectral density S_V .

Figure 2 shows S_V at four different temperatures and at a constant bias current, for device #1 and device #2 in panels (a) and (b), respectively. Apart from a number of peaks at definite frequencies, due to external noise sources, a general trend is observed in all spectra. In particular, two distinct noise components are clearly visible: a first component, of 1/f-type, at low frequencies, and a second with constant amplitude in frequency, at higher frequencies. A general expression can be used to reproduce S_V as²¹

$$S_V(f, I, T) = \frac{K(T)}{f^{\gamma(T)}} I_{DC}^{\eta_1(T)} + C(T) I_{DC}^{\eta_2(T)}, \tag{2}$$

where K is the 1/f noise amplitude, γ is the frequency slope, varying in the range between 0.8 and 1.2, C is the "white noise" amplitude, η_1 and η_2 the exponents of the DC bias current. All these parameters are, in principle, temperature dependent. A good agreement between equation (2) and the experimental data is shown by the yellow solid lines in Fig. 2.

More in details, the temperature dependencies of η_1 and η_2 allow to distinguish between the different fluctuation mechanisms.

In the case of WL effects, nonequilibrium universal conductance fluctuations are established, and a linear dependence on I_{DC} of the 1/f noise is expected together with a current-independent white noise contribution $(\eta_1 = 1 \text{ and } \eta_2 = 0)^{22,23}$.

The possible presence of intergranular tunneling processes modeled in terms of FIT theory is connected to a quadratic bias current dependence both for the 1/f noise and for the white noise components $(\eta_1 = \eta_2 = 2)^{24}$.

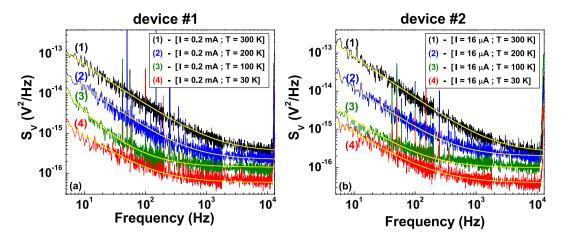


Figure 2. Voltage-spectral density of large-strip and small-strip devices. The frequency dependence of S_V , at four different temperatures and at a fixed DC bias current value, is shown for device #1 (**a**) and for device #2 (**b**). The yellow solid curves are the best fit using equation (2), where the η_1 and η_2 parameters have been evaluated at each temperature by varying the bias current.

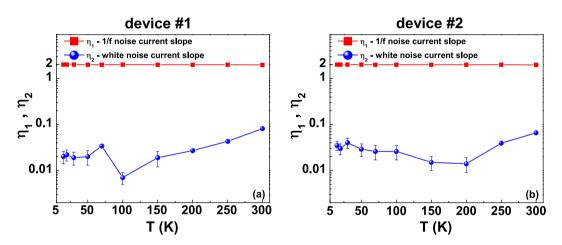


Figure 3. Voltage-noise current power exponents. The temperature dependencies of the bias current power exponents η_1 (red squares) and η_2 (blue circles) of equation (2) are shown for device #1 (**a**) and for device #2 (**b**). The lines are only guides to the eye.

When the low-temperature transport of a system is dominated by Kondo effect, standard resistance fluctuations occurs, characterized by a quadratic current dependence of the 1/f noise and a current-independent white noise, due to the Johnson thermal noise $4k_BTR$ ($\eta_1 = 2$ and $\eta_2 = 0$)²¹.

The data shown in Fig. 3 are obtained from the analysis of the S_V temperature and current dependence, reported in Supplementary Fig. S1, and indicate that resistance fluctuations are, most probably, the cause of the measured electric noise. Therefore, the normal state transport properties of granular aluminum films could be interpreted in terms of a Kondo model, as also recently speculated and confirmed with magneto-transport investigations by Bachar *et al.*⁸.

Once that the noise source has been attributed to resistance fluctuations, a standard approach, represented by the Hooge semi-empirical relation, can be used. The main idea behind this relation, which has no physical explanation, is that, whatever the carriers do when producing 1/f noise, they do it independently. This leads to the following expression for the 1/f noise²¹

$$S_V = \frac{\alpha_H}{n} \frac{1}{\Omega} \frac{1}{f^{\gamma}} R^2 I_{DC}^2, \tag{3}$$

where Ω is the sample volume, n is the carrier density, and α_H is the empirical Hooge constant; α_H/n is a normalized measure for the relative noise at different temperatures, useful when the carrier density is not known. Once the noise spectral density has been measured, from equation (3) it is straightforward to compute the noise level α_H/n . In Fig. 4, its temperature dependence is shown for the device #1 (green squares) and for device #2 (violet circles). As evident in the figure, the two different devices have comparable values of α_H/n and show a similar

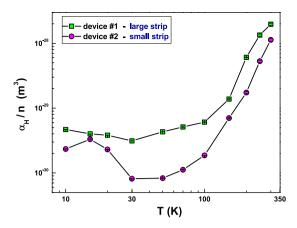


Figure 4. Noise level in terms of normalized Hooge parameter. Temperature dependence of α_H/n parameter for the large-strip (green squares) and small-strip (violet circles) devices. An unusual noise level increase is observed below 30 K.

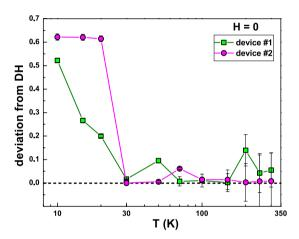


Figure 5. Check on the validity of the Dutta and Horn model. The deviation from DH model is experimentally estimated as the absolute value of the difference between the LHS and RHS of equation (4). The best fit to the experimental data of the RHS of equation (4) is obtained with $\lambda_0 = (1.4 \pm 0.2) \times 10^{13}$ Hz for both the devices.

temperature behaviour. In particular, a strong noise reduction occurs from 300 K down to 30 K. Moreover, below 30 K a moderate increase is observed, suggesting the occurrence of an additional fluctuation process.

One possible explanation for the observed noise temperature dependence can be identified in the, widely accepted, theory proposed by Dutta and Horn several years ago²⁵. In their model, the origin of resistance fluctuations is associated to vacancy and interstitial diffusion. The number of diffusing vacancies, determined by the temperature, is responsible for the noise amplitude. At the same time, the diffusion of vacancies, which is characterized by a distribution of activation energies, accounts for the 1/f nature of the frequency spectrum. This scenario can be applied to the case of granular aluminum, where grain boundaries can act as centers of vacancy creation. The validity of this theoretical interpretation can be verified by using the Dutta and Horn (DH) relation, defined as²⁵

$$\frac{\partial \ln\left[\frac{\alpha_H}{n}\frac{1}{\Omega}\right]}{\partial \ln T} = 1 - \ln\left(\frac{\lambda_0}{f^*}\right)(1-\gamma),\tag{4}$$

where λ_0 is a constant of the order of phonon frequencies, and f^* is a reference frequency usually fixed at 1 Hz. This equation relates the deviation of the noise spectrum from the linear temperature dependence to the deviation from the pure 1/f behaviour. The absolute value of the difference between the left- (LHS) and right-hand sides (RHS) of equation (4) can then be considered as a "figure of merit" for the applicability of the DH model. In Fig. 5 such "figure of merit" is shown for device #1 (green squares) and for device #2 (violet circles), indicating a significant deviation from the DH model at temperatures below 30 K. Therefore, another noise process has to be invoked at temperatures below 30 K. A possible source could be the spin-flip scattering of conducting electrons due to local magnetic moments, occurring in Kondo systems²⁶.

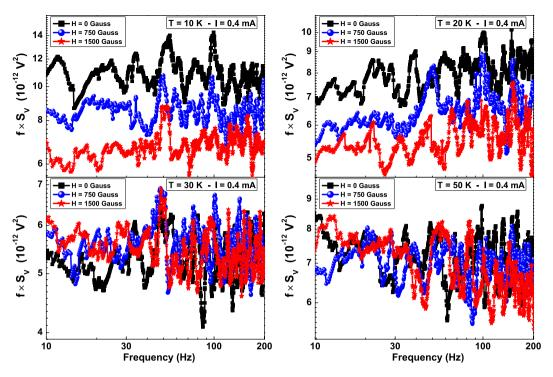


Figure 6. Magnetic field dependence of the normalized 1/f noise component for device #2. The low-frequency normalized 1/f noise is shown at four different temperatures, between 10 and 50 K, by fixing the bias current at 0.4 mA. The applied external magnetic field, up to 1500 Gauss, has an orientation parallel to the sample surface and perpendicular to the current in the sample.

Magnetic feld noise dependence. As well known, the Kondo effect, suggested as the source of fluctuations by the voltage-spectral density measurements, is essentially originated by magnetic moments interacting with conduction electrons. However, according to ref.⁸, due to the high electronic density of states, the presence of magnetic impurities, for instance iron, in an aluminum matrix can be ruled out. Therefore, another possible origin for magnetic moments in granular aluminum could be found in the presence of free spins attributed to surface effects at metal/oxide interfaces or to a volume effect^{27,28}. This interpretation has already been used to explain a negative magnetoresistance (MR) in nanoscale granular aluminum films, observed at low temperatures (below 30 K) with high-intensity magnetic fields (higher than 5 T)⁸.

So far noise measurements in high magnetic field (*H*) have never been done, due to the strong additional noise induced by the field in the sample and connecting wires through mechanical vibrations. However, noise spectroscopy is a technique more sensitive than conventional DC electric transport. Therefore, a possible negative magneto-noise effect could be expected also with weak applied magnetic fields, which are compatible with the noise measurement technique.

The results of such measurements are shown in Fig. 6, where the normalized 1/f noise fS_V , proportional to K for fixed bias current, is reported for the device #2 at T = 10, 20, 30 and 50 K and for H = 0, 750 and 1500 Gauss. A noise level reduction with H is observed at 10 K and at 20 K (see upper panels in Fig. 6), while no effect associated with H is found at 30 K and at higher temperatures (see lower panels in Fig. 6). This suggests that in the low-temperature region, where the Kondo effect is visible, the magnetic field seems to have an ordering effect that affects the charge carrier fluctuations.

This result can also be seen by looking at the temperature dependence of the normalized Hooge parameter α_H/n by varying H. In Fig. 7, this is shown together with the value predicted by the DH model equation (4). From the figure, it is clear that the DH model (red dashed line) well reproduces the experimental data above 30 K and represents the lower limit of the 1/f noise below 30 K. The additive low-temperature fluctuations can be reduced by an external magnetic field (see blue circles and green pentagons in Fig. 7) and completely suppressed for values of $H \geq 2000$ Gauss. This suggests that the observed excess noise below 30 K is of magnetic origin and is related to interface magnetic moments, probably formed at the Al/Al oxide interface. This scenario is compatible with the logarithmic resistance increase at low temperatures and with a negative MR effect, previously measured on similar samples.

In order to investigate the possibility of a magnetic phase transition occurring in the vicinity of 30 K, SQUID measurements on high-resistive AlO_x samples are currently in progress. However, it is here interesting to underline that an analogous phenomenon of noise reduction induced by polarized DC current has been found in disordered manganite thin films. In that case, a dominant role is played by the spin torque of interface magnetic moments, formed in the grain boundary regions²⁹.

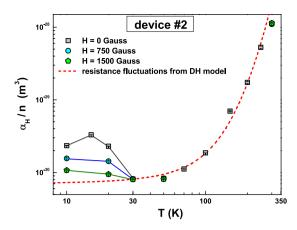


Figure 7. Relative noise level as a function of the external magnetic field. The temperature dependence of the normalized Hooge parameter α_H/n is shown at three different external magnetic fields. The noise amplitude values for device #2, obtained with the Dutta and Horn resistance fluctuations model, are reported as dashed red line.

Discussion and possible implications for the superconductive state. Once that the low-temperature magnetic nature of the fluctuations has been identified, it would be useful to make an estimation of the number of fluctuators. As already reported for disordered metallic thin films, which are characterized by an excess 1/f noise due to oxygen impurities and strongly related to grain size effects, the temperature-dependent number of "noisy" defects can be evaluated as: $N(T) = R_*^2(T)\beta^{-230}$. Here, the scattering power β for various point defects and impurities in most metallic compounds is fixed to 1 $\mu\Omega$, while the resistance noise magnitude R_*^2 is expressed as³⁰

$$R_*^2(T) = \frac{\alpha_H}{n} \frac{1}{\Omega} \left\{ \frac{R_{300}}{R(T)} [R(T) - R_{300}] \right\}^2, \tag{5}$$

where R_{300} is the room-temperature resistance value. Using equation (5) for device #2, the number of fluctuators is $N \approx 1.3 \times 10^4$ at 10 K (the lowest investigated temperature for noise analysis) and $N \approx 1.8 \times 10^2$ at 30 K. These values are much smaller than the number of grains in the investigated volume, that can be estimated as $N \approx 1 \times 10^8$, by assuming spherical grains with an average size of 4 nm + 1 nm oxide. This suggests, therefore, that only a fraction of the overall defects giving rise to a measurable resistivity upturn is also unstable and generates a measurable 1/f noise. Nonetheless, these unstable defects represent a very sensitive probe for the occurrence of the Kondo effect and of its magnetic dependence.

From equation (5) it is clear that the number of fluctuators is proportional to the normalized noise level α_H/n . This would imply that, by looking at Fig. 7, at low temperatures and in correspondence to the occurrence of the Kondo effect, there is an increase of fluctuators. However, it is not possible to exclude another explanation, that the occurrence of the magnetic inherent scattering associated to the Kondo effect enhances the amplitude of the resistance fluctuations while not changing the number of active fluctuators. In all cases described, the common experimental evidence is a noise reduction due to an external magnetic field, see Fig. 7.

The recent discovery of ferromagnetism in nonmagnetic oxides, such as CeO_2 , Al_2O_3 , ZnO, In_2O_3 , and $SnO_2^{31,32}$, strongly supports the magnetic origin of the low-temperature charge carrier fluctuation mechanism. In particular, it is assumed that the exchange interactions between interface localized electron spin moments, resulting from the oxygen vacancies, are the origin of ferromagnetism in these materials. The nature of these exchange interactions is still not clear, but one may expect that electrons trapped in oxygen vacancies are polarized to give a ferromagnetic effect³¹. Therefore, it is possible to speculate that the reduction of oxygen vacancies in granular films could reduce the spin density and, consequently, the scattering mechanism of magnetic moments with conduction electrons, responsible for the Kondo effect. A way to decrease the oxygen content is an annealing process. As shown in Fig. 8, un-annealed granular aluminum films can have high resistance values and are characterized by a resistance uprise before the superconducting transition (see red circles in Fig. 8). By annealing the samples, for 15 min at 250 °C and another 2 min at 300 °C in air⁶, a resistance decrease with the disappearance of the Kondo-like conductivity (see blue triangles in Fig. 8) it is observed. When a pure metallic conduction is restored, data reported in literature for various disordered metal films show that no noise increase occurs at low temperatures and no magnetic field dependence is found for the 1/f component^{21,25}.

The enhancement of the superconducting critical temperature in annealed samples, visible in Fig. 8, suggests a possible relation between superconductivity and the presence of a spin-flip scattering of conducting electrons. How this coexistence is possible is an intriguing issue and remains still unresolved. Noise spectroscopy may be useful to shed light on this phenomenology, providing information on a possible unconventional mechanism for superconductivity in granular films. Therefore, further theoretical and experimental work is necessary.

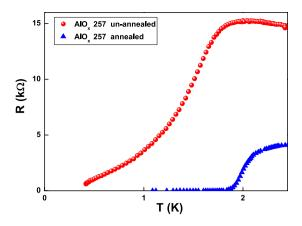


Figure 8. Annealing effect near the superconducting transition. R vs T curves at temperatures below 2.5 K are shown for a typical investigated sample before (red circles) and after (blue triangles) the annealing process. During heat treatment, the normal state resistance dropped from 5.5 k Ω to about 4.3 k Ω at room temperature, thus changing from a non-superconducting (above 300 mK) to a superconducting state below 1.8 K. These measurements have been performed by using a 3 He cryostat with an operational range down to 300 mK. It is interesting to note that the sheet resistance of the annealed film does practically not change from 300 K down to 2.5 K, while the un-annealed sample shows an increase to ~15 k Ω .

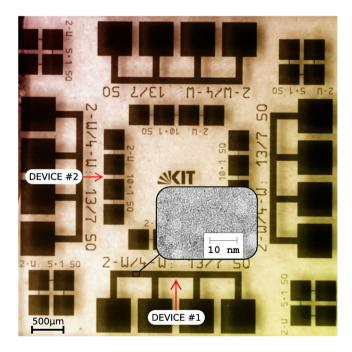


Figure 9. Optical image of the fabricated granular aluminium oxide sample. The inset shows a TEM micrograph with the typical granular structure of films with a similar sheet resistance⁶. The average grain size is about 4 nm. The four-probe contact configuration is shown for the two investigated devices (large-strip device #1 and small-strip device #2).

Conclusions

Transport and noise measurements in granular aluminum thin films support the idea that at high temperature the carrier transport is dominated by charge impurity resistivity contributions. At low temperatures, an upturn of resistivity is observed, which has been attributed to several possible mechanisms. The noise spectroscopy results strongly indicate that the Kondo effect, conventionally ascribed to magnetic impurities, is responsible of the observed behaviour. The magnetic field dependence of noise amplitude suggests that the interface magnetic moments, probably formed at the Al/Al oxide interface, are the main fluctuators. This could be of importance also at lower temperatures and in the superconducting state, as a possible source of decoherence in systems employing this material.

Methods

Granular aluminum oxide thin film samples of a thickness of 20 nm were grown at room temperature by DC magnetron sputter deposition onto a sapphire substrate. The details of the fabrication process are reported in ref.⁶, where also the reproducibility and stability of the sheet resistance of different samples as well as their kinetic inductance in the superconducting state are discussed. However, here slightly different process conditions were used. In order to remove contaminants from the substrate surface prior to the AlO_x sputter deposition, the samples were cleaned using a pulsed DC Ar plasma for 1 min at a power of 20 W. The pulsed DC AlO_x sputter process operated at a power of 150 W, a repetition rate of 50 kHz, and an Ar/O₂ pressure of 3 μ bar. The sample was patterned using an optical resist mask, producing 5×5 mm² chips, with a layout shown in Fig. 9. The experimental results of two different devices are here reported. Device #1 is a strip of length 500 μ m and width 100 μ m. The voltage was measured through two striplines of length 300 μ m and width 100 μ m. These contributed to overall noise even if there was no current flowing. Device #2 is a strip of length 60 μ m and width 6 μ m. The voltage was measured through two square pads of size 300 μ m \times 300 μ m. These had a negligible contribution to overall noise.

Electric transport measurements were performed in a closed-cycle refrigerator with temperature stabilization between 300 and 8 K. Low-noise DC and AC electronic bias and readout were used. In particular, the AC signal was amplified with a Signal Recovery 5113 preamplifier, analyzed with a dynamic signal analyzer type HP35670A, and acquired with an automated LabVIEW software. The possible presence of spurious noise sources, essentially due to wire bonding contacts, was ruled out by resorting to a dedicated experimental procedure, described in ref.³³. A dipole electromagnet, type 3470 from GMW Associates, was used for the generation of the external magnetic field. The gap between the coils, fixed by the experimental setup constraint, allows to reach a maximum magnetic field value of 1500 Gauss at the maximum operating current of 3.5 A without water cooling.

References

- 1. Devoret, M. H. & Schoelkopf, R. J. Superconducting circuits for quantum information: an outlook. Science 339, 1169-1174 (2013).
- Colless, J. I. et al. Computation of molecular spectra on a quantum processor with an error-resilient algorithm. Phys. Rev. X 8, 011021 (2018).
- 3. Monz, T. et al. Realization of a scalable Shor algorithm. Science 351, 1068-1070 (2016).
- 4. Debnath, S. et al. Demonstration of a small programmable quantum computer with atomic qubits. Nature 536, 63-66 (2016).
- 5. Wang, C. et al. Surface participation and dielectric loss in superconducting qubits. Appl. Phys. Lett. 107, 162601 (2015).
- Rotzinger, H. et al. Aluminium-oxide wires for superconducting high kinetic inductance circuits. Supercond. Sci. Technol. 30, 025002 (2017).
- 7. Yamada, K., Shinozaki, B. & Kawaguti, T. Weak localization and magnetoconductance in percolative superconducting aluminum films. *Phys. Rev. B* **70**, 144503 (2004).
- 8. Bachar, N., Lerer, S., Hacohen-Gourgy, S., Almog, B. & Deutscher, G. Kondo-like behavior near the metal-to-insulator transition of nanoscale granular aluminum. *Phys. Rev. B* 87, 214512 (2013).
- 9. Bachar, N. et al. Mott transition in granular aluminum. Phys. Rev. B 91, 041123(R) (2015).
- 10. Barone, C. et al. Charge density waves enhance the electronic noise of manganites. Phys. Rev. B 80, 115128 (2009).
- 11. Przybytek, J., Fink-Finowicki, J., Puźniak, R., Markovich, V. & Jung, G. Noise signatures of metastable resistivity states in ferromagnetic insulating manganite. J. Appl. Phys. 118, 043903 (2015).
- 12. Barone, C. et al. Thermal and voltage activated excess 1/f noise in FeTe_{0.5}Se_{0.5} epitaxial thin films. Phys. Rev. B 83, 134523 (2011).
- 13. Barone, C. et al. Probing transport mechanisms of BaFe₂As₂ superconducting films and grain boundary junctions by noise spectroscopy. Sci. Rep. 4, 6163 (2014).
- 14. Barone, C., Landi, G., Mauro, C., Neitzert, H. C. & Pagano, S. Universal crossover of the charge carrier fluctuation mechanism in different polymer/carbon nanotubes composites. *Appl. Phys. Lett.* **107**, 143106 (2015).
- Landi, G. et al. Correlation between electronic defect states distribution and device performance of perovskite solar cells. Adv. Sci. 4, 1700183 (2017).
- 16. Paladino, E., Galperin, Y. M., Falci, G. & Altshuler, B. L. 1/f noise: implications for solid-state quantum information. *Rev. Mod. Phys.* 86, 361–418 (2014).
- 17. Hor, P. H. et al. High-pressure study of the new Y-Ba-Cu-O superconducting compound system. Phys. Rev. Lett. 58, 911–912 (1987).
- 18. Cava, R. J. et al. Bulk superconductivity at 91 K in single-phase oxygen-deficient perovskite Ba₂YCu₃O₉₋₈. Phys. Rev. Lett. **58**, 1676–1679 (1987).
- 19. Ziman, J. M. Electrons and Phonons (Clarendon Press, Oxford, 1960).
- 20. Lee, P. A. & Ramakrishnan, T. V. Disordered electronic systems. Rev. Mod. Phys. 57, 287-337 (1985).
- 21. Kogan, S. Electronic Noise and Fluctuations in Solids (Cambridge University Press, Cambridge, 1996).
- 22. Barone, C. et al. Universal origin of unconventional 1/f noise in the weak-localization regime. Phys. Rev. B 87, 245113 (2013).
- 23. Barone, C. et al. Nonequilibrium fluctuations as a distinctive feature of weak localization. Sci. Rep. 5, 10705 (2015).
- 24. Savo, B., Barone, C., Galdi, A. & Di Trolio, A. dc transport properties and resistance fluctuation processes in Sr₂FeMoO₆ polycrystalline thin films. *Phys. Rev. B* 73, 094447 (2006).
- 25. Dutta, P. & Horn, P. M. Low-frequency fluctuations in solids: 1/f noise. Rev. Mod. Phys. 53, 497–516 (1981).
- 26. Monod, P. Magnetic field dependence of the Kondo resistivity minimum in CuFe and CuMn alloys. *Phys. Rev. Lett.* **19**, 1113–1117 (1967)
- 27. Faoro, L. & Ioffe, L. B. Microscopic origin of low-frequency flux noise in Josephson circuits. *Phys. Rev. Lett.* **100**, 227005 (2008).
- 28. Sendelbach, S. et al. Magnetism in SQUIDs at millikelvin temperatures. Phys. Rev. Lett. 100, 227006 (2008).
- 29. Barone, C. et al. Spin-polarized current effects in disordered La_{0.7}Ba_{0.3}MnO₃ half-metal thin films. J. Phys. D: Appl. Phys. 43, 245001 (2010).
- 30. Scofield, J. H., Mantese, J. V. & Webb, W. W. 1/f noise of metals: a case for extrinsic origin. Phys. Rev. B 32, 736-742 (1985).
- 31. Sundaresan, A., Bhargavi, R., Rangarajan, N., Siddesh, U. & Rao, C. N. R. Ferromagnetism as a universal feature of nanoparticles of the otherwise nonmagnetic oxides. *Phys. Rev. B* 74, 161306(R) (2006).
- 32. Kumar, A., Kumar, J. & Priya, S. Defect and adsorbate induced ferromagnetic spin-order in magnesium oxide nanocrystallites. *Appl. Phys. Lett.* **100**, 192404 (2012).
- 33. Barone, C. et al. Experimental technique for reducing contact and background noise in voltage spectral density measurements. Rev. Sci. Instrum. 78, 093905 (2007).

Acknowledgements

S. Abate of CNR-SPIN Salerno is acknowledged for his valuable technical support. This work is partially supported by University of Salerno through grants FARB15PAGAN and FARB16CAVAL.

Author Contributions

C.B., C.M. and S.P. performed the electric noise measurements and the DC transport investigations. The samples under test were prepared and structurally characterized by H.R., D.D., J.M. and A.U. C.B., S.P., H.R. and A.U. contributed to the theoretical interpretation of the experimental findings. All the authors were involved in the manuscript writing, discussing the results and the implications very accurately.

Additional Information

Supplementary information accompanies this paper at https://doi.org/10.1038/s41598-018-32298-1.

Competing Interests: The authors declare no competing interests.

Publisher's note: Springer Nature remains neutral with regard to jurisdictional claims in published maps and institutional affiliations.

Open Access This article is licensed under a Creative Commons Attribution 4.0 International License, which permits use, sharing, adaptation, distribution and reproduction in any medium or format, as long as you give appropriate credit to the original author(s) and the source, provide a link to the Creative Commons license, and indicate if changes were made. The images or other third party material in this article are included in the article's Creative Commons license, unless indicated otherwise in a credit line to the material. If material is not included in the article's Creative Commons license and your intended use is not permitted by statutory regulation or exceeds the permitted use, you will need to obtain permission directly from the copyright holder. To view a copy of this license, visit https://creativecommons.org/licenses/by/4.0/.

© The Author(s) 2018