

OPEN

Received: 16 February 2017 Accepted: 11 May 2017 Published online: 27 June 2017

Magnetic field enhancement of organic photovoltaic cells performance

S. Oviedo-Casado¹, A. Urbina² & J. Prior¹

Charge separation is a critical process for achieving high efficiencies in organic photovoltaic cells. The initial tightly bound excitonic electron-hole pair has to dissociate fast enough in order to avoid photocurrent generation and thus power conversion efficiency loss via geminate recombination. Such process takes place assisted by transitional states that lie between the initial exciton and the free charge state. Due to spin conservation rules these intermediate charge transfer states typically have singlet character. Here we propose a donor-acceptor model for a generic organic photovoltaic cell in which the process of charge separation is modulated by a magnetic field which tunes the energy levels. The impact of a magnetic field is to intensify the generation of charge transfer states with triplet character via inter-system crossing. As the ground state of the system has singlet character, triplet states are recombination-protected, thus leading to a higher probability of successful charge separation. Using the open quantum systems formalism we demonstrate that the population of triplet charge transfer states grows in the presence of a magnetic field, and discuss the impact on carrier population and hence photocurrent, highlighting its potential as a tool for research on charge transfer kinetics in this complex systems.

Despite presenting near unity absorbed photon-to-electron quantum efficiencies in a broad range of incident photon wavelengths, organic photovoltaic donor-acceptor (D-A) cells have overall power conversion efficiencies that do not surpass 11%¹⁻⁴. Among the most efficient organic photovoltaic (OPV) cells to date are those based on bulk heterojunctions composed of conjugated polymers blended with fullerene derivatives, such as the one presented in Fig. 1⁵⁻⁷. Numerous approaches have focused on the study of the impact that morphology and interfaces of the blend have in the charge generation and charge transfer processes^{8,9}. Another line of research emphasizes the role of charge transfer states at the distributed interface of the donor and acceptor moieties of the blend. Very detailed studies link the relative position of the energy levels of bands and trapped states to the global recombination rates and therefore to the photogeneration and final power conversion efficiency^{10,11}. The role of disorder – which creates defects and traps- has been pointed out as one of the main factors which diminishes the potential for high power conversion efficiency from the external quantum efficiency values to the much lower power conversion efficiency that is finally obtained. On the other hand, it has also been demonstrated that an overly crystalline structure with very low disorder is a drawback in efficiency¹². Fine-tuning the position of the energy levels will hence provide a tool to manipulate the charge transfer and recombination traits of a given cell. Accordingly, the OPVs design strategy has to be tackled as a trade-off among D-A domain sizes, wave function delocalisation, diffusion length, and disorder in order to maximise charge separation and therefore power conversion efficiency.

OPVs photogeneration dynamics initial stages are nowadays so optimised that both photon absorption and exciton dissociation take place in the femtosecond time-scale (\approx 100), and with high quantum efficiency ^{13,14}; it is thus in the subsequent evolution where efforts have to focus. Importantly, notice that exciton dissociation happens with the hole remaining spatially fixed in the donor. The process then has to be understood as the excited electron travelling to the polymer-fullerene interface, where long-range delocalisation of the electron wave function in eigenstates of the fullerene acceptor allows to avoid rapid recombination and enables ultrafast charge separation ¹⁴. Since recently, free charge (FC) state formation –i.e. complete electron-hole dissociation – is thought to happen in small steps or "jumps" via intermediate charge transfer (CT) states coupled with strong environment vibrational modes ^{13,15–18}. Charge transfer states, also known as polaron pairs, are weakly bound intermolecular

¹Departamento de Física Aplicada, Universidad Politécnica de Cartagena, Cartagena, 30202, Spain. ²Departamento de Electrónica, Universidad Politécnica de Cartagena, Cartagena, 30202, Spain. Correspondence and requests for materials should be addressed to J.P. (email: javier.prior@upct.es)

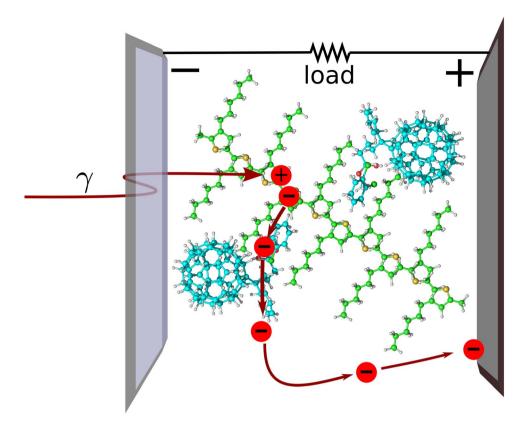


Figure 1. Simplified portrayal of a bulk nanostructure heterojunction P3HT(Poly(3-hexylthiophene-2,5-diyl)): PCBM solar cell, where incoming photons induce electronic transitions to a higher state of a π orbital in a monomer of –in this case– P3HT. Thus a Coulomb bound electron-hole pair is formed, from which the electron rapidly migrates to the interface of the polymer with the acceptor material (fullerene derivative PCBM here), whereupon charge separation takes place and a net photocurrent is created, leading ultimately to electricity generation.

e-h pairs whose role is to mediate charge generation in organic photovoltaic devices¹⁹. Lying at the D-A interface, CT properties such as delocalisation (size) much depend on its optical characteristics as well as on their mutual coupling. They in turn determine the maximum voltage attainable at the OPV, thus becoming critical if the aim is to improve the performance^{7,11,20}. However, due mainly to their experimental inaccessibility (they are mostly dark states, with very low dipole strength⁷), and the wide diversity of structures and materials a general model is lacking, making the comprehension and manipulation of these states both difficult and compelling. It is therefore in the charge transfer stage of photocurrent generation where the challenge and opportunities to improve the efficiency of OPVs abide.

The ground state of a conjugate polymer has zero spin. Consequently an electron which jumps to an excited state in a perturbative regime (such as by absorption of a solar photon) has to conserve the spin, and will form a singlet (total spin S = 0) exciton conditioning all subsequent evolution²¹. In particular, it means that the CT state to which the e-h pair evolves will also be a singlet. The formation of triplet CT states happens only via inter-system crossing (ISC) from the singlet CT, or when a free electron is trapped by the Coulomb well of a hole in a process denominated non-geminate recombination, which renders triplet and singlet CTs in a 3:1 ratio. Dissociation from CT to free charge states is equally probable regardless of the CT state spin, whereas geminate recombination to the ground state is spin dependent. While singlet CT recombines in a time scale much similar to the FC formation rate (i.e. nanoseconds), a triplet CT cannot directly recombine to a singlet ground state, thereby the only recombination pathway available is decaying to a triplet exciton which can then undergo triplet-triplet annihilation. Whenever acceptor structure allows for enough delocalisation of CT states, CT to triplet exciton is suppressed²², thus favouring FC formation from triplet CTs. Hence, the importance of spin dynamics is highlighted in these systems. It is in the light of the recent discoveries regarding spin in OPVs^{22,23}, and drawing from ideas about singlet-triplet radical pair reactions in biological physics^{24,25}, that we propose here that a magnetic field can increase the ISC, thus allowing to access and manipulate the charge transfer energy landscape of the solar cell, thereby becoming a valuable research tool, as a tunable magnetic field allows for an experimental set-up to investigate energy and charge transfer dynamics on these complex systems. The theoretical model proposed in this article demonstrates that the relative energy positions of singlet and triplet states can be modified applying a magnetic field,, enhancing triplet CT states formation and consequently leading to a higher performance exhibited in the form of a higher generated photocurrent.

Results

Magnetic effects on quantum systems. ISC –i.e. the transformation between singlet and triplet spin states– occurs spontaneously via spin-orbit interactions and the overlap of singlet and triplet states due to delocalisation by coupling with environment vibrations²⁶. Both effects depend on the spatial separation of the pair, decreasing exponentially with e-h separation. Accordingly, for charge transfer states the combined effect will not be larger than a few meV even at the closest distances^{27,28}. The only other natural source of singlet to triplet conversion is the hyperfine coupling of the spins with the local magnetic environment created by the atomic nuclei surrounding the spin particle. This effect is typically much smaller $(10^{-2}-10^{-4}\,\text{meV}^{27})$ but distance independent and it will consequently dominate when spatial separation is big.

Applying an external magnetic field causes the three spin states from the triplet CT to split due to the Zeeman effect, the splitting being proportional to the magnetic field as $2\mu_B g S_z B$ with μ_B the Bohr magneton and g the Landé factor. Thus the $S_z=1$ state of the triplet will lie closer to the singlet CT, hence favouring resonant ISC transitions. However, it has also been pointed out that this may cause the $S_z=1$ state to be higher in energy than the singlet, thereby forbidding ISC transitions²³. Accordingly, OPV design should target to accomplish small spatial diffusion of CT states to maximise singlet-triplet energy separation, hence increasing the positive impact a magnetic field without going out of resonance. Due to the Zeeman splitting, it could also be argued that the higher triplet CT state might be made resonant not with the singlet CT but with the FC state, greatly increasing charge dissociation. Yet given typical CT-FC energy separations of tens of meV²³, this resonance is only achieved with magnetic fields stronger than 100 Tesla, when typical experimental set-ups would typically reach 35 T at most. A third approach is nevertheless conceivable: the split spin states may become resonant with intermediate vibronic (namely electronic-vibrational mixed) states that lie in between the charge transfer and free charge states. This possibility would also have the potential to improve the OPVs performance and the set-up would require just to fine-tune the magnetic field until resonance is fulfilled.

Aside from Zeeman splitting, an external magnetic field adds up to the internal magnetic field created by the atomic nuclei, increasing in that way the inter-system crossing via hyperfine interaction. In this case the relevant Hamiltonian is

$$\mathcal{H}_{hyf} = -\mu_{R}(g_{e}(B + a_{e}I_{e}) \cdot S_{e} + g_{h}(B + a_{h}I_{h}) \cdot S_{h}), \tag{1}$$

where B is the external magnetic field, a are the hyperfine coupling constants and I are the hyperfine magnetic fields^{24,29}. Both terms cause each of the spins to precess with a frequency $g\mu_B B$ in such a way that when it happens in a randomly oriented spin environment such as that of hyperfine coupling, it induces spin flips that lead to transitions from the singlet to the triplet state, and backwards^{27,30}.

Previous studies of the effect that a magnetic field has in organic solar cells are based on long time (μ s) OPV dynamic models, with mostly negative magnetic field effects in photocurrent generation^{11,30}. The reason being that in such time-scale singlet and triplet CT states are completely degenerate, and transitions to triplet ± 1 spin states are Zeeman splitting forbidden due to changes in the transition amplitudes caused by the differences in precession frequencies³⁰. Crucially, our model differs radically in that we consider a much faster time-scale dynamics, as pointed out already in models like those by Friend *et al.* ^{14,22}. In our approach, both CT dynamics and precession frequency are on the nanosecond time-scale, where singlet and triplet CTs are still energetically apart and the scheme we described above for ISC holds. In such a scenario, the spin states evolution is still permitted and, provided the triplet CT has a longer lifetime than the singlet, a magnetic field will enhance the generation of free charges^{29,31}.

In addition to increasing the conversion of spin states via inter-system crossing, a magnetic field also delays decay of triplet charge transfer states into triplet excitons³². This adds up to the assumption that triplet recombination pathway can be already suppressed by design²². Thus the lifetime of triplet charge transfer states increases due to an external magnetic field, permitting in this way the formation of more free charges. The effect of the magnetic field on tightly bound excitons is negligible and will not be considered in our analysis³³.

Donor-acceptor organic photovoltaic model in a magnetic field. Theoretical modelling of polymer based solar cells is usually involved, and approximations such as the unidimensional conjugate polymer character have to be used³⁴. Nonetheless, the general framework for the process of photocurrent generation –represented in Fig. 1 for a schematic P3HT:PCBM solar cell– can be simplified to a handful of appropriately chosen states. Here we will consider the model as depicted in Fig. 2, whereupon initial excitation of the singlet ground state $|g, S\rangle$ (whose energy E_0 is for simplicity hereinafter taken as zero) an exciton state is formed. However, the exciton is very short lived, and within 100 fs the electron is separated from the hole and a charge transfer state with singlet character $|CT, S\rangle$ is formed¹⁴. As singlet CT state formation happens in a much faster time scale than the subsequent evolution (which is in the nanosecond range), and its quantum efficiency is nearly one; we will assume that excitation occurs directly to the singlet CT.

The Hamiltonian describing the system in Fig. 2 reads

$$\mathcal{H}_{S} = E_{0}|g, S\rangle\langle g, S| + E_{s}|CT, S\rangle\langle CT, S| + E_{t}|CT, T\rangle\langle CT, T| + E_{et}|e, T\rangle\langle e, T| + E_{FC}|FC\rangle\langle FC| + \mathcal{H}_{m},$$
(2)

containing all the relevant energy levels. Namely Eq. (2) features the ground state, a singlet charge transfer state, a triplet charge transfer state, in which a sum of three degenerate spin states is implicitly assumed, a triplet character exciton (i.e. the tightly bound form of the triplet CT) and a free charge state to represent the dissociated electron-hole pair state. In addition, S=0 and $T=0,\pm 1$ indicate the singlet or triplet character of the state. Likewise

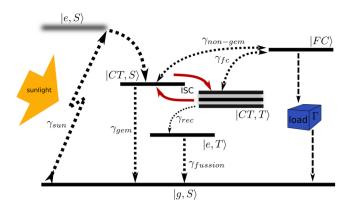


Figure 2. Schematic representation of the basic energy levels involved in the process of photocurrent generation in an OPV. Incoming photons create singlet exciton states, which rapidly evolve to become singlet charge transfer states. Inter-system crossing –represented here by solid arrows– can transform these singlet states into triplet CTs, that are Zeeman split by an external magnetic field. From charge transfer states, either the e–h pair recombines to the ground state or dissociation takes place and a free charge is generated, in incoherent processes represented by dotted arrows whose relative strength represents the characteristic rates for the corresponding transitions. An abstract load between the free charge and the ground state allows to study the I–V characteristics of the model.

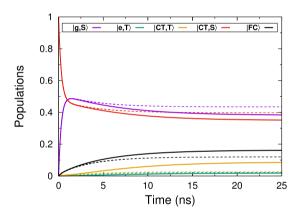


Figure 3. Time evolution of the model energy levels populations in the absence (dashed) and presence (continuous) of a 25 T magnetic field. We have chosen a small triplet CT to triplet exciton decay rate of 2 ns to enhance the action of the magnetic field for displaying purposes. We will show in the next section how a faster rate also produces a noticeable photocurrent increase in the presence of a magnetic field. Geminate recombination and free charge generation both have a 1 ns rate, while non-geminate recombination is 1.5 ns and triplet fusion is 0.5 ns. Both triplet CT and FC populations at the steady state increase in the presence of a magnetic field, as hypothesised.

$$\mathcal{H}_{m} = \sum_{T=0,\pm 1} (2\mu_{B}gT B|CT, T)\langle CT, T| + IS C(|CT, S)\langle CT, T| + |CT, T\rangle\langle CT, S|)),$$
(3)

describes the Zeeman splitting caused by an external magnetic field, as well as the coherent singlet-triplet CT interchange. Here, ISC contains all the magnetic field contributions to the coherent singlet-triplet CT interchange, namely, both the hyperfine contribution due to the internal magnetic field of created by the atomic nuclei, plus the external magnetic field, which adds up to the former.

Besides unitary evolution, there are possible transitions among the energy levels which due to their stochastic nature cannot be accounted for in a Hamiltonian evolution. These are the dissociation and recombination of charges, that depend upon the specific structural characteristics of the polymer-fullerene blend and the temperature. Thus to deal with both coherent and incoherent evolution we choose to employ the Lindblad formalism (see Methods).

Figure 3 shows the numerical time evolution of energy level populations from the Hamiltonian Eq. (2) both in the presence and absence of an external magnetic field of 25 T according to the Lindblad master equation (see Methods). Notice the increase in the free charge energy level population at the steady state when in the presence of a magnetic field. Such increment translates into a net increase in photocurrent as we will demonstrate in the

next section. In addition, triplet charge transfer state population is also augmented at the expense of singlet charge transfer, pointing out as well at reduction in geminate recombination, as evidenced by the decrease of population in the ground state.

Results shown are robust against most of the decay rates' variations. Nonetheless, notice that as was already mentioned in ref.²², whenever the decay path through triplet-triplet fusion grows sufficiently fast together with rapid triplet charge transfer state conversion to triplet exciton, the magnetic field shows a negative effect, as in such situation generating more triplets essentially induces faster recombination to the ground state. However, whenever we are at room temperature, and following the simple design recipe demonstrated in ref.²² of having a well ordered acceptor should suffice to avoid this problem and turn the presence of a magnetic field into an advantage for OPVs performance, as well as a useful instrument to investigate the energy levels structure of the different solar cells.

From quantum transfer rates to l–V curves. The performance of a solar cell can be studied through its intensity-voltage (I–V) characteristic, as well as from the power that can be extracted, defined as $P = I \cdot V$. To analyse the behaviour of our model under a magnetic field as was presented in the previous section, we use the framework of quantum heat engines^{20,35}. Such formalism has been already successfully applied to a wealth of quantum systems^{36,37}, in particular in quantum photosynthesis, unveiling the positive effect of quantum coherences on the performance of these systems^{38–40}.

The quantum heat engine performance is calculated as the rate at which useful energy is transferred across a certain energy gap. For a solar cell, this rate is measured as the number of free charges that decay to the ground state through a load that acts as the impedance Γ of the circuit, as shown in Fig. 2. This scheme mimics that of an OPV in which the free electrons arrive at an electrode while the opposite electrode supplies the OPV with the missing electrons (see Fig. 1). Thus the intensity with which current circulates is defined as $I = e\rho_{FC,FC}\Gamma$, with $\rho_{FC,FC}$ the population of the free charge state and Γ the impedance acting via a Lindblad term as was defined in Eq. (4). The voltage is given by $V = E_{FC} - E_g + T \ln \frac{\rho_{FC,FC}}{\rho_{gg}}$, with Γ the temperature of the environment which for the purposes of this article is always room temperature. The aim is to increase the power extracted from the solar cell. As the maximum attainable voltage (open circuit V_{OC}) is fundamentally limited for a given OPV^{20} , the strategy has to be focused on increasing the current across the load, for which the more population in the FC state we create, the higher the power outcome will be.

The fundamental difference with the results presented in the previous section is that to realistically simulate a solar cell, we have to consider a solar-like excitation on an initial state with the population in the ground state of the Hamiltonian Eq. (2). A "sun" energy source can be simulated considering appropriate statistically chosen parameters; in particular we follow earlier works and take the average number of photons to be $n_h = 60\,000$ with a corresponding transition rate $\gamma_{sun} = 0.1^{38-40}$; which will induce incoherent transitions from the ground state to the singlet CT state. Notice that we choose again to bypass the singlet exciton stage, as we explained in the previous section. Furthermore, measuring circuit intensity and voltage is done including another incoherent rate Γ that is varied to simulate different circuit impedances.

Figure 4(a) shows the I–V characteristic for our model OPV in the presence of an increasing external static magnetic field together with the power generated. It is thus demonstrated the enhancing capacity of the magnetic field. At high impedance the population of the free charge state decays too fast and continuous excitation due to solar photons to the singlet CT state is in this case faster than the free charge formation due to the magnetic field enhancement of triplet CT, explaining why in this regime only the highest magnetic fields still have a positive effect on the intensity of the photocurrent generated. In particular, if impedances were increased further all curves would eventually unify. Intensity units are given as mA rather than also in intensity per unit area (mA/cm²) owing to the rather arbitrary nature of the solar-like excitation we are employing. Hence it is shown how a magnetic field increases the capacity of the solar cell to create photocurrent.

Observe in addition that although it serves well the purpose of showing a magnetic field dependent photocurrent enhancement, the I–V characteristic presented in Fig. 4(a) corresponds to a rather poor solar cell, as evidenced by the small filling factor (FF) that would correspond to the IV curves. Such parameter is defined through the maximum power as $P_{mp} = I_{mp} \cdot V_{mp} = FF \cdot I_{SC} \cdot V_{OC}$, where I_{SC} is the current at zero voltage, and represents an independent measure of the corresponding OPV performance. The best filling factors are achieved solar cells whose I–V curves show a much more pronounced "shoulder", with an almost flat intensity for most voltages and an exponential drop when approaching V_{OC} . Our solar cell modelling presents several energy levels within the energy gap, which is equivalent to considering a diode with an ideality factor higher than unity, thus mimicking a realistic "non-ideal" solar cell. This is different from the equivalent circuit approach where adding a large series resistance and a small shunt resistance to the cell model also produces I–V curves with poor filling factor.

To more explicitly visualise the enhancing capacity of the magnetic field, in Fig. 4(b) we represent the percentage variation in the intensity with the magnetic field, calculated at maximum power point, and correspondingly the percentage increase in maximum power. Not surprisingly we obtain again that introducing a magnetic field creates a positive effect in both the intensity and the power of the solar cell. These results show that it is possible to modify the photocurrent by introducing a magnetic field, thus validating our hypotheses which points to magnetic fields as a useful tool to tune the energy levels of triplet CT states and therefore explore the dynamics of photocurrent generation.

Discussion

We have shown that a magnetic field can be a valuable experimental tool that provides a fine tuning of energy levels (triplets) relative to CT and other energy states relevant in the photocurrent generation. Methodical exploration of materials and blends for organic solar cells working under magnetic fields will allow the researchers for

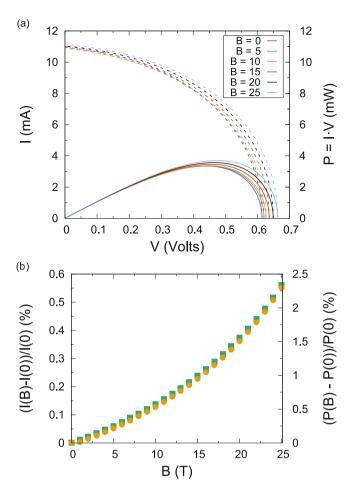


Figure 4. Numerical I–V characteristic (dashed) and power (continuous) of the model solar cell shown in Fig. 2 for different magnitudes of the external magnetic field in (a). Percentage increase in the generated photocurrent across the load calculated for the point of maximum power (squares) and percentage increase of the maximum power outcome (dots) in (b). Geminate recombination and free charge generation both have a 1 ns rate, while non-geminate recombination is 1.5 ns and triplet fusion is 0.5 ns. Triplet exciton formation rate from triplet charge transfer states is here increased to 1.5 nanoseconds. It is demonstrated how the presence of a magnetic field enhances the performance of an organic solar cell.

a fast screening of the optimum combinations regarding the relative energy level positions. Moreover, given the complicated experimental accessibility of certain critical states of organic solar cells, magnetic fields could be key in gaining a better comprehension of the inner structure and workings of OPVs.

Although the macroscopic effect of applying the magnetic field is an increase in generated photocurrent, and therefore an increase in power conversion efficiency of the solar cell, its usefulness as an electricity power generator is –with the current technology– doubtful, as the energy required to create the large magnetic field needed will probably be larger than any increase of energy generated by the current solar cells upon application of such field. Hence we emphasise that the principal contribution of our method is found on its research applications, namely as a new tool to gain control on the energy levels of otherwise highly inaccessible, complex systems. Thus the main value comes from overcoming the need of fabricating different samples with slightly different materials or dopants to tune the relative energy position of singlets and triplets, as it is nowadays done: the same sample can be tuned and the kinetics of energy and charge transfer can be explored in a more reliable way.

In addition, we have demonstrated the potential that a magnetic field has for enhancing the performance of polymer-fullerene compounds. By systematically exploring different sets of parameters it should be possible to find the optimal design protocols that make the presence of a magnetic field maximise photocurrent generation. Notice that the open circuit voltage increases in the presence of a magnetic field. The maximum open circuit voltage is determined by the Shockley-Queisser limit and occurs when the charges only recombine radiatively. Here we show that this limit can be overcome and that careful engineering of the process of CT formation at the polymer-fullerene interface could lead to improved devices.

While it is true that there are solar cells designs with better I–V curves than the presented mode, this fact does not hinder the results we are presenting, as the positive effect of an external magnetic field should always be present –for any kind of OPV– whenever the recombination path of triplet CT states through triplet excitons is suppressed²². Moreover, we chose the presented model due to its simplicity and generality in representing

well known polymer-fullerene blends that have been widely used as bench-mark for comparison of more novel combinations of materials. Although its reported efficiency is not the highest, it is broadly used for solar cells fabricated in many laboratories. However, more novel materials such as PCPDTBT blends and in general, low bandgap designs should present stronger improvement due to the action of a magnetic field⁴¹. Thus, a highly crystalline structure, that allows for large delocalisation of CT states, enabling faster free charge generation while at the same time suppressing triplet recombination, together with high CT energy (which implies high open circuit voltage) and spin protected materials such as m-MTDATA:3TPYMB would not only optimise the polymer solar cell, but also, via the magnetic field, enhance photocurrent generation. On such materials, with careful design, much greater effects with lower applied magnetic fields should be expected. As the triplet recombination rate is decreased in comparison with singlet CT recombination rate (notice that in Figs 3 and 4 we take them equal), easily accomplished in real materials, magnetic field effects of up one order of magnitude higher, for significantly smaller magnetic fields should be expected³¹.

Finally, we have employed an open quantum system framework, in which we combine quantum coherent Hamiltonian evolution with the Lindblad master equation formalism. That way we are able to treat both the energy levels dynamics of the solar cell, quantum in nature, together with the influence that the polymer-fullerene structure has in the OPV performance, which is stochastic and has to be treated incoherently. While the open quantum systems formalism has been widely employed in a plethora of systems, it has only timidly been used to study polymer solar cells. Ours is then another step towards developing better tools to address and improve this systems.

Methods

For the numerical simulations of dynamics in the model polymer solar cell proposed in the main text we have used the master equation formalism from the theory of open quantum systems. As we are dealing with coherent spin evolution and incoherent state transitions, the latter having well known characteristic time-scales whose microscopic origin in the donor-acceptor material scaffold vibrations is unclear, and provided that the interesting dynamics lies well outside the time evolution domain where non-secular and non-Markovian effects are of relevance⁴²; we choose the formalism of Lindblad-type master equation evolution for the seven possible energy levels present in the Hamiltonian Eq. (2), in which each incoherent transition is considered via a non-Hermitian operator of the form

$$\mathcal{L}_{\alpha} = \gamma_{\alpha} \left[\sigma_{\alpha} \rho(t) \sigma_{\alpha}^{\dagger} - \frac{1}{2} \{ \sigma_{\alpha}^{\dagger} \sigma_{\alpha}, \, \rho(t) \} \right], \tag{4}$$

where each α accounts for a different incoherent transition in Fig. 2 specified here by the transition operators σ_{α} and with relaxation rates γ_{α} .

The evolution of the full system plus the "environmentally" induced incoherent transitions is done according to the Lindblad master equation

$$\frac{d\rho}{dt} = -i[\mathcal{H}_{S}, \, \rho(t)] + \sum_{\alpha} \mathcal{L}_{\alpha} \left[\rho(t)\right],\tag{5}$$

where complete positivity (i.e. physical) evolution is guaranteed⁴³. Here, diagonal elements of the density matrix correspond to the populations of the different energy levels in the system. The advantage of this formalism is that it allows to easily change the transition rates to accommodate for different scenarios. All numerical simulation were erformed using the QuTiP python package⁴⁴.

Data availability. The data that support the findings of this study are available from the corresponding author on request.

References

- 1. Green, M. A., Emery, K., Hishikawa, Y., Warta, W. & Dunlop, E. D. Solar cell efficiency tables (version 45). *Progress in Photovoltaics: Research and Applications* 23, 1–9, PIP-14-274 (2015).
- 2. Dimitrov, S. D. & Durrant, J. R. Materials design considerations for charge generation in organic solar cells. *Chemistry of Materials* **26**, 616–630 (2014).
- 3. He, Z. *et al.* Enhanced power-conversion efficiency in polymer solar cells using an inverted device structure. *Nature Photonics* **6**, 591–595 (2012).
- 4. Scharber, M. et al. Design rules for donors in bulk-heterojunction solar cells—towards 10% energy-conversion efficiency. Advanced Materials 18, 789–794, doi:10.1002/adma.200501717 (2006).
- 5. Sheng, C. X. & Vardeny, Z. V. Optical Studies of Photoexcitations in Polymer/Fullerene Blends for Organic Photovoltaic Applications, 3–41, doi:10.1007/978-3-662-45509-8_1 (Springer Berlin Heidelberg, Berlin, Heidelberg, 2015).
- 6. Park, S. H. et al. Bulk heterojunction solar cells with internal quantum efficiency approaching 100%. Nature Photonics 3, 297–303 (2009).
- 7. Vandewal, K., Tvingstedt, K., Gadisa, A., Inganäs, O. & Manca, J. V. On the origin of the open-circuit voltage of polymer-fullerene solar cells. *Nature Materials* 8, 904–909 (2009).
- 8. Botiz, I. & Stingelin, N. Influence of molecular conformations and microstructure on the optoelectronic properties of conjugated polymers. *Materials* 7, 2273, http://www.mdpi.com/1996-1944/7/3/2273 (2014).
- Vandewal, K., Himmelberger, S. & Salleo, A. Structural factors that affect the performance of organic bulk heterojunction solar cells. *Macromolecules* 46, 6379–6387 (2013).
- Deibel, C., Strobel, T. & Dyakonov, V. Role of the charge transfer state in organic donor–acceptor solar cells. Advanced Materials 22, 4097–4111, doi:10.1002/adma.201000376 (2010).
- 11. Deotare, P. B. et al. Nanoscale transport of charge-transfer states in organic donor-acceptor blends. Nature Materials 14, 1130–1134, http://www.nature.com/nmat/journal/v14/n11/full/nmat4424.html?WT.ec_id=NMAT-201511&spMailingID=49835057&spUser ID=NDM2MjgxNTAzNjYS1&spJobID=783029659&spReportId=NzgzMDI5NjU5S0%5Cnhttp://www.nature.com/doifinder/10.1038/nmat4424 (2015).

- 12. Noriega, R. et al. A general relationship between disorder, aggregation and charge transport in conjugated polymers. *Nature Materials* 12, 1038–1044, doi:10.1038/nmat3722 (2013).
- 13. Bakulin, A. A. *et al.* The Role of Driving Energy and Delocalized States for Charge Separation in Organic Semiconductors. *Science* 335, 1340–1344, http://www.sciencemag.org/cgi/doi/10.1126/science.1217745%5Cnpapers2://publication/doi/10.1126/science.1217745 (2012).
- Gélinas, S. et al. Ultrafast long-range charge separation in organic semiconductor photovoltaic diodes. Science (New York, NY) 343, 512-6, http://www.sciencemag.org/content/343/6170/512.short%5Cnhttp://www.sciencemag.org/content/343/6170/512.abstract (2014).
- 15. De Sio, A. et al. Tracking the coherent generation of polaron pairs in conjugated polymers. Nature Communications 7, 13742 (2016).
- Smith, S. L. & Chin, A. W. Ultrafast charge separation and nongeminate electron-hole recombination in organic photovoltaics. *Physical Chemistry Chemical Physics* 16, 20305–20309, doi:10.1039/C4CP01791A (2014).
- 17. Tamura, H. & Burghardt, I. Ultrafast charge separation in organic photovoltaics enhanced by charge delocalization and vibronically hot exciton dissociation. *Journal of the American Chemical Society* 135, 16364–16367, PMID: 24138412 (2013).
- 18. Yao, Y., Zhou, N., Prior, J. & Zhao, Y. Competition between diagonal and off-diagonal coupling gives rise to charge-transfer states in polymeric solar cells. *Scientific Reports* 5, 14555 (2015).
- 19. Veldman, D., Meskers, S. C. J. & Janssen, R. A. J. The energy of charge-transfer states in electron donor-acceptor blends: insight into the energy losses in organic solar cells. *Advanced Functional Materials* 19, 1939–1948 (2009).
- 20. Shockley, W. & Queisser, H. J. Detailed balance limit of efficiency of p-n junction solar cells. *Journal of Applied Physics* 32, 510–519 (1961).
- 21. Barford, W. Electronic and Optical Properties of Conjugated Polymers (Oxford Science Publications, Oxford New York, 2005).
- 22. Rao, A. et al. The role of spin in the kinetic control of recombination in organic photovoltaics. *Nature* **500**, 435–9, http://www.ncbi.nlm.nih.gov/pubmed/23925118 (2013).
- 23. Chang, W. et al. Spin-dependent charge transfer state design rules in organic photovoltaics. Nature communications 6, 6415, http://www.ncbi.nlm.nih.gov/pubmed/25762410 (2015).
- 24. Schulten, K. & Wolynes, P. G. Semiclassical description of electron spin motion in radicals including the effect of electron hopping. *The Journal of Chemical Physics* 68, 3292, http://link.aip.org/link/JCPSA6/v68/i7/p3292/s1&Agg=doi (1978).
- Ritz, T., Thalau, P., Phillips, J. B., Wiltschko, R. & Wiltschko, W. Resonance effects indicate a radical-pair mechanism for avian magnetic compass. *Nature* 429, 177–180 (2004).
- 26. Köhler, A. & Bässler, H. Triplet states in organic semiconductors. Materials Science and Engineering R: Reports 66, 71-109 (2009).
- 27. Cohen, A. E. Nanomagnetic control of intersystem crossing. Journal of Physical Chemistry A 113, 11084-11092 (2009).
- Zhang, W. et al. Primary dynamics of exciton and charge photogeneration in solvent vapor annealed P3HT/PCBM films. Journal of Physical Chemistry C 116, 4298–4310 (2012).
- 29. Frankevich, E. L., Lymarev, A. A. & Sokolik, I. A. CT-excitons and magnetic field effect in polydiacetylene crystals. *Chemical Physics* 162, 1–6 (1992).
- 30. Hontz, E. et al. The Role of Electron-Hole Separation in Thermally Activated Delayed Fluorescence in Donor-Acceptor Blends. Journal of Physical Chemistry C 119, 25591–25597 (2015).
- 31. Wang, Y., Sahin-Tiras, K., Harmon, N. J., Wohlgenannt, M. & Flatté, M. E. Immense magnetic response of exciplex light emission due to correlated spin-charge dynamics. *Phys. Rev. X* 6, 011011 (2016).
- 32. Merrifield, R. E. Magnetic effects on triplet exciton interactions. *Pure Applied Chemistry* **27**, 481–498 (1971).
- 33. Yan, L., Wu, Y., Xu, Z. & Hu, B. Positive and negative magnetic field effects in organic semiconducting materials. *Synthetic Metals* 159, 2323–2325 (2009).
- 34. Mendoza-Arenas, J. J. et al. Transport enhancement from incoherent coupling between one-dimensional quantum conductors. New Journal of Physics 16, 053016, http://stacks.iop.org/1367-2630/16/i=5/a=053016 (2014).
- 35. Alicki, R. The quantum open system as a model of the heat engine. *Journal of Physics A: Mathematical and General* 12, L103, http://stacks.iop.org/0305-4470/12/i=5/a=007 (1979).
- 36. Chin, A. W. et al. The role of non-equilibrium vibrational structures in electronic coherence and recoherence in pigment-protein complexes. *Nature Physics* **9**, 113–118 (2013).
- 37. Lim, J. et al. Vibronic origin of long-lived coherence in an artificial molecular light harvester. *Nature Communications* **6**, 7755 (2015).
- 38. Creatore, C., Parker, M. A., Emmott, S. & Chin, A. W. Efficient biologically inspired photocell enhanced by delocalized quantum states. *Physical Review Letters* 111, 1–12 (2013).
- 39. Dorfman, K. E., Voronine, D. V., Mukamel, S. & Scully, M. O. Photosynthetic reaction center as a quantum heat engine. *Proceedings of the National Academy of Sciences* 110, 2746–2751 (2013).
- 40. Killoran, N., Huelga, S. F. & Plenio, M. B. Enhancing light-harvesting power with coherent vibrational interactions: A quantum heat engine picture. *Journal of Chemical Physics* 143, 1–12 (2015).
- 41. Kawashima, K., Tamai, Y., Ohkita, H., Osaka, I. & Takimiya, K. High-efficiency polymer solar cells with small photon energy loss.
- 42. Oviedo-Casado, S. et al. Phase-dependent exciton transport and energy harvesting from thermal environments. Phys. Rev. A 93, 020102, doi:10.1103/PhysRevA.93.020102 (2016).
- 43. Breuer, H.-P. & Petruccione, F. *The Theory of Open Quantum Systems* (OUP Oxford, 2007).
- 44. Johansson, J., Nation, P. & Nori, F. Qutip 2: A python framework for the dynamics of open quantum systems. *Computer Physics Communications* **184**, 1234–1240, http://www.sciencedirect.com/science/article/pii/S0010465512003955 (2013).

Acknowledgements

We acknowledge Alex W. Chin for useful discussions during the early stages of this article, Mark Mitchison for illuminating comments in the article preparation, and Luis Pedro García for his support with the cluster simulations. This research was undertaken with financial support from MINECO (SPAIN), including FEDER funds: FIS2015-69512-R together with Fundación Séneca (Murcia, Spain) Projects No. 19882/GERM/15 and No. ENE2016-79282-C5-5-R.

Author Contributions

S.O.C. did the numerical simulations, J.P. and S.O.C. developed the theory. The manuscript was written by S.O.C. with significant contributions from all the other authors.

Additional Information

Competing Interests: The authors declare that they have no competing interests.

Publisher's note: Springer Nature remains neutral with regard to jurisdictional claims in published maps and institutional affiliations.

Open Access This article is licensed under a Creative Commons Attribution 4.0 International License, which permits use, sharing, adaptation, distribution and reproduction in any medium or format, as long as you give appropriate credit to the original author(s) and the source, provide a link to the Creative Commons license, and indicate if changes were made. The images or other third party material in this article are included in the article's Creative Commons license, unless indicated otherwise in a credit line to the material. If material is not included in the article's Creative Commons license and your intended use is not permitted by statutory regulation or exceeds the permitted use, you will need to obtain permission directly from the copyright holder. To view a copy of this license, visit https://creativecommons.org/licenses/by/4.0/.

© The Author(s) 2017