

Received: 2 November 2016 Accepted: 7 April 2017 Published online: 29 June 2017

# **OPEN** Association of SIX1/SIX6 locus polymorphisms with regional circumpapillary retinal nerve fibre layer thickness: The Nagahama study

Munemitsu Yoshikawa<sup>1</sup>, Kenji Yamashiro <sup>1,2</sup>, Hideo Nakanishi<sup>1</sup>, Manabu Miyata <sup>1</sup>, Masahiro Miyake<sup>1,3</sup>, Yoshikatsu Hosoda<sup>1</sup>, Yasuharu Tabara<sup>3</sup>, Fumihiko Matsuda<sup>3</sup>, Nagahisa Yoshimura<sup>1</sup> & the Nagahama Study Group\*

SIX1 and SIX6 are glaucoma susceptibility genes. Previous reports indicate that the single nucleotide polymorphism (SNP) rs33912345 in SIX6 is associated with inferior circumpapillary retinal nerve fibre layer (cpRNFL) thickness (cpRNFLT). Although the region of visual field defect in glaucoma patients is directly related to cpRNFL thinning, a detailed sector analysis has not been performed in genetic association studies. In the present study, we evaluated 26 tagging SNPs in the SIX1/SIX6 locus  $\pm$ 50 kb region in a population of 2,306 Japanese subjects with 4- and 32-sector cpRNFLT analysis. While no SNPs showed a significant association with cpRNFLT in the 4-sectored analysis, the finer 32-sector assessment clearly showed a significant association between rs33912345 in the SIX1/SIX6 locus with inferior cpRNFL thinning at 292.5–303.8° ( $\beta = -4.55$ ,  $P = 3.0 \times 10^{-5}$ ). Furthermore, the fine-sectored cpRNFLT analysis indicated that SIX1/SIX6 polymorphisms would affect cpRNFL thinning at 281.3-303.8°, which corresponds to parafoveal scotoma in a visual field test of glaucoma patients.

Glaucoma is a complex vision-threatening disorder with a multifactorial aetiology that includes both genetic and environmental factors<sup>1-3</sup>, and it is one of the most prevalent causes of irreversible blindness worldwide<sup>4</sup>. To date, various glaucoma susceptibility genes have been identified by genome-wide association studies  $(GWAS)^{5-13}$ . While the majority of associated genes have been characterized<sup>5-8</sup>, GWAS for glaucoma endophenotypes—such as vertical cup-to-disc ratio  $(VCDR)^{9,10}$  and intraocular pressure  $(IOP)^{11-13}$ —have also contributed to the discovery of glaucoma susceptibility genes, indicative of endophenotype-specific genetic associations. Of the known glaucoma susceptibility genes, several have been shown to exhibit associations with race<sup>14</sup>, sex<sup>15, 16</sup>, and the location of the visual field defect (VFD)<sup>17-20</sup>

Although glaucomatous VFD generally occurs in the upper hemifield, early involvement of the inferior hemifield and/or the paracentral VFD has been observed in certain subgroups with low-tension glaucoma or myopia, resulting in severely impaired quality of vision (QOV) from the initial stages of disease<sup>21–25</sup>. Therefore, the ability to predict the risk of these QOV-threatening VFD patterns using specific genetic associations to the locations of the VFD would be highly beneficial. However, current visual field testing is based on subjective patient responses and can be susceptible to various extraneous factors, such as cataract, dementia, concentration, and physical conditions, thus preventing an accurate evaluation of the associations between susceptibility genes and VFD patterns.

<sup>1</sup>Department of Ophthalmology and Visual Sciences, Kyoto University Graduate School of Medicine, 54 Kawahara, Shogoin, Sakyo, Kyoto, 606-8507, Japan. <sup>2</sup>Department of Ophthalmology, Otsu Red Cross Hospital, 1-1-35 Nagara, Otsu, 520-8511, Japan. <sup>3</sup>Center for Genomic Medicine, Kyoto University Graduate School of Medicine, 54 Kawahara, Shoqoin, Sakyo, Kyoto, 606-8507, Japan. <sup>4</sup>Department of Health Informatics, Kyoto University Graduate School of Medicine, 54 Kawahara, Shogoin, Sakyo, Kyoto, 606-8507, Japan. <sup>5</sup>Department of Medical Ethics and Medical Genetics, Kyoto University Graduate School of Medicine, 54 Kawahara, Shoqoin, Sakyo, Kyoto, 606-8507, Japan. \*A comprehensive list of consortium members appears at the end of the paper. Correspondence and requests for materials should be addressed to K.Y. (email: yamashro@kuhp.kyoto-u.ac.jp)

Number	2,306
Age (years)	57.6 ± 13.6
Sex (male/female)	717/1589
IOP (mmHg) <sup>†</sup>	$14.55 \pm 3.00$
Axial length (mm) <sup>†</sup>	$23.78 \pm 1.04$
Central corneal thickness (μm) <sup>†</sup>	543.3 ± 28.6
cpRNFLT (μm) <sup>†</sup>	
Global	$101.6 \pm 12.0$
Temporal	$76.3 \pm 13.9$
Superior	$122.4 \pm 20.0$
Nasal	75.5 ± 14.3
Inferior	$132.1 \pm 20.8$

**Table 1.** Demographics of study participants. Data represent the mean  $\pm$  SD. IOP, intraocular pressure, cpRNFLT, circumpapillary retinal nerve fibre layer thickness. †Data were acquired from the right eye.

Recent advances in optical coherence tomography (OCT) have allowed ophthalmologists to perform quantitative evaluations of circumpapillary retinal nerve fibre layer thickness (cpRNFLT), which represents glaucomatous optic neuropathy (GON) with high reproducibility and reliability. This morphological testing method generates objective data less influenced by the problems listed above<sup>26</sup>. The association between cpRNFLT and VFD pattern is highly correlative<sup>27–29</sup>, suggesting that cpRNFLT would be a better measure to evaluate the genetic contribution to GON endophenotype than visual field testing.

To date, genetic studies on cpRNFLT have shown consistent contributions of the single nucleotide polymorphisms (SNPs) rs33912345 and rs10483727 located within the *SIX1/SIX6* loci to cpRNFL thinning in the superior and inferior sectors, but not in the temporal, nasal, and global sectors<sup>30–32</sup>. The significance of the *SIX1/SIX6* locus in glaucoma was initially discovered by GWAS for VCDR and primary open-angle glaucoma (POAG), and subsequent studies confirmed the association of polymorphisms in this region with glaucoma onset. <sup>9, 33, 34</sup> According to previous GON structure-function correlations<sup>27–29</sup>, a finer cpRNFLT analysis with >4 sectors would be better suited to fully evaluate the risk of QOV-threatening VFD patterns. Therefore, the present study examined genetic associations of the *SIX1/SIX6* locus with cpRNFLT using 4- and 32-sector analyses.

#### Results

**Study population.** Participants were excluded due to prior intraocular surgery (N = 125), axial length  $\geq$ 26 mm (N = 258), presence of other ocular disease (N = 64), and cpRNFL image quality (N = 54) as described in the Methods section. A total of 2,306 subjects passed the exclusion criteria and the participant demographics are shown in Table 1. The average age was  $57.6\pm13.6$  years (mean  $\pm$  SD; range, 34–80 years). Mean axial length of the right eye was  $23.78\pm1.04$  mm (range, 16.46-25.99 mm). Two-thirds of the participants (68.9%) were females; however, this did not affect global cpRNFLT after the adjustment for age and axial length. The mean global cpRNFLT was  $101.6\pm12.0\,\mu\text{m}$ , and  $122.4\pm20.0\,\mu\text{m}$ ,  $132.1\pm20.8\,\mu\text{m}$ ,  $76.3\pm13.9\,\mu\text{m}$ , and  $75.5\pm14.3\,\mu\text{m}$  in the superior, inferior, temporal, and nasal sectors, respectively.

Association of SIX1/SIX6 polymorphisms with regional cpRNFLT. Association of the 26 tagging SNPs along the 4 cpRNFLT sectors are shown in Table 2. Only rs12147345 showed a marginal association with cpRNFLT in the temporal region ( $\beta$  = 1.08; 95% confidential interval [CI], 0.26–1.90; P = 0.010). On the other hand, a finer assessment with 32 sectors found 5 additional SIX1/SIX6 SNPs, including rs33912345, to be significantly or marginally associated with a cpRNFLT region, mostly in inferior sectors (Table 3). Among these 6 SNPs, only rs148908311 showed a marginal association with cpRNFLT in the superior region, whereas the other 5 SNPs showed significant or marginal associations with cpRNFLT in the inferior regions. The strongest and only significant association (P < 6.0 × 10<sup>-5</sup>; 0.05/26 SNPs/32 sectors) was observed between rs33912345 and cpRNFLT in the inferior region at 292.5–303.8° ( $\beta$  = -4.55; 95% CI, -2.42--6.69), P = 3.0 × 10<sup>-5</sup>). For all SNPs that were significantly or marginally associated with regional cpRNFLTs, we confirmed identical effect directions of the genetic variances to the regional cpRNFLT as to the global cpRNFLT.

We observed that rs10483727—the only *SIX1/SIX6* SNP previously associated with glaucoma susceptibility by GWAS—was in close linkage disequilibrium (LD) with rs33912345 (R-sq=0.99 in the JPT 1000 genomes dataset). Although rs10483727 was not included in the tagging SNPs in the present study, the C risk allele of rs33912345 (corresponding to the T risk allele of rs10483727) resulted in both regional and global cpRNFL thinning.

### Discussion

Our study used a tagging SNP approach to show that polymorphisms in the *SIX1/SIX6* region was significantly associated with inferior cpRNFLT and marginally associated with superior cpRNFLT in a community-based Japanese cohort. These results were consistent with previous candidate SNP evaluations on rs33912345<sup>30–32</sup>. In addition, our findings suggest that the 32-sector region-based approach for cpRNFLT enables the detection of underpowered and undermined genetic associations in 4-sector analyses.

The importance of the SIX1/SIX6 locus in glaucoma was initially discovered by a GWAS for VCDR, and subsequent GWAS for POAG confirmed the association between polymorphisms in this locus with glaucoma onset<sup>9,33,34</sup>.

				Minor	Other Allele*	Global		Temporal		Superior		Nasal		Inferior	
CHR	SNP	BP*	Gene	Allele*		Beta	P†	Beta	P†	Beta	P†	Beta	P†	Beta	P†
14	rs140399719_T_C	60940196	SIX1/SIX6	Т	С	-0.76	0.30	-0.69	0.42	1.48	0.22	-1.40	0.11	-2.42	0.056
14	rs144039268_G_T	60940392	SIX1/SIX6	G	T	-0.09	0.92	0.63	0.50	0.62	0.65	-0.75	0.45	-0.85	0.55
14	rs148908311_T_A	60941172	SIX1/SIX6	T	A	0.24	0.80	-1.02	0.35	2.43	0.12	0.24	0.84	-0.68	0.68
14	rs10138913_C_T	60943106	SIX1/SIX6	С	T	-0.46	0.18	-0.72	0.065	-0.09	0.87	0.29	0.48	-1.31	0.027
14	rs33912345_A_C	60976537	SIX1/SIX6	A	С	-0.52	0.18	-1.11	0.013	-0.23	0.71	0.67	0.15	-1.41	0.035
14	rs76172201_T_A	60989902	SIX1/SIX6	Т	A	-0.38	0.65	0.93	0.34	-0.08	0.95	-1.78	0.08	-0.60	0.68
14	rs17097602_T_C	60997130	SIX1/SIX6	T	С	0.40	0.23	0.45	0.24	0.21	0.70	-0.11	0.79	1.03	0.073
14	rs1955691_G_A	61004128	SIX1/SIX6	G	A	0.03	0.95	0.37	0.47	-0.27	0.71	-0.32	0.55	0.34	0.66
14	rs1010053_A_G	61005625	SIX1/SIX6	A	G	-0.33	0.31	-0.50	0.18	-0.19	0.73	0.41	0.30	-1.06	0.061
14	rs12587483_A_G	61021885	SIX1/SIX6	A	G	0.38	0.26	0.35	0.37	0.08	0.88	-0.26	0.53	1.34	0.022
14	rs10133871_A_C	61063771	SIX1/SIX6	A	С	0.16	0.67	0.52	0.24	0.21	0.74	-0.06	0.90	-0.02	0.98
14	rs77636526_A_G	61077496	SIX1/SIX6	A	G	-2.25	0.046	-2.59	0.046	-0.88	0.63	-2.85	0.036	-2.67	0.17
14	rs79319089_A_T	61080521	SIX1/SIX6	A	T	-0.52	0.50	-0.65	0.47	0.20	0.88	-0.20	0.83	-1.43	0.28
14	rs75320987_C_T	61085911	SIX1/SIX6	С	T	0.82	0.15	0.70	0.28	-0.02	0.98	1.06	0.12	1.52	0.12
14	rs2057136_T_A	61106019	SIX1/SIX6	T	A	0.29	0.48	0.31	0.52	0.09	0.90	-0.12	0.80	0.90	0.21
14	rs117183588_T_A	61120441	SIX1/SIX6	T	A	-0.74	0.35	-1.02	0.26	0.62	0.64	-1.50	0.12	-1.06	0.44
14	rs7153648_C_G	61122526	SIX1/SIX6	С	G	0.20	0.61	0.44	0.32	0.14	0.83	-0.43	0.36	0.65	0.34
14	rs73309474_C_A	61124161	SIX1/SIX6	С	A	-1.06	0.21	-1.76	0.070	-0.11	0.94	-1.15	0.26	-1.20	0.41
14	rs143331462_T_C	61124545	SIX1/SIX6	T	С	0.03	0.96	0.99	0.22	0.80	0.49	-0.82	0.33	-0.83	0.50
14	rs7143029_T_C	61127916	SIX1/SIX6	T	С	0.45	0.22	1.04	0.013	0.34	0.57	-0.28	0.52	0.71	0.26
14	rs12147345_C_T	61140406	SIX1/SIX6	С	T	0.48	0.19	1.08	0.010	0.42	0.49	-0.30	0.50	0.73	0.25
14	rs12147346_C_T	61140408	SIX1/SIX6	С	T	0.39	0.27	0.81	0.047	0.42	0.47	-0.32	0.46	0.66	0.28
14	rs10137383_T_A	61140517	SIX1/SIX6	Т	A	-0.29	0.54	-0.81	0.13	-0.06	0.94	-0.09	0.88	-0.21	0.80
14	rs12589826_A_G	61143058	SIX1/SIX6	A	G	0.42	0.23	0.88	0.031	0.49	0.40	-0.31	0.46	0.64	0.29
14	rs2351179_C_T	61157015	SIX1/SIX6	С	T	-0.25	0.44	0.05	0.90	0.11	0.83	-0.48	0.23	-0.70	0.22
14	rs61991690_C_T	61160190	SIX1/SIX6	С	T	0.42	0.36	0.27	0.60	0.29	0.70	0.20	0.72	0.91	0.25

**Table 2.** Associations of a *SIX1/SIX6* locus and circumpapillary retinal nerve fibre layer thickness including 4 sectors. CHR, chromosome; SNP, single nucleotide polymorphism; BP, base pair. \*Positions and alleles are given relative to the positive strand of NCBI build 37 of the human genome. †Linear regression analyses were applied assuming additive effect of the per minor allele variant, adjusted for age and sex. Significant ( $P < 4.8 \times 10^{-4}$ ) or suggestive (P < 0.0125) associations are shown in bold.

This is the only locus where an association with cpRNFLT has been established 30-32. In this study, our detailed analysis further specified the cpRNFL region of association, and revealed that *SIX1/SIX6* affects cpRNFL thinning at 281.3-303.8° among the inferior region, which may have clinical and biological relevance since retinal nerve fibre layer defects also occur in this region. In addition, according to the Garway-Heath map<sup>27</sup>, RNFL thinning of this region would lead to upper mid-peripheral VFD and so-called early upper nasal step<sup>35</sup>. Because VFD in this region typically results from early-stage glaucoma, *SIX1/SIX6* could be associated with initial changes in GON; however, optic fissure closures—known as colobomas—also present in this area. While eyes with apparent colobomas were excluded from our analysis, subclinical cases would likely influence the statistical data. Moreover, since *PAX6* mutations are associated with coloboma formation<sup>36</sup> and correlate with *SIX6* activation during eye development<sup>37</sup>, *SIX1/SIX6* polymorphisms could be involved in the pathophysiology of cpRNFL thinning in the inferior region. Although previous reports have not shown a connection between *SIX6* SNPs and coloboma formation<sup>38,39</sup>, further genetic studies with 32-sector cpRNFLT analysis would likely lead to the identification of other genes with key roles in glaucomatous VFD development.

Our findings would suggest that we should evaluate genetic associations to cpRNFLT by dividing it into 32 sectors rather than dividing it into 4 sectors or evaluating cpRNFLT as a whole. Notably, we found a significant association between rs33912345 and inferior region cpRNFLT at 292.5–303.8° (P=0.025 after Bonferroni correction) in the 32-sectored cpRNFLT analysis, whereas rs33912345 was not significantly associated with the inferior region (225–315°) in the 4-sectored analysis (P=1.0 after Bonferroni correction). Furthermore, all SNPs with marginal P-values at 292.5–303.8 and 281.3–292.5° showed an equivalent contribution to cpRNFL thinning to that observed with rs33912345. In addition, rs10483727—a RNFLT-susceptible SNP not included in our analysis—showed a significant association with inferior region cpRNFLT at 281.3-303.8° (P=0.016 and P=0.016 after Bonferroni correction, respectively) in the 32-sector analysis, but not in the 4-sector analysis (225–315°; P=1.0 after Bonferroni correction) (Supplementary Tables 1 and 2).

Based on a previous study, cpRNFL thinning at 281.3–303.8° should correspond to mid-peripheral scotoma since central VFD is associated with cpRNFL thinning at 311–40° <sup>27</sup>. VFD is usually classified as central/mid-peripheral/peripheral scotoma, superior/inferior altitudinal defect, or temporal/nasal hemianopia that shared features of the clinically observed visual field patterns <sup>40</sup>. The altitudinal boundary is separated at 12°

	RNFL 01	RNFL 02	RNFL 03	RNFL 04	RNFL 05	RNFL 06	RNFL 07	RNFL 08	RNFL 09	RNFL 10	RNFL 11	RNFL 12	RNFL 13	RNFL 14	RNFL 15	RNFL 16
SNP	P*	P*	P*	P*	P*	P*	P*	P*	P*	P*	P*	P*	P*	P*	P*	P*
rs140399719	0.11	0.33	0.14	0.018	0.074	0.51	0.24	0.038	0.016	0.026	0.12	0.80	0.17	0.25	0.33	0.99
rs144039268	0.99	0.87	0.79	0.54	0.33	0.17	0.37	0.62	0.64	0.79	0.26	0.12	0.12	0.29	0.63	0.71
rs148908311	0.31	0.10	0.13	0.22	0.29	0.64	0.050	0.0011	0.022	0.57	0.81	0.29	0.17	0.22	0.68	0.72
rs10138913	0.12	0.060	0.15	0.21	0.45	0.21	0.79	0.058	0.057	0.76	0.12	0.19	0.34	0.68	0.096	0.012
rs33912345	0.14	0.067	0.08	0.054	0.089	0.026	0.57	0.050	0.039	0.54	0.25	0.84	0.70	0.087	0.011	0.0030
rs76172201	0.63	0.46	0.51	0.55	0.30	0.34	0.83	0.46	0.23	0.93	0.94	0.44	0.20	0.23	0.075	0.10
rs17097602	0.19	0.26	0.62	0.80	0.81	0.42	0.43	0.51	0.50	0.80	0.17	0.44	0.60	0.70	0.34	0.14
rs1955691	0.77	0.33	0.25	0.20	0.18	0.54	0.48	0.077	0.08	0.99	0.88	0.53	0.67	0.88	0.31	0.16
rs1010053	0.38	0.57	0.81	0.65	0.74	0.23	0.49	0.69	0.69	0.60	0.56	0.51	0.26	0.072	0.078	0.18
rs12587483	0.27	0.42	0.97	0.91	0.62	0.58	0.60	0.52	0.59	0.73	0.27	0.74	0.96	0.37	0.19	0.16
rs10133871	0.54	0.17	0.084	0.081	0.10	0.35	0.97	0.22	0.16	0.83	0.43	0.18	0.26	0.62	0.68	0.18
rs77636526	0.02	0.064	0.20	0.67	0.88	0.98	0.28	0.78	0.017	0.19	0.98	0.74	0.44	0.07	0.016	0.018
rs79319089	0.38	0.43	0.72	0.96	0.91	0.51	0.23	0.80	0.24	0.60	0.73	0.70	0.98	0.84	0.77	0.96
rs75320987	0.35	0.15	0.12	0.16	0.32	0.82	0.18	0.23	0.87	0.58	0.83	0.23	0.042	0.058	0.29	0.82
rs2057136	0.88	0.39	0.32	0.20	0.13	0.26	0.62	0.21	0.31	0.93	0.84	0.29	0.26	0.78	0.33	0.075
rs117183588	0.024	0.069	0.21	0.65	0.65	0.37	0.32	0.04	0.41	0.58	0.96	0.35	0.08	0.044	0.13	0.59
rs7153648	0.73	0.36	0.33	0.24	0.32	0.83	0.78	0.66	0.74	0.39	0.76	0.93	0.83	0.78	0.14	0.036
rs73309474	0.0098	0.04	0.07	0.18	0.31	0.17	0.58	0.11	0.86	0.89	0.98	0.59	0.28	0.13	0.16	0.45
rs143331462	0.96	0.81	0.35	0.16	0.15	0.31	0.49	0.52	0.38	0.64	0.29	0.34	0.38	0.69	0.71	0.63
rs7143029	0.087	0.036	0.020	0.030	0.044	0.11	0.76	0.58	0.80	0.56	0.68	0.73	0.86	0.87	0.50	0.16
rs12147345	0.070	0.029	0.018	0.023	0.034	0.11	0.75	0.67	0.88	0.48	0.77	0.79	0.86	0.89	0.45	0.14
rs12147346	0.34	0.11	0.070	0.073	0.082	0.27	0.67	0.85	0.94	0.44	0.80	0.67	0.78	0.96	0.39	0.18
rs10137383	0.21	0.14	0.085	0.20	0.19	0.33	0.56	0.55	0.88	0.74	0.48	0.59	0.62	0.81	0.52	0.98
rs12589826	0.28	0.090	0.055	0.056	0.074	0.27	0.60	0.73	0.81	0.36	0.84	0.68	0.79	0.98	0.39	0.18
rs2351179	0.50	0.97	0.96	0.76	0.82	0.95	0.94	0.55	0.34	0.50	0.45	0.42	0.44	0.60	0.28	0.20
	0.44	0.80	0.90	0.70	0.54	0.76	0.60	0.98	0.75	0.63	0.13	0.63	0.86	0.80	0.42	0.64
rs61991690																
SNID	RNFL	RNFL	RNFL	RNFL	RNFL	RNFL	RNFL	RNFL	RNFL	RNFL 26	RNFL 27	RNFL	RNFL	RNFL	RNFL	RNFL
SNP						RNFL 22										
	RNFL 17 P*	RNFL 18 P*	RNFL 19 P*	RNFL 20 P*	RNFL 21 P*	RNFL 22 P*	RNFL 23 P*	RNFL 24 P*	RNFL 25 P*	RNFL 26 P*	RNFL 27 P*	RNFL 28 P*	RNFL 29 P*	RNFL 30 P*	RNFL 31 P*	RNFL 32 P*
rs140399719	RNFL 17 P* 0.96	RNFL 18 P* 0.14	RNFL 19 P* 0.023	RNFL 20 P* 0.031	RNFL 21 P* 0.14	RNFL 22 P* 0.44	RNFL 23 P* 0.85	RNFL 24 P* 0.41	RNFL 25 P* 0.015	RNFL 26 P* 0.0031	RNFL 27 P* 0.18	RNFL 28 P* 0.99	RNFL 29 P* 0.38	RNFL 30 P* 0.12	RNFL 31 P* 0.89	RNFL 32 P* 0.13
rs140399719 rs144039268	RNFL 17 P* 0.96 0.82	RNFL 18 P* 0.14 0.58	RNFL 19 P* 0.023 0.65	RNFL 20 P* 0.031 0.67	RNFL 21 P* 0.14 0.45	RNFL 22 P* 0.44 0.64	RNFL 23 P* 0.85 0.64	RNFL 24 P* 0.41 0.26	RNFL 25 P* 0.015 0.23	RNFL 26 P* 0.0031 0.56	RNFL 27  P*  0.18  0.68	RNFL 28 P* 0.99 0.33	RNFL 29 P* 0.38 0.26	RNFL 30 P* 0.12 0.28	RNFL 31 P* 0.89 0.41	RNFL 32 P* 0.13 0.74
rs140399719 rs144039268 rs148908311	RNFL 17 P* 0.96 0.82 0.82	RNFL 18 P* 0.14 0.58 0.60	RNFL 19 P* 0.023 0.65 0.24	RNFL 20 P* 0.031 0.67 0.21	RNFL 21 P* 0.14 0.45 0.39	RNFL 22 P* 0.44 0.64 0.99	RNFL 23 P* 0.85 0.64 0.49	RNFL 24 P* 0.41 0.26 0.31	RNFL 25 P* 0.015 0.23 0.94	RNFL 26 P* 0.0031 0.56 0.28	RNFL 27  P*  0.18  0.68  0.20	RNFL 28 P* 0.99 0.33 0.48	RNFL 29 P* 0.38 0.26 0.80	RNFL 30 P* 0.12 0.28 0.95	RNFL 31 P* 0.89 0.41 0.98	RNFL 32 P* 0.13 0.74 0.66
rs140399719 rs144039268 rs148908311 rs10138913	RNFL 17 P* 0.96 0.82 0.82 0.025	RNFL 18 P* 0.14 0.58 0.60 0.37	RNFL 19 P* 0.023 0.65 0.24 0.86	RNFL 20 P* 0.031 0.67 0.21 0.47	RNFL 21 P* 0.14 0.45 0.39 0.54	RNFL 22 P* 0.44 0.64 0.99	RNFL 23 P* 0.85 0.64 0.49	RNFL 24 P* 0.41 0.26 0.31 0.60	RNFL 25 P* 0.015 0.23 0.94 0.018	RNFL 26 P* 0.0031 0.56 0.28 2.9 × 10 <sup>-4</sup>	RNFL 27  P*  0.18  0.68  0.20  0.0035	RNFL 28 P* 0.99 0.33 0.48 0.14	RNFL 29 P* 0.38 0.26 0.80 0.10	RNFL 30 P* 0.12 0.28 0.95 0.088	RNFL 31 P* 0.89 0.41 0.98 0.081	RNFL 32 P* 0.13 0.74 0.66 0.20
rs140399719 rs144039268 rs148908311 rs10138913 rs33912345	RNFL 17 P* 0.96 0.82 0.82 0.025 0.019	RNFL 18 P* 0.14 0.58 0.60 0.37 0.64	RNFL 19 P* 0.023 0.65 0.24 0.86 0.55	RNFL 20 P* 0.031 0.67 0.21 0.47 0.79	RNFL 21 P* 0.14 0.45 0.39 0.54 0.77	RNFL 22 P* 0.44 0.64 0.99 0.94 0.43	RNFL 23 P* 0.85 0.64 0.49 0.70 0.23	RNFL 24 P* 0.41 0.26 0.31 0.60 0.61	RNFL 25 P* 0.015 0.23 0.94 0.018 0.07	RNFL 26 P* 0.0031 0.56 0.28 2.9 × 10 <sup>-4</sup> 8.1 × 10 <sup>-5</sup>	RNFL 27  P*  0.18  0.68  0.20  0.0035  3.0 × 10 <sup>-5</sup>	RNFL 28 P* 0.99 0.33 0.48 0.14 0.0027	RNFL 29  P*  0.38  0.26  0.80  0.10  0.0027	RNFL 30 P* 0.12 0.28 0.95 0.088	RNFL 31 P* 0.89 0.41 0.98 0.081	RNFL 32 P* 0.13 0.74 0.66 0.20 0.14
rs140399719 rs144039268 rs148908311 rs10138913 rs33912345 rs76172201	RNFL 17 P* 0.96 0.82 0.82 0.025 0.019	RNFL 18 P* 0.14 0.58 0.60 0.37 0.64 0.20	RNFL 19 P* 0.023 0.65 0.24 0.86 0.55 0.17	RNFL 20 P* 0.031 0.67 0.21 0.47 0.79 0.29	RNFL 21 P* 0.14 0.45 0.39 0.54 0.77 0.44	RNFL 22 P* 0.44 0.64 0.99 0.94 0.43	RNFL 23 P* 0.85 0.64 0.49 0.70 0.23 0.72	RNFL 24 P* 0.41 0.26 0.31 0.60 0.61 0.78	RNFL 25 P* 0.015 0.23 0.94 0.018 0.07	RNFL 26 P* 0.0031 0.56 0.28 2.9 × 10 <sup>-4</sup> 8.1 × 10 <sup>-5</sup> 0.73	RNFL 27  P*  0.18  0.68  0.20  0.0035  3.0 × 10 <sup>-5</sup> 0.99	RNFL 28 P* 0.99 0.33 0.48 0.14 0.0027 0.81	RNFL 29 P* 0.38 0.26 0.80 0.10 0.0027 0.52	RNFL 30 P* 0.12 0.28 0.95 0.088 0.012 0.27	RNFL 31 P* 0.89 0.41 0.98 0.081 0.031 0.15	RNFL 32 P* 0.13 0.74 0.66 0.20 0.14 0.22
rs140399719 rs144039268 rs148908311 rs10138913 rs33912345 rs76172201 rs17097602	RNFL 17 P* 0.96 0.82 0.82 0.025 0.019 0.10	RNFL 18 P* 0.14 0.58 0.60 0.37 0.64 0.20 0.98	RNFL 19 P* 0.023 0.65 0.24 0.86 0.55 0.17	RNFL 20 P* 0.031 0.67 0.21 0.47 0.79 0.29 0.63	RNFL 21 P* 0.14 0.45 0.39 0.54 0.77 0.44 0.50	RNFL 22 P* 0.44 0.64 0.99 0.94 0.43 0.70 0.85	RNFL 23 P* 0.85 0.64 0.49 0.70 0.23 0.72 0.91	RNFL 24 P* 0.41 0.26 0.31 0.60 0.61 0.78 0.46	RNFL 25 P* 0.015 0.23 0.94 0.018 0.07 0.65 0.034	RNFL 26 P* 0.0031 0.56 0.28 2.9 × 10 <sup>-4</sup> 8.1 × 10 <sup>-5</sup> 0.73 0.0071	RNFL 27  P*  0.18  0.68  0.20  0.0035  3.0 × 10 <sup>-5</sup> 0.99  0.069	RNFL 28 P* 0.99 0.33 0.48 0.14 0.0027 0.81 0.36	RNFL 29 P* 0.38 0.26 0.80 0.10 0.0027 0.52 0.20	RNFL 30 P* 0.12 0.28 0.95 0.088 0.012 0.27 0.20	RNFL 31 P* 0.89 0.41 0.98 0.081 0.031 0.15	RNFL 32 P* 0.13 0.74 0.66 0.20 0.14 0.22 0.16
rs140399719 rs144039268 rs148908311 rs10138913 rs33912345 rs76172201 rs17097602 rs1955691	RNFL 17 P* 0.96 0.82 0.82 0.025 0.019 0.10 0.47	RNFL 18 P* 0.14 0.58 0.60 0.37 0.64 0.20 0.98 0.25	RNFL 19 P* 0.023 0.65 0.24 0.86 0.55 0.17 0.77 1.00	RNFL 20 P* 0.031 0.67 0.21 0.47 0.79 0.29 0.63 0.67	RNFL 21  P*  0.14  0.45  0.39  0.54  0.77  0.44  0.50  0.89	RNFL 22 P* 0.44 0.64 0.99 0.94 0.43 0.70 0.85 0.66	RNFL 23 P* 0.85 0.64 0.49 0.70 0.23 0.72 0.91 0.71	RNFL 24 P* 0.41 0.26 0.31 0.60 0.61 0.78 0.46 0.78	RNFL 25 P* 0.015 0.23 0.94 0.018 0.07 0.65 0.034 0.74	RNFL 26 P* 0.0031 0.56 0.28 2.9 × 10 <sup>-4</sup> 8.1 × 10 <sup>-5</sup> 0.73 0.0071 0.25	RNFL 27  P*  0.18  0.68  0.20  0.0035  3.0 × 10 <sup>-5</sup> 0.99  0.069  0.21	RNFL 28 P* 0.99 0.33 0.48 0.14 0.0027 0.81 0.36 0.60	RNFL 29  P*  0.38  0.26  0.80  0.10  0.0027  0.52  0.20  0.83	RNFL 30 P* 0.12 0.28 0.95 0.088 0.012 0.27 0.20 0.79	RNFL 31 P* 0.89 0.41 0.98 0.081 0.031 0.15 0.16 0.83	RNFL 32 P* 0.13 0.74 0.66 0.20 0.14 0.22 0.16 0.79
rs140399719 rs144039268 rs148908311 rs10138913 rs33912345 rs76172201 rs17097602 rs1955691 rs1010053	RNFL 17 P* 0.96 0.82 0.025 0.019 0.10 0.47 0.045 0.77	RNFL 18  P*  0.14  0.58  0.60  0.37  0.64  0.20  0.98  0.25  0.63	RNFL 19  P*  0.023  0.65  0.24  0.86  0.55  0.17  0.77  1.00  0.66	RNFL 20  P*  0.031  0.67  0.21  0.47  0.79  0.29  0.63  0.67  0.72	RNFL 21  P*  0.14  0.45  0.39  0.54  0.77  0.44  0.50  0.89  0.71	RNFL 22 P* 0.44 0.64 0.99 0.94 0.43 0.70 0.85 0.66 0.63	RNFL 23  P* 0.85 0.64 0.49 0.70 0.23 0.72 0.91 0.71	RNFL 24  P* 0.41 0.26 0.31 0.60 0.61 0.78 0.46 0.78 0.99	RNFL 25 P* 0.015 0.23 0.94 0.018 0.07 0.65 0.034 0.74 0.082	RNFL 26 P* 0.0031 0.56 0.28 2.9 × 10 <sup>-4</sup> 8.1 × 10 <sup>-5</sup> 0.73 0.0071 0.25 0.0016	RNFL 27  P*  0.18  0.68  0.20  0.0035  3.0 × 10 <sup>-5</sup> 0.99  0.069  0.21  0.0020	RNFL 28  P* 0.99 0.33 0.48 0.14 0.0027 0.81 0.36 0.60 0.021	RNFL 29  P*  0.38  0.26  0.80  0.10  0.0027  0.52  0.20  0.83  0.023	RNFL 30 P* 0.12 0.28 0.95 0.088 0.012 0.27 0.20 0.79 0.078	RNFL 31 P* 0.89 0.41 0.98 0.081 0.031 0.15 0.16 0.83 0.15	RNFL 32  P* 0.13 0.74 0.66 0.20 0.14 0.22 0.16 0.79 0.18
rs140399719 rs144039268 rs148908311 rs10138913 rs33912345 rs76172201 rs17097602 rs1955691 rs1010053 rs12587483	RNFL 17 P* 0.96 0.82 0.025 0.019 0.10 0.47 0.045 0.77	RNFL 18  P*  0.14  0.58  0.60  0.37  0.64  0.20  0.98  0.25  0.63  0.96	RNFL 19 P* 0.023 0.65 0.24 0.86 0.55 0.17 0.77 1.00 0.66 0.92	RNFL 20  P*  0.031  0.67  0.21  0.47  0.79  0.29  0.63  0.67  0.72  0.91	RNFL 21  P*  0.14  0.45  0.39  0.54  0.77  0.44  0.50  0.89  0.71  0.67	RNFL 22  P*  0.44  0.64  0.99  0.94  0.43  0.70  0.85  0.66  0.63  0.93	RNFL 23  P*  0.85  0.64  0.49  0.70  0.23  0.72  0.91  0.71  0.77	RNFL 24  P* 0.41 0.26 0.31 0.60 0.61 0.78 0.46 0.78 0.99 0.32	RNFL 25 P* 0.015 0.23 0.94 0.018 0.07 0.65 0.034 0.74 0.082 0.010	RNFL 26  P*  0.0031  0.56  0.28  2.9 × 10 <sup>-4</sup> 8.1 × 10 <sup>-5</sup> 0.73  0.0071  0.25  0.0016  5.0 × 10 <sup>-4</sup>	RNFL 27  P*  0.18  0.68  0.20  0.0035  3.0 × 10 <sup>-5</sup> 0.99  0.069  0.21  0.0020  0.014	RNFL 28  P* 0.99 0.33 0.48 0.14 0.0027 0.81 0.36 0.60 0.021 0.26	RNFL 29  P*  0.38  0.26  0.80  0.10  0.0027  0.52  0.20  0.83  0.023  0.24	RNFL 30 P* 0.12 0.28 0.95 0.088 0.012 0.27 0.20 0.79 0.078 0.27	RNFL 31  P*  0.89  0.41  0.98  0.031  0.15  0.16  0.83  0.15  0.23	RNFL 32 P* 0.13 0.74 0.66 0.20 0.14 0.22 0.16 0.79 0.18 0.17
rs140399719 rs144039268 rs148908311 rs10138913 rs33912345 rs76172201 rs17097602 rs1955691 rs1010053 rs12587483 rs10133871	RNFL 17 P* 0.96 0.82 0.025 0.019 0.10 0.47 0.045 0.77 0.56	RNFL 18 P* 0.14 0.58 0.60 0.37 0.64 0.20 0.98 0.25 0.63 0.96 0.32	RNFL 19 P* 0.023 0.65 0.24 0.86 0.55 0.17 0.77 1.00 0.66 0.92	RNFL 20  P*  0.031  0.67  0.21  0.47  0.79  0.29  0.63  0.67  0.72  0.91  0.50	RNFL 21 P* 0.14 0.45 0.39 0.54 0.77 0.44 0.50 0.89 0.71 0.67	RNFL 22  P*  0.44  0.64  0.99  0.43  0.70  0.85  0.66  0.63  0.93  0.77	RNFL 23  P*  0.85  0.64  0.49  0.70  0.23  0.72  0.91  0.71  0.77  0.46	RNFL 24  P* 0.41 0.26 0.31 0.60 0.61 0.78 0.46 0.78 0.99 0.32 0.67	RNFL 25 P* 0.015 0.23 0.94 0.018 0.07 0.65 0.034 0.74 0.082 0.010 0.86	RNFL 26  P*  0.0031  0.56  0.28  2.9 × 10 <sup>-4</sup> 8.1 × 10 <sup>-5</sup> 0.73  0.0071  0.25  0.0016  5.0 × 10 <sup>-4</sup> 0.70	RNFL 27  P*  0.18  0.68  0.20  0.0035  3.0 × 10 <sup>-5</sup> 0.99  0.069  0.21  0.0020  0.014  0.68	RNFL 28  P* 0.99 0.33 0.48 0.14 0.0027 0.81 0.36 0.60 0.021 0.26 0.80	RNFL 29  P*  0.38  0.26  0.80  0.10  0.0027  0.52  0.20  0.83  0.023  0.24  0.64	RNFL 30 P* 0.12 0.28 0.95 0.088 0.012 0.27 0.20 0.79 0.078 0.27 0.55	RNFL 31 P* 0.89 0.41 0.98 0.081 0.031 0.15 0.16 0.83 0.15 0.23 0.59	RNFL 32 P* 0.13 0.74 0.66 0.20 0.14 0.22 0.16 0.79 0.18 0.17 0.98
rs140399719 rs144039268 rs148908311 rs10138913 rs33912345 rs76172201 rs17097602 rs1955691 rs1010053 rs12587483 rs10133871 rs77636526	RNFL 17 P* 0.96 0.82 0.025 0.019 0.10 0.47 0.045 0.77 0.56 0.05	RNFL 18 P* 0.14 0.58 0.60 0.37 0.64 0.20 0.98 0.25 0.63 0.96 0.32 0.18	RNFL 19 P* 0.023 0.65 0.24 0.86 0.55 0.17 0.77 1.00 0.66 0.92 0.88	RNFL 20  P*  0.031  0.67  0.21  0.47  0.79  0.29  0.63  0.67  0.72  0.91  0.50  0.10	RNFL 21 P* 0.14 0.45 0.39 0.54 0.77 0.44 0.50 0.89 0.71 0.67 0.96	RNFL 22  P*  0.44  0.64  0.99  0.94  0.43  0.70  0.85  0.66  0.63  0.93  0.77  0.070	RNFL 23  P* 0.85 0.64 0.49 0.70 0.23 0.72 0.91 0.71 0.71 0.77 0.46 0.41	RNFL 24  P* 0.41 0.26 0.31 0.60 0.61 0.78 0.46 0.78 0.99 0.32 0.67	RNFL 25 P* 0.015 0.23 0.94 0.018 0.07 0.65 0.034 0.74 0.082 0.010 0.86 0.87	RNFL 26  P*  0.0031  0.56  0.28  2.9 × 10 <sup>-4</sup> 8.1 × 10 <sup>-5</sup> 0.73  0.0071  0.25  0.0016  5.0 × 10 <sup>-4</sup> 0.70  0.93	RNFL 27  P*  0.18  0.68  0.20  0.0035  3.0 × 10 <sup>-5</sup> 0.99  0.069  0.21  0.0020  0.014  0.68  0.34	RNFL 28  P* 0.99 0.33 0.48 0.14 0.0027 0.81 0.36 0.60 0.021 0.26 0.80 0.048	RNFL 29  P*  0.38  0.26  0.80  0.10  0.0027  0.52  0.20  0.83  0.023  0.24  0.64  0.043	RNFL 30 P* 0.12 0.28 0.95 0.088 0.012 0.27 0.20 0.79 0.078 0.27 0.55 0.038	RNFL 31 P* 0.89 0.41 0.98 0.081 0.015 0.16 0.83 0.15 0.23 0.59 0.023	RNFL 32 P* 0.13 0.74 0.66 0.20 0.14 0.22 0.16 0.79 0.18 0.17 0.98 0.029
rs140399719 rs144039268 rs148908311 rs10138913 rs33912345 rs76172201 rs17097602 rs1955691 rs1010053 rs12587483 rs10133871 rs77636526 rs79319089	RNFL 17 P* 0.96 0.82 0.025 0.019 0.10 0.47 0.045 0.77 0.56 0.05 0.12	RNFL 18  P*  0.14  0.58  0.60  0.37  0.64  0.20  0.98  0.25  0.63  0.96  0.32  0.18  0.69	RNFL 19 P* 0.023 0.65 0.24 0.86 0.55 0.17 0.77 1.00 0.66 0.92 0.88 0.16 0.52	RNFL 20  P*  0.031  0.67  0.21  0.47  0.79  0.29  0.63  0.67  0.72  0.91  0.50  0.10  0.36	RNFL 21 P* 0.14 0.45 0.39 0.54 0.77 0.44 0.50 0.89 0.71 0.67 0.96 0.02	RNFL 22  P*  0.44  0.64  0.99  0.94  0.43  0.70  0.85  0.66  0.63  0.93  0.77  0.070  0.45	RNFL 23  P* 0.85 0.64 0.49 0.70 0.23 0.72 0.91 0.71 0.77 0.46 0.41 0.31	RNFL 24  P* 0.41 0.26 0.31 0.60 0.61 0.78 0.46 0.78 0.99 0.32 0.67 0.70 0.82	RNFL 25 P* 0.015 0.23 0.94 0.018 0.07 0.65 0.034 0.74 0.082 0.010 0.86 0.87	RNFL 26  P*  0.0031  0.56  0.28  2.9 × 10 <sup>-4</sup> 8.1 × 10 <sup>-5</sup> 0.73  0.0071  0.25  0.0016  5.0 × 10 <sup>-4</sup> 0.70  0.93  0.33	RNFL 27  P*  0.18  0.68  0.20  0.0035  3.0 × 10 <sup>-5</sup> 0.99  0.069  0.21  0.0020  0.014  0.68  0.34  0.28	RNFL 28  P* 0.99 0.33 0.48 0.14 0.0027 0.81 0.36 0.60 0.021 0.26 0.80 0.048 0.56	RNFL 29  P*  0.38  0.26  0.80  0.10  0.0027  0.52  0.20  0.83  0.023  0.24  0.64  0.043  0.79	RNFL 30 P* 0.12 0.28 0.95 0.088 0.012 0.27 0.20 0.79 0.078 0.27 0.55 0.038 0.37	RNFL 31 P* 0.89 0.41 0.98 0.081 0.015 0.16 0.83 0.15 0.23 0.59 0.023 0.19	RNFL 32 P* 0.13 0.74 0.66 0.20 0.14 0.22 0.16 0.79 0.18 0.17 0.98 0.029 0.21
rs140399719 rs144039268 rs148908311 rs10138913 rs33912345 rs76172201 rs17097602 rs1955691 rs1010053 rs12587483 rs10133871 rs77636526 rs79319089 rs75320987	RNFL 17 P* 0.96 0.82 0.025 0.019 0.10 0.47 0.045 0.77 0.56 0.05 0.12 0.99	RNFL 18  P*  0.14  0.58  0.60  0.37  0.64  0.20  0.98  0.25  0.63  0.96  0.32  0.18  0.69  0.94	RNFL 19 P* 0.023 0.65 0.24 0.86 0.55 0.17 0.77 1.00 0.66 0.92 0.88 0.16 0.52 0.084	RNFL 20  P*  0.031  0.67  0.21  0.47  0.79  0.29  0.63  0.67  0.72  0.91  0.50  0.10  0.36  0.03	RNFL 21 P* 0.14 0.45 0.39 0.54 0.77 0.44 0.50 0.89 0.71 0.67 0.96 0.02 0.24 0.18	RNFL 22 P* 0.44 0.64 0.99 0.94 0.43 0.70 0.85 0.66 0.63 0.93 0.77 0.070 0.45 0.62	RNFL 23  P*  0.85  0.64  0.49  0.70  0.23  0.72  0.91  0.71  0.77  0.46  0.41  0.31  0.82	RNFL 24  P* 0.41 0.26 0.31 0.60 0.61 0.78 0.46 0.78 0.99 0.32 0.67 0.70 0.82 0.85	RNFL 25 P* 0.015 0.23 0.94 0.018 0.07 0.65 0.034 0.74 0.082 0.010 0.86 0.87 0.92 0.38	RNFL 26  P*  0.0031  0.56  0.28  2.9 × 10 <sup>-4</sup> 8.1 × 10 <sup>-5</sup> 0.73  0.0071  0.25  0.0016  5.0 × 10 <sup>-4</sup> 0.70  0.93  0.33  0.047	RNFL 27  P*  0.18  0.68  0.20  0.0035  3.0 × 10 <sup>-5</sup> 0.99  0.069  0.21  0.0020  0.014  0.68  0.34  0.28  0.044	RNFL 28  P* 0.99 0.33 0.48 0.14 0.0027 0.81 0.36 0.60 0.021 0.26 0.80 0.048 0.56 0.27	RNFL 29  P*  0.38  0.26  0.80  0.10  0.0027  0.52  0.20  0.83  0.023  0.24  0.64  0.043  0.79  0.58	RNFL 30 P* 0.12 0.28 0.95 0.088 0.012 0.27 0.20 0.79 0.078 0.27 0.55 0.038 0.37 0.61	RNFL 31 P* 0.89 0.41 0.98 0.081 0.031 0.15 0.16 0.83 0.15 0.23 0.59 0.023 0.19 0.73	RNFL 32 P* 0.13 0.74 0.66 0.20 0.14 0.22 0.16 0.79 0.18 0.17 0.98 0.029 0.21 0.87
rs140399719 rs144039268 rs148908311 rs10138913 rs33912345 rs76172201 rs17097602 rs1955691 rs1010053 rs12587483 rs10133871 rs77636526 rs79319089 rs75320987 rs2057136	RNFL 17 P* 0.96 0.82 0.025 0.019 0.10 0.47 0.045 0.77 0.56 0.05 0.12 0.99	RNFL 18 P* 0.14 0.58 0.60 0.37 0.64 0.20 0.98 0.25 0.63 0.96 0.32 0.18 0.69 0.94	RNFL 19 P* 0.023 0.65 0.24 0.86 0.55 0.17 0.77 1.00 0.66 0.92 0.88 0.16 0.52 0.084	RNFL 20  P*  0.031  0.67  0.21  0.47  0.79  0.29  0.63  0.67  0.72  0.91  0.50  0.10  0.36  0.03  0.21	RNFL 21  P*  0.14  0.45  0.39  0.54  0.77  0.44  0.50  0.89  0.71  0.67  0.96  0.02  0.24  0.18  0.40	RNFL 22 P* 0.44 0.64 0.99 0.94 0.43 0.70 0.85 0.66 0.63 0.93 0.77 0.070 0.45 0.62 0.86	RNFL 23  P*  0.85  0.64  0.49  0.70  0.23  0.72  0.91  0.71  0.77  0.46  0.41  0.31  0.82  1.00	RNFL 24  P* 0.41 0.26 0.31 0.60 0.61 0.78 0.46 0.78 0.99 0.32 0.67 0.70 0.82 0.85 0.72	RNFL 25 P* 0.015 0.23 0.94 0.018 0.07 0.65 0.034 0.74 0.082 0.010 0.86 0.87 0.92 0.38 0.20	RNFL 26  P*  0.0031  0.56  0.28  2.9 × 10 <sup>-4</sup> 8.1 × 10 <sup>-5</sup> 0.73  0.0071  0.25  0.0016  5.0 × 10 <sup>-4</sup> 0.70  0.93  0.33  0.047  0.036	RNFL 27  P*  0.18  0.68  0.20  0.0035  3.0 × 10 <sup>-5</sup> 0.99  0.069  0.21  0.0020  0.014  0.68  0.34  0.28  0.044  0.14	RNFL 28  P* 0.99 0.33 0.48 0.14 0.0027 0.81 0.36 0.60 0.021 0.26 0.80 0.048 0.56 0.27 0.79	RNFL 29  P*  0.38  0.26  0.80  0.10  0.0027  0.52  0.20  0.83  0.023  0.24  0.64  0.043  0.79  0.58  0.86	RNFL 30 P* 0.12 0.28 0.95 0.088 0.012 0.27 0.20 0.79 0.078 0.27 0.55 0.038 0.37 0.61 0.71	RNFL 31 P* 0.89 0.41 0.98 0.081 0.031 0.15 0.16 0.83 0.15 0.23 0.59 0.023 0.19 0.73	RNFL 32 P* 0.13 0.74 0.66 0.20 0.14 0.22 0.16 0.79 0.18 0.17 0.98 0.029 0.21 0.87 0.66
rs140399719 rs144039268 rs148908311 rs10138913 rs33912345 rs76172201 rs17097602 rs1955691 rs1010053 rs12587483 rs10133871 rs77636526 rs79319089 rs75320987 rs2057136 rs117183588	RNFL 17 P* 0.96 0.82 0.025 0.019 0.10 0.47 0.045 0.77 0.56 0.05 0.12 0.99 0.37 0.016	RNFL 18 P* 0.14 0.58 0.60 0.37 0.64 0.20 0.98 0.25 0.63 0.96 0.32 0.18 0.69 0.94 0.18 0.18	RNFL 19 P* 0.023 0.65 0.24 0.86 0.55 0.17 0.77 1.00 0.66 0.92 0.88 0.16 0.52 0.084 0.65 0.36	RNFL 20  P*  0.031  0.67  0.21  0.47  0.79  0.29  0.63  0.67  0.72  0.91  0.50  0.10  0.36  0.03  0.21  0.62	RNFL 21 P* 0.14 0.45 0.39 0.54 0.77 0.44 0.50 0.89 0.71 0.67 0.96 0.02 0.24 0.18 0.40 0.27	RNFL 22 P* 0.44 0.64 0.99 0.94 0.43 0.70 0.85 0.66 0.63 0.93 0.77 0.070 0.45 0.62 0.86 0.49	RNFL 23 P* 0.85 0.64 0.49 0.70 0.23 0.72 0.91 0.71 0.77 0.46 0.41 0.31 0.82 1.00 0.78	RNFL 24  P* 0.41 0.26 0.31 0.60 0.61 0.78 0.46 0.78 0.99 0.32 0.67 0.70 0.82 0.85	RNFL 25 P* 0.015 0.23 0.94 0.018 0.07 0.65 0.034 0.74 0.082 0.010 0.86 0.87 0.92 0.38 0.20 0.58	RNFL 26  P*  0.0031  0.56  0.28  2.9 × 10 <sup>-4</sup> 8.1 × 10 <sup>-5</sup> 0.73  0.0071  0.25  0.0016  5.0 × 10 <sup>-4</sup> 0.79  0.93  0.33  0.047  0.036  0.34	RNFL 27  P*  0.18  0.68  0.20  0.0035  3.0 × 10 <sup>-5</sup> 0.99  0.069  0.21  0.0020  0.014  0.68  0.34  0.28  0.044  0.14  0.46	RNFL 28  P* 0.99 0.33 0.48 0.14 0.0027 0.81 0.36 0.60 0.021 0.26 0.80 0.048 0.56 0.27 0.79 0.48	RNFL 29  P*  0.38  0.26  0.80  0.10  0.0027  0.52  0.20  0.83  0.023  0.24  0.64  0.043  0.79  0.58  0.86  0.74	RNFL 30 P* 0.12 0.28 0.95 0.088 0.012 0.27 0.20 0.79 0.078 0.27 0.55 0.038 0.37 0.61 0.71 0.96	RNFL 31 P* 0.89 0.41 0.98 0.081 0.031 0.15 0.16 0.83 0.15 0.23 0.59 0.023 0.19 0.73 0.84 0.51	RNFL 32 P* 0.13 0.74 0.66 0.20 0.14 0.22 0.16 0.79 0.18 0.17 0.98 0.029 0.21 0.87 0.66 0.074
rs140399719 rs144039268 rs148908311 rs10138913 rs33912345 rs76172201 rs17097602 rs1955691 rs1010053 rs12587483 rs10133871 rs77636526 rs79319089 rs75320987 rs2057136 rs117183588 rs7153648	RNFL 17 P* 0.96 0.82 0.025 0.019 0.10 0.47 0.045 0.77 0.56 0.05 0.12 0.99 0.37 0.016	RNFL 18  P*  0.14  0.58  0.60  0.37  0.64  0.20  0.98  0.25  0.63  0.96  0.32  0.18  0.69  0.94  0.18  0.18  0.067	RNFL 19 P* 0.023 0.65 0.24 0.86 0.55 0.17 0.77 1.00 0.66 0.92 0.88 0.16 0.52 0.084 0.65 0.36 0.85	RNFL 20  P*  0.031  0.67  0.21  0.47  0.79  0.29  0.63  0.67  0.72  0.91  0.50  0.10  0.36  0.03  0.21  0.62  0.37	RNFL 21  P*  0.14  0.45  0.39  0.54  0.77  0.44  0.50  0.89  0.71  0.67  0.96  0.02  0.24  0.18  0.40  0.27  0.96	RNFL 22  P*  0.44  0.64  0.99  0.94  0.43  0.70  0.85  0.66  0.63  0.93  0.77  0.070  0.45  0.62  0.86  0.49  0.56	RNFL 23  P*  0.85  0.64  0.49  0.70  0.23  0.72  0.91  0.71  0.77  0.46  0.41  0.31  0.82  1.00  0.78	RNFL 24  P*  0.41  0.26  0.31  0.60  0.61  0.78  0.46  0.78  0.99  0.32  0.67  0.70  0.82  0.85  0.72  0.85	RNFL 25 P* 0.015 0.23 0.94 0.018 0.07 0.65 0.034 0.74 0.082 0.010 0.86 0.87 0.92 0.38 0.20 0.58 0.45	RNFL 26  P*  0.0031  0.56  0.28  2.9 × 10 <sup>-4</sup> 8.1 × 10 <sup>-5</sup> 0.0071  0.25  0.0016  5.0 × 10 <sup>-4</sup> 0.70  0.93  0.33  0.047  0.036  0.34  0.13	RNFL 27  P*  0.18  0.68  0.20  0.0035  3.0 × 10 <sup>-5</sup> 0.99  0.069  0.21  0.0020  0.014  0.68  0.34  0.28  0.044  0.14  0.46  0.066	RNFL 28  P* 0.99 0.33 0.48 0.14 0.0027 0.81 0.36 0.60 0.021 0.26 0.80 0.048 0.56 0.27 0.79 0.48 0.45	RNFL 29  P*  0.38  0.26  0.80  0.10  0.0027  0.52  0.20  0.83  0.023  0.24  0.64  0.043  0.79  0.58  0.86  0.74  0.54	RNFL 30 P* 0.12 0.28 0.95 0.088 0.012 0.27 0.20 0.79 0.078 0.27 0.55 0.038 0.37 0.61 0.71 0.96 0.28	RNFL 31 P* 0.89 0.41 0.98 0.081 0.031 0.15 0.16 0.83 0.15 0.23 0.59 0.023 0.19 0.73 0.84 0.51 0.29	RNFL 32 P* 0.13 0.74 0.66 0.20 0.14 0.22 0.16 0.79 0.18 0.17 0.98 0.029 0.21 0.87 0.66 0.074 0.90
rs140399719 rs144039268 rs148908311 rs10138913 rs33912345 rs76172201 rs17097602 rs1955691 rs1010053 rs12587483 rs10133871 rs77636526 rs79319089 rs75320987 rs2057136 rs117183588 rs7153648 rs73309474	RNFL 17 P* 0.96 0.82 0.025 0.019 0.10 0.47 0.045 0.77 0.56 0.05 0.12 0.99 0.37 0.016 0.41	RNFL 18 P* 0.14 0.58 0.60 0.37 0.64 0.20 0.98 0.25 0.63 0.96 0.32 0.18 0.69 0.18 0.18 0.18 0.18 0.18 0.18 0.18 0.18	RNFL 19 P* 0.023 0.65 0.24 0.86 0.55 0.17 0.77 1.00 0.66 0.92 0.88 0.16 0.52 0.084 0.65 0.36 0.85 0.77	RNFL 20  P*  0.031  0.67  0.21  0.47  0.79  0.29  0.63  0.67  0.72  0.91  0.50  0.10  0.36  0.03  0.21  0.62  0.37  0.87	RNFL 21  P*  0.14  0.45  0.39  0.54  0.77  0.44  0.50  0.89  0.71  0.67  0.96  0.02  0.24  0.18  0.40  0.27  0.96  0.46	RNFL 22 P* 0.44 0.64 0.99 0.94 0.43 0.70 0.85 0.66 0.63 0.93 0.77 0.070 0.45 0.62 0.86 0.49 0.56 0.62	RNFL 23  P*  0.85  0.64  0.49  0.70  0.23  0.72  0.91  0.71  0.77  0.46  0.41  0.31  0.82  1.00  0.78  1.00  0.86	RNFL 24  P*  0.41  0.26  0.31  0.60  0.61  0.78  0.46  0.79  0.32  0.67  0.70  0.82  0.85  0.72  0.85  0.72  0.96	RNFL 25 P* 0.015 0.23 0.94 0.018 0.07 0.65 0.034 0.74 0.082 0.010 0.86 0.87 0.92 0.38 0.20 0.58 0.45	RNFL 26  P*  0.0031  0.56  0.28  2.9 × 10 <sup>-4</sup> 8.1 × 10 <sup>-5</sup> 0.0071  0.25  0.0016  5.0 × 10 <sup>-4</sup> 0.70  0.93  0.33  0.047  0.036  0.34  0.13  0.55	RNFL 27  P*  0.18  0.68  0.20  0.0035  3.0 × 10 <sup>-5</sup> 0.99  0.069  0.21  0.0020  0.014  0.68  0.34  0.28  0.044  0.14  0.46  0.066  0.30	RNFL 28  P* 0.99 0.33 0.48 0.14 0.0027 0.81 0.36 0.60 0.021 0.26 0.80 0.048 0.56 0.27 0.79 0.48 0.45 0.15	RNFL 29  P*  0.38  0.26  0.80  0.10  0.0027  0.52  0.20  0.83  0.023  0.24  0.64  0.043  0.79  0.58  0.86  0.74  0.54  0.28	RNFL 30 P* 0.12 0.28 0.95 0.088 0.012 0.27 0.20 0.79 0.078 0.27 0.55 0.038 0.37 0.61 0.71 0.96 0.28 0.59	RNFL 31 P* 0.89 0.41 0.98 0.081 0.031 0.15 0.16 0.83 0.15 0.23 0.59 0.023 0.19 0.73 0.84 0.51 0.29 0.23	RNFL 32 P* 0.13 0.74 0.66 0.20 0.14 0.22 0.16 0.79 0.18 0.17 0.98 0.029 0.21 0.87 0.66 0.074 0.90 0.034
rs140399719 rs144039268 rs148908311 rs10138913 rs33912345 rs76172201 rs17097602 rs1955691 rs1010053 rs12587483 rs10133871 rs77636526 rs79319089 rs75320987 rs2057136 rs117183588 rs7153648 rs73309474 rs143331462	RNFL 17 P* 0.96 0.82 0.025 0.019 0.10 0.47 0.045 0.77 0.56 0.05 0.12 0.99 0.37 0.016 0.41 0.0029 0.42 0.65	RNFL 18  P*  0.14  0.58  0.60  0.37  0.64  0.20  0.98  0.25  0.63  0.96  0.32  0.18  0.69  0.18  0.18  0.18  0.18  0.18  0.18  0.18  0.56	RNFL 19 P* 0.023 0.65 0.24 0.86 0.55 0.17 0.77 1.00 0.66 0.92 0.88 0.16 0.52 0.084 0.65 0.36 0.85 0.77	RNFL 20  P*  0.031  0.67  0.21  0.47  0.79  0.29  0.63  0.67  0.72  0.91  0.50  0.10  0.36  0.03  0.21  0.62  0.37  0.87	RNFL 21 P* 0.14 0.45 0.39 0.54 0.77 0.44 0.50 0.89 0.71 0.67 0.96 0.02 0.24 0.18 0.40 0.27 0.96 0.46 0.0084	RNFL 22 P* 0.44 0.64 0.99 0.94 0.43 0.70 0.85 0.66 0.63 0.97 0.070 0.45 0.62 0.86 0.49 0.56 0.62	RNFL 23  P*  0.85  0.64  0.49  0.70  0.23  0.72  0.91  0.71  0.77  0.46  0.41  0.31  0.82  1.00  0.78  1.00  0.86  0.029	RNFL 24  P*  0.41  0.26  0.31  0.60  0.61  0.78  0.99  0.32  0.67  0.70  0.82  0.85  0.72  0.85  0.72  0.96  0.061	RNFL 25 P* 0.015 0.23 0.94 0.018 0.07 0.65 0.034 0.74 0.082 0.010 0.86 0.87 0.92 0.38 0.20 0.58 0.45 0.74 0.67	RNFL 26  P*  0.0031  0.56  0.28  2.9 × 10 <sup>-4</sup> 8.1 × 10 <sup>-5</sup> 0.0071  0.25  0.0016  5.0 × 10 <sup>-4</sup> 0.70  0.93  0.33  0.047  0.036  0.34  0.13  0.55  0.27	RNFL 27  P*  0.18  0.68  0.20  0.0035  3.0 × 10 <sup>-5</sup> 0.99  0.069  0.21  0.0020  0.014  0.68  0.34  0.28  0.044  0.14  0.46  0.066  0.30  0.062	RNFL 28  P* 0.99 0.33 0.48 0.14 0.0027 0.81 0.36 0.60 0.021 0.26 0.80 0.048 0.56 0.27 0.79 0.48 0.45 0.15 0.13	RNFL 29  P*  0.38  0.26  0.80  0.10  0.0027  0.52  0.20  0.83  0.023  0.24  0.64  0.043  0.79  0.58  0.86  0.74  0.54  0.28  0.069	RNFL 30 P* 0.12 0.28 0.95 0.088 0.012 0.27 0.20 0.79 0.078 0.27 0.55 0.038 0.37 0.61 0.71 0.96 0.28 0.59 0.13	RNFL 31 P* 0.89 0.41 0.98 0.081 0.031 0.15 0.16 0.83 0.15 0.23 0.59 0.023 0.19 0.73 0.84 0.51 0.29 0.23 0.38	RNFL 32 P* 0.13 0.74 0.66 0.20 0.14 0.22 0.16 0.79 0.18 0.17 0.98 0.029 0.21 0.87 0.66 0.074 0.90 0.034 0.80
rs140399719 rs144039268 rs148908311 rs10138913 rs33912345 rs76172201 rs17097602 rs1955691 rs1010053 rs12587483 rs10133871 rs77636526 rs79319089 rs75320987 rs2057136 rs117183588 rs7153648 rs73309474 rs143331462 rs7143029	RNFL 17 P* 0.96 0.82 0.025 0.019 0.10 0.47 0.56 0.05 0.12 0.99 0.37 0.016 0.41 0.0029 0.42 0.65 0.070	RNFL 18 P* 0.14 0.58 0.60 0.37 0.64 0.20 0.98 0.25 0.63 0.96 0.32 0.18 0.69 0.94 0.18 0.18 0.067 0.36 0.56	RNFL 19 P* 0.023 0.65 0.24 0.86 0.55 0.17 0.77 1.00 0.66 0.92 0.88 0.16 0.52 0.084 0.65 0.36 0.85 0.77 0.24 0.96	RNFL 20  P*  0.031  0.67  0.21  0.47  0.79  0.29  0.63  0.67  0.72  0.91  0.50  0.10  0.36  0.03  0.21  0.62  0.37  0.87  0.004	RNFL 21  P*  0.14  0.45  0.39  0.54  0.77  0.44  0.50  0.89  0.71  0.67  0.96  0.02  0.24  0.18  0.40  0.27  0.96  0.46  0.0084	RNFL 22 P* 0.44 0.64 0.99 0.94 0.43 0.70 0.85 0.66 0.63 0.93 0.77 0.070 0.45 0.62 0.86 0.49 0.56 0.62 0.04	RNFL 23  P*  0.85  0.64  0.49  0.70  0.23  0.72  0.91  0.71  0.77  0.46  0.41  0.31  0.82  1.00  0.78  1.00  0.86  0.029  0.34	RNFL 24  P*  0.41  0.26  0.31  0.60  0.61  0.78  0.99  0.32  0.67  0.70  0.82  0.85  0.72  0.85  0.72  0.96  0.061  0.061	RNFL 25 P* 0.015 0.23 0.94 0.018 0.07 0.65 0.034 0.74 0.082 0.010 0.86 0.87 0.92 0.38 0.20 0.58 0.45 0.74 0.67	RNFL 26  P*  0.0031  0.56  0.28  2.9 × 10 <sup>-4</sup> 8.1 × 10 <sup>-5</sup> 0.73  0.0071  0.25  0.0016  5.0 × 10 <sup>-4</sup> 0.70  0.93  0.034  0.13  0.55  0.27  0.025	RNFL 27  P*  0.18  0.68  0.20  0.0035  3.0 × 10 <sup>-5</sup> 0.99  0.069  0.21  0.0020  0.014  0.68  0.34  0.28  0.044  0.14  0.46  0.066  0.30  0.062  0.0013	RNFL 28  P* 0.99 0.33 0.48 0.14 0.0027 0.81 0.36 0.60 0.021 0.26 0.80 0.048 0.56 0.27 0.79 0.48 0.45 0.15 0.13 0.013	RNFL 29  P*  0.38  0.26  0.80  0.10  0.0027  0.52  0.20  0.83  0.023  0.24  0.64  0.043  0.79  0.58  0.86  0.74  0.54  0.28  0.069  0.029	RNFL 30 P* 0.12 0.28 0.95 0.088 0.012 0.27 0.20 0.79 0.078 0.27 0.55 0.038 0.37 0.61 0.71 0.96 0.28 0.59 0.13 0.033	RNFL 31 P* 0.89 0.41 0.98 0.081 0.031 0.15 0.16 0.83 0.15 0.23 0.59 0.023 0.19 0.73 0.84 0.51 0.29 0.23 0.38	RNFL 32 P* 0.13 0.74 0.66 0.20 0.14 0.22 0.16 0.79 0.18 0.17 0.98 0.029 0.21 0.87 0.66 0.074 0.90 0.034 0.80 0.13
rs140399719 rs144039268 rs148908311 rs10138913 rs33912345 rs76172201 rs17097602 rs1955691 rs1010053 rs12587483 rs10133871 rs77636526 rs79319089 rs75320987 rs2057136 rs117183588 rs7153648 rs73309474 rs143331462 rs7143029 rs12147345	RNFL 17 P* 0.96 0.82 0.025 0.019 0.10 0.47 0.56 0.05 0.12 0.99 0.37 0.016 0.41 0.0029 0.42 0.65 0.070	RNFL 18 P* 0.14 0.58 0.60 0.37 0.64 0.20 0.98 0.25 0.63 0.96 0.32 0.18 0.69 0.94 0.18 0.18 0.067 0.36 0.56 0.51	RNFL 19 P* 0.023 0.65 0.24 0.86 0.55 0.17 0.77 1.00 0.66 0.92 0.88 0.16 0.52 0.084 0.65 0.36 0.85 0.77 0.24 0.96	RNFL 20  P*  0.031  0.67  0.21  0.47  0.79  0.29  0.63  0.67  0.72  0.91  0.50  0.10  0.36  0.03  0.21  0.62  0.37  0.87  0.004  0.80  0.78	RNFL 21  P*  0.14  0.45  0.39  0.54  0.77  0.44  0.50  0.89  0.71  0.67  0.96  0.02  0.24  0.18  0.40  0.27  0.96  0.46  0.0084  0.31  0.30	RNFL 22 P* 0.44 0.64 0.99 0.94 0.43 0.70 0.85 0.66 0.63 0.93 0.77 0.070 0.45 0.62 0.86 0.49 0.56 0.62 0.04 0.23 0.20	RNFL 23  P*  0.85  0.64  0.49  0.70  0.23  0.72  0.91  0.71  0.77  0.46  0.41  0.31  0.82  1.00  0.78  1.00  0.86  0.029  0.34  0.32	RNFL 24  P*  0.41  0.26  0.31  0.60  0.61  0.78  0.46  0.79  0.32  0.67  0.70  0.82  0.85  0.72  0.85  0.72  0.96  0.061  0.59	RNFL 25 P* 0.015 0.23 0.94 0.018 0.07 0.65 0.034 0.74 0.082 0.010 0.86 0.87 0.92 0.38 0.20 0.58 0.45 0.74 0.67 0.45	RNFL 26  P*  0.0031  0.56  0.28  2.9 × 10 <sup>-4</sup> 8.1 × 10 <sup>-5</sup> 0.73  0.0071  0.25  0.0016  5.0 × 10 <sup>-4</sup> 0.70  0.93  0.33  0.047  0.036  0.34  0.13  0.55  0.27  0.025  0.019	RNFL 27  P*  0.18  0.68  0.20  0.0035  3.0 × 10 <sup>-5</sup> 0.99  0.069  0.21  0.0020  0.014  0.68  0.34  0.28  0.044  0.14  0.46  0.066  0.30  0.062  0.0013  9.1 × 10 <sup>-4</sup>	RNFL 28  P* 0.99 0.33 0.48 0.14 0.0027 0.81 0.36 0.60 0.021 0.26 0.80 0.048 0.56 0.27 0.79 0.48 0.45 0.15 0.13 0.013	RNFL 29  P*  0.38  0.26  0.80  0.10  0.0027  0.52  0.20  0.83  0.023  0.24  0.64  0.043  0.79  0.58  0.86  0.74  0.54  0.28  0.069  0.029	RNFL 30 P* 0.12 0.28 0.95 0.088 0.012 0.27 0.20 0.79 0.078 0.27 0.55 0.038 0.37 0.61 0.71 0.96 0.28 0.59 0.13 0.033 0.028	RNFL 31 P* 0.89 0.41 0.98 0.081 0.031 0.15 0.16 0.83 0.15 0.23 0.59 0.023 0.19 0.73 0.84 0.51 0.29 0.23 0.38 0.036 0.030	RNFL 32 P* 0.13 0.74 0.66 0.20 0.14 0.22 0.16 0.79 0.18 0.17 0.98 0.029 0.21 0.87 0.66 0.074 0.90 0.034 0.80 0.13 0.11
rs140399719 rs144039268 rs148908311 rs10138913 rs33912345 rs76172201 rs17097602 rs1955691 rs1010053 rs12587483 rs10133871 rs77636526 rs79319089 rs75320987 rs2057136 rs117183588 rs7153648 rs73309474 rs143331462 rs7143029 rs12147345 rs12147346	RNFL 17 P* 0.96 0.82 0.025 0.019 0.10 0.47 0.56 0.05 0.12 0.99 0.37 0.016 0.41 0.0029 0.42 0.65 0.070 0.070	RNFL 18 P* 0.14 0.58 0.60 0.37 0.64 0.20 0.98 0.25 0.63 0.96 0.32 0.18 0.69 0.94 0.18 0.067 0.36 0.56 0.51 0.51	RNFL 19 P* 0.023 0.65 0.24 0.86 0.55 0.17 0.77 1.00 0.66 0.92 0.88 0.16 0.52 0.084 0.65 0.36 0.85 0.77 0.24 0.96 0.95 0.92	RNFL 20  P*  0.031  0.67  0.21  0.47  0.79  0.29  0.63  0.67  0.72  0.91  0.50  0.10  0.36  0.03  0.21  0.62  0.37  0.87  0.004  0.80  0.78  0.79	RNFL 21  P*  0.14  0.45  0.39  0.54  0.77  0.44  0.50  0.89  0.71  0.67  0.96  0.02  0.24  0.18  0.40  0.27  0.96  0.46  0.0084  0.31  0.30  0.30	RNFL 22 P* 0.44 0.64 0.99 0.94 0.43 0.70 0.85 0.66 0.63 0.93 0.77 0.070 0.45 0.62 0.86 0.49 0.56 0.62 0.04 0.23 0.20 0.29	RNFL 23  P*  0.85  0.64  0.49  0.70  0.23  0.72  0.91  0.71  0.77  0.46  0.41  0.31  0.82  1.00  0.78  1.00  0.86  0.029  0.34  0.32  0.56	RNFL 24  P*  0.41  0.26  0.31  0.60  0.61  0.78  0.46  0.78  0.99  0.32  0.67  0.70  0.82  0.85  0.72  0.85  0.72  0.96  0.061  0.59  0.75	RNFL 25 P* 0.015 0.23 0.94 0.018 0.07 0.65 0.034 0.74 0.082 0.010 0.86 0.87 0.92 0.38 0.20 0.58 0.45 0.74 0.67 0.45	RNFL 26  P*  0.0031  0.56  0.28  2.9 × 10 <sup>-4</sup> 8.1 × 10 <sup>-5</sup> 0.73  0.0071  0.25  0.0016  5.0 × 10 <sup>-4</sup> 0.70  0.93  0.33  0.047  0.036  0.34  0.13  0.55  0.27  0.025  0.019  0.033	RNFL 27  P*  0.18  0.68  0.20  0.0035  3.0 × 10 <sup>-5</sup> 0.99  0.069  0.21  0.0020  0.014  0.68  0.34  0.28  0.044  0.14  0.46  0.066  0.30  0.062  0.0013  9.1 × 10 <sup>-4</sup> 0.0036	RNFL 28 P* 0.99 0.33 0.48 0.14 0.0027 0.81 0.36 0.60 0.021 0.26 0.80 0.048 0.56 0.27 0.79 0.48 0.45 0.15 0.13 0.013 0.010 0.035	RNFL 29  P*  0.38  0.26  0.80  0.10  0.0027  0.52  0.20  0.83  0.023  0.24  0.64  0.043  0.79  0.58  0.86  0.74  0.54  0.28  0.069  0.029  0.024  0.051	RNFL 30 P* 0.12 0.28 0.95 0.088 0.012 0.27 0.20 0.79 0.078 0.27 0.55 0.038 0.37 0.61 0.71 0.96 0.28 0.59 0.13 0.033 0.028 0.038	RNFL 31 P* 0.89 0.41 0.98 0.081 0.031 0.15 0.16 0.83 0.15 0.23 0.59 0.023 0.19 0.73 0.84 0.51 0.29 0.23 0.38 0.036 0.030 0.089	RNFL 32 P* 0.13 0.74 0.66 0.20 0.14 0.22 0.16 0.79 0.18 0.17 0.98 0.029 0.21 0.87 0.66 0.074 0.90 0.034 0.80 0.13 0.11 0.44
rs140399719 rs144039268 rs148908311 rs10138913 rs33912345 rs76172201 rs17097602 rs1955691 rs1010053 rs12587483 rs10133871 rs77636526 rs79319089 rs75320987 rs2057136 rs117183588 rs7153648 rs73309474 rs143331462 rs7143029 rs12147345 rs12147346 rs10137383	RNFL 17 P* 0.96 0.82 0.025 0.019 0.10 0.47 0.045 0.77 0.56 0.05 0.12 0.99 0.37 0.016 0.41 0.0029 0.42 0.65 0.070 0.070 0.072 0.93	RNFL 18  P*  0.14  0.58  0.60  0.37  0.64  0.20  0.98  0.25  0.63  0.96  0.32  0.18  0.69  0.18  0.18  0.067  0.36  0.56  0.51  0.51  0.42  0.52	RNFL 19 P* 0.023 0.65 0.24 0.86 0.55 0.17 0.77 1.00 0.66 0.92 0.88 0.16 0.52 0.084 0.65 0.36 0.85 0.77 0.24 0.96 0.95 0.92 0.95	RNFL 20  P*  0.031  0.67  0.21  0.47  0.79  0.29  0.63  0.67  0.72  0.91  0.50  0.10  0.36  0.03  0.21  0.62  0.37  0.87  0.004  0.80  0.78  0.79  0.82	RNFL 21  P*  0.14  0.45  0.39  0.54  0.77  0.44  0.50  0.89  0.71  0.67  0.96  0.02  0.24  0.18  0.40  0.27  0.96  0.46  0.0084  0.31  0.30  0.30  0.47	RNFL 22 P* 0.44 0.64 0.99 0.94 0.43 0.70 0.85 0.66 0.63 0.93 0.77 0.070 0.45 0.62 0.86 0.49 0.56 0.62 0.04 0.23 0.20 0.29 0.58	RNFL 23  P*  0.85  0.64  0.49  0.70  0.23  0.72  0.91  0.71  0.77  0.46  0.41  0.31  0.82  1.00  0.78  1.00  0.86  0.029  0.34  0.32  0.56  0.22	RNFL 24  P*  0.41  0.26  0.31  0.60  0.61  0.78  0.46  0.79  0.32  0.67  0.70  0.82  0.85  0.72  0.85  0.72  0.96  0.061  0.59  0.75  0.43	RNFL 25 P* 0.015 0.23 0.94 0.018 0.07 0.65 0.034 0.74 0.082 0.010 0.86 0.87 0.92 0.38 0.20 0.58 0.45 0.74 0.67 0.45 0.43 0.51 0.61	RNFL 26  P*  0.0031  0.56  0.28  2.9 × 10 <sup>-4</sup> 8.1 × 10 <sup>-5</sup> 0.73  0.0071  0.25  0.0016  5.0 × 10 <sup>-4</sup> 0.70  0.93  0.034  0.13  0.55  0.27  0.025  0.019  0.033  0.44	RNFL 27  P*  0.18  0.68  0.20  0.0035  3.0 × 10 <sup>-5</sup> 0.99  0.069  0.21  0.0020  0.014  0.68  0.34  0.28  0.044  0.14  0.46  0.066  0.30  0.062  0.0013  9.1 × 10 <sup>-4</sup> 0.0036  0.14	RNFL 28 P* 0.99 0.33 0.48 0.14 0.0027 0.81 0.36 0.60 0.021 0.26 0.80 0.048 0.56 0.27 0.79 0.48 0.45 0.15 0.13 0.013 0.010 0.035 0.16	RNFL 29  P*  0.38  0.26  0.80  0.10  0.0027  0.52  0.20  0.83  0.023  0.24  0.64  0.043  0.79  0.58  0.86  0.74  0.54  0.28  0.069  0.029  0.024  0.051  0.30	RNFL 30 P* 0.12 0.28 0.95 0.088 0.012 0.27 0.20 0.79 0.078 0.27 0.55 0.038 0.37 0.61 0.71 0.96 0.28 0.59 0.13 0.033 0.028 0.038 0.40	RNFL 31 P* 0.89 0.41 0.98 0.081 0.031 0.15 0.16 0.83 0.15 0.23 0.59 0.023 0.19 0.73 0.84 0.51 0.29 0.23 0.38 0.036 0.030 0.089 0.23	RNFL 32 P* 0.13 0.74 0.66 0.20 0.14 0.22 0.16 0.79 0.18 0.17 0.98 0.029 0.21 0.87 0.66 0.074 0.90 0.13 0.11 0.44 0.21
rs140399719 rs144039268 rs148908311 rs10138913 rs33912345 rs76172201 rs17097602 rs1955691 rs1010053 rs12587483 rs10133871 rs77636526 rs79319089 rs75320987 rs2057136 rs117183588 rs7153648 rs73309474 rs143331462 rs7143029 rs12147345 rs12147346 rs10137383 rs12589826	RNFL 17 P* 0.96 0.82 0.025 0.019 0.10 0.47 0.045 0.77 0.56 0.05 0.12 0.99 0.37 0.016 0.41 0.0029 0.42 0.65 0.070 0.070 0.072 0.93 0.070	RNFL 18  P*  0.14  0.58  0.60  0.37  0.64  0.20  0.98  0.25  0.63  0.96  0.32  0.18  0.69  0.94  0.18  0.18  0.067  0.36  0.51  0.51  0.42  0.52  0.44	RNFL 19 P* 0.023 0.65 0.24 0.86 0.55 0.17 0.77 1.00 0.66 0.92 0.88 0.16 0.52 0.084 0.65 0.36 0.85 0.77 0.24 0.96 0.95 0.92 0.95 0.92	RNFL 20  P*  0.031  0.67  0.21  0.47  0.79  0.29  0.63  0.67  0.72  0.91  0.50  0.10  0.36  0.03  0.21  0.62  0.37  0.87  0.004  0.80  0.78  0.79  0.82  0.75	RNFL 21  P*  0.14  0.45  0.39  0.54  0.77  0.44  0.50  0.89  0.71  0.67  0.96  0.02  0.24  0.18  0.40  0.27  0.96  0.46  0.0084  0.31  0.30  0.30  0.47  0.27	RNFL 22 P* 0.44 0.64 0.99 0.94 0.43 0.70 0.85 0.66 0.63 0.93 0.77 0.070 0.45 0.62 0.86 0.49 0.56 0.62 0.04 0.23 0.20 0.29 0.58 0.30	RNFL 23  P*  0.85  0.64  0.49  0.70  0.23  0.72  0.91  0.71  0.77  0.46  0.41  0.31  0.82  1.00  0.78  1.00  0.86  0.029  0.34  0.32  0.56  0.22  0.62	RNFL 24  P*  0.41  0.26  0.31  0.60  0.61  0.78  0.46  0.79  0.32  0.67  0.70  0.82  0.85  0.72  0.85  0.72  0.96  0.061  0.59  0.75  0.43  0.73	RNFL 25 P* 0.015 0.23 0.94 0.018 0.07 0.65 0.034 0.74 0.082 0.010 0.86 0.87 0.92 0.38 0.20 0.58 0.45 0.74 0.67 0.45 0.43 0.51 0.61 0.55	RNFL 26  P*  0.0031  0.56  0.28  2.9 × 10 <sup>-4</sup> 8.1 × 10 <sup>-5</sup> 0.73  0.0071  0.25  0.0016  5.0 × 10 <sup>-4</sup> 0.70  0.93  0.034  0.13  0.55  0.27  0.025  0.019  0.033  0.44  0.039	RNFL 27  P*  0.18  0.68  0.20  0.0035  3.0 × 10 <sup>-5</sup> 0.99  0.069  0.21  0.0020  0.014  0.68  0.34  0.28  0.044  0.14  0.46  0.066  0.30  0.062  0.0013  9.1 × 10 <sup>-4</sup> 0.0036  0.14  0.0042	RNFL 28 P* 0.99 0.33 0.48 0.14 0.0027 0.81 0.36 0.60 0.021 0.26 0.80 0.048 0.56 0.27 0.79 0.48 0.45 0.15 0.13 0.013 0.010 0.035 0.16 0.032	RNFL 29  P*  0.38  0.26  0.80  0.10  0.0027  0.52  0.20  0.83  0.023  0.24  0.64  0.043  0.79  0.58  0.86  0.74  0.54  0.28  0.069  0.029  0.024  0.051  0.30  0.036	RNFL 30 P* 0.12 0.28 0.95 0.088 0.012 0.27 0.20 0.79 0.078 0.27 0.55 0.038 0.37 0.61 0.71 0.96 0.28 0.59 0.13 0.033 0.028 0.038 0.40 0.022	RNFL 31 P* 0.89 0.41 0.98 0.081 0.031 0.15 0.16 0.83 0.15 0.23 0.59 0.023 0.19 0.73 0.84 0.51 0.29 0.23 0.38 0.036 0.030 0.089 0.23 0.057	RNFL 32 P* 0.13 0.74 0.66 0.20 0.14 0.22 0.16 0.79 0.18 0.17 0.98 0.029 0.21 0.87 0.66 0.074 0.90 0.034 0.80 0.13 0.11 0.44 0.21 0.36
rs140399719 rs144039268 rs148908311 rs10138913 rs33912345 rs76172201 rs17097602 rs1955691 rs1010053 rs12587483 rs10133871 rs77636526 rs79319089 rs75320987 rs2057136 rs117183588 rs7153648 rs73309474 rs143331462 rs7143029 rs12147345 rs12147346 rs10137383	RNFL 17 P* 0.96 0.82 0.025 0.019 0.10 0.47 0.045 0.77 0.56 0.05 0.12 0.99 0.37 0.016 0.41 0.0029 0.42 0.65 0.070 0.070 0.072 0.93	RNFL 18  P*  0.14  0.58  0.60  0.37  0.64  0.20  0.98  0.25  0.63  0.96  0.32  0.18  0.69  0.18  0.18  0.067  0.36  0.56  0.51  0.51  0.42  0.52	RNFL 19 P* 0.023 0.65 0.24 0.86 0.55 0.17 0.77 1.00 0.66 0.92 0.88 0.16 0.52 0.084 0.65 0.36 0.85 0.77 0.24 0.96 0.95 0.92 0.95	RNFL 20  P*  0.031  0.67  0.21  0.47  0.79  0.29  0.63  0.67  0.72  0.91  0.50  0.10  0.36  0.03  0.21  0.62  0.37  0.87  0.004  0.80  0.78  0.79  0.82	RNFL 21  P*  0.14  0.45  0.39  0.54  0.77  0.44  0.50  0.89  0.71  0.67  0.96  0.02  0.24  0.18  0.40  0.27  0.96  0.46  0.0084  0.31  0.30  0.30  0.47	RNFL 22 P* 0.44 0.64 0.99 0.94 0.43 0.70 0.85 0.66 0.63 0.93 0.77 0.070 0.45 0.62 0.86 0.49 0.56 0.62 0.04 0.23 0.20 0.29 0.58	RNFL 23  P*  0.85  0.64  0.49  0.70  0.23  0.72  0.91  0.71  0.77  0.46  0.41  0.31  0.82  1.00  0.78  1.00  0.86  0.029  0.34  0.32  0.56  0.22	RNFL 24  P*  0.41  0.26  0.31  0.60  0.61  0.78  0.46  0.79  0.32  0.67  0.70  0.82  0.85  0.72  0.85  0.72  0.96  0.061  0.59  0.75  0.43	RNFL 25 P* 0.015 0.23 0.94 0.018 0.07 0.65 0.034 0.74 0.082 0.010 0.86 0.87 0.92 0.38 0.20 0.58 0.45 0.74 0.67 0.45 0.43 0.51 0.61	RNFL 26  P*  0.0031  0.56  0.28  2.9 × 10 <sup>-4</sup> 8.1 × 10 <sup>-5</sup> 0.73  0.0071  0.25  0.0016  5.0 × 10 <sup>-4</sup> 0.70  0.93  0.034  0.13  0.55  0.27  0.025  0.019  0.033  0.44	RNFL 27  P*  0.18  0.68  0.20  0.0035  3.0 × 10 <sup>-5</sup> 0.99  0.069  0.21  0.0020  0.014  0.68  0.34  0.28  0.044  0.14  0.46  0.066  0.30  0.062  0.0013  9.1 × 10 <sup>-4</sup> 0.0036  0.14	RNFL 28 P* 0.99 0.33 0.48 0.14 0.0027 0.81 0.36 0.60 0.021 0.26 0.80 0.048 0.56 0.27 0.79 0.48 0.45 0.15 0.13 0.013 0.010 0.035 0.16	RNFL 29  P*  0.38  0.26  0.80  0.10  0.0027  0.52  0.20  0.83  0.023  0.24  0.64  0.043  0.79  0.58  0.86  0.74  0.54  0.28  0.069  0.029  0.024  0.051  0.30	RNFL 30 P* 0.12 0.28 0.95 0.088 0.012 0.27 0.20 0.79 0.078 0.27 0.55 0.038 0.37 0.61 0.71 0.96 0.28 0.59 0.13 0.033 0.028 0.038 0.40	RNFL 31 P* 0.89 0.41 0.98 0.081 0.031 0.15 0.16 0.83 0.15 0.23 0.59 0.023 0.19 0.73 0.84 0.51 0.29 0.23 0.38 0.036 0.030 0.089 0.23	RNFL 32 P* 0.13 0.74 0.66 0.20 0.14 0.22 0.16 0.79 0.18 0.17 0.98 0.029 0.21 0.87 0.66 0.074 0.90 0.034 0.80 0.13 0.11 0.44 0.21

**Table 3.** Associations of *SIX1/SIX6* locus polymorphisms and circumpapillary retinal nerve fibre layer thickness in 32 sectors. SNP, single nucleotide polymorphism; RNFL, retinal nerve fibre layer. RNFL01–32 starts from the temporal region at 0–11.25° and at 11.25° (=360°/32 sectors) interval (clockwise direction). \*Linear regression analyses were applied assuming additive effect of the per minor allele variant, adjusted for age and sex. Significant ( $P < 6.0 \times 10^{-5}$ ) or suggestive ( $<1.6 \times 10^{-3}$ ) associations are shown in bold.

around optic nerve head (ONH)<sup>41</sup>; thus, cpRNFL should be evaluated at 12° interval or less (at least 30 sectors) to fully evaluate its correspondence to VFD patterns. To our knowledge, this is the first study evaluating the applicability of a region-based approach for GON analysis by examining the genetic contributions of glaucoma susceptibility genes with regional cpRNFLT. Therefore, genetic studies using 32-sectored cpRNFLT might reveal further associations to clinically important glaucoma phenotypes.

To date, three studies have reported significant associations of *SIX1/SIX6* polymorphisms to cpRNFL thinning in the upper and lower sectors—but not the nasal and temporal sectors—in 30 POAG cases<sup>32</sup>, 1,243 population controls<sup>31</sup>, and 231 other participants consisting of 20% normal, 44% of suspected glaucoma, and 36% confirmed glaucoma cases<sup>30</sup>. In contrast, our analyses used 2,306 population controls and showed that rs33912345 had the strongest association with cpRNFLT at 292.5–303.8° and a marginal association at 78.8–90.0°. RNFL thinning at 281.3–303.8° would lead to upper mid-peripheral VFDs that could lead to an early upper nasal step<sup>27, 35</sup>. However, further genetic studies on visual field testing are necessary to confirm whether the *SIX1/SIX6* locus would be an appropriate locus to determine the genetic factors underlying GON in the upper visual fields.

There are several limitations to this study. First, the VFD data was not obtained in our cohort. As the clinical importance of VFD has been widely accepted in GON studies, further confirmation analyses on VFD are needed. Nevertheless, we believe that cpRNFLT is an objective value with high reliability and repeatability and can facilitate the identification of hidden genetic associations for VFD. Second, only data from the right eye of subjects were analysed due to the time constraints placed on OCT acquisition; however, because both eyes are equally affected by genotype, analyses on the left eyes should yield similar findings. Third, the number of participants analysed was rather small compared to the large sample size of the Nagahama cohort. This is mainly because only subjects with genome-wide SNP data and an axial length <26 mm were included in the study. A larger sample analysis might further elucidate its associations to other regions. Fourth, population-based study methods are best evaluated with disease-free subjects. Despite the known association between SIX1/SIX6 SNPs and glaucoma development, these patients were not specifically excluded from the study population since we did not perform visual field testing or slit lamp biomicroscopy required for this diagnosis. Thus, a subsequent study of only healthy subjects will be necessary to confirm the clinical impact of our findings. Lastly, an optimization of sector number may be beneficial in future cpRNFLT studies and it is possible that wider sectors would be sufficient to yield the same result, whereas a finer sector analysis might be able to find other associations.

In conclusion, we confirmed that rs33912345 and rs10483727—the only known cpRNFLT susceptibility SNPs—showed the strongest association with cpRNFLT of those within the *SIX1/SIX6* locus. Notably, only the 32-sector cpRNFLT analysis was capable of detecting the significant associations these SNPs with inferior cpRNFL thinning at 292.5–303.8° and 281.3–303.8°, respectively, as the results of 4-sector cpRNFLT analysis were insignificant. Collectively, this suggests that fine regional association analyses are a more effective strategy to assess glaucoma endophenotype in genomic studies and may facilitate the identification of novel genetic associations in disease pathogenesis.

#### Methods

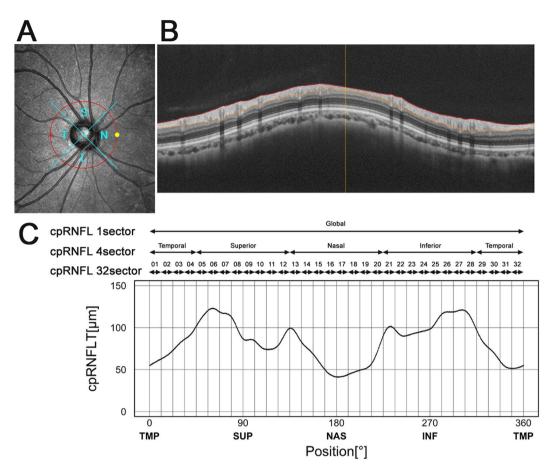
**Ethical considerations.** Written informed consent was obtained from all participants. Study procedures adhered to the tenets of the Declaration of Helsinki and were approved by the ethics committee of Kyoto University Graduate School of Medicine and the Nagahama Municipal Review Board.

**Study participants.** The study population consisted of healthy Japanese volunteers enrolled in the Nagahama Prospective Cohort for Comprehensive Human Bioscience (the Nagahama Study). Participants were recruited between 2008 and 2010 from the general population of Nagahama City, a rural city of 125,000 inhabitants located in central Japan. Community residents from 30–74 years of age, living independently and without physical impairment or dysfunction were eligible. Of the 9,804 included participants, nine withdrew consent to participate, and 26 were excluded because genetic analysis showed an ethnic background other than Japanese. Participants were offered a follow-up assessment 5 years after the baseline evaluation, and 8,294 of the original 9,769 cohort members participated (84.9%).

In the present study, we used a dataset of the follow-up measurement. Study subjects consisted of 2,807 individuals with genome-wide SNP genotyping, axial length, phakic status, and OCT data available by April 2016. Other exclusion criteria included prior intraocular surgery (except for cataract surgery), high myopia (axial length  $\geq$ 26 mm), and presence of other ocular diseases affecting retinal nerve fibre layer thickness based on fundus photography—such as optic atrophy, anterior ischemic optic neuropathy, optic disc coloboma, retinal vein occlusion, proliferative or severe non-proliferative diabetic retinopathy, retinitis pigmentosa, and other optic neuropathies. Subjects outside of the Japanese ethnic cluster or with poor quality cpRNFL images, which could result from cataracts or small pupils, were also excluded. Glaucomatous status did not serve as exclusion criteria since visual field information was unavailable at the time of analysis. Ultimately, a total of 2,306 subjects with a  $\leq$  0.9 sample call rate and estimated relatedness (PI-HAT) >0.35 were included in the study population

All subjects were assessed by standardized ophthalmic examination, including an objective determination of the refractive error and corneal curvature (Autorefractor ARK-530; Nidek, Gamagori, Aichi, Japan), fundus imaging (CR-DG10; Canon, Tokyo, Japan), and axial length measurements by partial coherence interferometry (IOL Master; Carl Zeiss Meditec, Inc., Dublin, California, USA). The cpRNFL in the right eye was imaged by spectral-domain optical coherence tomography (SD-OCT) (RS-3000 advanced; Nidek, Gamagori, Aichi, Japan).

**Circumpapillary retinal nerve fibre layer thickness.** The RS-3000 advanced OCT (Nidek) was used to obtain circular B-scans 11.5° in diameter (3.45 mm in the Gullstrand's eye) centred on the optic disc, i.e., a circumpapillary scan. Each B-scan was obtained by averaging 50 images in "Regular mode" to reduce speckle noise. The cpRNFL thickness was defined as the distance between the inner border of the internal limiting membrane



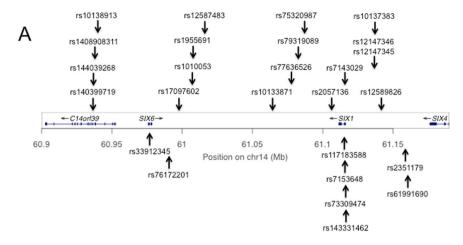
**Figure 1.** Illustration of the 32 sectors along the RS-3000 advanced (Nidek) optical coherence tomographic (OCT) circular image used for circumpapillary retinal nerve fibre layer thicknesses (cpRNFLT) analysis. (**A,B**) Circular B-scans 11.5° in diameter (3.45 mm in the Gullstrand's eye) centred on the optic disc were obtained from the right eye of each participant. (**C**) cpRNFLT was measured at 1,024 points along the 360° OCT circle scan and divided into 4 or 32 sectors.


(ILM) and the outer border of the RNFL in B-scan images, measured automatically with built-in software, and then manually corrected for all images. We excluded eyes with extensive peripapillary atrophy (affecting cpRNFL scans), RNFL schisis, peripapillary epiretinal membrane, or thickened posterior vitreous membrane that affected segmentation, and low quality or other RNFL segmentation errors.

RNFL thickness was measured at 1,024 points along the 360° OCT circle scan, which were subsequently sectioned into 4 or 32 sectors (Fig. 1). Data for each sector were averaged and the associations between the *SIX1/SIX6* SNPs and mean cpRNFLT in each region were analysed.

**Genotyping and imputation.** DNA samples were prepared and genotyped as described previously  $^{42}$ . Briefly, 3,712 baseline samples were genotyped using at least one of the three genotyping platforms, HumanHap610K Quad Arrays, HumanOmni2.5 M Arrays, or HumanExome Arrays (Illumina, Inc., San Diego, CA). To ensure high-quality genotype data, a series of quality control (QC) filters, including sample success rate (>95%), individual call rate (>99%), minor allele frequency (MAF) cut-off (>0.01), Hardy-Weinberg equilibrium p-values (>1 × 10 $^{-6}$ ), and estimated relatedness (PI-HAT < 0.35) were applied to the data from each platform. In addition, seven ancestry outliers were identified by principal component analysis with the HapMap Phase 2 release 28 with the Japanese in Tokyo, Japan (JPT) reference dataset using EIGENSTRAT ver. 2.0. QC in PLINK $^{39,43}$  (ver.1.07; available at http://pngu.mgh.harvard.edu/~purcell/plink/). As a result, 3,267 baseline and 2,807 follow-up samples passed the QC filters. SNP genotype imputation was performed for the Japanese samples using MaCH $^{44}$ . Genotypes of 89 JPT samples from the 1000 Genomes Project (May 2011 release) were used as reference sequences. Imputed SNPs with an R-squared value less than 0.5 were excluded from the following association analyses.

Our dataset contained 488 SNPs within  $\pm 50$  kb of the SIX1/SIX6 locus (chr14: 60925938–61166155; NCBI build 37). The Tagger program in Haploview<sup>45</sup> was used to identify 26 tagging-SNPs encompassing the 242 known SNPs with an MAF > 0.05 (mean R-sq = 0.962). Since rs33912345 was previously reported as a cpRNFLT-susceptible SNP, it was selected as a tagging SNP for a positive control. The location of these 26 SNPs within the SIX1/SIX6 locus and a linkage disequilibrium plot of this genetic region are shown in Fig. 2.





**Figure 2.** Construction of the SIX1/SIX6 region and tagging SNPs. (**A**) Location of the 26 tagging SNPs within the SIX1/SIX6 locus are shown relative to NCBI build 37 of the human genome. (**B**) A linkage disequilibrium map of the SIX1/SIX6 locus  $\pm 50$  kb region encompassing the 242 SNPs examined in our analysis was plotted with Haploview 4.2 software. A total of 16 haplotype blocks could be distinguished and 10 SNPs were not included in any of the blocks.

**Statistical analysis.** Linear regression analyses were performed to determine the associations between regional cpRNFLT and the 26 SNP genotypes assuming additive regression models for a per-minor-allele with an adjustment for age, sex, and axial length. We evaluated regional cpRNFLT associations using 4 divided sectors and finer 32 sectors with Bonferroni corrections. P values  $< 6.0 \times 10^{-5} (0.05/26 \, \text{SNPs}/32 \, \text{sectors})$  and  $< 4.8 \times 10^{-4} (0.05/26 \, \text{SNPs}/4 \, \text{sectors})$  were considered statistically significant for cpRNFL in the 32-sector and 4-sectors analyses, respectively, whereas P-values  $< 0.0016 \, (0.05/32 \, \text{sectors})$  and  $< 0.0125 \, (0.05/4 \, \text{sectors})$  were considered marginally significant, respectively.

#### References

- 1. Tielsch, J. M., Katz, J., Sommer, A., Quigley, H. A. & Javitt, J. C. Family history and risk of primary open angle glaucoma. The Baltimore Eye Survey. *Arch. Ophthalmol.* **112**, 69–73 (1994).
- 2. van Koolwijk, L. M. E. *et al.* Common genetic determinants of intraocular pressure and primary open-angle glaucoma. *PLoS Genet.* **8**, 1002611, doi:10.1371/journal.pgen.1002611 (2012).
- 3. Wiggs, J. L. Genetic Etiologies of Glaucoma. Arch. Ophthalmol. 125, 30 (2007).
- Tham, Y. C. et al. Global prevalence of glaucoma and projections of glaucoma burden through 2040: a systematic review and metaanalysis. Ophthalmology 121, 2081–2090 (2014).
- Burdon, K. P. et al. Genome-wide association study identifies susceptibility loci for open angle glaucoma at TMCO1 and CDKN2B-AS1. Nat. Genet. 43, 574–578 (2011).
- Thorleifsson, G. et al. Common variants near CAV1 and CAV2 are associated with primary open-angle glaucoma. Nat. Genet. 42, 906–909 (2010).
- 7. Wiggs, J. L. et al. Common variants at 9p21 and 8q22 are associated with increased susceptibility to optic nerve degeneration in glaucoma. PLoS Genet. 8, 1002654, doi:10.1371/journal.pgen.1002654 (2012).
- 8. Chen, Y. et al. Common variants near ABCA1 and in PMM2 are associated with primary open-angle glaucoma. Nat. Genet. 46, 1115–1119 (2014).
- 9. Ramdas, W. D. et al. A genome-wide association study of optic disc parameters. PLoS Genet. 6, 1000978, doi:10.1371/journal.pgen.1000978 (2010).
- Springelkamp, H. et al. Meta-analysis of genome-wide association studies identifies novel loci that influence cupping and the glaucomatous process. Nat. Commun. 5, 4883 (2014).
- 11. Blue Mountains Eye Study (BMES) & Wellcome Trust Case Control Consortium 2 (WTCCC2). Genome-wide association study of intraocular pressure identifies the GLCCI1/ICA1 region as a glaucoma susceptibility locus. *Hum. Mol. Genet.* 22, 4653–4660 (2013).
- 12. Hysi, P. G. et al. Genome-wide analysis of multi-ancestry cohorts identifies new loci influencing intraocular pressure and susceptibility to glaucoma. *Nat. Genet.* 46, 1126–1130 (2014).
- 13. van Koolwijk, L. M. E. *et al.* Common genetic determinants of intraocular pressure and primary open-angle glaucoma. *PLoS Genet.* **8**, 1002611, doi:10.1371/journal.pgen.1002611 (2012).
- 14. Rong, S. S. et al. Ethnic specific association of the CAV1/CAV2 locus with primary open-angle glaucoma. Sci. Rep. 6, 27837, doi:10.1038/srep27837 (2016).

- Ng, S. K. et al. Genetic Association at the 9p21 Glaucoma Locus Contributes to Sex Bias in Normal-Tension Glaucoma. Invest. Ophthalmol. Vis. Sci. 57, 3416–3421 (2016).
- 16. Loomis, S. J. et al. Association of CAV1/CAV2 genomic variants with primary open-angle glaucoma overall and by gender and pattern of visual field loss. *Ophthalmology* 121, 508–16 (2014).
- 17. Loomis, S. J. et al. Association of CAV1/CAV2 genomic variants with primary open-angle glaucoma overall and by gender and pattern of visual field loss. *Ophthalmology* 121, 508–16 (2014).
- Buys, E. S. et al. Soluble guanylate cyclase α1-deficient mice: a novel murine model for primary open angle glaucoma. PLoS One 8, 60156, doi:10.1371/journal.pone.0060156 (2013).
- 19. Wiggs, J. L. et al. The p53 codon 72 PRO/PRO genotype may be associated with initial central visual field defects in caucasians with primary open angle glaucoma. PLoS One 7, 45613, doi:10.1371/journal.pone.0045613 (2012).
- 20. Pasquale, L. R. et al. CDKN2B-AS1 genotype-glaucoma feature correlations in primary open-angle glaucoma patients from the United States. Am. J. Ophthalmol. 155, 342–353.e5 (2013).
- 21. Caprioli, J. & Spaeth, G. L. Comparison of visual field defects in the low-tension glaucomas with those in the high-tension glaucomas. *Am. J. Ophthalmol.* **97**, 730–737 (1984).
- 22. Hitchings, R. A. & Anderton, S. A. A comparative study of visual field defects seen in patients with low-tension glaucoma and chronic simple glaucoma. *Br. J. Ophthalmol.* **67**, 818–821 (1983).
- 23. Kim, J. M., Kyung, H., Shim, S. H., Azarbod, P. & Caprioli, J. Location of Initial Visual Field Defects in Glaucoma and Their Modes of Deterioration. *Invest. Ophthalmol. Vis. Sci.* 56, 7956–7962 (2015).
- 24. Park, S. C. *et al.* Initial parafoveal versus peripheral scotomas in glaucoma: risk factors and visual field characteristics. *Ophthalmology* 118, 1782–1789 (2011).
- Sun, Y. et al. The Impact of Visual Field Clusters on Performance-based Measures and Vision-Related Quality of Life in Patients With Glaucoma. Am. J. Ophthalmol. 163, 45–52 (2016).
- Nukada, M. et al. Detection of localized retinal nerve fiber layer defects in glaucoma using enhanced spectral-domain optical coherence tomography. Ophthalmology 118, 1038–1048 (2011).
- 27. Garway-Heath, D. F., Poinoosawmy, D., Fitzke, F. W. & Hitchings, R. A. Mapping the visual field to the optic disc in normal tension glaucoma eyes. *Ophthalmology* 107, 1809–1815 (2000).
- 28. Hood, D. C., Raza, A. S., de Moraes, C. G. V., Liebmann, J. M. & Ritch, R. Glaucomatous damage of the macula. *Prog. Retin. Eye Res.* 32, 1–21 (2013).
- Nakanishi, H. et al. Clustering of Combined 24-2 and 10-2 Visual Field Grids and Their Relationship With Circumpapillary Retinal Nerve Fiber Layer Thickness. Invest. Ophthalmol. Vis. Sci. 57, 3203–3210 (2016).
- 30. Kuo, J. Z. *et al.* Quantitative Trait Locus Analysis of SIX1-SIX6 With Retinal Nerve Fiber Layer Thickness in Individuals of European Descent. *Am. J. Ophthalmol.* **160**, 123–130.e1 (2015).
- 31. Cheng, C. Y. et al. Association of common SIX6 polymorphisms with peripapillary retinal nerve fiber layer thickness: the Singapore Chinese Eye Study. *Invest. Ophthalmol. Vis. Sci.* 56, 478–483 (2015).
- 32. Carnes, M. U. et al. Discovery and functional annotation of SIX6 variants in primary open-angle glaucoma. PLoS Genet. 10, 1004372, doi:10.1371/journal.pgen.1004372 (2014).
- 33. Osman, W., Low, S.-K., Takahashi, A., Kubo, M. & Nakamura, Y. A genome-wide association study in the Japanese population confirms 9p21 and 14q23 as susceptibility loci for primary open angle glaucoma. *Hum. Mol. Genet.* 21, 2836–2842 (2012).
- 34. Ramdas, W. D. *et al.* Common genetic variants associated with open-angle glaucoma. *Hum. Mol. Genet.* **20**, 2464–2471 (2011).
- 35. Mizoue, S., Iwase, A., Matsumoto, S. & Yoshikawa, K. [Initial scotomas in normal tension glaucoma]. Nihon Ganka Gakkai Zasshi 118, 826–830 (2014).
- Tétreault, N., Champagne, M. P. & Bernier, G. The LIM homeobox transcription factor Lhx2 is required to specify the retina field and synergistically cooperates with Pax6 for Six6 trans-activation. Dev. Biol. 327, 541–550 (2009).
- 37. Grindley, J. C., Davidson, D. R. & Hill, R. E. The role of Pax-6 in eye and nasal development. *Development* 121, 1433–42 (1995).
- 38. Zhang, X. et al. Mutational screening of 10 genes in Chinese patients with microphthalmia and/or coloboma. Mol. Vis. 15, 2911–8 (2009).
- 39. Aijaz, S. et al. Absence of SIX6 Mutations in Microphthalmia, Anophthalmia, and Coloboma. Investig. Opthalmol. Vis. Sci. 45, 3871 (2004).
- 40. Cai, S. et al. Clinical Correlates of Computationally Derived Visual Field Defect Archetypes in Patients from a Glaucoma Clinic. Curr. Eye Res. 1205630, doi:10.1080/02713683.2016.1205630 (2016).
- 41. Hood, D. C. & Raza, A. S. On improving the use of OCT imaging for detecting glaucomatous damage. *Br. J. Ophthalmol.* **98**(Suppl 2), ii1–9 (2014).
- 42. Oishi, M. et al. Association between ZIC2, RASGRF1, and SHISA6 genes and high myopia in Japanese subjects. *Invest. Ophthalmol. Vis. Sci.* 54, 7492–7497 (2013).
- 43. Purcell, S. et al. PLINK: a tool set for whole-genome association and population-based linkage analyses. Am. J. Hum. Genet. 81, 559–575 (2007).
- 44. Li, Y., Willer, C. J., Ding, J., Scheet, P. & Abecasis, G. R. MaCH: using sequence and genotype data to estimate haplotypes and unobserved genotypes. *Genet. Epidemiol.* 34, 816–834 (2010).
- 45. Barrett, J. C., Fry, B., Maller, J. & Daly, M. J. Haploview: analysis and visualization of LD and haplotype maps. *Bioinformatics* 21, 263–265 (2005).

# Acknowledgements

This work was partly supported by an internal grant from Kyoto University, a Grant-in-Aid for Scientific Research from the Ministry of Education, Culture, Sports, Science & Technology in Japan, a Grant-in-Aid for scientific research from the Japan Society for the Promotion of Science, Tokyo (No. 24592624), and Comprehensive Research on Aging and Health Science Research Grants for Dementia R&D from Japan Agency for Medical Research and Development (AMED). Additional support was provided by the Centre of Innovation Program, the Global University Project from Japan Science and Technology Agency, the Practical Research Project for Rare/ Intractable Diseases, and the Japan National Society for the Prevention of Blindness, Tokyo, Japan. The authors also thank the Nagahama City Office and non-profit organization Zeroji Club for their help in conducting the Nagahama study.

### **Author Contributions**

K.Y. and M. Miyake proposed study concept and design, M.Y., M. Miyata, M. Miyake, Y.H., the Nagahama Study Group, Y.T., and F.M. participated in data acquisition, M.Y., K.Y., Y.T., and N.Y. analysed or interpreted the data, M.Y., K.Y., H.N., and Y.T. wrote the manuscript, and K.Y., Y.T., F.M., and N.Y. revised the manuscript. All authors reviewed the manuscript.

# **Additional Information**

Supplementary information accompanies this paper at doi:10.1038/s41598-017-02299-7

Competing Interests: Nagahisa Yoshimura has received financial support from Topcon Corporation (Tokyo, Japan), Nidek (Aichi, Japan), and Canon (Tokyo, Japan). All other authors have no financial disclosures.

**Publisher's note:** Springer Nature remains neutral with regard to jurisdictional claims in published maps and institutional affiliations.

Open Access This article is licensed under a Creative Commons Attribution 4.0 International License, which permits use, sharing, adaptation, distribution and reproduction in any medium or format, as long as you give appropriate credit to the original author(s) and the source, provide a link to the Creative Commons license, and indicate if changes were made. The images or other third party material in this article are included in the article's Creative Commons license, unless indicated otherwise in a credit line to the material. If material is not included in the article's Creative Commons license and your intended use is not permitted by statutory regulation or exceeds the permitted use, you will need to obtain permission directly from the copyright holder. To view a copy of this license, visit <a href="https://creativecommons.org/licenses/by/4.0/">https://creativecommons.org/licenses/by/4.0/</a>.

© The Author(s) 2017

Consortia The Nagahama Study Group

Takahisa Kawaguchi<sup>3</sup>, Kazuya Setoh<sup>3</sup>, Yoshimitsu Takahashi<sup>4</sup>, Shinji Kosugi<sup>5</sup> & Takeo Nakayama<sup>4</sup>