nature human behaviour

Article

https://doi.org/10.1038/s41562-023-01768-6

COVID-19 vaccination coverage for half a million non-EU migrants and refugees in England

Received: 20 January 2023

Accepted: 23 October 2023

Published online: 4 December 2023

Check for updates

Rachel Burns $\mathbb{O}^1 \boxtimes$, Sacha Wyke², Max T. Eyre \mathbb{O}^3 , Yamina Boukari \mathbb{O}^1 , Tina B. Sørensen \mathbb{O}^4 , Camille Tsang⁴, Colin N. J. Campbell⁴, Sarah Beale^{1,5}, Dominik Zenner $\mathbb{O}^{6,7}$, Sally Hargreaves⁸, Ines Campos-Matos $\mathbb{O}^{2,9}$, Katie Harron \mathbb{O}^{10} & Robert W. Aldridge¹

Despite evidence suggesting that some migrants are at risk of under-immunization and have experienced severe health inequities during the pandemic, data are limited on migrants' COVID-19 vaccine coverage globally. Here we linked data from non-European Union migrants and resettled refugees to the national COVID-19 vaccination dataset in England. We estimated patterns in second and third dose delays and overdue doses between 12 December 2020 and 20 April 2022 by age, visa type and ethnicity. Of the 465,470 linked records, 91.8% (427,073/465,470) of migrants received a second dose and 51.3% (238,721/465,470) received a third. Refugees had the highest risk of delayed second (adjusted odds ratio 1.66; 95% confidence interval 1.55-1.79) and third dose (1.55; 1.43-1.69). Black migrants were twice as likely to have a second dose delayed (2.37; 2.23-2.54) than white migrants, but this trend reversed for the third dose. Older migrants (>65 years) were four times less likely to have received their second or third dose compared with the general population in England aged >65 or older. Policymakers, researchers and practitioners should work to understand and address personal and structural barriers to vaccination for diverse migrant populations.

The coronavirus disease 2019 (COVID-19) pandemic disproportionately impacted some migrant communities in high-income countries such as the United Kingdom, placing them at higher risk of contracting severe acute respiratory syndrome coronavirus 2 and experiencing severe disease and death from COVID-19 (ref. 1). Here migrants are defined as people born outside of the United Kingdom, including those who choose to migrate (for example, work, study or join families) and those who may have been forced to migrate (for example, refugees and asylum seekers). Migrants had greater exposure to COVID-19 due to a range of risk factors, such as working in public-facing occupations,

¹Centre for Public Health Data Science, Institute of Health Informatics, University College London, London, UK. ²Department of Health and Social Care, Office for Health Improvement and Disparities, London, UK. ³Department of Disease Control, Faculty of Infectious and Tropical Diseases, London School of Hygiene and Tropical Medicine, London, UK. ⁴Immunisation and Vaccine Preventable Diseases, UK Health Security Agency, London, UK. ⁵Institute of Epidemiology and Health Care, University College London, London, UK. ⁶Global Public Health Unit, Wolfson Institute of Population Health, Barts and The London School of Medicine and Dentistry, Queen Mary University of London, London, UK. ⁷Infection and Population Health Department, Institute of Global Health, University College London, London, UK. ⁸Institute for Infection and Immunity, St George's University of London, Cranmer Terrace London, London, UK. ⁹UK Health Security Agency, London, UK. ¹⁰UCL Great Ormond Street, Institute of Child Health, University College London, London, UK. living in high-density accommodation or large, multi-generational households and facing barriers to accessing healthcare and public health messaging^{2,3}. In 2020, all-cause mortality increased substantially more among people who migrated to the United Kingdom from several global regions than among people who were born in the United Kingdom⁴. Moreover, migrant populations on the whole are known to be an under-immunized group in Europe for routine vaccines^{5,6}, and evidence of low COVID-19 vaccine uptake in some migrant groups is emerging from several European countries⁷⁻¹⁰.

Recognizing these risks, high COVID-19 vaccination uptake in migrant populations is important. Although COVID-19 vaccines were freely available to all irrespective of immigration status in the United Kingdom, research has shown low vaccine intent among some migrant groups¹¹⁻¹³. The literature identifies the following barriers to COVID-19 vaccination among migrant populations: lack of trust in the government and health system, limited culturally sensitive and language-appropriate messaging, and logistical challenges to accessing vaccination services¹¹⁻¹³. These barriers to uptake can vary depending on an individual's migration status (for example, visa type), which can reveal information about migration drivers, broader socio-economic determinants of health, and access to public services. Routine data collected on vaccine uptake in the United Kingdom has focused on ethnicity, with several ethnic minority groups (containing both United Kingdom born and non-United Kingdom born) reporting low vaccination uptake¹⁴. A study in England, which used the 2011 Census to identify country of birth in national COVID-19 vaccination data, found that migrants from Black African, South Asian and Other ethnicities had a higher first dose uptake than their United Kingdom-born counterparts, but this study excluded recent migrants (arriving after 2011) and lacked information on visa type¹⁵. The COVID-19 Health Inequalities Monitoring for England (CHIME) tool monitors COVID-19 vaccination in migrants but does not include information about visa type or ethnicity¹⁶.

Most reports on COVID-19 vaccination coverage in migrant populations rely on qualitative assessments or indirectly estimate potential uptake through vaccine intention or acceptability. So far, there have been limited large-scale population-based studies on COVID-19 vaccination coverage in migrant populations in the United Kingdom probably due to challenges associated with migrant identification in national immunization datasets. The Million Migrant cohort, which consists of over 2 million non-European Union (EU) migrants and resettled refugees who migrated to the United Kingdom between 2005 and 2020, provides a unique opportunity to identify and describe migrants in UK routine COVID-19 immunization records¹⁷. Understanding differences in vaccine coverage and uptake is essential to informing COVID-19 vaccine roll out in the immediate term, future migrant-inclusive pandemic preparedness plans and service planning for routine immunization programmes.

In this Article, we aimed to describe the trends and variation in second and third COVID-19 vaccine delays and overdue or missed doses across different migrant subgroups compared with the general population in England. The objectives were:

- 1. To investigate the age-specific proportions and odds of having a delayed second or third dose between migrant subgroups by visa type and ethnicity,
- 2. To investigate the age-specific proportions of an overdue second or third dose by the end of the study period for migrant subgroups by visa type and ethnicity compared with the general population in England.

Results

Cohort characteristics

Of the 1,674,268 individuals aged \geq 16 years within the Million Migrant cohort, 1,045,786 (62.5%) linked to a National Health Service (NHS) number in Personal Demographic Service (PDS). Of these, 465,470

(44.5%) were linked by NHS number to at least one National Immunisation Management Service (NIMS) COVID-19 vaccination record as of 20 April 2022 and were included in the Million Migrant-NIMS cohort (Appendix G for data flow diagram and linkage results). Relative to the Million Migrant cohort with NHS numbers, the Million Migrant-NIMS cohort had fewer individuals from East Asia and Pacific (20.1% in Million Migrant-NIMS versus 36.0% Million Migrant cohort with NHS numbers) and more from South Asia (53.1% versus 41.2%) and had fewer individuals on student visas (24.2% versus 43.7%) and more on settlement and dependent visas (44.0% versus 26.4%) (Table 1 and Supplementary Table 7 in Appendix G).

Delayed vaccination

Compared with other visa types, refugees had the highest proportion of delayed second and third doses, with 12.6% (95% confidence interval (Cl) 11.8–13.4%) second doses delayed and 44.4% (95% Cl 42.7–46.1%) third doses delayed (Fig. 1a,c). Conversely, individuals on work visas were least likely to be delayed for either dose, with 5.7% (95% Cl 5.6–5.9%) second doses delayed and 25.9% (95% Cl 25.5–26.3%) third doses delayed. Similar trends were seen when stratifying by age group (Supplementary Figs. 3 and 4 in Appendix H). Migrants with a white ethnicity were half as likely to be delayed for their second dose (4.8%; 95 Cl 4.6–5.1%) as migrants with a Black ethnicity (11.0%; 95% Cl 10.7–11.3%). These differences among ethnic groups were lost for the third dose (Fig. 1b,d; see age group stratification in Supplementary Figs. 5 and 6 in Appendix H).

In the multivariable regression analysis (Table 2), refugees had significantly higher odds of receiving a delayed second dose relative to the baseline group of settlement and dependent visa (adjusted odds ratio (aOR) 1.66; 95% CI1.55-1.79). This was also the case for third doses (aOR 1.55; 95% CI 1.43-1.69). Individuals on work visas were half as likely to receive a delayed second dose (aOR 0.62; 95% CI 0.60-0.75) or a delayed third dose (aOR 0.64; 95% CI 0.61-0.66) than those on other visas. Migrants in all ethnic minority groups had a significantly higher adjusted odds of having a delayed second dose compared with migrants in the baseline White group. Individuals in the Black group were more than two times more likely to have a delayed second dose (aOR 2.37; 95% CI 2.23-2.54), followed by individuals in the South Asian group (aOR 1.99; 95% CI 1.87-2.12) relative to the White group. Different trends were observed for the third dose, with individuals within the Mixed, Other and South Asian groups having a lower odds of delay than the White group.

Overdue vaccination

Migrants were more likely to be overdue for their second dose than the England cohort in all age categories except 30-39 (Fig. 2a). This trend increased with age, with migrants aged \geq 65 almost four times more likely to not have received their second dose than their English counterparts (4.0%; 95% CI 3.3-4.9% in migrants aged 65-69 compared with 1.19%; 95% CI1.17-1.21% in England). Similarly, migrants were more likely to be overdue their third dose than the England cohort in all age groups, with the largest differences for older ages (Fig. 2b). Migrants aged \geq 65 were at least four times more likely to be overdue their third dose than the England cohort (17.5%; 95% CI 16.0-19.1% in migrants aged 65-69 compared with 4.44%; 95% CI 4.39-4.47% in England). A similar pattern in overdue second doses was retained in the sensitivity analyses when both the study follow-up period was shortened (from 20 April 2022 to 1 June 2021) and newly arrived, shorter-term migrants were excluded to estimate travel out of England (Supplementary Figs. 7 and 8 in Appendix I).

Differences in the proportion of second and third doses overdue emerged by visa type (Fig. 3 and Supplementary Fig. 9 in Appendix I). Younger refugees (age 18–39) had the highest proportion of overdue second doses than other visa type, with 17.4% (95% CI 15.9–19.0%) in refugees aged 18–29 and 9.0% (95% CI 7.9–10.1%) in refugees aged 30–39 overdue compared with 8.21% (95% CI 8.18–8.25%) and 5.31%

Table 1 | Demographic characteristics of the total Million Migrant cohort, the Million Migrant cohort with an NHS number, and those within the Million Migrant-NIMS cohort who had at least one COVID-19 vaccination as of 20 April 2022

	Million Migrant cohort N=1,674,268 (100.0%)	Million Migrant cohort with an NHS number N=1,045,786 (62.5%)	Million Migrant-NIMS cohort ^a N=465,470 (27.8%)
Sex			
Female	826,455 (49.4%)	557,900 (53.3%)	260,524 (56.0%)
Male	847,813 (50.6%)	487,886 (46.7%)	204,946 (44.0%)
Age* (years)			
16–17	20,262 (1.2%)	14,192 (1.4%)	3,688 (0.8%)
18–29	668,838 (39.9%)	484,651 (46.3%)	159,899 (34.4%)
30–39	651,314 (38.9%)	383,483 (36.7%)	204,899 (44.0%)
40-49	228,433 (13.6%)	119,222 (11.4%)	69,767 (15.0%)
50–54	43,599 (2.6%)	18,539 (1.8%)	11,410 (2.5%)
55–59	27,602 (1.6%)	9,667 (0.9%)	5,881 (1.3%)
60-64	13,910 (0.8%)	5,578 (0.5%)	3,452 (0.7%)
65-69	7,256 (0.4%)	3,632 (0.3%)	2,358 (0.5%)
70–79	9,605 (0.6%)	5,051 (0.5%)	3,271 (0.7%)
80+	3,449 (0.2%)	1,771 (0.2%)	845 (0.2%)
Region of origin			
East Asia and Pacific	565,949 (33.8%)	376,825 (36.0%)	93,583 (20.1%)
Europe and Central Asia	43,955 (2.6%)	32,672 (3.1%)	12,559 (2.7%)
Latin America and Caribbean	889 (0.1%)	569 (0.1%)	227 (0.0%)
Middle East and North Africa	32,000 (1.9%)	19,029 (1.8%)	11,301 (2.4%)
North America	307 (0.0%)	255 (0.0%)	159 (0.0%)
South Asia	741,298 (44.3%)	430,558 (41.2%)	247,141 (53.1%)
Sub-Saharan Africa	289,832 (17.3%)	185,862 (17.8%)	100,488 (21.6%)
Missing	38 (0.0%)	16 (0.0%)	12 (0.0%)
Entry visa type			
Students	812,186 (48.5%)	457,170 (43.7%)	112,626 (24.2%)
Work	190,596 (11.4%)	125,808 (12.0%)	67,198 (14.4%)
Settlement and dependents	397,169 (23.7%)	276,338 (26.4%)	204,937 (44.0%)
Family reunion	76,386 (4.6%)	51,173 (4.9%)	27,468 (5.9%)
Refugee	20,838 (1.2%)	12,151 (1.2%)	8,310 (1.8%)
Other	161,780 (9.7%)	117,096 (11.2%)	41,881 (9.0%)
Missing	15,313 (0.9%)	6,050 (0.6%)	3,050 (0.7%)
Length of time in United Kingdom	^b (years)		
<2	352,661 (21.1%)	270,796 (25.9%)	101,158 (21.7%)
2-3	360,476 (21.5%)	278,209 (26.6%)	129,314 (27.8%)
4–5	281,023 (16.8%)	201,179 (19.2%)	73,375 (15.8%)
6–7	205,957 (12.3%)	76,099 (7.3%)	43,040 (9.2%)
>8	474,151 (28.3%)	219,503 (21.0%)	118,583 (25.5%)
Region of England [°]			
East Midlands	56,475 (3.4%)	56,475 (5.4%)	25,328 (5.4%)
East of England	71,533 (4.3%)	71,533 (6.8%)	40,564 (8.7%)
London	272,338 (16.3%)	272,338 (26.0%)	143,529 (30.8%)
North East	33,191 (2.0%)	33,191 (3.2%)	14,146 (3.0%)
North West	94,966 (5.7%)	94,966 (9.1%)	48,795 (10.5%)
South East	126,097 (7.5%)	126,097 (12.1%)	68,828 (14.8%)
South West	48,618 (2.9%)	48,618 (4.6%)	22,118 (4.8%)
West Midlands	94,760 (5.7%)	94,760 (9.1%)	48,022 (10.3%)
Yorkshire and the Humber	83,303 (5.0%)	83,303 (8.0%)	36,864 (7.9%)

Table 1 (continued) | Demographic characteristics of the total Million Migrant cohort, the Million Migrant cohort with an NHS number, and those within the Million Migrant-NIMS cohort who had at least one COVID-19 vaccination as of 20 April 2022

	Million Migrant cohort N=1,674,268 (100.0%)	Million Migrant cohort with an NHS number <i>N</i> =1,045,786 (62.5%)	Million Migrant-NIMS cohort ^a N=465,470 (27.8%)
Other	24,799 (1.5%)	24,799 (2.4%)	1279 (0.3%)
Missing	768,188 (45.9%)	139,706 (13.4%)	15,997 (3.4%)
Ethnicity ^d			
Black	-	-	56,664 (12.2%)
Mixed	-	-	14,338 (3.1%)
Other	_	-	114,950 (24.7%)
South Asian	-	-	179,460 (38.6%)
Unknown	_	-	74,597 (16.0%)
White	-	-	25,461 (5.5%)
COVID-19 dose			
First	-	-	465,470 (100.0%)
Second	_	-	427,073 (91.8%)
Third	-	-	238,721 (51.3%)

^aMillion Migrant-NIMS cohort only includes those with match rank 1–5. ^bAge and length of time in the United Kingdom as of 12 December 2020 for Million Migrant cohort and Million Migrant cohort with an NHS number and as of first COVID-19 vaccine dose for Million Migrant-NIMS cohort. ^cOther within 'Region of England' includes Crown Dependencies, Scotland, Northern Ireland and Wales. ^dEthnicity available only for those who linked to the Million Migrant-NIMS cohort dataset.

(95% CI 5.28-5.34%) in England, respectively (Fig. 3). This trend persisted for third dose overdue with refugees in almost all age categories having the highest proportion of people with a third dose overdue (Supplementary Fig. 9). Migrants on settlement and dependent and family reunion visas had higher proportions of third dose overdue than England across all age groups, with the gap widening significantly for those aged \geq 50.

Migrants aged under 60 across all ethnic groups except those with an unknown ethnicity had a lower proportion of overdue second doses than their counterparts in England (Fig. 4). However, older migrants (aged over 60) in the Black, South Asian, Other and White ethnic groups had a higher proportion of overdue second doses. A similar pattern was seen for third dose overdue (Supplementary Fig. 10). Older Black migrants (aged over 65) were twice as likely to be missing a third dose than the Black ethnic group in the England cohort, with 32.9 (95% CI 27.4–38.7) and 15.1 (95% CI14.3–15.6) missing a third dose, respectively.

Discussion

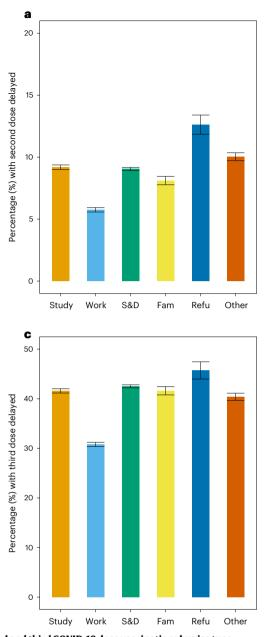
We present findings on COVID-19 vaccination delays and overdue or missed doses for almost half a million non-EU migrants and resettled refugees compared with the general population in England between 8 December 2020 and 20 April 2022. Refugees and migrants with non-white ethnicity were more likely to have a delayed second or third COVID-19 dose. Refugees and older migrants were more likely to not have received a second or third dose. These data hold immediate relevance to strengthening COVID-19 vaccination for migrants and identify important variability in uptake by age, visa type, and ethnicity.

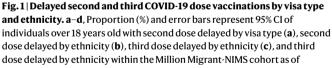
Our findings highlight more overdue second and third doses (that is, not receiving a subsequent dose) in older migrants compared with their counterparts in England. Slower uptake could have been driven by greater language barriers, limited health literacy, digital exclusion or fear of side effects in older migrants^{18–20}. Similar findings were found in a large cross-sectional study in Canada²¹. Decisions to not receive a second or third dose could also be associated with differences in perceived vulnerability to severe COVID-19 outcomes due to lower levels of underlying health issues in migrants compared with the general population in England²². Patterns in greater overdue second and third doses for older migrants remained even after the follow-up period was shortened to account for potential emigration or embarkations out of

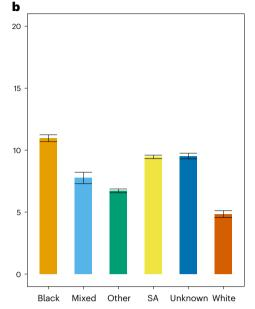
England once international travel resumed. In-depth qualitative exploration on the reasons behind older migrants' lower uptake is needed especially given the importance of subsequent doses for protection against new variants.

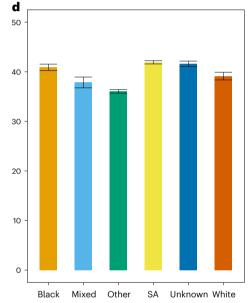
Individuals on work visas were less likely to be overdue for a second or third dose than the England cohort. This may be due to firstly significant proportions of migrants working in health and social care^{23,24} who were initially prioritized for vaccination and eventually included in the United Kingdom government enforced vaccine mandate, and secondly, more stringent work visa sponsorship requirements may favour the entry of migrants with higher socio-economic status, which has been associated with lower vaccine hesitancy^{25,26}. Conversely, refugees were more likely to be overdue for both second and third doses than the England cohort and were almost two times more likely to be delayed for their second or third dose, which is consistent with studies on low vaccine intent and under-immunization in other forced migrants^{12,27}. Reasons for delays include access barriers, lack of accessible information in appropriate language, fear of vaccine side effects, or lack of familiarity/trust in the health system^{12,13,28}. However, these estimates are probably an underestimation of true inequalities among other forced migrants as the refugee participants in this study are resettled refugees who received government support to facilitate early integration with appropriate health and social care services prior to their arrival.

Migrants with non-white ethnicities were more likely to be delayed for their second dose than migrants with a white ethnicity. This could reflect the unique challenges that being both a migrant and an ethnic minority have on vaccine access as a result of healthcare entitlement, language, literacy and other communication barriers^{2,29}. As some ethnic minority communities experienced higher severe acute respiratory syndrome coronavirus 2 exposure and subsequent COVID-19 infection, second dose delays could have also influenced by following official guidance to wait at least 4 weeks after an infection before receiving the next dose^{30,31}. However, those differences disappeared for the third dose, perhaps due to the rapid roll-out of the booster (third dose) programme or more targeted vaccination campaigns. With evidence clearly demonstrating the disproportionate impact of COVID-19 on ethnic minority groups in England, there was a commitment from the United Kingdom government to support bespoke vaccination campaigns targeting ethnic minority communities to increase vaccine









20 April 2022 (**d**). Note: different *y*-axis limits for second dose delayed (**a** and **b**) and third dose delayed (**c** and **d**). For sample sizes, see Supplementary Table 8. Study, students; Work, workers; S&D, settlement and dependents; Fam, family; Refu, refugee; SA, South Asian.

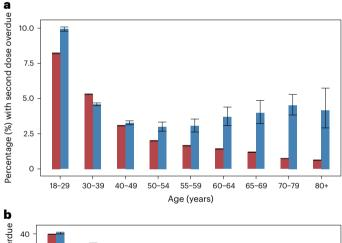
and booster uptake³². Still older migrants across all ethnic groups were less likely to return for their third dose than their counterparts within the same ethnic group in the England cohort. Conversely, another study found migrants arriving before 2011 from Black African, South Asian and Other ethnicities had a higher total first dose uptake than their United Kingdom-born counterparts¹⁵. Further research is needed in exploring predictors of vaccine uptake such as migration status (for example, migrants and non-migrants), visa type within ethnic groups, and socio-economic status.

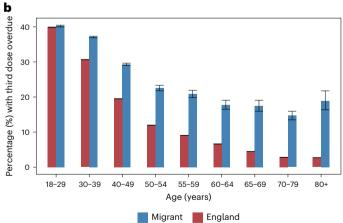
Strengths of this study include a large study population with information on migration history linked to vaccination records that cover the primary course of COVID-19 vaccination and the initial booster (third dose) campaign recommended for adults in England. Our comparison dataset OpenSAFELY has been found to be largely representative of the general population in England across age, sex, deprivation level, and region³³.

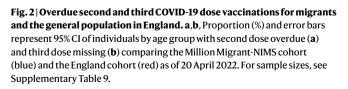
Key limitations of this study include that the Million Migrant-NIMS cohort is not representative of the entire migrant population in England, with a study population consisting of resettled refugees and migrants from non-EU countries who entered on longer-term visas and have an NHS number. Irregular migrants (for example, undocumented migrants, refused asylum seekers, visa overstayers, and children born to irregular migrant couples), migrants on a temporary visa, EU and European Economic Area migrants, non-EU migrants from low-incidence tuberculosis (TB) countries who do not require a pre-entry TB screening as part of visa application and non-EU migrants who emigrated before the start of either health screening programme were not captured. Importantly, some of these groups like irregular Table 2 | Multivariable logistic regression model showing aORs and 95% CI for second and third COVID-19 dose delayed by ethnicity and visa type

	Second dose delayed (N=424,146)					Third dose delayed (N=229,837)		
	Total	aOR	95% CI	P value [*]	Total	aOR	95% CI	P value
Visa type**								
Settlement	190,774	_	_	_	37,976	_	_	_
Other	34,924	0.99	0.95, 1.03	0.6	11,667	1.04	0.99, 1.09	0.14
Refugee	7,217	1.66	1.55, 1.79	<0.001	3,060	1.55	1.43, 1.69	<0.001
Family reunion	24,604	0.88	0.84, 0.92	<0.001	5,754	1.3	1.22, 1.38	<0.001
Students	99,137	0.87	0.84, 0.89	<0.001	25,196	1.09	1.05, 1.13	<0.001
Work	64,729	0.62	0.60, 0.65	<0.001	27,322	0.64	0.61, 0.66	<0.001
Ethnicity								
White	24,112	_	_	_	14,290	-	_	_
Black	51,321	2.37	2.23, 2.54	<0.001	22,380	0.98	0.94, 1.03	0.4
Mixed	13,299	1.64	1.50, 1.78	<0.001	6,378	0.85	0.79, 0.90	<0.001
Other	103,461	1.32	1.24, 1.41	<0.001	46,120	0.76	0.73, 0.80	<0.001
South Asian	168,342	1.99	1.87, 2.12	<0.001	2,499	0.75	0.69, 0.83	<0.001
Unknown	63,611	1.84	1.73, 1.97	<0.001	19,308	1.03	0.98, 1.08	0.2

P values calculated on the basis of two-sided Wald test following standard generalized linear model methodology **Visa type controlling for age, sex and ethnicity; ***Ethnicity controlling for age and sex. Note: Individuals under 18 and/or without a second dose were excluded from second dose delayed (N=43,758) and individuals under 18 and/or without a third dose were excluded from third dose delayed (N=238,067).







migrants could be in more vulnerable situations. Although only half of the Million Migrant cohort with NHS numbers linked to at least one NIMS COVID-19 record, the demographic profile between the two cohorts was broadly similar but the representativeness of our findings as a result could be limited.

There are several potential sources of bias in the linkage methodology that could impact the generalizability of our findings. An individual might not have linked in either the PDS or NIMS COVID-19 vaccination dataset if they never arrived in England, were resident in Scotland, Northern Ireland or Wales, they were never allocated an NHS number, or their linkage variables were recorded incorrectly or inconsistently. Linkage error due to missing or mis-recorded identifiers could result in a selection bias if the missed matches were not missing completely at random. Because the linkage to a NIMS COVID-19 vaccination record relied on having an NHS number, the cohort excluded migrants without any previous contact with health services and who may have been less likely to receive a vaccine. This selection criteria into the cohort probably overestimated vaccine coverage.

Although there is some certainty that individuals who receive an entry visa to the United Kingdom migrate, when and whether they leave after their visa expires is less certain³⁴. Similarly for those with overdue or missed doses, lack of data on emigration during the study period could have led to an over-ascertainment of vaccination overdue. However, for individuals who were most likely to have remained in England for the duration of the study period such as those on refugee, settlement and dependent, and family visas, these estimates are broadly robust and can be helpful indicators of second and third dose uptake³⁵. Importantly, the highest rate of vaccination overdue were found in these subgroups and older migrants, even after the study period was shortened and newly arrived migrants on short-term visas (for example, individuals on student, work, and working holiday visas arriving in the last 5 years) were excluded to account for travel out of England.

Several determinants for COVID-19 vaccination coverage were included in this analysis, but no data were available on clinical vulnerability, accommodation (for example, living with someone with a clinical vulnerability or in a care home) or high-risk occupations, all of

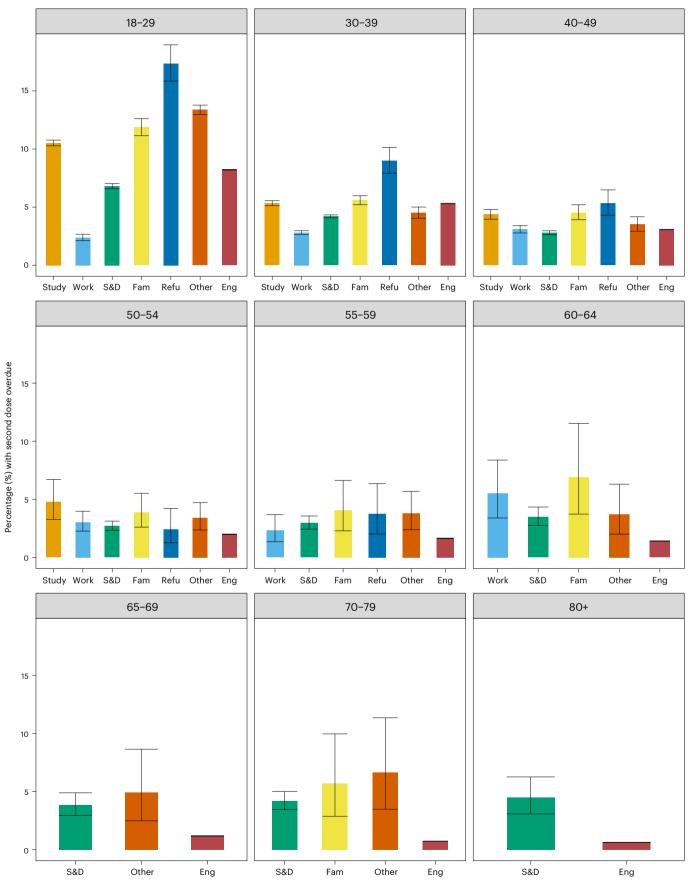


Fig. 3 | Overdue second COVID-19 dose vaccinations by visa type and age. Proportion (%) and error bars represent 95% Cl of individuals by age group with second dose overdue comparing visa type and England cohort as of 20 April 2022. For sample sizes, see Supplementary Table 10. Study, students; S&D, settlement and dependents; Fam, family; Refu, refugee; Eng, England.

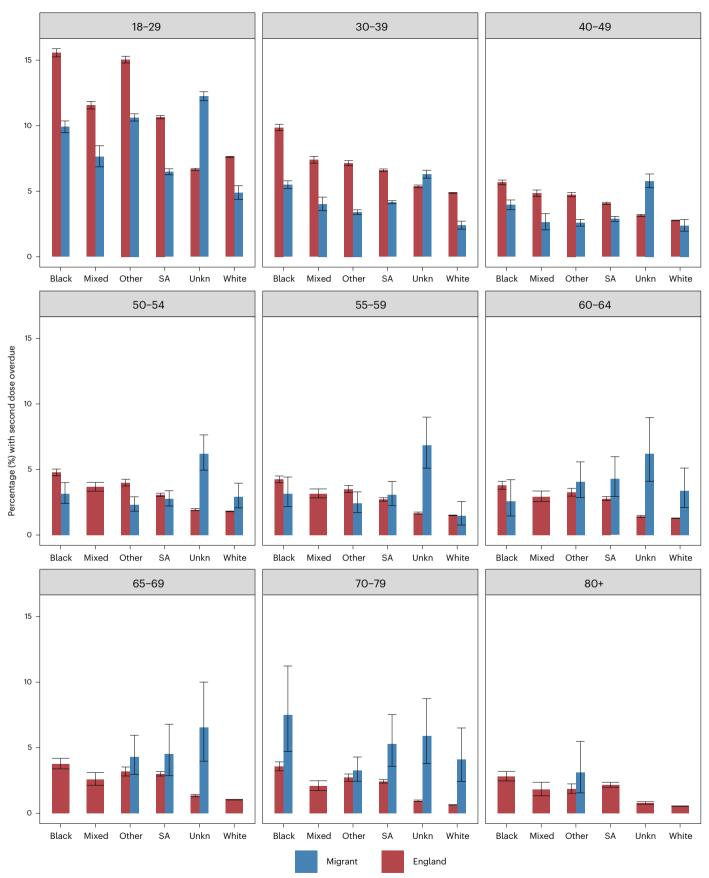


Fig. 4| Overdue second COVID-19 dose vaccinations by ethnicity and age. Proportion (%) and error bars represent 95% Cl of individuals by age group with second dose overdue comparing ethnicity and England cohort as of 20 April 2022. For sample sizes, see Supplementary Table 11. SA, South Asian; Unkn, Unknown.

BOX 1

Key policy and practice areas requiring action to improve COVID-19 vaccination coverage in migrants

Key policy and practice areas requiring action:

- 1. Co-design context and culturally appropriate vaccination campaigns and research with international, national, regional and local migrant community organizations to ensure accessibility and culturally appropriate services and to better understand barriers and facilitators to vaccination systems on arrival.
- 2. Explore opportunities with stakeholders to strengthen data collection around vaccination uptake and country of birth, visa category and time since arrival in the host country.
- Improved consideration of migrant populations in the evaluation and delivery of vaccination programmes for COVID-19 and routine vaccinations.
- 4. Further research the causes of uptake variations, including differences between different types of migrants.

which were prioritized risk factors for early vaccination in England³⁶. We had no information on death, contraindications, or emigration out of the country; all of which could artificially inflate our denominator for vaccination overdue. Our sensitivity analyses measuring the impact emigration (restricting the follow-up period and excluding shorter-term visa holders) showed minimal effect on our estimates. Lastly, we restricted our analyses to those over the age of 16 for first dose and over 18 for second and third doses, limiting the generalizability of our data to those under the age of 16.

Our findings hold immediate relevance to strengthening COVID-19 vaccination and other routine immunizations for migrants and identify important variability in uptake by age, visa type and ethnicity. Most migrants in our cohort, in particular older migrants and refugees, were more likely to be overdue for their second and third doses than England's general population. These findings highlight slower vaccination uptake for some migrant groups and reinforce the importance of migrant-inclusive policies and services to ensure equitable access³⁶. Box 1 summarizes key policy and practice areas of relevance to improve COVID-19 vaccination uptake in migrants in the United Kingdom and other European countries.

It remains important to better understand the drivers of low and delayed vaccine uptake in migrant populations and why refugees and older migrants are not returning to receive their second or third dose of the COVID-19 vaccination. The extent to which these are structural or personal barriers, the role of vaccine hesitancy and misinformation, and the impact of policies resulting in the exclusion of some migrant groups from accessing health and vaccination systems need to be further elucidated. As immunity wanes and new COVID-19 boosters are needed for emerging variants, understanding vaccination coverage for high-risk groups such as migrants will be essential for an adequate and equitable response.

Methods

Study design

We conducted a retrospective population-based cohort study using the Million Migrant cohort linked to England's NIMS which acts as a national vaccine register for COVID-19 vaccinations. The Million Migrant-NIMS cohort was compared to England's general population using the publicly available OpenSAFELY dataset³⁷. Our study period began on 8 December 2020, the start of the staggered roll-out of the UK national COVID-19 vaccination campaign, and ended 20 April 2022.

All adults aged ≥ 18 in England were eligible for a primary course of two doses from 18 June 2021. A booster programme (referred to as the third dose) was introduced on 19 September 2021 and was available for everyone aged ≥ 18 from the end of November 2021 (for more details on the UK COVID-19 vaccination programme, see Appendix A).

The Million Migrant-NIMS cohort

The Million Migrant cohort consists of two data sources: first, the non-EU migrant pre-entry TB screening dataset collected as part of the UK visa application process, and second, the refugee pre-arrival health assessment dataset collected for all refugees enrolled in a UK refugee resettlement programme (details in Appendix B). The most recent record for individuals aged ≥16 was deterministically linked by forename, surname, date of birth, and sex to the NHS PDS by NHS Digital's Demographic Batch Service to obtain an individual's unique patient identifier, NHS number and UK postcode. The Million Migrant cohort (supplemented with NHS numbers from PDS) was deterministically linked by NHS number, date of birth, sex and, where available, UK postcode to the NIMS COVID-19 vaccination dataset held at the United Kingdom Health Security Agency (UKHSA). The linkage followed a stepwise deterministic matching procedure adapted from methodology used by NHS Digital (details on linkage methodology in Appendix C).

The England cohort

To provide a representative comparison population for England (referred to as the England cohort), we used publicly available aggregate data from the OpenSAFELY cohort^{33,37}. The OpenSAFELY cohort included all patients registered with a general practice using either EMIS or TPP software in England. Information on vaccination status was linked back to the participants' primary care records following their vaccination. Vaccination status and date of vaccination was ascertained by the presence of any recorded COVID-19 vaccine administration code in their primary care record. Total aggregate second and third dose data were available for people aged ≥ 18 (further details on study data sources in Appendix D).

Outcomes

Two main outcomes were explored in this analysis: (1) delayed second and third COVID-19 doses and (2) overdue second and third COVID-19 doses.

Delayed vaccination was a binary variable used to compare the age-specific proportions of individuals who had a delayed second or third dose in the Million Migrant-NIMS cohort. Individuals aged >=18 who had their last recorded second or third COVID-19 vaccine dose at least 14 weeks before the end of the study period (20 April 2022) were included. Second doses were considered delayed if they were not received within 14 weeks after the first dose. Third doses were considered delayed if they were not received within 30 days following each age group's eligibility date as set out by the UK government's Joint Committee on Vaccination and Immunisation (JCVI). Please note that intervals between doses changed over time as the pandemic evolved (Appendix D).

Overdue or missed vaccination (that is, not receiving a subsequent dose) was a binary variable used to compare the age-specific proportion of individuals aged >=18 who had not received their second or third dose in the Million Migrants-NIMS cohort and England cohort by the end of the study period, 20 April 2022. Individuals were included if they had received their last recorded dose at least 14 weeks before the end of the study (for example, first dose recorded for second dose overdue and second dose recorded for third dose overdue). More detailed outcome definitions and further explanation of date specifications are available in Appendix D.

Variables

We used the following variables to compare the Million Migrant-NIMS cohort with the England cohort: age, visa type and ethnicity. Age in years was aggregated to match OpenSAFELY age groups: 16-17, 18-29, 30-39, 40-49, 50-54, 55-59, 60-64, 65-69, 70-79 and 80+. Visa type consisted of seven categories: Family Reunion, Settlement and Dependents, Student, Refugee, Work, Other, and England cohort (that is, individuals in England comparison population). Ethnicity was aggregated according to ONS census 2011 categories: White, South Asian, Black, Mixed, Other and Unknown. Ethnicity data were available only for people aged ≥ 18 in the England cohort. We also selected the following variables to display using descriptive statistics given their association with migration and vaccination uptake: sex, region of origin, year of arrival to England, and region resident in England. No information on death, contraindications or emigration out of England were available. Variable definitions and further description of confounder selection for the final statistical models are available in Appendix D and E.

Statistical analysis

For the Million Migrant-NIMS cohort, we estimated the proportion of individuals with delayed vaccinations for the second and third doses by age, visa type and ethnicity. We used multivariable logistic regression to model the association between each delayed dose and visa type and ethnicity (for theoretical diagrams and confounder selection, see Appendix E). We estimated the proportion of individuals with overdue vaccinations for second and third dose by age, visa type, and ethnicity for both the Million Migrant-NIMS cohort and the England cohort. Since data on embarkations from England were not available, we restricted the study follow-up period (ending 1 June 2021) and removed newly arrived individuals with shorter-term visas (e.g., individuals on student, work, and working holiday visas who migrated to the UK within the last 5 years) in the Million Migrant-NIMS cohort to estimate how international emigration could affect our estimates for overdue vaccinations (see details in Appendix F). R version 4.1.2 was used for analyses.

Ethics

Surveillance of COVID-19 vaccination is undertaken under Regulation 3 of the Health Service (Control of Patient Information) Regulations 2002 to collect confidential patient information under Sections 3(1) (a)–(c), 3(1)(d) (i) and (ii), and 3(3). This study protocol was subject to regulatory review by UKHSA and was found to be fully compliant with all regulatory requirements. As part of International Organization for Migration health screening processes, non-EU migrants and refugees consented for their data to be used by relevant UK authorities and agencies to guide service improvement. There was no participant compensation.

Reporting summary

Further information on research design is available in the Nature Portfolio Reporting Summary linked to this article.

Data availability

The data that support the findings of this study are held by UKHSA and OHID within the UK government. Access to the data is currently restricted and not publicly available. Researchers interested in working with these datasets should contact these agencies directly. The authors (R.B.) will apply for approval to create an anonymized version of the data by 2024 available upon request for research and replication purposes, provided that the request come from individuals affiliated with a university. If approved, the data will be held in the UCL Data Safe Haven and will be maintained until 2034. OpenSAFELY

Code availability

Our scripts for data processing and transformation are available for inspection in our public GitHub repository https://github.com/ rburns520/COVID-19-vaccination-in-the-Million-Migrant-cohort/ releases/tag/v1.0 and https://zenodo.org/doi/10.5281/zenodo. 10519055.

References

- 1. Hayward, S. E. et al. Clinical outcomes and risk factors for COVID-19 among migrant populations in high-income countries: a systematic review. *J. Migr. Health* **3**, 100041 (2021).
- Maldonado, B. M. N., Collins, J., Blundell, H. J. & Singh, L. Engaging the vulnerable: a rapid review of public health communication aimed at migrants during the COVID-19 pandemic in Europe. J. Migr. Health 1, 100004 (2020).
- 3. Lessard-Phillips, L., Fu, L., Lindenmeyer, A. & Phillimore, J. Migration and vulnerability during the pandemic: barriers to wellbeing. https://www.doctorsoftheworld.org.uk/wp-content/ uploads/2021/09/Barriers-to-wellbeing-09.21.pdf (2021).
- 4. COVID-19: review of disparities in risks and outcomes. *Public Health England* https://www.gov.uk/government/publications/ covid-19-review-of-disparities-in-risks-and-outcomes (2020).
- Deal, A. et al. Migration and outbreaks of vaccine-preventable disease in Europe: a systematic review. *Lancet Infect. Dis.* 21, e387–98 (2021).
- Mipatrini, D., Stefanelli, P., Severoni, S. & Rezza, G. Vaccinations in migrants and refugees: a challenge for European health systems. A systematic review of current scientific evidence. *Pathog. Glob. Health* 111, 59–68 (2017).
- 7. Reducing COVID 19 transmission and strengthening vaccine uptake among migrant populations in the EU/EEA. *European Centre for Disease Prevention and Control* https://www.ecdc.europa.eu/en/publications-data/covid-19-migrants-reducing-transmission-and-strengthening-vaccine-uptake (2021).
- Bastola, K. et al. Incidence of SARS-CoV-2 infection and factors associated with complete COVID-19 vaccine uptake among migrant origin persons in Finland. *Int. J. Public Health* 68, 1605547 (2023).
- 9. Kraft, K. B. et al. COVID-19 vaccination coverage by immigrant background. *Tidsskr Den. Nor. Legeforening* (2022).
- Fano, V. et al. COVID-19 vaccines coverage and effectiveness against SARS-CoV-2 infection among residents in the largest Health Authority of Lazio region (Italy): a population-based cohort study. *Expert Rev. Vaccines* 21, 1147–57 (2022).
- 11. Knights, F. et al. Impact of COVID-19 on migrants' access to primary care and implications for vaccine roll-out: a national qualitative study. *Br. J. Gen. Pr. J. R. Coll. Gen. Pr.* **71**, e583–95 (2021).
- 12. Deal, A. et al. Strategies and action points to ensure equitable uptake of COVID-19 vaccinations: a national qualitative interview study to explore the views of undocumented migrants, asylum seekers, and refugees. *J. Migr. Health* **4**, 100050 (2021).
- Crawshaw, A. F. et al. Defining the determinants of vaccine uptake and undervaccination in migrant populations in Europe to improve routine and COVID-19 vaccine uptake: a systematic review. *Lancet Infect. Dis.* 10.1016/S1473-3099(22)00066-4 (2022).
- 14. Robertson, E. et al. Predictors of COVID-19 vaccine hesitancy in the UK household longitudinal study. *Brain Behav. Immun.* **94**, 41–50 (2021).
- Gaughan, C. H. et al. COVID-19 vaccination uptake amongst ethnic minority communities in England: a linked study exploring the drivers of differential vaccination rates. J. Public Health Oxf. Engl. 45, 65–74 (2022).

- COVID-19 Health Inequalities Monitoring for England (CHIME) tool. Office for Health Improvement and Disparities https://analytics.phe.gov.uk/apps/chime/ (2022).
- Burns, R. et al. Million Migrants study of healthcare and mortality outcomes in non-EU migrants and refugees to England: analysis protocol for a linked population-based cohort study of 1.5 million migrants. *Wellcome Open Res.* https://doi.org/10.12688/ wellcomeopenres.15007.1 (2019).
- Litchfield, I., Shukla, D. & Greenfield, S. Impact of COVID-19 on the digital divide: a rapid review. *BMJ Open* **11**, e053440 (2021).
- Arora, S., Bergland, A., Straiton, M., Rechel, B. & Debesay, J. Older migrants' access to healthcare: a thematic synthesis. *Int. J. Migr. Health Soc. Care* 14, 425–438 (2018).
- Kadambari, S. & Vanderslott, S. Lessons about COVID-19 vaccine hesitancy among minority ethnic people in the UK. *Lancet Infect. Dis.* 21, 1204–6 (2021).
- Paudel, Y. R., Du, C. & MacDonald, S. E. COVID-19 vaccine coverage among immigrants and refugees in Alberta: a population-based cross-sectional study. J. Glob. Health 12, 05053 (2022).
- 22. Fernández-Reino, M. The health of migrants in the UK. *Migration Observatory* https://migrationobservatory.ox.ac.uk/resources/briefings/the-health-of-migrants-in-the-uk/ (2021).
- 23. Migration Advisory Committee Adult social care and immigration. Department of Health and Social Care https://www.gov.uk/government/publications/review-ofadult-social-care-2022/adult-social-care-and-immigrationaccessible (2022).
- 24. Baker, C. NHS staff from overseas: statistics. *UK Parliament: House of Commons Library* https://commonslibrary.parliament.uk/ research-briefings/cbp-7783/ (2021).
- Chaudhuri, K., Chakrabarti, A., Chandan, J. S. & Bandyopadhyay, S. COVID-19 vaccine hesitancy in the UK: a longitudinal household cross-sectional study. *BMC Public Health* 22, 1–13 (2022).
- Regulations making COVID-19 vaccination a condition of deployment to end. UK Government https://www.gov.uk/ government/news/regulations-making-covid-19-vaccinationa-condition-of-deployment-to-end (2022).
- 27. Deal, A. et al. Immunisation status of UK-bound refugees between January, 2018, and October, 2019: a retrospective, population-based cross-sectional study. *Lancet Public Health* (2022).
- Stevens, A., Besana, M., van Nispen tot Pannerden, C. & Sheik, F. Covid-19 vaccine confidence in UK refugees, asylum seekers, and undocumented migrants. *BMJ Opin*. https://blogs.bmj.com/ bmj/2021/09/29/covid-19-vaccine-confidence-in-uk-refugees-asy lum-seekers-and-undocumented-migrants/ (2021).
- Paudyal, P. et al. COVID-19 health information needs of older adults from ethnic minority groups in the UK: a qualitative study. BMJ Open 12, e059844 (2022).
- 30. Aldridge, R. W. et al. Black, Asian and minority ethnic groups in England are at increased risk of death from COVID-19: indirect standardisation of NHS mortality data. *Wellcome Open Res.* https://doi.org/10.12688/wellcomeopenres.15922.2 (2020).
- [Withdrawn] COVID-19 vaccination: a guide to booster vaccination for individuals aged 18 years and over and those aged 16 years and over who are at risk. UK Health Secur. Agency https://www.gov.uk/government/publications/covid-19-vaccin ation-booster-dose-resources/covid-19-vaccination-a-guide-to-b ooster-vaccination-for-individuals-aged-18-years-and-over (2022).
- 32. Minister calls for at risk groups to get booster jabs. *UK Government* https://www.gov.uk/government/news/ministercalls-for-at-risk-groups-to-get-booster-jabs (2021).

- 33. Andrews, C. et al. OpenSAFELY: representativeness of electronic health record platform OpenSAFELY-TPP data compared to the population of England. *Wellcome Open Res.* **7**, (2022).
- Migrant Journey: 2021 report. Home Office https://www.gov.uk/ government/statistics/migrant-journey-2021-report/migrantjourney-2021-report (2022).
- 35. Long-term international migration, provisional: year ending June 2021. Office of National Statistics https://www.ons.gov.uk/ peoplepopulationandcommunity/populationandmigration/ internationalmigration/bulletins/longterminternationalmigrationprovisional/june2021#net-migration-to-the-uk-in-theyear-ending-june-2021 (2022).
- Burns, R., Stevenson, K., Miller, A. & Hargreaves, S. Migrant-inclusive healthcare delivery in the UK: lessons learned from the COVID-19 pandemic. *Lancet Reg. Health Eur.* 21, 100505 (2022).
- 37. OpenSAFELY Vaccine Coverage Reports. *The OpenSAFELY Collaborative* https://reports.opensafely.org/reports/vaccinecoverage-index/ (2022).

Acknowledgements

R.B. was funded to undertake this work by a Wellcome Trust research grant (206602). S.H. is funded by the National Institute for Health and Care Research (NIHR Advanced Fellowship NIHR300072), the Academy of Medical Sciences (SBF005\1111), the Novo Nordisk Foundation/La Caixa Foundation (Mobility–GlobalMedicine and Health Research grant) and WHO. The funders had no role in study design, data collection and analysis, decision to publish or preparation of the manuscript.

Author contributions

Conceptualization: R.B., I.C.-M. and R.W.A. Methodology: R.B., S.W., K.H., I.C.-M. and R.W.A. Formal analysis: R.B. and M.E. Data curation: R.B. and I.C.-M. Writing—original draft preparation: R.B. Writing review and editing: R.B., S.B., Y.B., D.Z., T.B.S., C.T., C.N.J.C., S.W., S.H., I.C.-M., K.H. and R.A. Visualizations: R.B. and M.E. Supervision: S.W., K.H., I.C.-M. and R.W.A. Project administration: R.B. Funding acquisition: R.W.A.

Competing interests

R.B. has received funding from Doctors of the World (DOTW) and is the chair of the DOTW Refugee and Migrant Health Research Consortium. SH is co-chair of the DOTW Refugee and Migrant Health Research Consortium and works as a freelance senior editor for The Lancet journals. The remaining authors declare no competing interests. The funders had no role in study design, data collection and analysis, decision to publish or preparation of the manuscript.

Additional information

Supplementary information The online version contains supplementary material available at https://doi.org/10.1038/s41562-023-01768-6.

Correspondence and requests for materials should be addressed to Rachel Burns.

Peer review information *Nature Human Behaviour* thanks Winifred Ekezie, Astrid Guttmann and the other, anonymous, reviewer(s) for their contribution to the peer review of this work.

Reprints and permissions information is available at www.nature.com/reprints.

Publisher's note Springer Nature remains neutral with regard to jurisdictional claims in published maps and institutional affiliations.

Article

Open Access This article is licensed under a Creative Commons Attribution 4.0 International License, which permits use, sharing, adaptation, distribution and reproduction in any medium or format, as long as you give appropriate credit to the original author(s) and the source, provide a link to the Creative Commons licence, and indicate if changes were made. The images or other third party material in this article are included in the article's Creative Commons licence, unless indicated otherwise in a credit line to the material. If material is not included in the article's Creative Commons licence and your intended use is not permitted by statutory regulation or exceeds the permitted use, you will need to obtain permission directly from the copyright holder. To view a copy of this licence, visit http://creativecommons.org/ licenses/by/4.0/.

© The Author(s) 2023, corrected publication 2024

nature portfolio

Corresponding author(s): Rachel Burns

Last updated by author(s): Oct 19, 2023

Reporting Summary

Nature Portfolio wishes to improve the reproducibility of the work that we publish. This form provides structure for consistency and transparency in reporting. For further information on Nature Portfolio policies, see our <u>Editorial Policies</u> and the <u>Editorial Policy Checklist</u>.

Statistics

For	all st	atistical analyses, confirm that the following items are present in the figure legend, table legend, main text, or Methods section.
n/a	Cor	firmed
	\boxtimes	The exact sample size (n) for each experimental group/condition, given as a discrete number and unit of measurement
\boxtimes		A statement on whether measurements were taken from distinct samples or whether the same sample was measured repeatedly
		The statistical test(s) used AND whether they are one- or two-sided Only common tests should be described solely by name; describe more complex techniques in the Methods section.
	\square	A description of all covariates tested
	\boxtimes	A description of any assumptions or corrections, such as tests of normality and adjustment for multiple comparisons
	\boxtimes	A full description of the statistical parameters including central tendency (e.g. means) or other basic estimates (e.g. regression coefficient) AND variation (e.g. standard deviation) or associated estimates of uncertainty (e.g. confidence intervals)
		For null hypothesis testing, the test statistic (e.g. <i>F</i> , <i>t</i> , <i>r</i>) with confidence intervals, effect sizes, degrees of freedom and <i>P</i> value noted Give <i>P</i> values as exact values whenever suitable.
\ge		For Bayesian analysis, information on the choice of priors and Markov chain Monte Carlo settings
\boxtimes		For hierarchical and complex designs, identification of the appropriate level for tests and full reporting of outcomes
\ge		Estimates of effect sizes (e.g. Cohen's d, Pearson's r), indicating how they were calculated
		Our web collection on statistics for biologists contains articles on many of the points above.

Software and code

Policy information about availability of computer code			
Data collection	EMIS or TPP software used by OpenSAFELY to identify GP patients.		
Data analysis	R Studio version 4.1.2 was used in the analysis. Code available: https://doi.org/10.5281/zenodo.8095568		

For manuscripts utilizing custom algorithms or software that are central to the research but not yet described in published literature, software must be made available to editors and reviewers. We strongly encourage code deposition in a community repository (e.g. GitHub). See the Nature Portfolio guidelines for submitting code & software for further information.

Data

Policy information about availability of data

All manuscripts must include a data availability statement. This statement should provide the following information, where applicable:

- Accession codes, unique identifiers, or web links for publicly available datasets
- A description of any restrictions on data availability
- For clinical datasets or third party data, please ensure that the statement adheres to our policy

The data that support the findings of this study are held by UKHSA and OHID within the UK government. Access to the data is currently restricted and not publicly available. Researchers interested in working with these datasets should contact these agencies directly. The authors (RB) will apply for approval to create an anonymised version of the data by 2024 available upon request for research and replication purposes, provided that the request come from individuals affiliated

Research involving human participants, their data, or biological material

Policy information about studies with <u>human participants or human data</u>. See also policy information about <u>sex, gender (identity/presentation)</u>, <u>and sexual orientation</u> and <u>race, ethnicity and racism</u>.

Reporting on sex and gender	Sex was collected and overall proportions of the outcomes are disaggregated by sex.
Reporting on race, ethnicity, or other socially relevant groupings	Ethnicity was collected and overall proportions of the outcomes are disaggregated by ethnicity.
Population characteristics	We used the following variables to compare the Million Migrant-NIMS cohort with the England cohort: age, visa type, and ethnicity. Age in years was aggregated to match OpenSAFELY age groups: 16-17, 18-29, 30-39, 40-49, 50-54, 55-59, 60-64, 65-69, 70-79, and 80+. Visa type consisted of seven categories: Family Reunion, Settlement and Dependents, Student, Refugee, Work, Other, and England cohort (i.e., individuals in England comparison population). Ethnicity was aggregated according to ONS census 2011 categories: White, South Asian, Black, Mixed, Other and Unknown. Ethnicity data were only available for people aged >=18 in the England cohort. We also selected the following variables to display using descriptive statistics given their association with migration and vaccination uptake: sex, region of origin, year of arrival to England, and region resident in England. No information on death, contraindications, or emigration out of England were available. Variable definitions and further description of confounder selection for the final statistical models are available in Appendix D and E.
Recruitment	No recruitment as this was a data linkage population-based cohort study using administrative data.
Ethics oversight	United Kingdom Health Security Agency; NHS England Ethics, UCL Ethics

Note that full information on the approval of the study protocol must also be provided in the manuscript.

Field-specific reporting

Please select the one below that is the best fit for your research. If you are not sure, read the appropriate sections before making your selection.

Life sciences 🛛 Behavioural & social sciences 🔄 Ecological, evolutionary & environmental sciences

For a reference copy of the document with all sections, see <u>nature.com/documents/nr-reporting-summary-flat.pdf</u>

Behavioural & social sciences study design

All studies must disclose on these points even when the disclosure is negative.

Study description This was a quantitative study. We conducted a retrospective population-based cohort study using the Million Migrant cohort linked to England's National Immunisation Management Service (NIMS) which acts as a national vaccine register for COVID-19 vaccinations. The Million Migrant-NIMS cohort was compared to England's general population using the publicly available OpenSAFELY dataset.18 Our study period began on 8 December 2020, the start of the staggered roll out of the UK national COVID-19 vaccination campaign, and ended 20 April 2022.

Research sample

The Million Migrant-NIMS cohort

The Million Migrant cohort consists of two data sources: first, the non-EU migrant pre-entry tuberculosis screening dataset collected as part of the UK visa application process and second, the refugee pre-arrival health assessment dataset collected for all refugees enrolled in a UK refugee resettlement programme (details in Appendix B). The most recent record for individuals aged >=16 was deterministically linked by forename, surname, date of birth, and sex to the NHS Personal Demographic Service (PDS) by NHS Digital's Demographic Batch Service to obtain an individual's unique patient identifier, National Health Service (NHS) number, and UK postcode. The Million Migrant cohort (supplemented with NHS numbers from PDS) was deterministically linked by NHS number, date of birth, sex, and where available UK postcode to the NIMS COVID-19 vaccination dataset held at the United Kingdom Health Security Agency (UKHSA). The linkage followed a stepwise deterministic matching procedure adapted from methodology used by NHS Digital (details on linkage methodology in Appendix C). This cohort is representative of non-EU migrants who had a pre-arrival health assessment. These data were available for the author (RB) and represent a unique opportunity to study migrant.

The England cohort

To provide a representative comparison population for England (referred to as the England cohort), we used publicly available aggregate data from the OpenSAFELY cohort. The OpenSAFELY cohort included all patients registered with a general practice using either EMIS or TPP software in England. Information on vaccination status was linked back to the participants' primary care records following their vaccination. Vaccination status and date of vaccination was ascertained by the presence of any recorded COVID-19 vaccine administration code in their primary care record. Total aggregate second and third dose data were available for people aged >=18 (further details on study data sources in Appendix D). This cohort has been found to be representative of the entire population in England.

Sampling strategy	No sampling strategy was used in the Million Migrant cohort as this is a data linkage cohort study linking existing datasets. The population-based cohort is highly powered and no sampling was conducted.
	OpenSAFELY: Primary care records managed by the GP software providers EMIS and TPP were accessed through OpenSAFELY, an open-source data analytics platform created by the author team on behalf of NHS England to address urgent COVID-19 research questions (https://opensafely.org). OpenSAFELY provides a secure software interface allowing a federated analysis of pseudonymised primary care patient records from England in near real-time within the EMIS and TPP highly secure data environments. Nondisclosive, aggregated results are exported to GitHub where further data processing and analysis takes place. For the descriptive analysis all patients registered with a general practice using EMIS and TPP were included. As a result, there was no sampling strategy used in this dataset.
Data collection	We did not collect any data in this study, as a result the researchers did not need to be blind. We linked data from non-EU migrants and resettled refugees to the national COVID-19 vaccination dataset in England.
	The non-EU migrant data (names, date of birth, sex) was collected by clinical staff outside of the UK as part of the pre-entry TB screening programmes. The refugee data (names, date of birth, sex) was collected by clinical staff outside of the UK as part of the pre-arrival health assessment programmes. Personal Demographic Service data is collected at any NHS service point (hospital, GP) and the COVID-19 vaccination data was collected at an vaccination point in the UK or recorded if received the vaccination abroad. The researchers did not collect any data.
Timing	Our study period began on 8 December 2020, the start of the staggered roll out of the UK national COVID-19 vaccination campaign, and ended on 20 April 2022.
Data exclusions	No data exclusions.
Non-participation	No participants were included in the study as this study used administrative data.
Randomization	Randomization was not conducted. This study used administrative data to conduct a cohort study without groups of participants. Descriptive analysis was conducted based on demographic groups.

Reporting for specific materials, systems and methods

We require information from authors about some types of materials, experimental systems and methods used in many studies. Here, indicate whether each material, system or method listed is relevant to your study. If you are not sure if a list item applies to your research, read the appropriate section before selecting a response.

Materials & experimental systems

Methods

n/a	Involved in the study	n/a	Involved in the study
\boxtimes	Antibodies	\boxtimes	ChIP-seq
\boxtimes	Eukaryotic cell lines	\boxtimes	Flow cytometry
\ge	Palaeontology and archaeology	\boxtimes	MRI-based neuroimaging
\boxtimes	Animals and other organisms		
\boxtimes	Clinical data		
\boxtimes	Dual use research of concern		
\boxtimes	Plants		

Plants

Seed stocks	Report on the source of all seed stocks or other plant material used. If applicable, state the seed stock centre and catalogue number. If plant specimens were collected from the field, describe the collection location, date and sampling procedures.
Novel plant genotypes	Describe the methods by which all novel plant genotypes were produced. This includes those generated by transgenic approaches, gene editing, chemical/radiation-based mutagenesis and hybridization. For transgenic lines, describe the transformation method, the number of independent lines analyzed and the generation upon which experiments were performed. For gene-edited lines, describe the editor used, the endogenous sequence targeted for editing, the targeting guide RNA sequence (if applicable) and how the editor
Authentication	was applied. Describe any authentication procedures for each seed stock used or novel genotype generated. Describe any experiments used to assess the effect of a mutation and, where applicable, how potential secondary effects (e.g. second site T-DNA insertions, mosiacism, off-target gene editing) were examined.