REVIEW ARTICLE



Risk of heart failure in ambulatory resistant hypertension: a metaanalysis of observational studies

Francesca Coccina¹ · Gil F. Salles² · José R. Banegas³ · Ramón C. Hermida^{4,5} · José M. Bastos⁶ · Claudia R. L. Cardoso² · Guilherme C. Salles⁷ · Mercedes Sánchez-Martínez^{3,8} · Artemio Mojón^{4,5} · José R. Fernández^{4,5} · Carlos Costa⁹ · Simão Carvalho⁹ · Joao Faia⁹ · Sante D. Pierdomenico¹

Received: 3 December 2023 / Revised: 25 January 2024 / Accepted: 18 February 2024 / Published online: 14 March 2024 © The Author(s) 2024. This article is published with open access

Abstract

The impact of ambulatory resistant hypertension (ARH) on the occurrence of heart failure (HF) is not yet completely known. We performed for the first time a meta-analysis, by using published data or available data from published databases, on the risk of HF in ARH. Patients with ARH (24-h BP \geq 130/80 mmHg during treatment with \geq 3 drugs) were compared with those with controlled hypertension (CH, clinic BP < 140/90 mmHg and 24-h BP < 130/80 mmHg regardless of the number of drugs used), white coat uncontrolled resistant hypertension (WCURH, clinic BP \geq 140/90 mmHg and 24-h BP < 130/80 mmHg in treated patients) and ambulatory nonresistant hypertension (ANRH, 24-h BP \geq 130/80 mmHg during therapy with \leq 2 drugs). We identified six studies/databases including 21,365 patients who experienced 692 HF events. When ARH was compared with CH, WCURH, or ANRH, the overall adjusted hazard ratio for HF was 2.32 (95% confidence interval (CI) 1.45–3.72), 1.72 (95% CI 1.36–2.17), and 2.11 (95% CI 1.40–3.17), respectively, (all P < 0.001). For some comparisons a moderate heterogeneity was found. Though we did not find variables that could explain the heterogeneity, sensitivity analyses demonstrated that none of the studies had a significant influential effect on the overall estimate. When we evaluated the potential presence of publication bias and small-study effect and adjusted for missing studies identified by Duval and Tweedie's method the estimates were slightly lower but remained significant. This meta-analysis shows that treated hypertensive patients with ARH are at approximately twice the risk of developing HF than other ambulatory BP phenotypes.

Keywords Ambulatory blood pressure · Heart failure · Hypertension · Resistant hypertension

Supplementary information The online version contains supplementary material available at https://doi.org/10.1038/s41440-024-01632-8.

Sante D. Pierdomenico sante.pierdomenico@unich.it

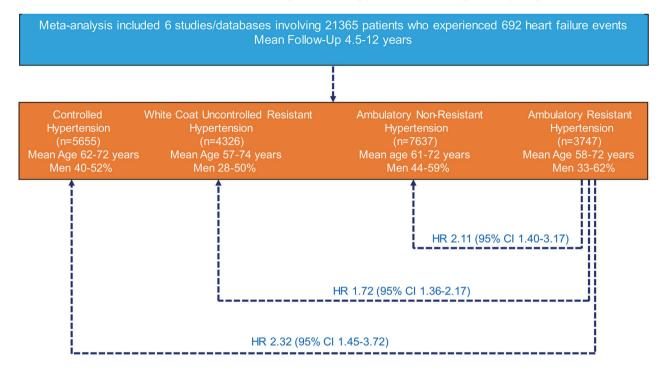
- ¹ Department of Innovative Technologies in Medicine & Dentistry, University "Gabriele d'Annunzio", Chieti-Pescara, Chieti, Italy
- ² Department of Internal Medicine, School of Medicine, Universidade Federal do Rio de Janeiro, Rio de Janeiro, Brazil
- ³ Department of Preventive Medicine and Public Health, Universidad Autónoma de Madrid and CIBERESP, Madrid, Spain
- ⁴ Bioengineering & Chronobiology Laboratories, Atlantic Research Center for Telecommunication Technologies (atlanTTic), Universidade de Vigo, Vigo, Spain

Introduction

Ambulatory resistant hypertension (ARH) or true resistant hypertension is defined as high blood pressure (BP) in the clinic, despite use of three or more antihypertensive drugs, which is confirmed by ambulatory BP monitoring [1]. It

- ⁵ Bioengineering & Chronobiology Research Group, Galicia Sur Health Research Institute (IIS Galicia Sur), SERGAS-UVIGO, Vigo, Spain
- ⁶ School of Health Sciences and Institute of Biomedicine-iBiMED, University of Aveiro, Aveiro, Portugal
- ⁷ Department of Civil Engineering, Polytechnic School, Universidade Federal do Rio de Janeiro, Rio de Janeiro, Brazil
- ⁸ Department of Health Science, Universidad Católica Santa Teresa de Jesús de Ávila, Ávila, Spain
- ⁹ Cardology Department of Centro Hospitalar Baixo Vouga, Aveiro, Portugal

Graphical Abstract



The risk of heart failure in ambulatory resistant hypertension is not yet completely known

Fig. 5 This meta-analysis shows that treated hypertensive patients with ambulatory resistant hypertension are at approximately twice the risk of developing heart failure than other ambulatory blood pressure phenotypes.

Hypertension Research, Coccina F.

may be present in more than 10% of treated hypertensive patients [2–4], and its frequency further increases in the elderly [4]. Diagnostic work-up and updated therapeutic strategy for this condition have recently been reported [1].

Various studies [5–19] have evaluated the risk profile in ARH and have shown that it is associated with substantial increased risk of cardiovascular events when compared to other out-of-office BP phenotypes. Usually, all major cardiovascular outcomes have been analyzed together in the evaluation of the prognostic impact of ARH [5–19]. Recently, to the best of our knowledge, only two studies [20, 21] have specifically reported a higher risk of heart failure (HF) in ARH. Thus, the impact of ARH on HF is not yet completely known.

HF is a relevant public health burden characterized by high mortality, hospitalizations, and re-hospitalizations rates and costs [22, 23]. In Western Countries, the prevalence of HF has been reported to be higher than 10% in elderly patients [23]. Hypertension is one of the most important causes of HF [24]. Indeed, it has been shown that its population attributable risk for HF is as high as that of coronary artery disease [25].

The prevalence of both ARH [1–4] and HF [22, 23] is progressively increasing and new drug classes have proven effective in preventing HF [26–29] and further reducing BP [26–31].

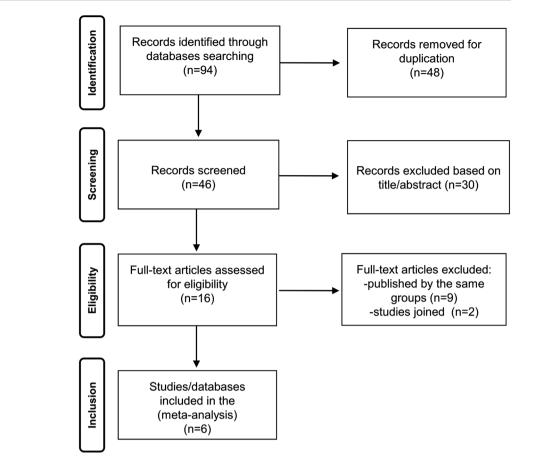
In this scenario, the aim of the present study was to perform a meta-analysis, by using published data on the specific topic of the association between ARH and HF and data available from published databases on the relationship between ARH and cardiovascular outcome, in the attempt to give a broader information about the risk of HF in ARH that could be of clinical relevance in future perspective. For this purpose, patients with ARH were compared with those exhibiting the other ambulatory on-treatment BP phenotypes.

Methods

Search strategy and selection criteria

This study was performed in accordance with the recommendations of the Meta-analysis of Observational Studies in Epidemiology group [32]. We conducted a literature search Fig. 1 Flow chart showing

selection of publications



through PubMed, Web of Science, and Cochrane Library for articles evaluating the occurrence of HF in patients with ARH in comparison with other ambulatory BP phenotypes up to September 2023. The terms used to identify studies were "ambulatory resistant hypertension" or "true resistant hypertension" and "heart failure" or "cardiovascular outcome" or "cardiovascular events". Two reviewers independently screened titles and abstracts to identify eligible studies or published databases from which to extrapolate the topic of this study. Reference lists of included articles were also examined for additional studies. Data were extracted from published manuscripts on the topic or requested to the investigators who published manuscripts dealing with the prognostic impact of ARH.

Inclusion criteria for entry in the meta-analysis were (1) fulltext paper published in a peer-reviewed journal dealing with ARH and HF or dealing with the prognostic value of ARH from which potentially extrapolate data on the relationship between ARH and HF; (2) any language of publication; (3) study on adult population; (4) treated hypertensive population; (5) prospective study; (6) follow-up of at least 1 year; (7) use of ambulatory BP monitoring; (8) homogeneous definition of ambulatory BP phenotypes based on 24-h BP (from published data or on request for databases evaluating ARH); (9) assessment of the occurrence of HF in patients with ARH, defined as clinic BP < or \geq 140/90 mmHg and 24-h BP \geq 130/80 mmHg in patients taking three or more drugs (that is resistant masked uncontrolled hypertension and resistant sustained uncontrolled hypertension), compared to other ambulatory BP phenotypes, namely: (i) controlled hypertension (CH) defined as clinic BP < 140/90 mmHg and 24-h BP < 130/80 mmHg regardless of the number of drugs used; (ii) white coat uncontrolled resistant hypertension (WCURH) defined as clinic $BP \ge 140/$ 90 mmHg and 24-h BP < 130/80 mmHg in patients receiving antihypertensive drugs; and (iii) ambulatory nonresistant hypertension (ANRH) defined as clinic BP < or ≥140/ 90 mmHg and 24-h BP \geq 130/80 mmHg in patients taking \leq 2 drugs (that is non-resistant masked uncontrolled hypertension and non-resistant sustained uncontrolled hypertension), respectively; (10) comparisons could include all the aforesaid ambulatory BP phenotypes or only part of them, but necessarily including ARH; (11) availability of adjusted hazard ratio (HR) and 95% confidence interval (CI) between ARH and other ambulatory BP phenotypes.

Study selection and data extraction

By using the selected terms listed above, the first literature search identified 94 studies from revision of titles and abstract, 30 studies were excluded. Among the remaining 16

 Table 1 Participants, follow-up, and heart failure events of selected studies

Study	Patien	its per grou	р		Total patients	Mean FU	HF e	events per g	group		Total HF events
	СН	WCURH	ANRH	ARH		(years)	CH	WCURH	ANRH	ARH	
JAMP Study [20]	2049	222	3147	421	5839	4.5	ND	ND	ND	ND	67
Chieti-Pescara Study [21]	153	153	307	132	745	8.4	10	9	39	24	82
Rio de Janeiro Study [16]	NE	672	NE	976	1648	7.7	NE	10	NE	27	37
Hygia Project Study [15]	2802	2821	3274	2047	10,944	5.5	95	99	103	130	427
ENRICA-Seniors Study [13]	522	169	532	68	1291	4.9	13	7	11	6	37
Aveiro Study [8, 19]	129	289	377	103	898	12	3	10	12	17	42

ANRH ambulatory nonresistant hypertension, ARH ambulatory (true) resistant hypertension, CH controlled hypertension, ENRICA Study on Nutrition and Cardiovascular Risk in Spain, FU follow-up, HF heart failure, JAMP Japan Ambulatory Blood Pressure Monitoring Prospective, ND not described, NE not evaluated, WCURH white coat uncontrolled resistant hypertension

manuscripts, 2 studies [20, 21] were immediately eligible because dealing with the specific topic and other 14 studies [5-9, 11-19] could be eligible because dealing with the prognostic value of ARH in hypertensive patients in general. The authors (four study groups) of the aforesaid studies were contacted. They agreed to participate to the study and provided the estimated data [8, 13, 15, 16, 19]. References [5, 18] were published by the same authors of ref. [21] and were excluded; refs. [6, 7, 14, 17] were published by the same authors of ref. [16] and were excluded; refs. [11, 12] were published by the same authors of ref. [15] and were excluded; ref. [9] was excluded because of lack of prospective data on the topic. References [8, 19] were analyzed together. Finally, six studies/databases were selected for the meta-analysis (Fig. 1), that is, refs. [13, 15, 16, 20, 21], and refs. [8, 19] analyzed together. Two reviewers independently extracted relevant data from selected studies. The quality of included studies was assessed using the Newcastle–Ottawa scale [33]. This scale evaluates cohort studies based on (1) selection (representativeness of the exposed cohort, selection of the non-exposed cohort, ascertainment of exposure, demonstration that outcome of interest was not present at start of study; maximum 4 stars), (2) comparability (comparability of cohorts on the basis of the design or analysis; maximum 2 stars), and (3) outcome (assessment of outcome, follow-up length, adequacy of follow-up of cohorts; maximum 3 stars). The total maximum score can be 9.

Statistical analysis

To address confounding, we used the adjusted HR and 95% CI of the individual studies to calculate the overall adjusted HR and 95% CI. We used the random effects model [34]. Tests of heterogeneity were performed using the Cochrane Q statistic and I^2 statistic [35], and tau-squared statistics measured between-studies variance. Subgroup meta-analysis or meta-regression were also performed to analyze potential sources of heterogeneity [36]. Individual studies were removed one at a time to evaluate the influence of each study

on the pooled estimate. A funnel plot, Begg and Mazumdar [37] rank correlation test, and Egger's [38] regression test for funnel plot asymmetry were used to examine the likely presence of publication bias and small-study effect. Potential adjustment for missing studies was approached by Duval and Tweedie's trim and fill method [39]. Statistical significance was defined as P < 0.05 (two-tailed tests). Analyses were done using the Comprehensive Meta-Analysis software version 2 (Biostat, Englewood, NJ).

Results

The pooled population consisted of 21,365 patients who experienced 692 HF events and the mean follow-up ranged from 4.5 to 12 years (Table 1). All the studies defined ARH as 24-h BP≥130/80 mmHg despite use of three or more antihypertensive drugs, including a diuretic unless discontinued because of side effects. Definition of HF in the studies is reported in Supplementary Table 1 and it was based on clinical and instrumental findings. Age, sex, body mass index, smoking habit, diabetes, cholesterol, previous events, renal function, and clinic and ambulatory systolic and diastolic BP are reported in Tables 2-4. In patients with ARH, mean age ranged from 58 to 72 years, prevalence of men from 33 to 62%, mean body mass index from 26 to 31 kg/m², prevalence of diabetes from 24 to 51% and prevalence of previous events from 11 to 41%. A total of 24-h systolic BP was more than 20 mmHg higher in patients with ARH than in those with CH and WCURH and tended to be higher than in those with ANRH, and 24-h diastolic BP was about 10 mmHg higher in patients with ARH than in those with CH and WCURH. Other characteristics of the included studies/databases are reported in Supplementary Table 2. Four studies [8, 15, 16, 19, 20] evaluated general treated hypertensive patients and two evaluated elderly treated hypertensive patients [13, 21]. One study [20] assessed Japanese subjects, one study [16] Mixed Latinos, and four studies [8, 13, 15, 19, 21] Caucasians. All the studies used in multivariate analyses a set of covariates

Study	Age	Age (mean)			Men (%)	$(0_{0}^{\prime\prime})$			Body	Body mass index (mean)	(mean)		Curre	Current smokers (%)	%)	
	CH	WCURH	ANRH	ARH	СН	WCURH	ANRH	ARH	СН	WCURH	ANRH	ARH	CH	WCURH	ANRH	ARH
JAMP Study [20]	70	74	67	70	44	43	49	56	24	26	25	26	8	10	11	11
Chieti-Pescara Study [21]	71	72	71	72	40	36	44	40	27	28	27	28	14	9	9	10
Rio de Janeiro Study [16]	NE	63	NE	61	NE	28	NE	33	NE	30	NE	30	NE	6	NE	10
Hygia Project Study [15]	63	99	63	66	52	50	59	62	30	31	30	31	12	8	18	12
ENRICA-Seniors Study [13]	72	72	72	72	46	47	52	59	28	29	29	30	Ζ	11	6	12
Aveiro Study [8, 19]	62	57	61	58	4	46	52	59	28	28	28	30	39	31	09	41 ^a
Values up to 0.5 were rounded to the lower unit and those greater than 0.5 to the higher unit	d to the	lower unit a	nd those gru	sater than	0.5 to	the higher un	nit									
ANRH ambulatory nonresistant hypertension, ARH ambulatory Tomon Ambulatory Blood Descente Manitoring Descending ME	it hyperi	tension, ARH	ambulatory	(true) real	sistant h	uppertension,	CH contro	illed hype	ertension	(true) resistant hypertension, CH controlled hypertension, ENRICA Study on Nutrition and Cardiovascular Risk in Spain, JAMP	tudy on Nu	trition an	d Cardi	ovascular Ris	sk in Spain	l, JAMP
Japan Annoniacry proor ressure monitoring rrospective, NG ^a Current and past smokers		omormg rro	specifice, 141		lualeu,		lie coal und	onnoner	I ICSISIAI	но еханаса, ислога мине соа шеоннопед језизан пуренсизион	IIC					
Current and past smokers																

stı	
ted	
lect	
f se	
i o	
ction	
fur	
al	
l ren:	
pu	
a	
ents	
even	
ous	
revi	
ā	
Col.	
te	
le,	
ho	
ن ب	
tes	
be	
Dia	
~	
٩	
Tab	

Study	Diabe	Diabetes (%)			Choles	Cholesterol (mean)			Previc	Previous events (%)	(9)		eGFR	eGFR < 60 ml/min (%)	$\overline{(0\%)}$	
	CH	CH WCURH ANRH	ANRH	ARH	CH	WCURH	ANRH	ARH	CH	WCURH	ANRH	ARH	CH	WCURH	ANRH	ARH
JAMP Study [20]	18	28	17	30	192	192	198	194 ^a	14	17	11	22	NA	NA	NA	NA
Chieti-Pescara Study [21]	11	10	16	24	131	123	128	122 ^b	٢	14	9	11	39	50	42	54
Rio de Janeiro Study [16]	NE	54	NE	51	NE	202	NE	211 ^a	NE	36	NE	41	NE	37	NE	47
Hygia Project Study [15]	26	29	26	47	194	197	200	193^{a}	18	13	12	20	27	30	26	40
ENRICA-Seniors Study [13]	18	14	24	37	106	110	110	105 ^b	19	17	16	22	9	10	7	15
Aveiro Study [8, 19]	28	27	27	48	37	34	16	68°	5	3	1	25	NA	NA	NA	NA
Values up to 0.5 were rounded to the lower unit and those greater than 0.5 to the higher unit	d to the	lower unit a	nd those gr	eater than	0.5 to t	the higher un	it									
ANRH ambulatory nonresistant hypertension, ARH ambulatory (true) resistant hypertension, CH controlled hypertension, ENRICA Study on Nutrition and Cardiovascular Risk in Spain, JAMP Japan Ambulatory Blood Pressure Monitoring Prospective. NA not available. NE not evaluated. WIJCRH white coat uncontrolled resistant hypertension.	t hypert sure Mc	ension, ARH	ambulatory	(true) rea	sistant h ilable. N	ypertension, <i>E</i> not evalua	CH control ted. WUCH	led hyper <i>N</i> white	rtension coat un	, ENRICA St	udy on Nut sistant hype	trition and	1 Cardic	ovascular Ris	k in Spain,	JAMP
attorial abolications		0	-													

^aTotal cholesterol

^bLDL cholesterol

^cPercentage of patients with dyslipidemia (taking statins and/or with LDL cholesterol >130 mg/dl)

Study	Clinic	Clinic SBP (mean)	-		Clinic	Clinic DBP (mean)	~		24-h S	24-h SBP (mean)			24-h l	24-h DBP (mean)		
	CH	CH WCURH ANRH	ANRH	ARH	СН	WCURH	ANRH	ARH	СН	WCURH	ANRH	ARH	CH	WCURH	ANRH	ARH
JAMP Study [20]	137	153	149	156	76	79	84	83	120	121	142	143	70	69	81	6L
Chieti-Pescara Study [21]	130	153	159	160	LL	87	89	88	118	122	140	143	69	70	LL	76
Rio de Janeiro Study [16]	NE	158	NE	173	NE	86	NE	94	NE	118	NE	146	NE	67	NE	84
Hygia Project Study [15]	124	154	154	160	74	86	88	86	116	120	139	142	68	68	80	LL
ENRICA-Seniors Study [13]	122	146	146	148	73	83	86	84	118	123	138	140	70	71	80	79
Aveiro Study [8, 19]	127 157	157	160	163	78	95	101	95	117	119	142	142	71	72	87	82

Cardiovascular Risk in Spain, JAMP Japan Ambulatory Blood Pressure Monitoring Prospective, NE not evaluated, SBP systolic blood pressure, WCURH white coat uncontrolled resistant

nypertension

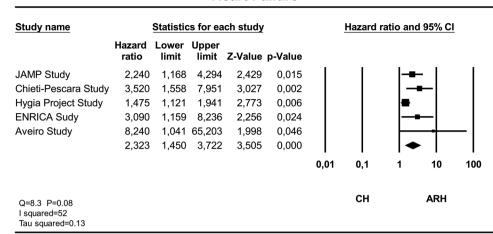
including main cardiovascular risk factors, and some of them used additional covariates. According to the Newcastle–Ottawa scale, all the included studies were of high quality (Supplementary Table 3).

Figure 2 (upper panel) gives the adjusted HR and 95% CI of the individual studies and of the overall analysis between ARH and CH. The overall adjusted HR was 2.32 (95% CI 1.45–3.72), P < 0.001, for ARH versus CH. The heterogeneity of the HR estimates across the studies was moderate $(I^2 = 52)$, though did not attain statistical significance (P = 0.08 for the O statistic). We tried to explore potential sources of the heterogeneity by subgroup meta-analysis or meta-regression by considering characteristic of patients with ARH that were homogeneously reported across the studies, that is, follow-up length, age, sex, body mass index, diabetes, previous events, ambulatory BP, percentage of patients with events, and event rate. None of the above mentioned factors was significantly associated with heterogeneity. However, sensitivity analysis - individual study removal one by one (Fig. 2, lower panel) showed that none of the studies had a significant influential effect on the overall estimate.

Figure 3 (upper panel) gives the adjusted HR and 95% CI of the individual studies and of the overall analysis between ARH and WCURH. The overall adjusted HR was 1.72 (95% CI 1.36–2.17), P < 0.001, for ARH versus WCURH. There was no heterogeneity across the studies ($l^2 = 0$; P = 0.6 for Q statistic). Sensitivity analysis (Fig. 3, lower panel) showed that none of the studies had a significant influential effect on the overall estimate.

Figure 4 (upper panel) gives the adjusted HR and 95% CI of the individual studies and of the overall analysis between ARH and ANRH. The overall adjusted HR was 2.11 (95% CI 1.40–3.17), P < 0.001, for ARH versus ANRH. The heterogeneity of the HR estimates across the studies was moderate ($I^2 = 53$), though did not attain statistical significance (P = 0.07 for the Q statistic). We tried to explore potential sources of the heterogeneity by subgroup meta-analysis or meta-regression by considering characteristic of patients with ARH that were homogeneously reported across the studies, as described in the comparison between ARH and CH. None of the above mentioned factors was significantly associated with heterogeneity. However, sensitivity analysis (Fig. 4, lower panel) showed that none of the studies had a significant influential effect on the overall estimate.

Generally, tests for funnel plot asymmetry are performed when ~10 studies are included in the meta-analysis, because when there are fewer studies the power of the tests is low to distinguish chance from real asymmetry. Thus, in the present study this analysis was not mandatory. However, for completeness, we explored for publication bias and smallstudy effect. In the comparison of ARH versus CH, ARH versus WCURH, and ARH versus ANRH, the Begg and Mazumdar test was always not significant, whereas Egger's Fig. 2 Forest plot showing the adjusted hazard ratio and 95% confidence interval (CI) between patients with ambulatory resistant hypertension (ARH) and those with controlled hypertension (CH) in the upper panel and sensitivity analysis (individual study removal) in the lower panel



Meta Analysis

Study name	S	tatistics	with stu	udy remo	ved			ratio (9		
	Point	Lower limit	Upper limit	Z-Value	p-Value		with s	tudy re	moved	
JAMP Study	2,548	1,312	4,949	2,761	0,006			-	⊩	
Chieti-Pescara Study	2,051	1,269	3,314	2,933	0,003				-	
Hygia Project Study	2,896	1,863	4,501	4,725	0,000			-1	∎-	
ENRICA Sudy	2,240	1,312	3,827	2,953	0,003			-	⊢	
Aveiro Study	2,142	1,372	3,346	3,349	0,001			-	-	
	2,323	1,450	3,722	3,505	0,000			_ ◀	▶	
						0,01	0,1	1	10	100
							сн		ARH	

Heart Failure

Heart Failure

Meta Analysis

test was significant (P < 0.05) in the comparison of ARH versus CH and versus ANRH, and it approached significance (P = 0.06) in the comparison of ARH versus WCURH. When we applied Duval and Tweedie's trim and fill method, in the comparison of ARH versus CH, ARH versus WCURH, and ARH versus ANRH, 2, 3, and 2 studies, respectively, appeared missing to the left side of the mean effect. In this context, the imputed point estimates were slightly lower (from 1.6 to 1.9) but remained significant (Supplementary Figure 1).

Discussion

This meta-analysis shows that the risk of HF is significantly 1.7 to 2.3-fold higher in patients with ARH than in those with CH, WCURH, and ANRH.

Regarding some comparisons a moderate heterogeneity was found. By using subgroup meta-analysis or metaregression we could not find variables that were able to explain the heterogeneity. However, sensitivity analyses demonstrated that none of the studies had a significant influential effect on the overall estimate. Moreover, when we evaluated the potential presence of publication bias and small-study effect and adjusted for missing studies by Duval and Tweedie's trim and fill method, the risk estimates were slightly lower (from 1.6 to 1.9) but remained significant.

Concerning potential mechanisms explaining our findings, it should be remarked that 24-h systolic BP was more than 20 mmHg higher in patients with ARH than in those with CH and WCURH and tended to be higher than in those with ANRH, and 24-h diastolic BP was about 10 mmHg higher in patients with ARH than in those with CH and WCURH. Moreover, as previously reported, other factors Fig. 3 Forest plot showing the adjusted hazard ratio and 95% confidence interval (CI) between patients with ambulatory resistant hypertension (ARH) and those with white coat uncontrolled resistant hypertension (WCURH) in the upper panel and sensitivity analysis (individual study removal) in the lower panel

Study name		Statistic	s for ea	ch study			Hazard ra	atio an	d 95% CI	
	Hazard ratio	Lower limit	••	Z-Value	p-Value					
JAMP Study	3,780	0,861	16,592	1,762	0,078			+	-+-	
Chieti-Pescara Study	2,700	1,191	6,123	2,378	0,017					
Rio de Janeiro Study	2,220	1,061	4,645	2,117	0,034			⊢	-	
Hygia Project Study	1,531	1,165	2,012	3,056	0,002			-		
ENRICA Study	1,900	0,621	5,811	1,125	0,260			+	-	
Aveiro Study	1,660	0,500	5,511	0,828	0,408			+-	-	
	1,720	1,364	2,167	4,592	0,000			•		
						0,01	0,1	1	10	100
Q=3.4 P=0.6 I squared=0 Tau squared=0							WCURH		ARH	

Heart Failure

Meta Analysis

Study name	S	tatistics	with stu	udy remo	ved		Hazard r	•	,	
	Point	Lower limit	Upper limit	Z-Value	p-Value		with stu	ıdy rer	noved	
JAMP Study	1,686	1,334	2,131	4,370	0,000					
Chieti-Pescara Study	1,654	1,299	2,105	4,086	0,000			-		
Rio de Janeiro Study	1,672	1,311	2,134	4,137	0,000					
Hygia Project Study	2,310	1,494	3,569	3,769	0,000			-∎	-	
ENRICA Study	1,712	1,351	2,169	4,455	0,000			-		
Aveiro Study	1,722	1,360	2,180	4,517	0,000					
	1,720	1,364	2,167	4,592	0,000			•		
						0,01	0,1	1	10	100
							WCURH		ARH	

Heart Failure

Meta Analysis

observed in ARH such as fluid retention, activation of the sympathetic, and renin–angiotensin–aldosterone systems, a more severe vascular damage, and undetermined features could contribute to explain our findings [1, 40].

To the best of our knowledge, this is the first meta-analysis specifically evaluating the risk of HF in patients with ARH when compared to other ambulatory BP phenotypes. The prevalence of both ARH [1–4] and HF [22, 23] is progressively increasing in the population, due to various factors including aging, and their burden on public health is projected to increase over the years. Thus, a further effort should be done in patients with ARH, who are already taking three or more drugs, to reduce BP and risk of HF. In this context, it has recently been shown that a reduction of 5 mmHg of systolic BP is associated with a 13% reduction in HF risk [41].

Guidelines [1, 42–44] suggest adding mineraloreceptor blockers, mainly spironolactone to patients with resistant hypertension. It reduces clinic BP to a greater extent than other drugs [45], reduces ambulatory BP [46, 47], and improves outcome in patients with apparently resistant hypertension and HF [48]. However, other antihypertensive drug classes may also be added when needed [1].

A new drug class, that is, gliflozines might have potential in the treatment of ARH for reducing HF occurrence and BP. In randomized trials, gliflozines in primary prevention reduced HF hospitalization by about 30% in diabetic subjects of whom more than 90% also had hypertension and were already receiving antihypertensive drugs [26–29]. In these studies [26–29], more than 80% of patients received angiotensin converting enzyme inhibitors or angiotensin receptor blockers, more than 40% received diuretics, more than 50% received beta blockers, and in 2 of them [26, 29] more than 30% received calcium channel blockers. Systolic BP was further reduced by 3–4 mmHg in patients treated with gliflozines [26–29]. In the Empagliflozin Cardiovascular Outcome Event Trial in Type 2 Diabetes Mellitus Meta Analysis

Fig. 4 Forest plot showing the adjusted hazard ratio and 95% confidence interval (CI) between patients with ambulatory resistant hypertension (ARH) and those with ambulatory nonresistant hypertension (ANRH) in the upper panel and sensitivity analysis (individual study removal) in the lower panel

	Statistic	s for ea	ich study			Hazard ra	atio an	d 95% Cl	
Hazard ratio	Lower limit	Upper limit	Z-Value	p-Value					
3,030	1,577	5,820	3,328	0,001			I –	■	1
1,650	0,961	2,833	1,816	0,069			_ -=-	-	
1,445	1,104	1,892	2,676	0,007			-		
3,890	1,428	10,596	2,657	0,008			-	-	
3,750	1,049	13,411	2,033	0,042					
2,110	1,402	3,174	3,582	0,000			◀	•	
					0,01	0,1	1	10	100
						ANRH		ARH	
	Hazard ratio 3,030 1,650 1,445 3,890 3,750	Hazard ratio Lower limit 3,030 1,577 1,650 0,961 1,445 1,104 3,890 1,428 3,750 1,049	Lower Upper imit limit 3,030 1,577 5,820 1,650 0,961 2,833 1,445 1,104 1,892 3,890 1,428 10,596 3,750 1,049 13,411	Lower limit Upper limit Z-Value 3,030 1,577 5,820 3,328 1,650 0,961 2,833 1,816 1,445 1,104 1,892 2,676 3,890 1,428 10,596 2,657 3,750 1,049 13,411 2,033	ratiolimitlimitZ-Valuep-Value3,0301,5775,8203,3280,0011,6500,9612,8331,8160,0691,4451,1041,8922,6760,0073,8901,42810,5962,6570,0083,7501,04913,4112,0330,042	Hazard ratio Lower limit Upper limit Z-Value p-Value 3,030 1,577 5,820 3,328 0,001 1,650 0,961 2,833 1,816 0,069 1,445 1,104 1,892 2,676 0,007 3,890 1,428 10,596 2,657 0,008 3,750 1,049 13,411 2,033 0,042 2,110 1,402 3,174 3,582 0,000	Hazard ratio Lower limit Upper limit Z-Value p-Value 3,030 1,577 5,820 3,328 0,001 1,650 0,961 2,833 1,816 0,069 1,445 1,104 1,892 2,676 0,007 3,890 1,428 10,596 2,657 0,008 3,750 1,049 13,411 2,033 0,042 2,110 1,402 3,174 3,582 0,000	Hazard Lower Upper imit limit Z-Value p-Value 3,030 1,577 5,820 3,328 0,001 1,650 0,961 2,833 1,816 0,069 1,445 1,104 1,892 2,676 0,007 3,890 1,428 10,596 2,657 0,008 3,750 1,049 13,411 2,033 0,042 2,110 1,402 3,174 3,582 0,000	Hazard ratio Lower limit Upper limit Z-Value p-Value 3,030 1,577 5,820 3,328 0,001 1,650 0,961 2,833 1,816 0,069 1,445 1,104 1,892 2,676 0,007 3,890 1,428 10,596 2,657 0,008 3,750 1,049 13,411 2,033 0,042 2,110 1,402 3,174 3,582 0,000 0,01 0,1 1 10

Heart Failure

			ŀ	leart F	ailure					
Study name	S	atistics	with st	udy remo	ved		Hazard	•	,	
	Point	Lower limit	Upper limit	Z-Value	p-Value		with st	udy rei	noved	
JAMP Study	1,869	1,235	2,829	2,956	0,003					
Chieti-Pescara Study	2,457	1,362	4,431	2,986	0,003			-	⊢	
Hygia Project Study	2,499	1,631	3,831	4,205	0,000				⊦	
ENRICA Study	1,902	1,282	2,824	3,191	0,001			-		
Aveiro Study	2,000	1,310	3,052	3,212	0,001			-	.	
	2,110	1,402	3,174	3,582	0,000			•	•	
						0,01	0,1	1	10	100
							ANRH		ARH	

Meta Analysis

Patients-Removing Excess Glucose Blood Pressure trial [30], empagliflozin reduced 24-h systolic BP (about 4 mmHg) irrespective of the number and type of antihypertensive drugs used. A further reduction of 24-h systolic BP (about 8 mmHg) was also observed in treated diabetic and hypertensive patients after adding empagliflozin in the SGLT2 inhibitor and Angiotensin Receptor Blocker Combination Therapy in Patients With Diabetes and Uncontrolled Nocturnal Hypertension study [31]. A preceding meta-analysis had shown that gliflozines are associated with a systolic BP reduction of about 4 mmHg when compared to placebo or active treatment [49]. Finally, in the Dapagliflozin Evaluation to Improve the Lives of Patients with Preserved Ejection Fraction Heart Failure trial, patients with apparently resistant hypertension showed the greatest reduction in the event rate with dapagliflozin (4.1/ 100 patient-years) when compared to non-resistant hypertension (2.7/100 patient-years) and controlled BP (0.8/100 patient-years) [50]. Thus, as gliflozines have a direct HFsuppressing effect (primary and secondary prevention) and further reduce BP load in individuals with/without diabetes and treated hypertension, this drug class appears a valuable tool to reduce HF burden in patients with ARH. This should be investigated in future trials.

Study limitations

The present study has some limitations. First, few ethnic groups could be evaluated, and the results cannot be extrapolated to all ethnicities. Second, we assessed general/ elderly treated hypertensive patients and our data cannot be extrapolated to other specific hypertensive populations, such as those with chronic kidney disease. Third, a similar set of covariates was used for adjustment in Cox multivariate analysis in each study but some of them included other covariates in the context of the specific study. Fourth, HF events were analyzed together without distinction between subtypes with preserved, mildly reduced, and reduced ejection fraction; in this context, future studies are needed to assess whether the impact of ARH on HF occurrence differs according to HF subtype. Our study also has some strengths. First, the same method, that is, ambulatory BP monitoring was used to detect out-of-office BP. Second, the same thresholds and criteria were used to define ARH and other ambulatory BP phenotypes. Third, a quite large sample size and number of HF events were included.

Conclusions

This meta-analysis shows that treated hypertensive patients with ARH are at approximately twice the risk of developing HF than other ambulatory BP phenotypes. Therefore, every attempt should be done to identify this condition, which is increasing over time, and to find the best management for reducing HF occurrence. The addition to the established treatment strategy of new drugs that are successful in directly preventing HF and in reducing BP, such as gliflozines, may be a promising approach to mitigate the burden of HF in patients with ARH. In this context, future studies evaluating this therapeutic strategy should be performed.

Data availability

The data that support the findings of the present study are available from the authors upon reasonable request.

Funding GFS and CRLC are supported by grants from the Conselho Nacional de Desenvolvimento Científico e Tecnológico (CNPq, Brazil; grants number 304069/2019-1 and 303492/2019-8) and from the Fundação Carlos Chagas Filho de Amparo a Pesquisa do Estado do Rio de Janeiro (FAPERJ, Brazil; grants number E-26/202.807/2017 and E-26/202.535/2019). JRB and MSM are supported by Fondo de Investigación Sanitaria (FIS) grant 22/1164 (Instituto de Salud Carlos III and FEDER/FSE). The other authors have no source of funding.

Compliance with ethical standards

Ethical approval Original studies were approved by the local institutional review committees and all subjects gave informed consent.

Conflict of interest RCH, AM, and JRF have shares of Circadian Ambulatory Technology & Diagnostics (CAT&D), a technology-based company developed by and in partnership with the Universidade de Vigo. The other authors have no conflict of interest.

Publisher's note Springer Nature remains neutral with regard to jurisdictional claims in published maps and institutional affiliations.

Open Access This article is licensed under a Creative Commons Attribution 4.0 International License, which permits use, sharing, adaptation, distribution and reproduction in any medium or format, as long as you give appropriate credit to the original author(s) and the source, provide a link to the Creative Commons licence, and indicate if changes were made. The images or other third party material in this article are included in the article's Creative Commons licence, unless indicated otherwise in a credit line to the material. If material is not included in the article's Creative Commons licence and your intended use is not permitted by statutory regulation or exceeds the permitted use, you will need to obtain permission directly from the copyright holder. To view a copy of this licence, visit http://creativecommons.org/licenses/by/4.0/.

References

- Mancia G, Kreutz R, Brunström M, Burnier M, Grassi G, Januszewicz A, et al. 2023 ESH Guidelines for the management of arterial hypertension The Task Force for the management of arterial hypertension of the European Society of Hypertension: Endorsed by the International Society of Hypertension (ISH) and the European Renal Association (ERA). J Hypertens. 2023;41:1874–2071.
- Judd E, Calhoun DA. Apparent and true resistant hypertension: definition, prevalence and outcomes. J Hum Hypertens. 2014;28: 463–8.
- Armario P, Calhoun DA, Oliveras A, Blanch P, Vinyoles E, Banegas JR, et al. Prevalence and clinical characteristics of refractory hypertension. J Am Heart Assoc. 2017;6:e007365.
- Noubiap JJ, Nansseu JR, Nyaga UF, Sime PS, Francis I, Bigna JJ. Global prevalence of resistant hypertension: a meta-analysis of data from 3.2 million patients. Heart. 2019;105:98–105.
- Pierdomenico SD, Lapenna D, Bucci A, Di Tommaso R, Di Mascio R, Manente BM, et al. Cardiovascular outcome in treated hypertensive patients with responder, masked, false resistant, and true resistant hypertension. Am J Hypertens. 2005;18:1422–8.
- Salles GF, Cardoso CR, Muxfeldt ES. Prognostic influence of office and ambulatory blood pressures in resistant hypertension. Arch Intern Med. 2008;168:2340–6.
- Muxfeldt ES, Cardoso CR, Salles GF. Prognostic value of nocturnal blood pressure reduction in resistant hypertension. Arch Intern Med. 2009;169:874–80.
- Mesquita-Bastos J, Bertoquini S, Polónia J. Cardiovascular prognostic value of ambulatory blood pressure monitoring in a Portuguese hypertensive population followed up for 8.2 years. Blood Press Monit. 2010;15:240–6.
- de la Sierra A, Segura J, Banegas JR, Gorostidi M, de la Cruz JJ, Armario P, et al. Clinical features of 8295 patients with resistant hypertension classified on the basis of ambulatory blood pressure monitoring. Hypertension. 2011;57:898–902.
- De Nicola L, Gabbai FB, Agarwal R, Chiodini P, Borrelli S, Bellizzi V, et al. Prevalence and prognostic role of resistant hypertension in chronic kidney disease patients. J Am Coll Cardiol. 2013;61:2461–7.
- Ayala DE, Hermida RC, Mojón A, Fernández JR. Cardiovascular risk of resistant hypertension: dependence on treatment-time regimen of blood pressure-lowering medications. Chronobiol Int. 2013;30:340–52.
- Hermida RC, Ayala DE, Ríos MT, Fernández JR, Mojón A, Smolensky MH. Around-the-clock ambulatory blood pressure monitoring is required to properly diagnose resistant hypertension and assess associated vascular risk. Curr Hypertens Rep. 2014;16:445.
- Gijón-Conde T, Graciani A, López-García E, Guallar-Castillón P, Rodríguez-Artalejo F, Banegas JR. Impact of ambulatory blood pressure monitoring on control of untreated, undertreated, and resistant hypertension in older people in Spain. J Am Med Dir Assoc. 2015;16:668–73.
- Cardoso CR, Salles GF. Prognostic importance of ambulatory blood pressure monitoring in resistant hypertension: is it all that matters? Curr Hypertens Rep. 2016;18:85.

- Hermida RC, Crespo JJ, Otero A, Domínguez-Sardiña M, Moyá A, Ríos MT, Hygia Project Investigators, et al. Asleep blood pressure: significant prognostic marker of vascular risk and therapeutic target for prevention. Eur Heart J. 2018;39:4159–71.
- Cardoso CRL, Salles GC, Salles GF. Prognostic importance of ontreatment clinic and ambulatory blood pressures in resistant hypertension: a cohort study. Hypertension. 2020;75:1184–94.
- Cardoso CRL, Salles GF. Associations between achieved ambulatory blood pressures and its changes with adverse outcomes in resistant hypertension: was there a J-curve for ambulatory blood pressures? Hypertension. 2021;77:1895–905.
- Coccina F, Pierdomenico AM, Cuccurullo C, Pizzicannella J, Guagnano MT, Renda G, et al. Prognostic value of non-resistant and resistant masked uncontrolled hypertension detected by ambulatory blood pressure monitoring. J Clin Hypertens. 2022;24:591–7.
- Mesquita Bastos J, Ferraz L, Pereira FG, Lopes S. Systolic blood pressure and pulse pressure are predictors of future cardiovascular events in patients with true resistant hypertension. Diagnostics. 2023;13:1817.
- Kario K, Hoshide S, Narita K, Okawara Y, Kanegae H, Investigators' network. Cardiovascular prognosis in drug-resistant hypertension stratified by 24-hour ambulatory blood pressure: the JAMP Study. Hypertension. 2021;78:1781–90.
- Coccina F, Pierdomenico AM, Cuccurullo C, Pizzicannella J, Trubiani O, Pierdomenico SD. Ambulatory resistant hypertension and risk of heart failure in the elderly. Diagnostics. 2023;13:1631.
- 22. Roger VL. Epidemiology of heart failure. Circ Res. 2013;113:646–59.
- 23. McDonagh TA, Metra M, Adamo M, Gardner RS, Baumbach A, Böhm M, ESC Scientific Document Group, et al. 2021 ESC Guidelines for the diagnosis and treatment of acute and chronic heart failure. Eur Heart J. 2021;42:3599–726.
- McMurray JJ, Stewart S. Epidemiology, aetiology, and prognosis of heart failure. Heart. 2000;83:596–602.
- Dunlay SM, Weston SA, Jacobsen SJ, Roger VL. Risk factors for heart failure: a population-based case-control study. Am J Med. 2009;122:1023–8.
- Zinman B, Wanner C, Lachin JM, Fitchett D, Bluhmki E, Hantel S, EMPA-REG OUTCOME Investigators, et al. Empagliflozin, cardiovascular outcomes, and mortality in type 2 diabetes. N Engl J Med. 2015;373:2117–28.
- Neal B, Perkovic V, Mahaffey KW, de Zeeuw D, Fulcher G, Erondu N, CANVAS Program Collaborative Group, et al. Canagliflozin and cardiovascular and renal events in type 2 diabetes. N Engl J Med. 2017;377:644–57.
- Wiviott SD, Raz I, Bonaca MP, Mosenzon O, Kato ET, Cahn A, DECLARE–TIMI 58 Investigators, et al. Dapagliflozin and cardiovascular outcomes in type 2 diabetes. N Engl J Med. 2019;380:347–57.
- Cannon CP, Pratley R, Dagogo-Jack S, Mancuso J, Huyck S, Masiukiewicz U, VERTIS CV Investigators, et al. Cardiovascular outcomes with ertugliflozin in type 2 diabetes. N Engl J Med. 2020;383:1425–35.
- 30. Mancia G, Cannon CP, Tikkanen I, Zeller C, Ley L, Woerle HJ, et al. Impact of empagliflozin on blood pressure in patients with type 2 diabetes mellitus and hypertension by background anti-hypertensive medication. Hypertension. 2016;68:1355–64.
- 31. Kario K, Okada K, Kato M, Nishizawa M, Yoshida T, Asano T, et al. 24-hour blood pressure lowering effect of an SGLT-2 inhibitor in patients with diabetes and uncontrolled nocturnal hypertension: results from the randomized, placebo-controlled SACRA study. Circulation. 2019;139:2089–97.
- 32. Stroup DF, Berlin JA, Morton SC, Olkin I, Williamson GD, Rennie D, et al. Meta-analysis of observational studies in epidemiology: a proposal for reporting. Meta-analysis Of Observational Studies in Epidemiology (MOOSE) group. JAMA. 2000;283:2008–12.

- Wells G, Shea B, O'Connell D, Peterson J, Welch V, Losos M, et al. The Newcastle-Ottawa Scale (NOS) for assessing the quality of nonrandomised studies in meta-analyses. 2012. http://www. ohri.ca/programs/clinical_epidemiology/oxford.asp.
- Egger M, Smith GD, Phillips AN. Meta-analysis: principles and procedures. BMJ. 1997;315:1533–7.
- Higgins JPT, Thompson SG, Deeks JJ, Altman DG. Measuring inconsistency in meta-analyses. BMJ. 2003;327:557–60.
- Thompson SG, Higgins JP. How should meta-regression analyses be undertaken and interpreted? Stat Med. 2002;21:1559–73.
- Begg CB, Mazumdar M. Operating characteristics of a rank correlation test for publication bias. Biometrics. 1994;50:1088–101.
- Egger M, Smith GD, Schneider M, Minder C. Bias in metaanalysis detected by a simple, graphical test. BMJ. 1997;315:629–34.
- Duval S, Tweedie R. Trim and fill: a simple funnel-plot-based method of testing and adjusting for publication bias in metaanalysis. Biometrics. 2000;56:455–63.
- Oliveras A, de la Sierra A. Resistant hypertension: patient characteristics, risk factors, co-morbidities and outcomes. J Hum Hypertens. 2014;28:213–7.
- 41. Blood Pressure Lowering Treatment Trialists' Collaboration. Pharmacological blood pressure lowering for primary and secondary prevention of cardiovascular disease across different levels of blood pressure: an individual participant-level data metaanalysis. Lancet. 2021;397:1625–36.
- 42. Whelton PK, Carey RM, Aronow WS, Casey DE Jr, Collins KJ, Dennison Himmelfarb C, et al. 2017 ACC/AHA/AAPA/ABC/ ACPM/AGS/APhA/ASH/ASPC/NMA/PCNA guideline for the prevention, detection, evaluation, and management of high blood pressure in adults: a report of the American College of Cardiology/American Heart Association Task Force on Clinical Practice Guidelines. Hypertension. 2018;71:e13–e115.
- Unger T, Borghi C, Charchar F, Khan NA, Poulter NR, Prabhakaran D, et al. 2020 International Society of Hypertension Global Hypertension Practice Guidelines. Hypertension. 2020;75:1334–57.
- 44. Umemura S, Arima H, Arima S, Asayama K, Dohi Y, Hirooka Y, et al. The Japanese Society of Hypertension Guidelines for the Management of Hypertension (JSH 2019). Hypertens Res. 2019;42:1235–481.
- 45. Williams B, MacDonald TM, Morant S, Webb DJ, Sever P, McInnes G, British Hypertension Society's PATHWAY Studies Group, et al. Spironolactone versus placebo, bisoprolol, and doxazosin to determine the optimal treatment for drug-resistant hypertension (PATHWAY-2): a randomised, double-blind, crossover trial. Lancet. 2015;386:2059–68.
- Wang C, Xiong B, Huang J. Efficacy and safety of spironolactone in patients with resistant hypertension: a meta-analysis of randomised controlled trials. Heart Lung Circ. 2016;25:1021–30.
- Chen C, Zhu XY, Li D, Lin Q, Zhou K. Clinical efficacy and safety of spironolactone in patients with resistant hypertension: a systematic review and meta-analysis. Medicine. 2020;99:e21694.
- Tsujimoto T, Kajio H. Spironolactone use and improved outcomes in patients with heart failure with preserved ejection fraction with resistant hypertension. J Am Heart Assoc. 2020;9:e018827.
- Vasilakou D, Karagiannis T, Athanasiadou E, Mainou M, Liakos A, Bekiari E, et al. Sodium-glucose cotransporter 2 inhibitors for type 2 diabetes: a systematic review and meta-analysis. Ann Intern Med. 2013;159:262–74.
- Ostrominski JW, Vaduganathan M, Selvaraj S, Claggett BL, Miao ZM, Desai AS, et al. Dapagliflozin and apparent treatmentresistant hypertension in heart failure with mildly reduced or preserved ejection fraction: The DELIVER Trial. Circulation. 2023. https://doi.org/10.1161/CIRCULATIONAHA.123.065254.