www.neuropsychopharmacology.org

The GABA_B Receptor-Positive Modulator GS39783 and the GABA_B Receptor Agonist Baclofen Attenuate the Reward-Facilitating Effects of Cocaine: Intracranial Self-Stimulation Studies in the Rat

David A Slattery¹, Athina Markou², Wolfgang Froestl¹ and John F Cryan^{*,1}

¹ Psychiatry Program, Neuroscience Research, Novartis Institutes for BioMedical Research, Novartis Pharma AG, Basel, Switzerland; ²Department of Neuropharmacology, The Scripps Research Institute, La Jolla, CA, USA

There is an increasing interest in the development of nondopaminergic pharmacotherapies for cocaine abuse. Emerging preclinical and clinical data with the metabotropic GABA_B receptor agonist baclofen support a role for the modulation of GABA_B receptors in the treatment of drug addiction. Nevertheless, the muscle relaxant, hypothermic, and sedative properties of baclofen somewhat limit its widespread potential therapeutic utility. Recently, positive modulators of the GABA_B receptor such as GS39783 (*N*,*N'*-dicyclopentyl-2-methylsulfanyl-5-nitro-pyrimidine-4,6-diamine) have been identified. These positive modulators enhance the effects of GABA (γ -aminobutyric acid) through actions at an allosteric site and are devoid of intrinsic agonistic efficacy. The aim of the present study was to assess the ability of the novel GABA_B-positive modulator GS39873 or baclofen to modulate the behavioral effects of cocaine. Drugs of abuse such as cocaine lower brain reward thresholds obtained using intracranial self-stimulation (ICSS). We demonstrate here that GS39783 had no intrinsic effects on ICSS reward thresholds (10–100 mg/kg p.o.) in rats, whereas the full GABA_B receptor agonist baclofen (2.5–5 mg/kg p.o.) dose dependently elevated thresholds. Moreover, both GS39783 and baclofen attenuated the threshold lowering effect of cocaine administration (10 mg/kg intraperitoneally) in a dose-related manner. These data strongly suggest that activation of GABA_B receptors attenuates the rewarding effects of acute cocaine. Therefore, GABA_B-positive modulation may represent a novel therapeutic strategy for the treatment of cocaine dependence and possibly other drugs of abuse without the side effects of full GABA_B receptor agonists.

Neuropsychopharmacology (2005) 30, 2065–2072. doi:10.1038/sj.npp.1300734; published online 20 April 2005

Keywords: intracranial self-stimulation; reward; GABA_B; GS39783; cocaine; baclofen

INTRODUCTION

 γ -Aminobutyric acid (GABA) is the main inhibitory neurotransmitter in the brain, where it acts on two receptor classes: ionotropic GABA_A and GABA_C receptors and metabotropic GABA_B receptors. Despite the identification of GABA_B receptors over 20 years ago (Bowery *et al*, 1980), the molecular identity of this receptor has only recently been elucidated (Kaupmann *et al*, 1997). GABA_B receptors form heterodimers comprised of GABA_{B(1)}, of which there are at least two known functional splice variants, GABA_{B(1a)} and $GABA_{B(1b)}$, and $GABA_{B(2)}$ subunits, both of which are necessary for formation of functionally active receptors (Calver *et al*, 2002; but see, Gassmann *et al*, 2004). $GABA_B$ receptors are located both pre- and postsynaptically where they modulate, both neurotransmitter release and inhibitory postsynaptic potentials, respectively. Additionally, they function as heteroreceptors on dopamine and glutamate terminals (for a review, see Bettler *et al*, 2004).

Since Roberts and colleagues (1996) first demonstrated that the prototypical GABA_B receptor agonist baclofen attenuated cocaine self-administration in rats, there has been accumulating evidence from both preclinical and clinical studies that GABA_B receptors may play a key role in drug dependence (Brebner *et al*, 2002a; Cryan *et al*, 2003b). Specifically, GABA_B receptor activation via baclofen or other agonists attenuates many of the neurochemical and behavioral effects elicited by drugs of abuse. Baclofen administration reduces self-administration of *d*-amphetmaine (Brebner *et al*, 2005), nicotine (Fattore

^{*}Correspondence: Dr JF Cryan, Psychiatry Program, Neuroscience Research, Novartis Institutes for BioMedical Research, WSJ 386.344, Novartis Pharma AG, Basel CH-4002, Switzerland, Tel: +41 61 3247489, Fax: +41 61 3244502, E-mail: john_f.cryan@novartis.com Received 21 January 2005; revised 24 February 2005; accepted 28 February 2005

Online publication: 3 March 2005 at http://www.acnp.org/citations/ Npp03030505057/default.pdf

et al, 2002; Paterson et al, 2004a, b), heroin (Xi and Stein, 1999; Di Ciano and Everitt, 2003) alcohol (Colombo et al, 2002), and cocaine (Roberts et al, 1996; Brebner et al, 2000, 2002b).

Preliminary clinical studies have demonstrated that administration of baclofen reduces craving for both cocaine and alcohol in addicted patients (Ling *et al*, 1998; Addolorato *et al*, 2002; Shoptaw *et al*, 2003). Additionally, baclofen has been reported to attenuate the activation of limbic brain regions induced by cocaine-associated cues in human neuroimaging studies (Brebner *et al*, 2002a). However, the muscle relaxant, hypothermic, and sedative properties of baclofen may limit its widespread utility in both preclinical and clinical testing (Wang *et al*, 2002; Cryan *et al*, 2004; Lobina *et al*, 2005; Jacobson and Cryan, 2005).

Allosteric-positive modulation of metabotropic receptors is a newly identified phenomenon, providing novel means for the pharmacological manipulation of G-protein-coupled receptors acting at a site apart from the orthosteric binding region of the receptor protein (Soudijn et al, 2002; Jensen and Spalding, 2004). The GABA_B receptor-positive modulator GS39783 (N,N'-dicyclopentyl-2-methylsulfanyl-5-nitro-pyrimidine-4,6-diamine) has recently been identified and characterized in vitro (Urwyler et al, 2003). GS39783 potentiates both the potency and maximal efficacy of GABA-stimulated guanosine 5'-O-(3-[³⁵S]thio)triphosphate ($[^{35}S]$ GTP γ S) binding to membranes from a GABA_{B(1b/2)}expressing Chinese hamster ovary cell line, but does not stimulate [35S]GTPyS binding itself. Potentiation of GABAB receptor responses by GS39783 is also observed using native GABA_B receptor preparations from rat brain. Such properties suggest that allosteric modulators may offer a number of potential pharmacological improvements over the use of conventional agonists as has been demonstrated for modulators acting at ligand-gated ion channel. In the case of GABA_A receptors, such modulation has been therapeutically utilized with the benzodiazepines, which amplify the action of the endogenous neurotransmitter GABA. Indeed, we have recently shown that GS39783 does not elicit the side effects associated with baclofen when administered in vivo (Cryan et al, 2004). Thus, they represent a novel tool with which to study the role of GABA_B receptors in behaviors relevant to drug dependence. In this vein, it has recently been shown that GS39783 administration attenuated cocaine self-administration in the rat (Smith et al, 2004).

Electrical intracranial self-stimulation (ICSS) of some brain sites is very rewarding for laboratory animals (Olds and Milner, 1954; Markou and Koob, 1993). The high reward value of ICSS has led to the hypothesis that ICSS directly activates the same neuronal circuits that are activated by natural reinforcers, and thus, provides a direct measure of brain reward function (eg Phillips *et al*, 1989; Wise *et al*, 1992). Therefore, the use of the ICSS procedure provides a unique opportunity to study the neurobiology of reward and motivation. As ICSS directly activates the brain reward pathways, there is no satiation, tolerance, or sensitization to its rewarding effects (Phillips and Fibiger, 1989; Markou and Koob, 1991; Markou and Koob, 1993). Thus, a major advantage of this procedure is that it provides a quantitative measure of reward (brain reward thresholds measured in μ A) that is extremely stable over periods of months under baseline conditions (see Phillips and Fibiger, 1989; Wise *et al*, 1992; Markou and Koob, 1993; Kornetsky, 2004). All drugs of abuse, including cocaine, lower intracranial self-stimulation reward thresholds, which is hypothesized to reflect the euphorigenic effects of these drugs (Markou and Koob, 1991). Thus, the ICSS paradigm represents a highly robust and sensitive technique to assess quantitatively the magnitude of experimental manipulations on brain reward function. Therefore, the aim of the present study was to assess the effects of the novel GABA_B receptorpositive modulator GS39873 or the GABA_B receptor agonist baclofen to modulate the threshold lowering effect of acute cocaine on ICSS behavior.

MATERIALS AND METHODS

Animals

Male Sprague–Dawley rats (Charles River, France) weighing between 300–350 g at the time of surgery were used in these studies. The animals were housed in pairs and maintained on a 12-h light:dark cycle (lights on 06:00) in a temperaturecontrolled colony (22–24°C). The animals had free access to food and water. Animals were allowed to habituate for at least 4 days before surgery. All experimental procedures were subject to institutional review and conducted in accordance with the Veterinary Authority of Basel-Stadt, Switzerland.

ICSS Electrode Implantation

Rats were anesthetized with an isoflurane-oxygen vapor mixture (1-3% isoflurane, oxygen flow rate 450-500 CCM) and secured in a stereotaxic frame (TSE Systems). The rats were prepared with a stainless-steel bipolar electrode with a diameter of 0.25 mm (MS303/2, Plastics One) cut to 11 mm in length, into the medial forebrain bundle at the level of the posterior lateral hypothalamus (AP -0.5 mm from bregma; ML \pm 1.7 mm; DV -8.3 mm from dura with the incisor bar at +5 mm above the interaural line). The electrode was anchored to four stainless-steel skull screws (Plastics One) using dental acrylic. Animals were allowed to recover for at least 7 days before undergoing ICSS training.

ICSS Apparatus

The experimental apparatus consisted of eight Plexiglas chambers $(30.5 \times 30 \times 17 \text{ cm}^3)$; Med Associates Inc.) encased in Coulomb sound-attenuated boxes. The chamber consisted of a stainless-steel grid floor and a metal wheel manipulandum located on one of the shorter walls, which required a 0.2 N force to rotate it a quarter turn. Optical sensors determined when the wheel rotated 90°. Gold-contact swivel commutators (SL2C two-channel commutator; Plastics One) and bipolar leads (305–305 TT(CS), Plastics One) connected the animals to a constant current stimulator (Stimtek 1200, San Diego Instruments, San Diego, CA), which in turn was controlled via a DOS-based custom-made program ran from a PC. The stimulation parameters, data collection, and all programming functions were controlled by the computer program.

ICSS Procedure

The ICSS procedure was carried out in the light phase as described previously (Cryan et al, 2003a, c), which is a version of that originally developed by Kornetsky and Esposito (1981) and modified by Markou and Koob (1992). Briefly, rats were trained to rotate the wheel manipulandum on a fixed ratio 1 schedule of reinforcement to obtain 500 ms trains of electrical stimulation. Rectangular cathodal pulses (0.1 ms) at 50, 100, or 200 Hz frequencies were utilized throughout experimentation. All rats first were tested at the 100 Hz frequency, and if the current level at which they responded was below 80 μ A or above 240 μ A and unstable, then testing on the 50 or 200 Hz frequency, respectively, was initiated. After training to respond on the fixed ratio 1 schedule of reinforcement, rats were trained gradually on the discrete-trial procedure. In this procedure, rats received a noncontingent electrical stimulus and had 7.5 s to turn the wheel one-quarter of a rotation to receive another stimulus identical to the first. The response latency was defined as the time interval between the onset of the noncontingent stimulus and a positive response. The response latency for each test session was the average response latency on all trials, which resulted in a positive response. After a response or the 7.5 s period, the intertrial interval followed, which had an average duration of 10 s and varied randomly from 7.5 to 12.5 s. During a 2 s period immediately after a positive response, any further responses were recorded as extra responses and had no scheduled consequences. Quarter turns during the time-out period were counted as time-out responses and resulted in a delay of 12.5 s before the onset of the next trial. To determine the threshold, current intensities were varied according to the psychophysical method of limits and presented in alternating descending and ascending series (two of each) in $5 \mu A$ current intensity steps, with three consecutive trials at each step. The series was terminated by the occurrence of either 15 stimulus steps in one ascending or descending series, two consecutive sets of trials in which two of three responses were negative in a descending series, or two consecutive sets of trials in which two of three responses were positive in an ascending series. The current threshold for an ascending series was defined as the stimulus intensity half-way between the level at which the subject failed to respond on two or more of the three trials at a current intensity step and the level at which the subject responded positively on two or more of the three trials at two consecutive current intensity sets. The current threshold for a descending series was the reverse of that for an ascending series. The mean of the four current thresholds was defined as the current threshold for the subject. The ICSS session duration was approximately 30 min. After 2-4 weeks, this threshold is generally stable (less than 10% standard deviation during 5 consecutive testing days), at which time the experimental manipulations could begin.

Experimental Protocol

The drug combinations were administered using a withinsubject counterbalanced design, whereby each animal received the drug combinations in a different order to ensure that the response was not due to the sequence of



administration, while ensuring that each drug dose occurred in all possible positions in the order. Each subject required 3-day stable baselines (less than 10% standard deviation from the previous 3 days) between and before each drug injection. In this manner, each subject was administered vehicle (0.5% methylcellulose), GS39783 (10, 30, or 100 mg/kg) or baclofen (2.5 or 5 mg/kg) p.o. (2 ml/kg) 1 h prior to the ICSS trial session. Then, 10 min before the start of the ICSS trial, the subjects received either vehicle (0.9% NaCl) or cocaine hydrochloride (10 mg/kg) intraperitoneally (i.p.) (1 ml/kg). Doses of baclofen were selected based on previous studies showing baclofen reduced selfadministration of cocaine in this dose range. GS39783 has been extensively characterized behaviorally in our laboratories (Cryan et al, 2004; Mombereau et al, 2004; Slattery et al, 2005) and the dose range selected was equal and above that which was behaviorally active in anxiety (0.1-30 mg/kg)and self-administration (3-30 mg/kg) models (Smith et al, 2004). Both GS39783 and baclofen were synthesized by Novartis Pharma AG (Basel).

Data Analyses

Data represent mean \pm SEM percentage change in currentintensity threshold or latency time compared with the previous 3-day mean current-intensity or latency time. Two rats did not respond after pretreatment with the highest dose of baclofen (5 mg/kg): one in the saline group and one in the cocaine group. These data points were not included in the statistical analyses for the respective groups. Data were analyzed using a two-way repeated measures (RM) ANOVA. Any overall statistical differences, which were set at P < 0.05, were further analyzed using Fisher's *post hoc* interaction tests. All data were analyzed using SigmaStat v2.03.

RESULTS

Effect of GS39783 or Baclofen Treatment on ICSS Reward Thresholds

Two-way RM ANOVA on percent change from the previous 3-day baseline revealed effects of pretreatment (F(5, 105) = 11.17; p < 0.001) and treatment (F(1, 22) = 101.00; p < 0.001), but no significant pretreatment × treatment interaction (F(5, 105) = 0.39; p = 0.851).

Post hoc analyses showed that neither GS39783 at any dose tested (10, 30, or 100 mg/kg) nor the lower dose of baclofen (2.5 mg/kg) affected baseline ICSS thresholds (p > 0.05; Figure 1). However, the highest dose of baclofen tested (5 mg/kg) significantly elevated ICSS thresholds (p < 0.001; Figure 1). Cocaine treatment resulted in a significant lowering of brain reward thresholds similar to previous findings (Markou and Koob, 1992). Post hoc analyses revealed that GS39783 (30–100 mg/kg) dose dependently attenuated the threshold lowering effect of cocaine (Figure 1). Both doses of baclofen employed in the present study also attenuated the threshold lowering effect of cocaine (2.5 mg/kg, p < 0.05; 5 mg/kg, p < 0.001: Figure 1), whereas only the highest baclofen dose tested significantly increased baseline ICSS threshold responses.

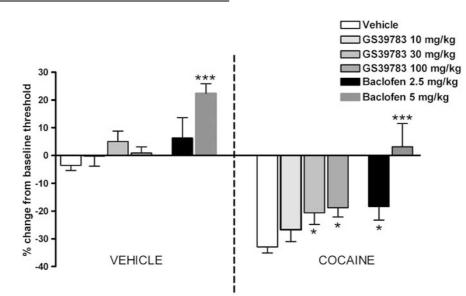


Figure I Effects of GS39783 or baclofen administration on ICSS reward thresholds alone and on the threshold lowering effect of cocaine. Pretreatment with GS39783 (10–100 mg/kg p.o. – 1 h) had no intrinsic effect on ICSS thresholds in the saline treatment group (p > 0.05). Contrastingly, pretreatment with baclofen (2.5 or 5 mg/kg p.o. – 1 h) dose dependently elevated reward thresholds. Cocaine administration (10 mg/kg i.p. – 10 min) alone significantly lowered ICSS thresholds, an effect which was dose dependently attenuated by pretreatment with either GS39783 or baclofen. There was no significant pretreatment x treatment interaction (p > 0.05) Data represent mean % change from previous 3-day threshold baseline \pm SEM (n = 8-9). Two-way RM ANOVA followed by Fisher's *post hoc* test was performed. *p < 0.05 and ***p < 0.001 compared with relevant treatment group.

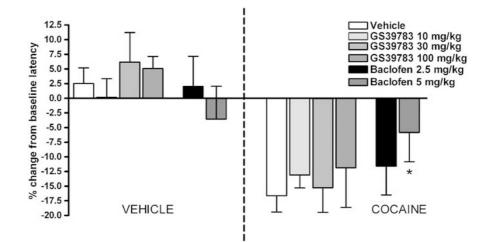


Figure 2 Effects of GS39783 or baclofen administration on ICSS response latencies alone and in the presence of cocaine. There was no significant effect of pretreatment (vehicle, GS39783, or baclofen) (p > 0.05) or pretreatment × treatment (cocaine or vehicle) interaction (p > 0.05). There was a significant effect of treatment on response latencies (p < 0.001). *Post hoc* analyses revealed significant differences between all pretreatment groups followed by vehicle or cocaine treatment, with the exception of the dose of 5 mg/kg baclofen (p < 0.05) Data represent mean % change from previous 3-day response latency baseline \pm SEM (n = 8-9). Two-way RM ANOVA followed by Fisher's *post hoc* test was performed. *p < 0.05 and compared with relevant treatment group.

Effect of GS39783 or Baclofen Treatment on ICSS Latencies

dose of baclofen in the cocaine treatment groups compared with saline administration (Figure 2).

Two-way RM ANOVA revealed effects of treatment (cocaine *vs* vehicle: F(1, 22) = 24.8, p < 0.001) on response latency, but no effect of pretreatment (F(5, 105) = 0.274, p = 0.925) or pretreatment × treatment interaction (F(5, 105) = 1.66, p = 0.167). *Post hoc* analyses showed significant decreases in response latency for all GS39783 doses examined and the 2.5 mg/kg dose of baclofen, but not after the highest 5 mg/kg

Verification of Electrode Placement

Histological staining of cryostat-cut rat brain sections demonstrated that the electrode tips were located in the lateral hypothalamus of the animals used in the present study (see Figure 3 for a schematic representation of the

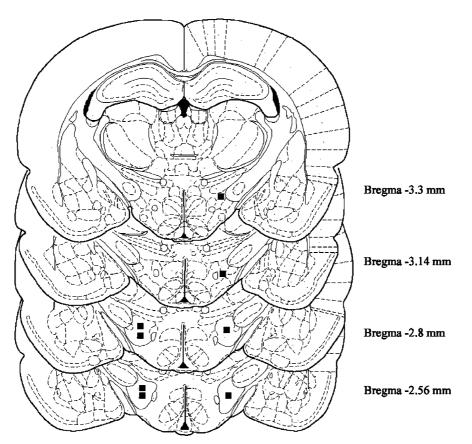


Figure 3 Schematic representation of the location of electrode tips. (I represents the location of the electrode tips). Diagrams were drawn using Paxinos and Watson (1986) stereotaxic brain atlas maps. The electrode placement of one animal could not be determined due to a histological error.

placement sites). The placement of one electrode tip could not be conclusively verified due to a histological error.

DISCUSSION

The results of the present study demonstrate that $GABA_B$ receptor activation attenuates the acute rewarding effects of cocaine as assessed using the ICSS paradigm. Both the full $GABA_B$ receptor agonist baclofen and the novel positive allosteric receptor modulator GS39783 attenuated the threshold lowering effect of systemic cocaine administration in a dose-related manner. Furthermore, we demonstrated that baclofen administration alone elevated reward thresholds, whereas the positive modulator did not have any intrinsic effect on ICSS reward thresholds.

Utilizing the discrete-trial ICSS procedure, we demonstrate that systemic baclofen administration elevated brain reward thresholds (Figure 1). This is in agreement with a previous study employing a rate-shift ICSS reward protocol, which demonstrated that baclofen increased the current required to obtain 25 lever presses in 1 min (Willick and Kokkinidis, 1995). Taken together, these results suggest that activation of the GABA_B receptor with a full agonist diminishes the rewarding effects of ICSS. Further, CGP44532, another selective GABA_B receptor agonist, also elevates ICSS thresholds (Macey *et al*, 2001; but see, Dobrovitsky *et al*, 2002). Interestingly, it has been demonstrated that intraventral tegmental area (intra-VTA) (Xi and Stein, 1999) but not systemic (Fadda *et al*, 2003) baclofen administration decreased dopamine release in the nucleus accumbens. As ICSS responding is correlated with dopamine levels in this region (Garris *et al*, 1997), it is plausible in the present study that GABA_B-mediated reduction in dopamine may underlie the elevation of ICSS thresholds.

Recent characterization of a novel $GABA_B$ receptorpositive allosteric modulator, which is devoid of the side effects of full receptor agonists, even at high doses (Cryan *et al*, 2004) has provided a new tool for assessing the GABA_B system *in vivo*. In the present study, we demonstrate that GS39783 had no intrinsic effect on ICSS thresholds at any dose examined (Figure 1). The observations that GS39783, in contrast to baclofen, does not alter baseline ICSS responding is in agreement with the lack of effects in other behavioral tests in both rats and mice, which are sensitive to baclofen administration, these include locomotor activity tests, the rotarod motor coordination task, cognitive tasks, and hypothermia measurements (Cryan *et al*, 2004; Jacobson and Cryan, 2005).

There are a number of preclinical and clinical observations demonstrating the potential use of $GABA_B$ receptor agonists to attenuate the behavioral effects elicited by drugs of abuse (see Brebner *et al*, 2002a; Cryan *et al*, 2003b). GABA_B receptor agonists, such as baclofen, have been shown to decrease self-administration of cocaine under both a fixed ratio schedule (Roberts *et al*, 1996; Brebner *et al*, 1999; Xi and Stein, 1999) or a second-order schedule of reinforcement (Di Ciano and Everitt, 2003). Additionally, baclofen attenuates cocaine-conditioned locomotion in rats (Hotsenpiller and Wolf, 2003). The antiaddictive properties of GABA_B receptor agonists is not specific to cocaine as baclofen attenuates heroin self-administration under a second-order schedule of reinforcement (Di Ciano and Everitt, 2003). Further, the GABA_B receptor agonists baclofen or CGP44532 attenuated self-administration of *d*amphetamine (Brebner *et al*, 2005), alcohol (Colombo *et al*, 2002), and nicotine (Paterson *et al*, 2004a, b), in addition to decreasing amphetamine-induced rearing (Zhou *et al*, 2004).

Cocaine administration has been shown in numerous ICSS studies to produce a robust lowering of ICSS thresholds or the current required to maintain responding in the rate-shift paradigm in both rats (Kornetsky and Esposito, 1981; Markou and Koob, 1992) and mice (Gilliss et al, 2002; Gill et al, 2004). In the present study, cocaine (10 mg/kg) lowered ICSS threshold by $\sim 30\%$ when administered 10 min prior to the start of the session (Figure 1). Despite the fact that only the highest dose of baclofen used significantly elevated baseline thresholds, both doses employed in the study (2.5 and 5 mg/kg) attenuated the threshold lowering effect of cocaine (Figure 1). Importantly, however, GS39783, which had no intrinsic affect on ICSS thresholds, also attenuated the effect of cocaine on ICSS thresholds (Figure 1). This pattern of results demonstrates that activation of the GABA_B receptor system blocks the rewarding effect of cocaine in this procedure. The attenuation of the ability of cocaine to facilitate ICSS demonstrated here with baclofen and GS39783 corroborate the findings previously demonstrated with the GABA_B receptor agonist CGP44532 (Dobrovitsky et al, 2002) These data are also consistent with the findings showing that baclofen decreases other behavioral effects of cocaine (Brebner et al, 2002a). Moreover, our current data with GS39783 are also in agreement with recent studies, which demonstrated that GS39783 administration attenuated cocaine self-administration (Smith et al, 2004). Although it appears that baclofen is more effective than GS39783 at blocking the facilitatory effects of cocaine on ICSS, with complete blockade at highest dose tested, this effect is propelled by the intrinsic effect of baclofen on ICSS thresholds. Interestingly, when compared with thresholds under vehicle treatment, the quantitative difference of cocaine treatment induced by both drugs was identical (baclofen 5 mg/kg, $\Delta = 19.29\%$; GS39783 100 mg/kg, $\Delta = 19.61\%$). Together, these data suggest that positive modulation of the GABA_B system may represent an attractive therapeutic strategy for cocaine dependence.

The finding that GS39783 attenuates the threshold lowering effects of cocaine demonstrates that use-dependent activation of the GABA_B receptor, via positive modulation, is sufficient to decrease the rewarding properties of cocaine. Further, the fact that GS39783, even at high doses, does not significantly alter baseline ICSS reward values suggest that positive modulation of the GABA_B receptor may provide a more behaviorally selective attenuation of the rewarding effects of cocaine than baclofen. These results provide another demonstration of the disparity between the actions of full GABA_B receptor agonists and those induced by positive modulators (Cryan and Kaupmann, 2005). Interestingly, despite the attenuation of the threshold lowering effect of cocaine on ICSS responding, GS39783 did not alter the increase in response latency elicited by cocaine administration, whereas baclofen (5 mg/kg) attenuated this response (Figure 2). It is known that baclofen causes sedation (Cryan et al, 2004), yet there was no significant difference between baseline response latencies and the highest dose of baclofen tested, despite elevating ICSS thresholds (Figures 1 and 2). This suggests that there is dissociation between the reward value of ICSS and response latencies. Similar findings have been shown with regard to other pharmacological agents, some of which induce motor impairments but do not alter baseline ICSS thresholds (Fenton and Liebman, 1982; Markou and Koob, 1992; Harrison and Markou, 2001).

Baclofen also has been shown to attenuate the neurochemical effects of drugs of abuse. Specifically, various drugs of abuse increase dopamine release in the nucleus accumbens, an area highly implicated in reward pathways (Deadwyler et al, 2004). This elevation in dopaminergic transmission is attenuated by systemic (Fadda et al, 2003) or intra-VTA (Xi and Stein, 1999) baclofen administration. It is of note that inhibitory GABA_B receptors are present on dopaminergic and glutamatergic neurones in the VTA (Bowery et al, 1987; Wirtshafter and Sheppard, 2001), as well as on interneurones (Rahman and McBride, 2002). Therefore, activation of these GABA_B receptor populations may partially explain the attenuation of the behavioral effects of cocaine in the current studies. Interestingly, Gong and colleagues (1998) demonstrated that intraventral pallidum administration of phacolfen (a GABA_B receptor antagonist) elevated ventral pallidum extracellular dopamine concentrations, which provides supporting evidence for this proposition. It will be of future interest to examine the neurochemical effects on the dopaminergic system of GS39783 alone, and in combination with cocaine.

Currently, there is an increasing interest in the development of nondopaminergic pharmacotherapies for various drug addictions (Cryan et al, 2003b; Gorelick et al, 2004; Volkow and Li, 2004; Sofuoglu and Kosten, 2005). Blockade of the acute rewarding effects of abused drugs such as cocaine can occur via three principles (i) as a substitute for cocaine, thus leading to similar neurochemical effects (Gorelick et al, 2004; Heidbreder and Hagan, 2005; Sofuoglu and Kosten, 2005); (ii) as a cocaine antagonist by blocking the binding of cocaine to the dopamine transporter (Desai et al, 2005); or (iii) as a ligand acting at a site independent of cocaine effects (Gorelick *et al*, 2004) such as with $GABA_{B}$ receptor modulators. Further, it is clear that there are many more facets to the addiction process that need to be addressed in order to develop successful pharmacotherapeutic strategies; tackling drug-induced withdrawal; and craving being of paramount importance Therefore, interventions should not be limited to inhibiting the rewarding effects of a drug, but should also include strategies to enhance the saliency value of natural reinforcers, strengthen inhibitory control, decrease conditioned responses, and improve withdrawal-induced deficits in mood and anxiety (Volkow and Li, 2004). The fact that GABA_B receptor-

2070

positive modulators reduce anxiety in preclinical paradigms (Cryan *et al*, 2004) suggests that they may assist in the treatment of addiction beyond simply reducing the primary rewarding effects of the reinforcer. The examination of the behavioral effects of GS39783 in animal models of drug withdrawal and relapse is now warranted.

In summary, the present study demonstrates that $GABA_B$ receptor activation via baclofen or GS39783 attenuates the effects of acute cocaine administration on ICSS reward thresholds. Furthermore, although baclofen administration elevates ICSS reward thresholds in a dose-related manner, the positive modulator, GS39783, had no intrinsic effect on baseline ICSS responding. These data, combined with the emerging preclinical and clinical data, suggest that GABA_B receptor activation represents a potential new therapy for drug addiction. Additionally, the data in the present study suggest that rather than using a full agonist, such as baclofen, which displayed anhedonic-like effects, positive modulation of the GABA_B system represents a more selective blockade of the rewarding properties of cocaine.

ACKNOWLEDGEMENTS

We thank Hugo Buerki and Jessica Benedict for their excellent technical assistance. This work is supported by National Institutes of Mental Health/National Institute on Drug Abuse Grant U01 MH69062.

REFERENCES

- Addolorato G, Caputo F, Capristo E, Domenicali M, Bernardi M, Janiri L *et al* (2002). Baclofen efficacy in reducing alcohol craving and intake: a preliminary double-blind randomized controlled study. *Alcohol Alcohol* **37**: 504–508.
- Bettler B, Kaupmann K, Mosbacher J, Gassmann M (2004). Molecular structure and physiological functions of GABA(B) receptors. *Physiol Rev* 84: 835–867.
- Bowery NG, Hill DR, Hudson AL, Doble A, Middlemiss DN, Shaw J et al (1980). Baclofen decreases neurotransmitter release in the mammalian CNS by an action at a novel GABA receptor. *Nature* **283**: 92–94.
- Bowery NG, Hudson AL, Price GW (1987). GABAA and GABAB receptor site distribution in the rat central nervous system. *Neuroscience* **20**: 365–383.
- Brebner K, Ahn S, Phillips AG (2005). Attenuation of *d*amphetamine self-administration by baclofen in the rat: behavioral and neurochemical correlates. *Psychopharmacology* (*Berl*) 177: 409–417.
- Brebner K, Childress AR, Roberts DC (2002a). A potential role for GABA(B) agonists in the treatment of psychostimulant addiction. *Alcohol Alcohol* **37**: 478–484.
- Brebner K, Froestl W, Roberts DC (2002b). The GABA(B) antagonist CGP56433A attenuates the effect of baclofen on cocaine but not heroin self-administration in the rat. *Psychopharmacology (Berl)* **160**: 49–55.
- Brebner K, Froestl W, Andrews M, Phelan R, Roberts DC (1999). The GABA(B) agonist CGP 44532 decreases cocaine selfadministration in rats: demonstration using a progressive ratio and a discrete trials procedure. *Neuropharmacology* 38: 1797-1804.
- Brebner K, Phelan R, Roberts DC (2000). Effect of baclofen on cocaine self-administration in rats reinforced under fixed-ratio 1 and progressive-ratio schedules. *Psychopharmacology (Berl)* **148**: 314–321.

- Calver AR, Davies CH, Pangalos M (2002). GABA(B) receptors: from monogamy to promiscuity. *Neurosignals* 11: 299-314.
- Colombo G, Serra S, Brunetti G, Atzori G, Pani M, Vacca G et al (2002). The GABA(B) receptor agonists baclofen and CGP 44532 prevent acquisition of alcohol drinking behaviour in alcoholpreferring rats. Alcohol Alcohol 37: 499–503.
- Cryan JF, Kaupmann K (2005). Don't worry 'B' happy!: a role for GABA(B) receptors in anxiety and depression. *Trends Pharmacol Sci* 26: 36–43.
- Cryan JF, Bruijnzeel AW, Skjei KL, Markou A (2003a). Bupropion enhances brain reward function and reverses the affective and somatic aspects of nicotine withdrawal in the rat. *Psychopharmacology (Berl)* **168**: 347–358.
- Cryan JF, Gasparini F, van Heeke G, Markou A (2003b). Non-nicotinic neuropharmacological strategies for nicotine dependence: beyond bupropion. *Drug Discov Today* 8: 1025–1034.
- Cryan JF, Hoyer D, Markou A (2003c). Withdrawal from chronic amphetamine induces depressive-like behavioral effects in rodents. *Biol Psychiatry* **54**: 49–58.
- Cryan JF, Kelly PH, Chaperon F, Gentsch C, Mombereau C, Lingenhoehl K *et al* (2004). Behavioral characterization of the novel GABAB receptor-positive modulator GS39783 (*N*,N'dicyclopentyl-2-methylsulfanyl-5-nitro-pyrimidine-4,6-diamine): anxiolytic-like activity without side effects associated with baclofen or benzodiazepines. *J Pharmacol Exp Ther* **310**: 952–963.
- Deadwyler SA, Hayashizaki S, Cheer J, Hampson RE (2004). Reward, memory and substance abuse: functional neuronal circuits in the nucleus accumbens. *Neurosci Biobehav Rev* 27: 703–711.
- Desai RI, Kopajtic TA, Koffarnus M, Newman AH, Katz JL (2005). Identification of a dopamine transporter ligand that blocks the stimulant effects of cocaine. *J Neurosci* 25: 1889–1893.
- Di Ciano P, Everitt BJ (2003). The GABA(B) receptor agonist baclofen attenuates cocaine- and heroin-seeking behavior by rats. *Neuropsychopharmacology* **28**: 510–518.
- Dobrovitsky V, Pimentel P, Duarte A, Froestl W, Stellar JR, Trzcinska M (2002). CGP 44532, a GABAB receptor agonist, is hedonically neutral and reduces cocaine-induced enhancement of reward. *Neuropharmacology* **42**: 626–632.
- Fadda P, Scherma M, Fresu A, Collu M, Fratta W (2003). Baclofen antagonizes nicotine-, cocaine-, and morphine-induced dopamine release in the nucleus accumbens of rat. *Synapse* **50**: 1–6.
- Fattore L, Cossu G, Martellotta MC, Fratta W (2002). Baclofen antagonizes intravenous self-administration of nicotine in mice and rats. *Alcohol Alcohol* 37: 495–498.
- Fenton HM, Liebman JM (1982). Self-stimulation response decrement patterns differentiate clonidine, baclofen and dopamine antagonists from drugs causing performance deficit. *Pharmacol Biochem Behav* 17: 1207–1212.
- Garris PA, Walker QD, Wightman RM (1997). Dopamine release and uptake rates both decrease in the partially denervated striatum in proportion to the loss of dopamine terminals. *Brain Res* **753**: 225–234.
- Gassmann M, Shaban H, Vigot R, Sansig G, Haller C, Barbieri S et al (2004). Redistribution of GABAB(1) protein and atypical GABAB responses in GABAB(2)-deficient mice. J Neurosci 24: 6086–6097.
- Gill BM, Knapp CM, Kornetsky C (2004). The effects of cocaine on the rate independent brain stimulation reward threshold in the mouse. *Pharmacol Biochem Behav* **79**: 165–170.
- Gilliss B, Malanga CJ, Pieper JO, Carlezon Jr WA (2002). Cocaine and SKF-82958 potentiate brain stimulation reward in Swiss-Webster mice. *Psychopharmacology (Berl)* **163**: 238–248.
- Gong W, Neill DB, Justice Jr JB (1998). GABAergic modulation of ventral pallidal dopamine release studied by *in vivo* microdialysis in the freely moving rat. *Synapse* **29**: 406–412.

- Gorelick DA, Gardner EL, Xi ZX (2004). Agents in development for the management of cocaine abuse. *Drugs* 64: 1547–1573.
- Harrison AA, Markou A (2001). Serotonergic manipulations both potentiate and reduce brain stimulation reward in rats: involvement of serotonin-1A receptors. *J Pharmacol Exp Ther* **297**: 316–325.
- Heidbreder CA, Hagan JJ (2005). Novel pharmacotherapeutic approaches for the treatment of drug addiction and craving. *Curr Opin Pharmacol* 5: 1–12.
- Hotenspiller G, Wolf ME (2003). Baclofen attenuates conditioned locomotion to cues associated with cocaine administration and stabilizes extracellular glutamate levels in the rat nucleus accumbens. *Neuroscience* **118**: 123–134.
- Jacobson LH, Cryan JF (2005). Differential sensitivity to the motor and hypothermic effects of the GABAB receptor agonist baclofen in various mouse strains. *Psychopharmacology (Berl)* (in press).
- Jensen AA, Spalding TA (2004). Allosteric modulation of G-protein coupled receptors. *Eur J Pharm Sci* 21: 407-420.
- Kaupmann K, Huggel K, Heid J, Flor PJ, Bischoff S, Mickel SJ et al (1997). Expression cloning of GABA(B) receptors uncovers similarity to metabotropic glutamate receptors. *Nature* **386**: 239–246.
- Kornetsky C (2004). Brain-stimulation reward, morphine-induced oral stereotypy, and sensitization: implications for abuse. *Neurosci Biobehav Rev* 27: 777–786.
- Kornetsky C, Esposito RU (1981). Reward and detection thresholds for brain stimulation: dissociative effects of cocaine. *Brain Res* **209**: 496–500.
- Ling W, Shoptaw S, Majewska D (1998). Baclofen as a cocaine anticraving medication: a preliminary clinical study. *Neuropsychopharmacology* **18**: 403–404.
- Lobina C, Colombo G, Gessa GL, Carai MAM (2005). Different sensitivity to the motor incoordinating effects of [gamma]hydroxybutyric acid (GHB) and baclofen in GHB-sensitive and GHB-resistant rats. *Brain Res* 1033: 109–112.
- Macey DJ, Froestl W, Koob GF, Markou A (2001). Both GABA(B) receptor agonist and antagonists decreased brain stimulation reward in the rat. *Neuropharmacology* **40**: 676–685.
- Markou A, Koob GF (1991). Postcocaine anhedonia. An animal model of cocaine withdrawal. *Neuropsychopharmacology* **4**: 17–26.
- Markou A, Koob GF (1992). Construct validity of a self-stimulation threshold paradigm: effects of reward and performance manipulations. *Physiol Behav* **51**: 111–119.
- Markou A, Koob GF (1993). Intracranial self-stimulation thresholds as a measure of reward. In: Sahgal A (ed). *Behavioural Neuroscience: A Practical Approach*. IRL Press: Oxford. pp. 93-115.
- Mombereau C, Kaupmann K, Froestl W, Sansig G, van der Putten H, Cryan JF (2004). Genetic and pharmacological evidence of a role for GABA(B) receptors in the modulation of anxiety- and antidepressant-like behavior. *Neuropsychopharmacology* **29**: 1050–1062.
- Olds J, Milner P (1954). Positive reinforcement produced by electrical stimulation of septal area and other regions of rat brain. J Comp Physiol Psychol 47: 419-427.
- Paterson NE, Froestl W, Markou A (2004a). The GABAB receptor agonists baclofen and CGP44532 decreased nicotine self-administration in the rat. *Psychopharmacology (Berl)* 172: 179–186.
- Paterson NE, Froestl W, Markou A (2004b). Repeated administration of the GABA(B) receptor Agonist CGP44532 decreased nicotine self-administration, and acute administration decreased

cue-induced reinstatement of nicotine-seeking in rats. *Neuro*psychopharmacology 3: 119–128.

- Paxinos G, Watson C (1986). The Rat Brain in Sterotaxic Coordinates, 2nd edn. Academic Press: New York.
- Phillips AG, Fibiger HC (1989). Neuroanatomical bases of intracranial self-stimulation: untangling the Gordian knot. In: Liebman JM, Cooper SJ (eds). *The Neuropharmacological Basis of Reward*. Clarendon Press: Oxford. pp. 66–105.
- Phillips AG, Blaha CD, Fibiger HC² (1989). Neurochemical correlates of brain-stimulation reward measured by *ex vivo* and *in vivo* analyses. *Neurosci Biobehav Rev* 13: 99–104.
- Rahman S, McBride WJ (2002). Involvement of GABA and cholinergic receptors in the nucleus accumbens on feedback control of somatodendritic dopamine release in the ventral tegmental area. *J Neurochem* **80**: 646–654.
- Roberts DC, Andrews MM, Vickers GJ (1996). Baclofen attenuates the reinforcing effects of cocaine in rats. *Neuropsychopharmacology* **15**: 417–423.
- Shoptaw S, Yang X, Rotheram-Fuller EJ, Hsieh YC, Kintaudi PC, Charuvastra VC *et al* (2003). Randomized placebo-controlled trial of baclofen for cocaine dependence: preliminary effects for individuals with chronic patterns of cocaine use. *J Clin Psychiatry* 64: 1440–1448.
- Slattery DA, Desrayaud S, Cryan JF (2005). GABAB receptor antagonist-mediated antidepressant-like behavior is serotonindependent. J Pharmacol Exp Ther 312: 290-296.
- Smith MA, Yancey DL, Morgan D, Liu Y, Froestl W, Roberts DC (2004). Effects of positive allosteric modulators of the GABAB receptor on cocaine self-administration in rats. *Psychopharmacology* (*Berl*) 173: 105–111.
- Sofuoglu M, Kosten TR (2005). Novel approaches to the treatment of cocaine addiction. CNS Drugs 19: 13-25.
- Soudijn W, van Wijngaarden I, AP IJ (2002). Allosteric modulation of G protein-coupled receptors. *Curr Opin Drug Discov Devel* 5: 749–755.
- Urwyler S, Pozza MF, Lingenhoehl K, Mosbacher J, Lampert C, Froestl W *et al* (2003). *N*,*N*[']-dicyclopentyl-2-methylsulfanyl-5nitro-pyrimidine-4,6-diamine (GS39783) and structurally related compounds: novel allosteric enhancers of gamma-aminobutyric acidB receptor function. *J Pharmacol Exp Ther* **307**: 322–330.
- Volkow ND, Li TK (2004). Drug addiction: the neurobiology of behaviour gone awry. *Nat Rev Neurosci* 5: 963–970.
- Wang DC, Bose P, Parmer R, Thompson FJ (2002). Chronic intrathecal baclofen treatment and withdrawal: I. Changes in ankle torque and hind limb posture in normal rats. *J Neurotrauma* 19: 875–886.
- Willick ML, Kokkinidis L (1995). The effects of ventral tegmental administration of GABAA, GABAB and NMDA receptor agonists on medial forebrain bundle self-stimulation. *Behav Brain Res* **70**: 31–36.
- Wirtshafter D, Sheppard AC (2001). Localization of GABA(B) receptors in midbrain monoamine containing neurons in the rat. *Brain Res Bull* **56**: 1–5.
- Wise RA, Bauco P, Carlezon Jr WA, Trojniar W (1992). Selfstimulation and drug reward mechanisms. *Ann NY Acad Sci* 654: 192–198.
- Xi ZX, Stein EA (1999). Baclofen inhibits heroin self-administration behavior and mesolimbic dopamine release. *J Pharmacol Exp Ther* **290**: 1369–1374.
- Zhou W, Mailloux AW, Jung BJ, Edmunds Jr HS, McGinty JF (2004). GABAB receptor stimulation decreases amphetamineinduced behavior and neuropeptide gene expression in the striatum. *Brain Res* **1004**: 18–28.