scientific reports



OPEN New radiometric ⁴⁰Ar–³⁹Ar dates and faunistic analyses refine evolutionary dynamics of Neogene vertebrate assemblages in southern South America

Francisco J. Prevosti^{1,2^{IZI}}, Cristo O. Romano^{2,3}, Analía M. Forasiepi^{2,3}, Sidney Hemming⁴, Ricardo Bonini^{2,5}, Adriana M. Candela^{2,6}, Esperanza Cerdeño^{2,3}, M. Carolina Madozzo Jaén^{2,7,8}, Pablo E. Ortiz^{2,7}, François Pujos^{2,3}, Luciano Rasia^{2,6}, Gabriela I. Schmidt^{2,9}, Matias Taglioretti^{10,11,12}, Ross D. E. MacPhee¹³ & Ulyses F. J. Pardiñas^{2,14,15}

The vertebrate fossil record of the Pampean Region of Argentina occupies an important place in South American vertebrate paleontology. An abundance of localities has long been the main basis for constructing the chronostratigraphical/geochronological scale for the late Neogene–Quaternary of South America, as well as for understanding major patterns of vertebrate evolution, including the Great American Biotic Interchange. However, few independently-derived dates are available for constraining this record. In this contribution, we present new ⁴⁰Ar/³⁹Ar dates on escorias (likely the product of meteoric impacts) from the Argentinean Atlantic coast and statistically-based biochronological analyses that help to calibrate Late Miocene-Pliocene Pampean faunal successions. For the type areas of the Montehermosan and Chapadmalalan Ages/Stages, our results delimit their age ranges to 4.7–3.7 Ma and ca. 3.74–3.04 Ma, respectively. Additionally, from Buenos Aires Province, dates of 5.17 Ma and 4.33 Ma were recovered for "Huayquerian" and Montehermosan faunas. This information helps to better calibrate important first appearances of allochthonous taxa in South America, including one of the oldest records for procyonids (7.24–5.95 Ma), cricetids (6.95– 5.46 Ma), and tayassuids (> 3.74 Ma, oldest high-confidence record). These results also constrain to ca. 3 Ma the last appearances of the autochthonous sparassodonts, as well as terror birds of large/middle body size in South America. South American faunal turnover during the late Neogene, including Late

¹Museo de Ciencias Antropológicas y Naturales, Universidad Nacional de La Rioja (UNLaR), Av. Luis M. de La Fuente S/N, 5300 La Rioja, Argentina. ²Consejo Nacional de Investigaciones Científicas y Técnicas (CONICET), Buenos Aires, Argentina. ³Grupo Paleobiología y Paleoecología, IANIGLA, CCT-CONICET-Mendoza, 5500 Mendoza, Argentina. ⁴Lamont-Doherty Earth Observatory, University of Columbia—Earth Institute, Palisades, NY 10964-8000, USA. ⁵Instituto de Investigaciones Arqueológicas y Paleontológicas del Cuaternario Pampeano (INCUAPA), CONICET, 7400 Olavarría, Buenos Aires, Argentina. ⁶División Paleontología Vertebrados, Museo de La Plata, Facultad de Ciencias Naturales y Museo, Universidad Nacional de La Plata, 1900 La Plata, Buenos Aires, Argentina. ⁷INSUGEO-Facultad de Ciencias Naturales E IML, Universidad Nacional de Tucumán, 4000 San Miquel de Tucumán, Tucumán, Argentina. ⁸Museo Paleontológico Egidio Feruglio, 9100 Trelew, Chubut, Argentina. ⁹Laboratorio de Paleontología de Vertebrados, Centro de Investigación Científica y de Transferencia Tecnológica a La Producción (CONICET-Prov. ER-UADER), 3105 Diamante, Entre Ríos, Argentina. ¹⁰Museo Municipal de Ciencias Naturales "Lorenzo Scaglia", 7600 Mar del Plata, Buenos Aires, Argentina. ¹¹Observatorio Patrimonio Arqueológico y Paleontológico (OPAP), Litoral Atlántico Norte (LAN), 7600 Mar del Plata, Buenos Aires, Argentina. ¹²Geología Costera y Paleoecología—IGCYC FCEYN/CIC—Universidad Nacional de Mar del Plata, 7600 Mar del Plata, Buenos Aires, Argentina. ¹³Department of Mammalogy, American Museum of Natural History, New York, NY 10024-5102, USA. ¹⁴Instituto de Diversidad y Evolución Austral (IDEAUS), CENPAT, CONICET, 9120 Puerto Madryn, Chubut, Argentina. ¹⁵Associate Researcher of the Instituto Nacional de Biodiversidad (INABIO), Quito, Ecuador. [⊠]email: protocyon@hotmail.com

Pliocene extinctions, is interpreted as a consequence of knock-on effects from global climatic changes and initiation of the icehouse climate regime.

The paleontological significance of the Pampean Region of central Argentina, southern South America (Fig. 1) first attracted attention in the late eighteenth century, when the remains of the giant ground sloth *Megatherium americanum* were discovered. Later, the fossil mammal collections made by Alcide d'Orbigny and Charles Darwin in this area were influential in the development of their ideas about evolution. Since then, and especially during recent decades, new discoveries and innovative techniques in data collection and interpretation^{1–5} have expanded our knowledge of the vertebrate fossil records of the Pampean and nearby regions. As valuable as these new studies are, their impact has been dampened by limitations in the chronological framework available for this part of the southern cone.

Until very recently, age determinations for Late Neogene–Quaternary Pampean fossil vertebrate records, which are overwhelmingly mammalian, were mostly inferred through classical biostratigraphic or biochronological techniques (i.e., seriating fossil assemblages based on specific index taxa, including in a broad sense South American Land Mammal Ages or SALMAs⁶). The well-investigated Pampean fossil associations, originally worked out by Ameghino, Kraglievich, and Pascual and their collaborators, became the essential basis for making continent-wide faunal correlations within the Age/Stage framework^{6–8}, nowadays using paleomagnetic and radioisotopic dating when available (Fig. 2). However, in many parts of South America independent geochronological dating is still inadequate for temporally resolving Neogene faunal successions, which hampers a solid understanding of how such turnovers might correlate with global events. This applies to the Pampean Region as well, which is still used for continent-wide faunal correlations^{1,6–14}. Although Neogene and Quaternary sediments in this area sometimes have interspersed lenses of Andean tephras, they are otherwise mainly loessoid. "Escorias" may help to change this situation.

Briefly, escorias or pampasites are vesiculated glassy rock fragments, superficially similar to volcanic scoriae (hence the name) but in fact the likely product of extraterrestrial impacts^{15–17}; but see ref.¹⁸. They may be dated isotopically using ⁴⁰Ar/³⁹Ar techniques (see Material and Methods^{15,16,19}; but see ref.¹⁸), alone or in combination with paleomagnetic information if available^{19,20}. In this contribution we present new ⁴⁰Ar/³⁹Ar dates for escorias collected along the Pampean Atlantic coast from the "Irene" and Chapadmalal Formations, neither of which have been adequately dated radioisotopically, see also¹⁵.

This dataset, combined with other results and statistically-based biochronological analyses, serves as a basis for calibrating Late Miocene–Pliocene faunal succession in the Pampean Region. These results permit both a better determination of first (FAD) and last (LAD) appearance datums for certain taxa involved in early phases of the Great American Biotic Interchange (GABI) and a more quantitative evaluation of mammalian faunal turnover and patterns of evolution in this area than was previously possible.

Results

New escoria ⁴⁰**Ar**/³⁹**Ar dates and implications for Age/Stage ranges.** We dated seven escoria samples from four distinct levels of two Neogene stratigraphic units conforming to the upper and lower levels of the "Irenean" and the Chapadmalal Fm (Fig. 1; for all abbreviations see Table 1). All samples yielded plateaus, defined as > 50% of ³⁹Ar released with at least three steps overlapping at two sigmas (Supplementary Table S1, Fig. S1–S3). The "Irenean" fauna is poorly studied in comparison to other Pampean faunas. This unit was initially regarded as a mix of faunas of different ages²¹; its richer late assemblage (QSUp) was interpreted as older than Chap²² and more comparable to MH, while the older QSLo was thought to be more similar to the "Huayquerian" assemblage^{21,22}.

On analysis, one aliquot of a sample from QSLo presented extensive evidence of excess argon in the first half of the spectrum, but the final steps representing about 50% of released ³⁹Ar yielded an age of 5.17 ± 0.08 Ma. The large excess in the initial steps suggests that this should be regarded as a maximum age. Two aliquots of a second sample from QSLo yielded an age of 10.5 ± 0.6 Ma as well as a much older age of 18.8 ± 1.6 Ma, but both samples have very low % radiogenic and we consider these results to be unreliable. A single aliquot of a sample from QSUp gave an age of 4.33 ± 0.06 Ma.

The two aliquots of a sample from level VI of the Chapadmalal Fm were measured in two separate irradiations, and provided ages of 3.98 ± 0.19 and 3.74 ± 0.05 Ma. We infer the true age is likely close to the second result (3.74 Ma). A single aliquot of a sample from level X of the Chapadmalal Fm produced a result of 3.04 ± 0.06 Ma. According to our data, the Chapadmalal fauna was deposited over a minimum of ca. 0.7 Ma (Zanclean–Piacenzian), which firmly places it in the late, but not the terminal, Pliocene.

Our results close almost a century of argument concerning the relative antiquity of the "Irenean"^{12,21–23}. The controversial lower fauna from the Quequén Salado River can now be shown to be of Zanclean age (5.17 Ma) and thus well within the Early Pliocene. Its upper fauna is also Early Pliocene (4.33 Ma), a point previously unclear. The lower fauna is within the range of error for dated escoria from Cantera Vialidad (5.28 ± 0.04 Ma, Cerro Azul Fm¹⁶), although few taxa have been recorded from this locality.

Estimated age of Monte Hermoso and Cerro Azul Fms. To infer the age/order of faunas lacking independent geochronological dating in the Pampean Region, we undertook Maximum Likelihood-Appearance Event Ordination (AEO^{24}) in combination with other multivariate methods (see "Material and Methods").

To explore the potential impact of provincialism on AEO, we conducted two analyses (AEO 1, all relevant assemblages included; AEO 2, only assemblages from Pampean Region; Fig. 1). Both AEO1 and 2 results placed the MH fauna chronologically below, and consequently at a position older than, QSUp, but above and therefore

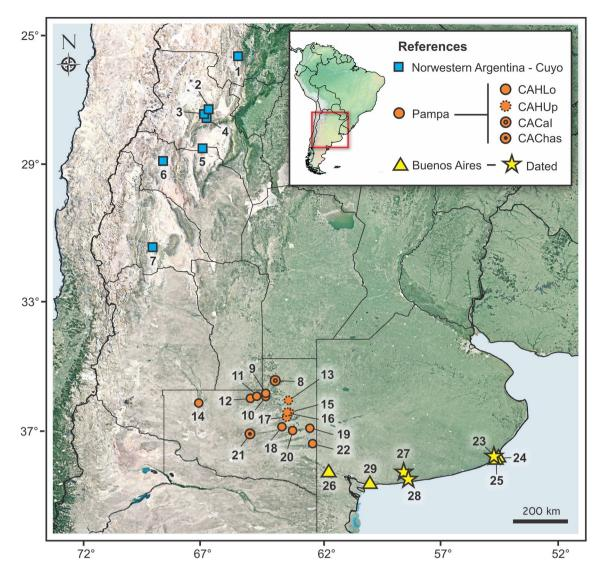


Figure 1. Map showing referenced localities and faunas. 1: Valle del Tonco (PPint); 2: Villavil (AndUp, AndLo, Jar); 3: Puerta de Corral Quemado (AndUp, AndLo, Jar); 4: San Fernando (AndUp, AndLo); 5: El Degolladito (Sal); 6: Quebrada de La Troya (TN); 7: Loma de las Tapias (LTA); 8: Caleufú (CACal); 9: Estancia Ré (CAHLo); 10: Puesto Colorado (CAHLo); 11: Loventué (CAHLo); 12: Telén (CAHLo); 13: El Guanaco (CAHUp); 14: Algarrobo del Águila (CAHLo); 15: Barrancas Coloradas (CAHUp); 16: Bajo Giuliani (CAHUp); 17: Don Mariano (CAHUp); 18: Quehué (CAHLo); 19: Salinas Grandes de Hidalgo (CAHLo); 20: Laguna Chillhué (CAHLo); 21: Cerro La Bota (CAChas); 22: Guatraché (CAHLo); 23: Chapadmalal (Chap); 24: Punta San Andrés (SAnd); 25: Punta Vorohué (Voro); 26: Arroyo Chasicó (Chas); 27: Cascada Grande (QSUp); 28: Paso del Halcón (QSLo); 29: Farola de Monte Hermoso (MH). Localities at La Pampa and Buenos Aires comprise the Pampean Region. The map was generated with QGIS 3.18 (freely available online: https://www.qgis.org/en/site/).

younger than QSLo and CACal (but see below). Further, AEO 2 analysis placed the Cerro Azul assemblages²⁵ in the following order: CAChas, CAHLo, CAHUp, and CACal (from older to younger); CAChas is above Chas, and CACal below QSLo (Supplementary Table S2, S3).

Non-Metric Multidimensional Scaling (NMDS), Principal Coordinate Analysis (PCO), and Correspondence Analysis (CA) provided distributions of faunas similar to those with AEO along the first axis, mainly in correlation with known faunal ages (Fig. 3a,b; Supplementary Fig. S4, S5). Sanandresian (SAnd), Voro, Chap, MH, and QSUp appear distantly separated from the other faunas, their order reflecting their relative antiquity, especially in analyses that include only Pampean faunas. In most cases, the position of QSUp in relation to Chap and MH agrees with the AEO results, but other statistics resulted in somewhat different ordinations (Supplementary Fig. S4, S5).

For the Monte Hermoso (MH) fauna, the median age derived from the seven best-performing equations is 4.3 Ma, with median maximum and minimum ages of 4.741 and 3.728 Ma, respectively (Supplementary Table S5). These results support the conclusion that MH is exclusively Early Pliocene (Zanclean), with the median estimated

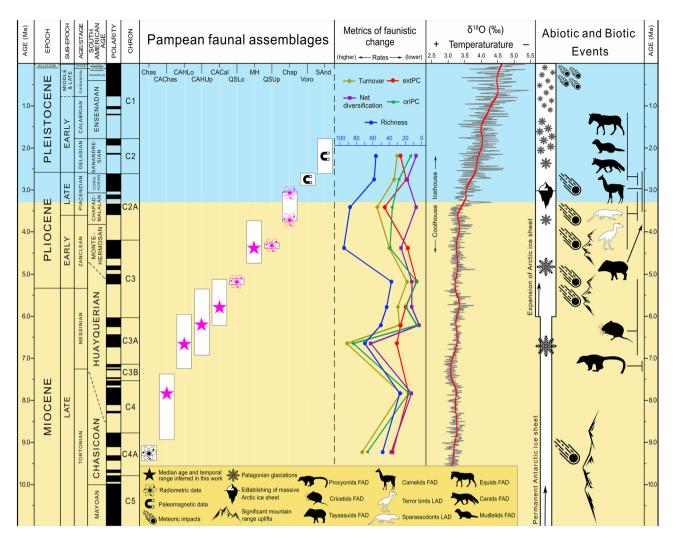


Figure 2. Temporal distribution of investigated faunas and their diversity patterns through time, in correlation with different relevant environmental and faunistic events. Richness, *extPC* per capita extinction, *oriPC* per capita origination. Yellow background: coolhouse climate regime; blue background: icehouse climate regime. Black silhouette: first appearance datum (FAD) of North American immigrants in southern South America; white silhouette: last appearance datum (LAD) of autochthonous lineages in South America. New dates and chronological age inferences are in pink. Temperature curve from ref.⁸⁹. Atom icon was taken and modified from commons.wikimedia.org, designed by Indolences; magnet, snowflake, iceberg and mountains icons were taken and modified from pixabay.com, designed by OpenClipart-Vectors (first two), madartzgraphics, and Radoan_tanvir respectively; meteorite icon was taken and modified from thenounproject.com, designed by icon 54; and representative silhouettes of camelids, equids, procyonids, cricetids, tayassuids, sparassodonts, terror birds, mustelids and canids were taken and modified from philopic.org; and were designed by Steven Traver (first two), RS, uncredited designer, An Ignorant Atheist, Zimices, and Ferran Sayol (last three) respectively. All icons and silhouettes are licensed under Creative Commons Attribution 4.0 Unported license (http://creativecommons.org/licenses/by/4.0/).

age very close to the ⁴⁰Ar/³⁹Ar escoria age of QSUp (4.33 Ma). An Early Pliocene age for the MH fauna is in good agreement with several previous treatments^{5-7,10,13,21,22,26,27}, establishing that the Montehermosan did not begin in the Late Miocene (contra refs.^{11,28}).

For the Cerro Azul assemblages, estimated ages cover the gap between Chas (9.23 Ma¹⁹) and QSLo (5.17 Ma): CAChas: 7.821 (8.925–7.376 Ma); CAHLo: 6.648 (7.239–5.959 Ma); CAHUp: 6.192 (6.935–5.464 Ma); CACal: 5.773 (6.214–5.115 Ma) (Supplementary Table S6). Previously, the outcrops of the Cerro Azul Fm were assigned to either Late Miocene or Pliocene, based on fossil vertebrates from different Pampean localities^{29,30}.

Faunal similarities and regionalism. Parsimony analysis of endemicity³¹ (PAE) was used to explore faunal clustering and the influence of chronology and geography (Fig. 3c; Supplementary Fig. S6a, S6b). Older faunas such as the Loma de las Tapias Fm assemblage are closer to the root (Chas) or form a basal polytomy that includes groups within which more recent faunas are nested. This polytomy includes a few resolved groups: most Buenos Aires Province faunas form a grouping that includes younger faunas (SAnd and Voro), while Pliocene

Abbreviation	Faunas	Code (Fig. 1)	Latitude	Longitude	Age (mean) Ma	References
AndLo	Andalhuala Fm, lower section	2-4	-27.20°	- 66.90°	7.14 - 5.64 (6.39)	39
AndUp	Andalhuala Fm, upper section	2-4	-27.20°	- 66.90°	5.64 - 3.66 (4.65)	39
CACal	Cerro Azul Fm, Caleufú fauna	8	-35.70°	-64.70°	-	25
CAChas	Cerro Azul Fm, Chasicoan fauna	21	-37.40°	-65.50°	-	25
CAHLo	Cerro Azul Fm, lower "Huayquerian" fauna	9–12, 14, 18–20, 22	-37.18°	-63.58°	-	25
CAHUp	Cerro Azul Fm, upper "Huayquerian" fauna	13, 15–17	-36.73°	-64.27°	-	25
Chap	Chapadmalalan/Chapad- malal Fm	23	-38.16°	- 57.62°	3.74 – 3.04 (3.385)	²⁰ , this work
Chas	Chasicoan/Arroyo Chasicó Fm	26	- 38.60°	-63.00°	9.23±0.09	19
Jar	Chiquimil Fm, Jarillal member	2, 3	-27.20°	- 66.90°	8.70 - 7.14 (7.92)	39
LTA	Loma de las Tapias Fm, faunal assemblage A	7	-31.45°	- 68.60°	-	117
LTB	Loma de las Tapias Fm, faunal assemblage B	7	-31.45°	- 68.60°	7.00 ± 0.90	117
MH	Montehermosan/Monte Hermoso Fm	29	-38.97°	-61.70°	-	26
PPint	Palo Pintado Fm	1	-25.40°	-65.90°	8.80 -5.27 (7.04)	118
QSLo	lower "Irenean", Quequén Salado River	28	-38.83°	-60.54°	5.17±0.08	²¹ , this work
QSUp	upper "Irenean", Quequén Salado River	27	-38.63°	-60.61°	4.33±0.06	²¹ , this work
Sal	Salicas Fm	5	-28.30°	-67.00°	ca. 8.00	¹¹⁹ , F.J. Prevosti pers. obs
SAnd	Sanandresian/San Andrés Fm	24	-38.18°	- 57.65°	2.60 - 1.78 (2.19)	6,7,20
TN	Toro Negro Fm	6	-28.70°	-68.30°	6.87 - 4.95 (5.91)	120,121
Voro	Vorohuean/Vorohué Fm	25	- 38.18°	- 57.65°	2.90 - 2.60 (2.75)	6,7,20

Table 1. Geochronological dates (new in bold) for referenced faunas from southern South America and main references. When more than one locality is noted for a fauna, the mean geographic coordinates are presented. When a locality has dates for its upper and lower limit, the midpoint is reported in brackets and is used for regressions. Age (Ma, million years before present) corresponds to radioisotopic dates, with the exception of Voro and SAnd which are based on paleomagnetic studies²⁰.

faunas (QSUp, MH, and Chap) form another group. A second "clade" in the polytomy includes the Andalhuala Fm faunas, while a third gathers together the "Huayquerian" faunas of Cerro Azul (CACal, CAHLo, CAHUp), within which CAHLo and CAHUp are the most closely related. The reduced consensus (Fig. 3c), excluding Salicas and Toro Negro faunas, gives better resolution to the base of the tree, resolving CAChas, the Palo Pintado Fm fauna, and the Loma de las Tapias Fm assemblage B as successive sister groups of a polytomic "clade" that includes QSLo, the Jarillal member of the Chiquimil Fm, and the "clades" described above. PAE analysis disallowing reversions results in a very similar tree (Supplementary Fig. S6b).

Multivariate analyses and AEO scores also reveal the influence of geographic distribution: longitude explains ca. 28% of the first multivariate analysis axis and AEO scores, while latitude explains ca. 54% of the second axis using the all-localities grouping (Supplementary Table S7). Limiting attention to the faunas of Buenos Aires and La Pampa provinces, latitude is seen to be significantly correlated only with the first axis of the NMDS based on Corrected Forbes coefficient (62% of explained variation). Longitude is significantly correlated with the first axis of the multivariate analyses and AEO scores, explaining ca. 67% of the variation (Supplementary Table S7).

The changing pattern of diversity. To explore the diversity and turnover of vertebrate faunas in the Pampean Region we applied different metrics of diversity, speciation, and extinction^{32,33} (see "Material and Methods") using two complementary approaches. Approach 1 includes observed taxa only, while approach 2 includes observed and "Lazarus" taxa³⁴. We first analyzed each assemblage from the Pampean Region, and in a second set of analyses we paired some assemblages (e.g., MH + QSUp; see "Material and Methods"). Support for the inferences made in following sections is presented in Fig. 2 and Supplementary Fig. S7–S11.

Taxonomic diversity (richness) is relatively low in CAChas, QSLo, CAHUp, CACal, and QSUp, but attains higher values in CAHLo, MH, and Chap. It decreases again in Voro and SAnd, attaining values similar to Chas. With the inclusion of "Lazarus" taxa, the pattern obtained is similar, but the diversity of CAHUp reaches that of Chas. Faunal pairs produce a very similar pattern with both approaches; CACal + QSLo display a drop in diversity. Net diversification is higher in Chas and CAHLo, followed by MH and Voro, and is low in CAHUp, Chap, and

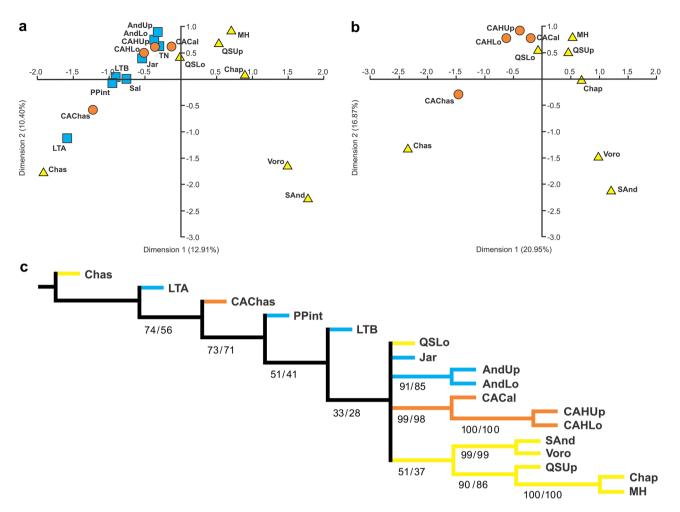


Figure 3. Faunal ordination, similarities and regionalism of the Neogene of Argentina. (**a**) Biplot of the first two axes of Correspondence Analysis (CA) using the complete sample; (**b**) biplot of the first two axes of Correspondence Analysis (CA) using the Pampean Region sample; (**c**) Parsimony Analysis of Endemicity (PAE), reduced strict consensus of four most parsimonious trees of 638 steps, excluding Sal and TN, under "standard" parsimony. Numbers below branches correspond to branch support (frequencies/difference of frequencies, respectively). Yellow triangles (**a**, **b**) and lines (**c**): faunas from Buenos Aires Province; orange circles (**a**, **b**) and lines (**c**): faunas from Cuyo and Northwestern regions of Argentina. Abbreviations in Table 1. Tree in (**c**) was obtained with TNT 1.5 (freely available online: http://www.lilo.org.ar/phylogeny/tnt/) and edited with LibreOffice Draw 7.0.3.1 (freely available online: http://www.libreoffice.org/).

SAnd (other faunas have intermediate values). Once again, faunal pairing gives a very similar pattern in both approaches. The pattern for turnover rates is likewise similar to that for net diversification for both approaches, although Chap displays a drop.

Origination rates are high for Chas, CAHLo, MH, Chap, and Voro, low for SAnd, and very low for QSUp in both approaches. Faunal pair analyses show similar results, but MH + QSUp, Chap, and Voro have a lower origination rate than Chas and QSHLo + QSUp. Approaches 1 and 2 are consistent in identifying Chap as having the highest extinction rates in the analyses of single and grouped faunas. For other faunas, extinction rates vary. Subsampling analyses provide similar results, with some exceptions (e.g., higher origination rate for Voro).

Mammalian community structure during the Late Miocene–Pliocene. Mammalian taxonomic composition and trophic structure (in terms of diet and body size) were explored through time using the multinomial likelihood statistic³⁵, and the same two approaches (i.e., excluding vs. including "Lazarus" taxa; Fig. 4 and Supplementary Fig. S11–S13). Except for CAHUp, QSUp, and SAnd in approach 1, the changes in proportions of taxonomic groups within the faunal analyses are significant in most assemblages during the Late Miocene–Pliocene. However, major modifications occur in CAHLo and MH, while Chap and Voro show more moderate differences. In approach 2, observed changes are similar, but, in this case, MH displays moderate change, while change is more exaggerated in Chap and Voro. A reduction in notoungulate diversity is notable from the time of CAHLo onward. CAHLo also witnesses the first appearance of carnivorans (procyonids), while cricetid rodents

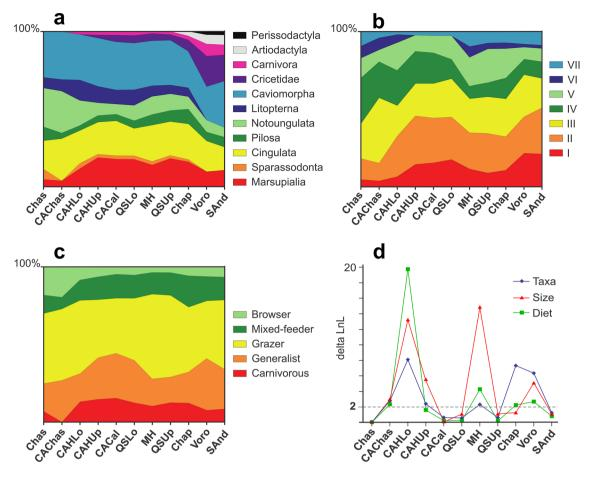


Figure 4. Change in structural parameters of investigated faunas through time (approach 2). (**a**) Proportion of taxonomic groups across the Neogene faunas; (**b**) changes in proportion of body size classes (I, less than 100 g; II, between 100 g and 1 kg; III, 1–10 kg; IV, 10–100 kg; V, 100–500 kg; VI, 500–1000 kg; and VII, more than 1000 kg); (**c**) proportion of dietary classes across the Neogene faunas; (**d**) Log-Likelihood difference between successive faunas (significant cutoff [2] is indicated with a dashed line). Abbreviations in Table 1.

first appear in the temporally subsequent faunas, CAHUp and CACal. Sparassodonts collapse in diversity after Chas and become extinct in Chap, but crown group marsupials are more diverse through CAHLo–Chap times. First appearances of artiodactyls (tayassuids) and perissodactyls (equids) occur in Chap and Voro, respectively. Diversity is reduced in litopterns, but increased in carnivorans and cricetids after Chap time. Analyses of single and paired faunas present a similar pattern of change in taxonomic diversity, although in approach 1 only CACal + QSLo, MH + QSUp, Chap, and Voro are significant. Also in approach 1, MH + QSUp is the only group exhibiting drastic change. In approach 2, change in MH + QSUp is not significant, while it is much more apparent in Chap and Voro.

Except in the case of CACal and SAnd, approach 1 reveals statistically significant changes in the distribution of body size classes in most faunas, with MH and Chas showing the greatest degree of change. In contrast, approach 2 shows significant changes in body size distribution in CAHLo and MH, but not in QSLo, QSUp, or Chap. Overall, the two approaches agree in showing an increase in frequency of the small body size classes I and II after Chas or CAChas time, respectively, with maximum values achieved in our samples of Voro and SAnd (Class I) and CAHLo (Class II). Class IV undergoes reduction after CACal time, while CAHUp, CACal, and QSLo faunas either lack or have a very low proportion of the larger body size classes VI and VII. Grouped faunas present a similar pattern of change in body mass distributions.

With both approaches, changes in the proportions of dietary classes only reach significance in the case of CAChas, CAHLo, and MH, with the last two faunas showing the most marked change. In approach 2 only, changes in Chap and Voro are also significant. Both approaches show a decrease in browsers and an increase in carnivorous taxa after Chas and CAChas time, in Voro and SAnd. Mix-feeding herbivorous mammals become more frequent after Chas and CAChas time. Analyses of grouped faunas follow a similar trend except in the case of Voro and SAnd in approach 1, and CACal + QSUp and SAnd in approach 2.

Discussion

Understanding GABI: an improved chronology. Our new ⁴⁰Ar/³⁹Ar ages establish, for the first time, a sound radioisotopic basis for bounding the ages of several traditionally-recognized Neogene faunas of the Pampean Region of South America. The statistically-based biochronological analyses presented here also help to

better position other faunas not yet securely dated and avoids a circular argument and subjectively recognized "evolutionary grades" as a basis for age assignments³⁶, contra ref.²². The new data have a bearing on dating the first part of the GABI, as well as calibrating the extinction of certain autochthonous clades. Several localities of the lower "Huayquerian" of the Cerro Azul Fm (i.e., Quehué, Telén, Salinas Grandes de Hidalgo^{5,37}; Fig. 1; Table 1), with a median age estimated at 6.648 Ma (range 7.239–5.959 Ma), have yielded fossils of the procyonid carnivoran *Cyonasua* spp. This is now the oldest confirmed record of carnivorans in the Pampean Region and overlaps the oldest known South American record for Procyonidae from El Jarillal Member of the Chiquimil Fm in Catamarca Province (range 7.31–7.14 Ma based on a capping dated toba, paleomagnetism, and sedimentary rates^{38–40}; Fig. 1, Table 1). These are currently the oldest known records of a Cenozoic North American mammal immigrating to South America (but see^{41,42} and⁴³ for discussions). Remains assigned to *Cyonasua* sp. from Perú^{44,45} also overlap this FAD⁴⁶.

Another important result is the confirmation of the Late Miocene occurrence of cricetid rodents (Sigmodontinae) in South America, a persistently controversial topic^{21,36,47-49}. Cricetid remains⁵⁰ claimed to have come from the lower "Irenean" of the Quequén Salado River are now lost or never existed. The only other pertinent discovery concerns a tiny molar fragment from the Late Miocene Andalhuala Fm (ca. 7 Ma) that was originally assigned to Sigmodontinae⁵¹, but later questioned due to its fragmentary condition⁵². The Cerro Azul assemblages from Caleufú and El Guanaco localities include cricetid remains^{36–47}. By combining our new radioisotopic dates with biochronology (Supplementary Table S6), a further refinement of the sigmodontine temporal record is now possible. Our results indicate a median age of 5.773 Ma (range 6.214 - 5.115 Ma) for the Caleufú assemblage (CACal) and 6.192 Ma (range 6.935-5.464 Ma) for that of the upper "Huayquerian" (CAHUp). Confirming Reig's seminal hypotheses⁵³ these estimates now stand as the oldest age-confirmable FADs for this highly speciose group of neotropical rodents^{36,47,54}. Although these datings represent an extension of the biochron of the group in South America, we are still far from the dates derived from molecular-based phylogenies that predict its presence during the Miocene, with ages ranging from 20 to 9 Ma⁵⁵⁻⁵⁷. Many of the estimates based on molecular clocks use few or questionable fossils (e.g., *Prosigmodon*) to calibrate the main nodes ⁵⁵⁻⁵⁷. The gap that exists between fossils and predictions through molecular studies also implies that the ancient evolutionary history of sigmodontines took place in the northern portion of South America. The recent record of Pliocene cricetids in Venezuelan deposits⁵⁸ represents a promising finding that introduces fresh data for this topic.

The single tayassuid specimen from level III of the Chapadmalal Fm⁵⁹, which lies just below the dated level VI (ca. 3.74 Ma), helps to further constrain the FAD for this artiodactyl family in South America. Tayassuids from putative Late Miocene levels in Peru have been previously reported⁴², but as their geographic and stratigraphic context is imprecise, their age cannot be corroborated at present^{43,60}.

The oldest record of Camelidae in South America, also from the Chapadmalal area⁶¹, consists of a fragmentary skull of *Hemiauchenia* sp. This fossil was originally assigned to the Barrancalobian^{6,7}, but later to the Chapadmalalan⁶². More recently, fossils attributable to the camelid *Hemiauchenia* have been recovered from Calera Avellaneda, central Buenos Aires Province, from levels of putative Chapadmalalan Age as indicated by faunal associations and paleomagnetic dating (Gauss chron, 3.55–2.59 Ma⁶¹). Although the Calera Avellaneda locality has not been properly constrained radiometrically⁶³, the fossils may be of roughly the same age as a camelid tooth from northern Colombia dated by ⁸⁷Sr/⁸⁶Sr and mollusk biostratigraphy to the Late Pliocene (ca. 3.2 Ma, range 3.4–2.78 Ma⁶⁴). However, these dates extend over a large interval (5.71–1.57 Ma)⁶⁵ and have a mean error of ca. 1.13 Ma (calculated from⁶⁵) which does not exclude an age younger than Chapadmalalan. The oldest records for other Holarctic families, including canids, mustelids, and equids, are also from the Chapadmalal area (Vorohué Fm; ca. 2.9–2.6 Ma^{1,6–8,27}).

In the case of South American terror birds (Phorusrhacidae), the latest ages for large and medium-sized taxa from upper levels of the Chapadmalal Fm can now be tightly constrained to ca. 3.04 Ma (Fig. 2). Fragmentary remains of smaller terror birds (<10 kg) are known from the Late Pleistocene of Uruguay⁶⁶, which could imply that they persisted into the last part of the Quaternary. Terror birds survived in North America until the early Pleistocene⁶⁷. Several lineages of metatherians also underwent marked turnover during the late Neogene. The last sparassodonts disappeared at the same time as large terror birds. The last extra-Andean record for shrew opossums (caenolestids) is Early Pliocene (5.17 Ma; QSLo)⁶⁸, while the last known argyrolagids (small ricochetal marsupials possibly related to caenolestids) occur during the Late Pliocene–Early Pleistocene (Vorohué and San Andrés Fms; 2.9–1.78 Ma), about the time of the last sparassocynins (carnivorous opossum-like marsupials) and large, likely carnivorous didelphids (e.g., *Thylophorops*)^{27,69–72}.

Faunal evolution, environmental changes, and biotic interaction. During the Late Miocene–Early Pliocene, South American vertebrate faunas underwent massive transformations (Figs. 2, 3, 4, Supplementary Fig. S7–S13), beginning with the Arroyo Chasicó fauna which only shares four taxa with older faunas (including the youngest examples of primitive peltephilid armadillos¹⁴). The extinction rate was high in the Arroyo Chasicó and Chapadmalal faunas⁷³, causing a sharp drop in the net diversification rate of the latter. Associated faunal changes include the complete disappearance of sparassodonts and most terror birds, a decrease in the diversity of ground sloths and litopterns, an increase of cricetid, artiodactyl, and carnivoran taxa (including the first records of canids and mustelids in South America), and the first appearance of equids^{6–8,13,27,74} in the Vorohué Fm.

Discussions concerning the factors that might have triggered faunal turnovers of this magnitude in South America have classically focused on either biological interactions or environmental changes, termed the Red Queen and Court Jester hypotheses, respectively, in the recent literature^{75,76}. The Red Queen hypothesis focuses on the effects of competition between native lineages (Simpson's strata 1 and 2) and immigrants (stratum 3) during the GABI, as in the classic example of native metatherian predators vs. immigrant placental carnivorans^{73,77}. However, recent reviews have not supported the idea that these new arrivals directly caused the extinction

of autochthonous predator lineages, or that competitive displacement occurred among different metatherian clades^{5,27,78} (Fig. 2).

In the Court Jester hypothesis, the rise of the Andes and the gradual desertification of the continent along the east side of the southern cone are considered to be the chief causes of faunal transformation since Middle Miocene times^{14,27,73,78}. The Central Andes experienced uplift during the late Early Miocene⁷⁹ (Fig. 2), and the Bolivian Altiplano underwent further significant uplift around 6–5 Ma, when it almost achieved its present altitude (ca. 4000 m.a.s.l.⁸⁰). Further contributing to this process were variations in atmospheric circulation and global climatic change^{81,82}. The Late Miocene (ca. 6–5.4 Ma) and mid-Pliocene (3.5–3.3 Ma) cooling events caused aridification in northwestern Argentina and triggered a shift to a C4-enriched ecosystem^{72–74}. This led in turn to an increase in C4 plants in mammalian diets^{81–83} and probably an increase in hypsodonty in several mammalian lineages⁸⁴, as well as facilitating the spread of xeric shrublands⁸⁵. In central Argentina about this time (Arroyo Chasicó assemblage, ca. 9.23 Ma; lower "Huayquerian" of Cerro Azul Fm, ca. 6.648 Ma), herbivore diets would have been largely dominated by C3 plants, but isotopic analyses indicate that a number of species were already relying on mixed diets of C3-C4 plants during the Early Pliocene (Monte Hermoso Fm, ca. 4.30 Ma). This corresponds to the establishment of more open biomes and expansion of C4 grasses⁵.

Other geographical factors (e.g., precipitation decrease in western part of southern cone) probably had a profound impact on mammalian faunas in the period after 7 Ma. Isotopic data (¹⁸O, ¹³C) suggest that the environments in which the Monte Hermoso fauna lived were affected by Pliocene global warming⁵. The occurrence of termite nests during this interval⁸⁶ and results of a phytolith study⁸⁷ support the idea that a climate warmer than at present existed during the deposition of the Chapadmalal Fm, with vegetation dominated by palms and C4 grasses, and other components forming bushy savannas⁸⁷. After 3.3 Ma cooling accelerated, marked by the great expansion of continental ice sheets in the northern hemisphere^{88,89}. Glaciations occurred episodically in Patagonia from the end-Miocene onward (7.38–5.05 Ma, 4.8–4.7 Ma, 3.68–3.55, ca. 3.46, ca. 3.20, and > 2.79 Ma), and were more frequent thereafter in the Pleistocene⁹⁰.

Climatic changes on these scales surely affected the vegetation and vertebrate faunas, and were probably the most important factor in driving faunal turnovers, extinction, and origination events, reduction of browsers and increase in grazers after Chasicoan time, and still other transformations affecting body size and diet of individual taxa. For example, terminal Chapadmalalan extinctions were coincident with a sharp drop in global temperature related to the establishment of the so-called icehouse climate regime^{13,74}. Although it is difficult to compare faunal events in South America with those that occurred elsewhere, because of differences in time binning, taxonomic scale analysis, and/or methodology, our results are in agreement with numerous studies showing serious impacts on faunas worldwide during the late Neogene and early Quaternary^{74,91-94}.

A less examined potential cause of faunal turnover and extinction is meteorite collisions¹. If all of our sampled and dated escorias are the result of extraterrestrial impacts, as seems quite plausible¹⁶, then there were evidently several Neogene events that could be correlated with faunal changes. Impacts occurred at 9.23 (Arroyo Chasicó assemblage), 5.28 (Cantera Vialidad, Cerro Azul Fm), 5.17 (lower fauna of the Quequén Salado River), 4.33 (upper fauna of the Quequén Salado River), 3.74 and 3.04 Ma (Chapadmalal Fm) (Fig. 2). Only two craters have been identified in the region¹⁷, which implies that the meteorites usually disintegrated in the atmosphere. In addition to the correlations just noted, at least other four "escoria events" occurred during the Middle Pleistocene–Holocene¹⁶. Together, these records imply an impressive series of impacts during the South American late Neogene–Quaternary, but the question of interest is whether they had any acute or long-lasting effect on the biota. Here, the evidence is far from clear. By comparison with the most consequential impact event during recent Earth history—Chicxulub at 66.04 Ma⁹⁵—the Pampean record is less impressive.

Although it is obviously difficult to assess whether such collisions might have played an independent role in forcing extinctions in Neogene South American faunas, in principle there should be a correlation between catastrophic effects that can be plausibly linked to a given event, such as a meteoritic impact and coeval organismic loss, as proposed by the "sloshing bucket" model of evolution⁹⁶. Application of this idea to the study area will require much additional information about escorias, impact timing, and closely-spaced downstream effects of extraterrestrial visitors.

Conclusions

The new ⁴⁰Ar/³⁹Ar dates for supposed impact-related escorias from the Argentinean Atlantic coast, together with the statistical biochronological analyses developed here, improve various aspects of the Age/Stage framework for Neogene South American faunas based on the fossil record of the Pampean Region. These results refine the FAD for several immigrant lineages (e.g., cricetids in Late Miocene, tayassuids before 3.74 Ma) and last occurrences (extinction) of some major autochthonous clades in South America (sparassodonts and most terror birds, disappearing ca. 3 Ma.). At present, faunal turnovers in the late Neogene are plausibly interpreted as knock-on effects of global climatic changes. In particular, although meteoric impactors cannot be excluded as a relevant factor, the Late Pliocene extinction event is most probably related to the initiation of the icehouse climate regime that has dominated the last three million years of Earth history.

Materials and methods

Localities and chronological framework. Escorias were recovered for the purpose of isotopic dating from several localities/units within the Neogene sequence of Buenos Aires Province: Paso del Halcón and Cascada Grande ("Irenean"^{21,22}), Playa Las Palomas and Playa La Estafeta (Chapadmalal Fm⁹⁷, as well as the Punta San Carlos and Playa de Los Lobos Alloformations^{98,99}; Fig. 1, Table 1). We follow the Late Miocene–Quaternary South American Age/Stage sequence as defined by Cione and Tonni^{6,7} with relevant modifications^{8,11}.

Chronometric dating: methods. Using 40 Ar/ 39 Ar, we dated escorias from four distinct levels of two Neogene formations in the Pampean Region¹⁰⁰. Bulk samples of escorias were gently crushed and the clearest glass fragments were hand-picked under a binocular microscope. Several milligrams of glass fragments were loaded into pits (wells) in aluminum irradiation disks. Each disk contains 12 pits, two of which were loaded with Fish Canyon sanidine monitor. The packages were irradiated for 8 h with cadmium shielding and rotation at the United States Geological Survey TRIGA reactor (Denver, Colorado). Samples were loaded into tantalum tubes and evacuated to ultrahigh vacuum in a chamber with a quartz glass window. A diode laser was used to incrementally heat the samples. Analyses of monitors and unknowns were corrected for backgrounds and mass discrimination using frequent measurements of blanks and air pipettes. Corrections for nuclear interferences were based on data from previous studies¹⁰¹. Calculations for J were based on the estimated age of 28.201 ± 0.046 Ma for Fish Canyon¹⁰² with decay constants¹⁰³. Isochron results, together with the step-heating spectra for the estimated atmospheric initial from the isochron intercept, are presented in the Supplementary Fig. S1–S3. In all cases the preferred age interpretation is the plateau from the step heating calculation with trapped initial composition estimated from the isochron.

Interpretation of vertebrate assemblages. Pampean faunal assemblages evaluated in this contribution (Fig. 1, Supplementary Dataset S1) were recorded from the following contexts (in order, west to east): Chas, MH, QSLo, including samples recovered at El Paso, Paso de la Tufa, Paso del Halcón, Paso del Médano, and Usina Vieja localities; QSUp, including samples recovered from Cascada Grande, Cascada del Pampaterio, Molino de la Rosa, Cascada de la Ruta, and Cascada Escondida localities; Chap, Voro, and SAnd. We included also well-sampled, but undated, faunas from the CAChas, CAHLo, and CAHUp. We analyzed the CACal assemblage as a separate entity²⁵ in order to assess the current controversy about its age^{36,47}.

Voro and SAnd lack detailed chronometric control, but their ages are based on paleomagnetic correlation²⁰. We included their faunal assemblages in our analyses because they stratigraphically overlie $Chap^{20,97}$ and are relevant to understanding faunal succession during the Late Pliocene. MH lacks both chronometric and paleomagnetic dating, but its mammalian assemblage constitutes the faunal foundation for the Montehermosan Age/Stage. Its age was explored here using different methods (see below). The Cantera Vialidad assemblage (Buenos Aires Province) was dated to $5.28 \pm 0.04 \text{ Ma}^{16}$, but it was excluded from our integrative analysis because of its poor fossil content, which consists of only three taxa (i.e., *Chorobates villosissimus, Paedotherium* sp., and *Xenodontomys ellipticus*¹⁰⁴). Exclusion, in this case, does not represent a significant loss for the taxonomic database, because *Paedotherium* sp. and *X. ellipticus* were also registered in the more diverse QSLo fauna^{21,22}, and both localities arguably represent the same faunal "unit". Barrancalobian was not recognized as a distinguishable Subage/Substage or fauna⁶².

In order to constrain the age of the Monte Hermoso and Cerro Azul assemblages, and thereby increase our comparative dataset, eight additional vertebrate associations from the Cuyo and northwestern regions of Argentina were analyzed (Fig. 1, Table 1).

The main sources of paleontological data utilized here come from a variety of previous compilations^{6,12-14,97}, as well as from contributions summarizing relevant locality and clade information^{8,21,22,26,27,74,104} (Supplementary Dataset S1–S2). The final database included 393 vertebrate taxa from 19 paleontological localities or settings (Table 1), and was used to evaluate the temporal ordination of faunas and evidence of major changes in taxonomic diversity and ecological adaptation during the late Neogene/early Quaternary in the Pampean Region.

Faunal temporal ordination and age inference. Maximum Likelihood Appearance Event Ordination²⁴ (AEO) was employed to place the MH vertebrate association within the sequence of faunas analyzed here. Two runs were conducted, one exclusively using faunas from the Pampean Region and the other incorporating all relevant assemblages.

AEO was performed with PAST v. 2.17c¹⁰⁵; singletons were excluded and assemblages from the same stratigraphic formation were ordered in sections, with 100 bootstrap replicates. Faunal ordination was also explored via multivariate methods, including Non-Metric Multidimensional Scaling (NMDS), Principal Coordinate Analysis (PCO), and Correspondence Analysis (CA¹⁰⁶) in PAST v. 4.03¹⁰⁵. NMDS and PCO were performed Corrected Forbes coefficient¹⁰⁷ and Bray–Curtis coefficient¹⁰⁸ distance matrices. Parsimony analysis of endemicity³¹ (PAE) was used to explore faunal clustering and the influence of chronology and geography. Generated trees were rooted with Chas mammal assemblage, and analyses were conducted under maximum parsimony and reversion dismissal (i.e., only taxa that exhibit shared presence can support "clades"). Searches were performed with 1000 random sequence additions plus TBR swapping, and node support was estimated with Symmetrical Resampling with 1000 permutations. All analyses were also explored with TNT 1.5¹⁰⁹ using the complete database (i.e., when two or more species were identified, the taxonomic category of the genus was included as a separate entry).

AEO and the first two axis scores of the multivariate analyses were regressed to the known ages of faunal assemblages to infer the age of MH and the Cerro Azul Assemblages, using Quantile Regression¹¹⁰. Prediction Percentage Error Eqs.¹¹¹ below 10% were used to estimate the age of this undated fauna. Regressions were performed with R version 3.6.1¹¹². This permits the age of assemblages lacking radiometric ages to be estimated quantitatively; these hypotheses can be tested in the future with more evidence.

The potential existence of a geographic pattern in the ordination of the faunas in the multivariate analyses was explored in R version 3.6.1^{112,} using Spearman correlation indices and focusing on scores and geographic coordinates for each fauna.

Faunistic change in the associations from Pampean Region. To explore the diversity and turnover of vertebrate faunas in the Pampean Region, we applied the metrics of diversity, speciation, and extinction^{32,33}

using the R package divDyn¹¹³. Net diversification and turnover rate were calculated following Foote's eqs.^{32,35}. To permit calculation of at least some of these metrics for the Chas and SAnd faunas, we concatenated older (Late Miocene) and younger (Quaternary-Recent) assemblages in two entries. Taxa shared between older faunas and Chas-SAnd were coded as present. Similarly, taxa shared between younger assemblages and Chas-SAnd faunas were coded as present. For the entire set of Pampean Region faunas, two groups of analyses were run. The first group treated faunas as separate units, ordered using available dates and AEO. The second group paired up faunas having similar estimated ages and faunal overlaps, including MH + QSUp, CACal + QSLo, CAHLo + CAHUp, and Chas + CAChas. This last analysis explores the possibility that several of the Cerro Azul assemblages belong to the same fauna based on literature sources^{21,22,114}. To control the presence/absence of taxa in different faunas, we performed subsampling analyses using Classical Rarefaction Analysis¹¹⁵, with subsampling set at 40% and 1000 iterations using the R package divDyn¹¹³.

Mammalian taxonomic composition and trophic structure (in terms of diet and body size) through time were explored using the multinomial likelihood statistic¹¹⁴. The following taxonomic groups were analyzed: Sparassodonta, Marsupialia, Cingulata, Pilosa, Notoungulata, Litopterna, Caviomorpha, Cricetidae, Perissodactyla, Artiodactyla, and Carnivora. Each taxon was assigned to dietary and body size categories according to published paleoecological studies or anatomical/geometric similarities to living and/or close relatives (see Supplementary Dataset S2). Diets were broadly defined as carnivorous (predators), generalist ("omnivorous"), or herbivorous, with taxa in the last group subdivided into grazer, mixed feeder, and browser subgroups^{27,116}. This fairly coarse classification was preferred because information sufficient for finer groupings was not available for all analyzed taxa. Body sizes were grouped as follows: category I, less than 100 g; II, between 100 g and 1 kg; III, 1–10 kg; IV, 10–100 kg; V, 100–500 kg; VI, 500–1000 kg; and VII, more than 1000 kg.

Two types of analyses were performed. The first treated faunas as separate units, ordered using available dates and AEO. The second through paired up faunas having similar estimated ages and faunal overlaps, including MH + QSUp, CACal + QSLo, CAHLo + CAHUp, and Chas + CAChas. Furthermore, we used two different approaches to data grouping for each type of analysis. Approach 1 employed observed taxa only. Approach 2 additionally included "Lazarus" taxa (i.e., range-through taxa, where a taxon absent in one level is present in previous and later levels³⁴).

Received: 25 January 2021; Accepted: 21 April 2021 Published online: 10 May 2021

References

2.

- Vizcaíno, S. F., Fariña, R. A., Zárate, M. A., Bargo, M. S. & Schultz, P. Palaeoecological implications of the mid-Pliocene faunal turnover in the Pampean region (Argentina). *Palaeogeogr. Palaeoclimatol. Palaeoecol.* 213, 101–113 (2004).
 - Welker, F. *et al.* Ancient proteins resolve the evolutionary history of Darwin's South American ungulates. *Nature* **522**, 81–84 (2015).
- Westbury, M. et al. A mitogenomic time tree for Darwin's enigmatic South American mammal Macrauchenia patachonica. Nat. Commun. 8, 15951 (2017).
- 4. Catena, A. M. & Croft, D. A. What are the best modern analogs for ancient South American mammal communities? Evidence from ecological diversity analysis (EDA). *Palaeontol. Electron.* **23**, a03 (2020).
- 5. Domingo, L. *et al.* The great American biotic interchange revisited: A new perspective from the stable isotope record of Argentine Pampas fossil mammals. *Sci. Rep.* **10**, 1608 (2020).
- Cione, A. L. & Tonni, E. P. Chronostratigraphy and "Land-Mammal Ages" in the Cenozoic of southern South America: Principles, practices, and the "Uquian" problem. J. Paleontol. 69, 135–159 (1995).
- Cione, A. L. & Tonni, E. P. Bioestratigrafía y cronología del Cenozoico Superior de la región Pampeana. In Evolución Biológica y Climática de la Región Pampeana durante los Últimos Cinco Millones de Años Un Ensayo de Correlación con el Mediterráneo Occidental (eds Alberdi, M. T. et al.) 49–74 (Monografías del Museo Nacional de Ciencias Naturales, 1995).
- 8. Cione, A. L. et al. The Great American Biotic Interchange: A South American Perspective (Springer, 2015).
- 9. Hoffstetter, R. High Andean mammalian faunas during the Plio-Pleistocene. In *High Altitude Tropical Biogeography* (eds Vuilleumier, F. & Monasterds, M.) 218–245 (Oxford University Press, 1986).
- Cione, A. L. & Tonni, E. P. Reassessment of the Pliocene–Pleistocene continental time scale of Southern South America. Correlation of the type Chapadmalalan with Bolivian sections. J. S. Am. Earth Sci. 9, 221–236 (1996).
- Cione, A. L. & Tonni, E. P. Bioestratigrafía basada en mamíferos del Cenozoico superior de la provincia de Buenos Aires, Argentina. In *Relatorio del XVI Congreso Geológico Argentino Recursos Minerales de la Provincia de Buenos Aires* (eds de Barrio, R. E. et al.) 183–220 (Asociación Geológica, 2005).
- 12. Kraglievich, L. La Antigüedad Pliocena de las Faunas de Monte Hermoso y Chapadmalal, Deducidas de su Comparación con las que le Precedieron y Sucedieron (Imprenta El Siglo Ilustrado, 1934).
- Tonni, E. P. et al. Changes of mammal assemblages in the Pampean Region (Argentina) and their relation with the Plio-Pleistocene boundary. Palaeogeogr. Palaeoclimatol. Palaeoecol. 95, 179–194 (1992).
- Pascual, R., Ortiz Jaureguizar, E. & Prado, J. L. Land mammals: Paradigm for Cenozoic South American geobiotic evolution. In Contributions of Southern South America to Vertebrate Paleontology (ed. Arratia, G.). Münch Geowiss Abh A Geol Paläontol 30, 265–319 (1996).
- 15. Schultz, P. et al. A 3.3 Ma impact in Argentina and possible consequences. Science 282, 2061–2063 (1998).
- 16. Schultz, P. et al. The record of Miocene impacts in the Argentine Pampas. Meteorit. Planet. Sci. 41, 749-771 (2006).
- 17. Acevedo, R. D., Rocca, M. C. L., Ponce, J. F. & Stinco, S. G. Impact Craters in South America (Springer, 2015).
- Cione, A. L. et al. Putative meteoritic craters in Río Cuarto (Central Argentina) interpreted as eolian structures. Earth Moon Planets 91, 9–24 (2002).
- 19. Zárate, M. A. *et al.* Geology and geochronology of type Chasicoan (late Miocene) mammal-bearing deposits of Buenos Aires (Argentina). J. S. Am. Earth Sci. 23, 81–90 (2007).
- 20. Bidegain, J. C. & Rico, Y. Magnetostratigraphy and magnetic parameters of a sedimentary sequence in Punta San Andrés, Buenos Aires Argentina. *Quat. Int.* 253, 91–103 (2012).
- Pardiñas, U. F. J., Prevosti, F. J., Voglino, D. & Cenizo, M. A controversial unit within the argentine Neogene: the "Irenean" fauna. Ameghiniana 54, 655–680 (2017).

- 22. Beilinson, E. *et al.* The Quequén Salado River Basin: Geology and biochronostratigraphy of the Mio-Pliocene boundary in the southern Pampean plain Argentina. J. S. Am. Earth Sci. **76**, 362–374 (2017).
- Goin, F. J., Pardiñas, U. F. J. & Lezcano, M. J. Un nuevo resto del caenoléstido Pliolestes Reig, 1955 (Mammalia, Marsupialia) del Plioceno de la Provincia de Buenos Aires (Argentina). Ameghiniana 3, 15–21 (1994).
- 24. Alroy, J. New methods for quantifying macroevolutionary patterns and processes. Paleobiology 26, 707-733 (2000).
- 25. Sostillo, R. *et al.* Updated knowledge on the Notoungulata (Mammalia) from the Late Miocene Cerro Azul Formation, La Pampa Province, Argentina. *Hist. Biol.* (in press).
- Tomassini, R. L., Montalvo, C. I., Deschamps, C. & Manera, T. Biostratigraphy and biochronology of the Monte Hermoso Formation (Early Pliocene) at its type locality, Buenos Aires Province Argentina. J. S. Am. Earth Sci. 48, 31–42 (2013).
- 27. Prevosti, F. J. & Forasiepi, A. M. Evolution of South American Mammalian Predators during the Cenozoic: Paleobiogeographic and Paleoenvironmental Contingencies (Springer, 2018).
- Reguero, M. & Candela, A. M. Late Cenozoic mammals from Northwest of Argentina. In Cenozoic Geology of Central Andes of Argentina (eds Salfity, J. A. & Marquillas, R. A.) 411–426 (Instituto del Cenozoico, 2011).
- Bonini, R. A., Scanferla, A. C., Candela, A. M., Rasia, L. L. & Schmidt, G. I. Estudio preliminar de una nueva fauna de mamíferos del Neógeno de las Lagunas Encadenadas del oeste de la Provincia de Buenos Aires. Actas XX Congreso Geológico Argentino 1, 19–24 (2017).
- Cardonatto, M. C. & Melchor, R. N. Large mammal burrows in late Miocene calcic paleosols from central Argentina: Paleoenvironment, taphonomy and producers. PeerJ 6, e4787 (2018).
- Rosen, B. R. From fossils to earth history: Applied historical biogeography. In Analytical Biogeography: An Integrated Approach to the Study of Animal and Plant Distribution (eds Myers, A. A. & Giller, P. S.) 437–481 (Chapman & Hall, 1988).
- Foote, M. Origination and extinction components of taxonomic diversity: General problems. *Paleobiology* 26, 74–102 (2000).
 Alroy, J. A more precise speciation and extinction rate estimator. *Paleobiology* 41, 633–639 (2015).
- 34. Boltovskoy, D. The range-through method and first-last appearance data in paleontological surveys. *J. Paleontol.* **62**, 157–159 (1988)
- Finarelli, J. A. & Badgley, C. Diversity dynamics of Miocene mammals in relation to the history of tectonism and climate. *Proc. R. Soc. B.* 277, 2721–2726 (2010).
- Prevosti, F. J. & Pardiñas, U. F. J. Comment on "The oldest South American Cricetidae (Rodentia) and Mustelidae (Carnivora): Late Miocene faunal turnover in central Argentina and the Great American Biotic Interchange" by D. H. Verzi and C. I. Montalvo [Palaeogeography, Palaeoclimatology, Palaeoecology 267 (2008) 284–291]. *Palaeogeogr. Palaeoclimatol. Palaeoecol.* 280, 543–547 (2009).
- Goin, F. J., Montalvo, C. I. & Visconti, G. Los Marsupiales (Mammalia) del Mioceno Superior de la Formación Cerro Azul (Provincia de La Pampa, Argentina). *Estud. Geol.* 56, 101–126 (2000).
- Butler, R. F. et al. Magnetic polarity stratigraphy and ⁴⁰K-⁴⁰Ar dating of Late Miocene and Early Pliocene continental deposits, Catamarca Province NW Argentina. J. Geol. 92, 623–636 (1984).
- Esteban, G., Nasif, N. & Georgieff, S. M. Cronobioestratigrafía del Mioceno tardío-Plioceno temprano, Puerta de Corral Quemado y Villavil, provincia de Catamarca Argentina. Acta Geol. Lilloana 26, 165–192 (2014).
- 40. Ogg, J. Geomagnetic Polarity Time Scale. In Geologic Time Scale 2020 (eds Gradstein, F. M. et al.) 159-192 (Elsevier, 2020).
- Campbell, K. E. et al. Amazonian magnetostratigraphy: Dating the first pulse of the Great American Faunal Interchange. J. S. Am. Earth Sci. 29, 619–626 (2010).
- Frailey, C. D. & Campbell, K. E. Two New Genera of Peccaries (Mammalia, Artiodactyla, Tayassuidae) from Upper Miocene Deposits of the Amazon Basin. J. Paleontol. 86, 852–877 (2012).
- 43. Antoine, P. O. *et al.* Western Amazonia as a hotspot of mammalian biodiversity throughout the Cenozoic. J. Mamm. Evol. 24, 5–17 (2016).
- McDonald, H. G. & de Muizon, C. The cranial anatomy of *Thalassocnus* (Xenarthra, Mammalia), a derived nothrothere from the Neogene of the Pisco Formation (Peru). J. Vertebr. Paleontol. 22, 349–365 (2002).
- Soibelzon, L. H. & Prevosti, F. J. Los carnívoros (Carnivora, Mammalia) terrestres del Cuaternario de América del Sur. Mom. Soc. Hist. Nat. 14, 49–68 (2007).
- Tarquini, J. et al. Cyonasua (Carnivora, Procyonidae) from late Miocene of Peru shed light on the early dispersal of carnivorans in South America. J. Vertebr. Paleontol. 40, 1–9 (2020).
- Verzi, D. H. & Montalvo, C. I. The oldest South American Cricetidae (Rodentia) and Mustelidae (Carnivora): Late Miocene faunal turnover in central Argentina and the Great American Biotic Interchange. *Palaeogeogr. Palaeoclimatol. Palaeoecol.* 267, 284–291 (2008).
- 48. Webb, S. D. The Great American biotic interchange: Patterns and processes. Ann. Missouri Bot. Gard. 93, 245-257 (2006).
- 49. Ronez, C. *et al.* A brief critical review of sigmodontine rodent origins, with emphasis on paleontological data. *Mastozool. Neotrop.* (in press).
- Pascual, R. & Herrera, H. E. Adiciones al conocimiento de *Pliolestes tripotamicus* Reig, 1955 (Mammalia, Marsupialia, Caenolestidae) del Plioceno Superior de la Argentina. Sobre la presencia de este género en el Plioceno Inferior (Formación Arroyo Chasicó) del suroeste de la provincia de Buenos Aires, Argentina. *Ameghiniana* 10, 36–50 (1973).
- Nasif, N. L., Esteban, G. I. & Ortiz, P. E. Novedoso hallazgo de egagrópilas para el Mioceno tardío de la Formación Andalhuala, provincia de Catamarca Argentina. Ser. Correl. Geol. 25, 95–104 (2009).
- 52. Barbière, F., Ortiz, P. E. & Pardiñas, U. F. J. The oldest sigmodontine rodent revisited and the age of the first South American cricetids. *J. Paleontol.* **93**, 368–384 (2019).
- Reig, O. A. Roedores cricétidos del Plioceno superior de la provincia de Buenos Aires (Argentina). Publicación del Museo Municipal de Ciencias Naturales de Mar del Plata "Lorenzo Scaglia" 2, 164–190 (1978).
- García-López, D. A. & Babot, M. J. A late Miocene Argyrolagidae (Mammalia, Metatheria, Bonapartheriiformes) from northwestern Argentina. Ameghiniana 52, 314–323 (2015).
- Parada, A., Pardiñas, U. F. J., Salazar-Bravo, J., D'Elía, G. & Palma, R. E. Dating an impressive Neotropical radiation: Molecular time estimates for the Sigmodontinae (Rodentia) provide insights into its historical biogeography. *Mol. Phylogenet. Evol.* 66, 960–968 (2013).
- Leite, R. N. et al. In the wake of invasion: Tracing the historical biogeography of the South American cricetid radiation (Rodentia, Sigmodontine). PLoS ONE 9, e100687 (2014).
- Gonçalves, P. R. et al. Unraveling deep branches of the Sigmodontinae tree (Rodentia: Cricetidae) in eastern South America. J. Mamm. Evol. 27, 139–160 (2020).
- 58. Carrillo Briceño, J. D. et al. A Pliocene-Pleistocene continental biota from Venezuela. Swiss J Palaeontol (in press).
- Prevosti, F. J., Gasparini, G. & Bond, M. M. Systematic position of a specimen previously assigned to Carnivora from the Pliocene of Argentina and its implications for the Great American Biotic Interchange. *Neues Jahrb. Geol. Paläontol.* 242, 133–144 (2006).
- 60. Gasparini, G. *et al.* On the supposed presence of Miocene Tayassuidae and Dromomerycinae (Mammalia, Cetartiodactyla) in South America. *Am. Mus. Novit.* **3968**, 1–27 (2021).
- 61. Gasparini, M. *et al.* The oldest record of *Hemiauchenia* Gervais and Ameghino (Mammalia, Cetartiodactyla) in South America: Comments about its paleobiogeographic and stratigraphic implications. *Geobios* **50**, 141–153 (2017).

- 62. Isla, F., Taglioretti, M. & Dondas, A. Revisión y nuevos aportes sobre la estratigrafía y sedimentología de los acantilados entre Mar de Cobo y Miramar, Provincia de Buenos Aires. Rev. Asoc. Geol. Argent. 72, 235-250 (2015).
- Quiñones, S. I. et al. Neosclerocalyptus Paula Couto (Xenarthra, Glyptodontidae) in the Late Pliocene-earliest Pleistocene of 63 the Pampean Region (Argentina). Its contribution to the understanding of evolutionary history of Pleistocene glyptodonts. J. S. Am. Earth Sci. 103, 102701 (2020).
- 64. Carrillo, J. D. et al. The neogene record of Northern South American native ungulates. Smithson. Contrib. Paleobiol. 101, 1-67 (2018)
- Hendy, A. J. et al. Neogene molluscs, shallow marine paleoenvironments, and chronostratigraphy of the Guajira Peninsula 65 Colombia. Swiss J. Palaeontol. 134, 45-75 (2015).
- Jones, W. et al. The last terror birds (Aves, Phorusrhacidae): New evidence from the late Pleistocene of Uruguay. Palaeontol. Z. 92, 365-372 (2018).
- MacFadden, B. J., Labs-Hochstein, J. & Hulbert, R. C. Revised age of the late Neogene terror bird (Titanis) in North America 67. during the Great American Interchange. Geology 35, 123-126 (2007)
- Deschamps, C. M. et al. Biostratigraphic reassignment of the Neogene caenolestines (Marsupialia) of the Pampean Region: The 68. case of Pliolestes tripotamicus Reig, 1955. PeAPA 17, 24-30 (2017).
- Goin, F. J., Zimicz, N. & de los Reyes M, Soibelzon L., A new large didelphid of the genus Thylophorops (Mammalia: Didelphi-69 morphia: Didelphidae), from the late Tertiary of the Pampean Region (Argentina). Zootaxa 2005, 35-46 (2009).
- Sánchez-Villagra, M. R. The phylogenetic relationships of argyrolagid marsupials. Zoo. J. Linnean Soc. 131, 481-496 (2001).
- Beck, R. M. D. The skull of Epidolops ameghinoi from the early Eocene Itaboraí fauna, southeastern Brazil, and the affinities of 71. the extinct marsupialiform order Polydolopimorphia. J. Mamm. Evol. 24, 373-414 (2017).
- 72. Beck, R. M. D. & Taglioretti, M. L. A nearly complete juvenile skull of the marsupial Sparassocynus derivatus from the Pliocene of Argentina, the affinities of "sparassocynids", and the diversification of opossums (Marsupialia; Didelphimorphia; Didelphidae). I. Mamm. Evol. 27, 385-417 (2020).
- 73. Marshall, L. G. & Cifelli, R. L. Analysis of changing diversity patterns in Cenozoic Land Mammal Age faunas South America. Palaeovertebrata 19, 169-210 (1990).
- Bobe Quinteros, R., Behresmeyer, A. K. & Carrasco-Ormazábal, G. Paleoclima y evolución faunística en el Plio-Pleistoceno de 74. África y América del Sur. Ameghiniana 41, 641-649 (2004).
- 75. Barnosky, A. D. Distinguishing the effects of the Red Queen and Court Jester on Miocene mammal evolution in the Northern Rocky Mountains. J. Vertebr. Paleontol. 21, 172-185 (2001).
- 76. Benton, M. J. The Red Queen and the Court Jester: Species diversity and the role of biotic and abiotic factors through time. Science 323, 728-732 (2009)
- 77. Simpson, G. G. Review of the mammal-bearing Tertiary of South America. Proc. Amer. Philos. Soc. 83, 49-709 (1940).
- 78. López-Aguirre, C., Archer, M., Hand, S. J. & Laffan, S. W. Extinction of South American sparassodontans (Metatheria): Environmental fluctuations or complex ecological processes?. Palaeontology 60, 91-115 (2017).
- 79. Lossada, A. C. et al. Detrital thermochronology reveals major Middle Miocene exhumation of the eastern flank of the Andes that predates the Pampean Flat Slab (33°-33.5°S). Tectonics 39, e2019TC005764 (2020).
- 80. Leier, A. L., McQuarrie, N., Garzione, C. & Eiler, J. Stable isotope evidence for multiple pulses of rapid surface uplift in the Central Andes Bolivia. Earth Planet. Sc. Lett. 371-372, 49-58 (2013).
- 81. Amidon, W. H. et al. Mio-Pliocene aridity in the south-central Andes associated with Southern Hemisphere cold periods. Proc. Natl. Acad. Sci. U.S.A. 114, 6474-6479 (2017)
- Carrapa, B., Clementz, M. & Feng, R. Ecological and hydroclimate responses to strengthening of the Hadley circulation in South America during the Late Miocene cooling. Proc. Natl. Acad. Sci. U.S.A. 116, 9747-9752 (2019).
- 83. Hynek, S. A. et al. Small mammal carbon isotope ecology across the Miocene-Pliocene boundary, northwestern Argentina. Earth Planet. Sci. Lett. 321-322, 177-188 (2012).
- Madden, R. H. Hypsodonty in Mammals: Evolution, Geomorphology, and the Role of Earth Surface Processes (Cambridge Uni-84. versity Press, 2015).
- 85 Barreda, V. & Palazzesi, L. Patagonian vegetation turnovers during the Paleogene-Early Neogene: Origin of arid-adapted floras. Bot. Rev. 73, 31-50 (2007)
- 86. Laza, J. H. Signos de actividad de insectos. In Evolución Biológica y Climática de la Región Pampeana durante los Últimos Cinco Millones de Años. Un Ensayo de Correlación con el Mediterráneo Occidental (eds. Alberdi, M. T., Leone, G. & Tonni, E. P.) 347-361 (Monografías del Museo Nacional de Ciencias Naturales, Madrid, 1995).
- 87. Erra, G., Osterrieth, M. L., Morel, E. M. & Fernández Honaine, M. Silicofitolitos de sedimentitas asociadas a "escorias y/o tierras cocidas", de la Formación Chapadmalal (Plioceno tardío temprano), de la provincia de Buenos Aires. In Resúmenes del X Congreso Argentino de Paleontología y Bioestratigrafía-VII Congreso Latinoamericano de Paleontología, p. 88 (Asociación Paleontológica Argentina, 2010).
- Zachos, J. C. et al. Trends, rhythms, and aberrations in global climate, 65 Ma to present. Science 292, 686-693 (2001). 88.
- 89 Westerhold, T. et al. An astronomically dated record of Earth's climate and its predictability over the last 66 million years. Science 369, 1383-1387 (2020).
- 90. Rutter, N. et al. Glaciations in North and South America from the Miocene to the Last Glacial Maximum (Comparisons, 2012).
- 91. Janis, C. M., Damuth, J. & Theodor, J. M. The origins and evolution of the North American grassland biome: The story from the hoofed mammals. Palaeogeogr. Palaeoclimatol. Palaeoecol. 177, 183-198 (2002).
- Nieto, M. et al. Historical determinants of mammal diversity in Africa: Evolution of mammalian body mass distribution in 92. Africa and South America during Neogene and Quaternary times. In African Biodiversity: Molecules, Organisms, Ecosystems (eds Huber, B. A. et al.) 287-295 (Springer, 2005).
- 93. Fortelius, M. et al. Late Miocene and Pliocene large land mammals and climatic changes in Eurasia. Palaeogeogr. Palaeoclimatol. Palaeoecol. 238, 219-227 (2006)
- 94. Badgley, C., Smiley, T. M. & Finarelli, J. A. Great Basin mammal diversity in relation to landscape history. J. Mammal. 96, 1090-1106 (2014).
- Timms, N. E. et al. Shocked titanite records Chicxulub hydrothermal alteration and impact age. Geochim. Ac. 281, 95 12-30 (2020).
- 96. Eldredge, N. The sloshing bucket: How the physical realm controls evolution. In Evolutionary Dynamics. Exploring the Interplay of Selection, Accident, Neutrality, and Function (eds Crutchfield, J. & Schuster, P.) 3-32 (Oxford University Press, 2003)
- 97 Kraglievich, J. L. El perfil geológico de Chapadmalal y Miramar. Provincia de Buenos Aires. Rev. Mus. Municip. Cs. Nat. Tradicional Mar del Plata 1, 8–37. (1952).
- Zárate, M. A. Geología y estratigrafía de los acantilados marinos comprendidos entre Playa San Carlos y Arroyo Chapadmalal, 98. Partido de General Pueyrredón, Provincia de Buenos Aires. PhD thesis, Univ. Nac. La Plata (1989).
- 99. Zárate, M. A. & Fasano, J. The Plio-Pleistocene record of the central eastern Pampas, Buenos Aires province, Argentina: The Chapadmalal case study. Palaeogeogr. Palaeoclimatol. Palaeoecol. 72, 27-52 (1989). 100.
 - Schaen, A. J. et al. Interpreting and reporting ⁴⁰Ar/³⁹Ar geochronologic data. Geol. Soc. Am. Bull. 133, 461–487 (2020).
- 101 Dalrymple, G. B., Alexander, E. C., Lanphere, M. A. & Kraker, G. P. Irradiation of samples for 40 Ar/39 Ar dating using the geological survey TRIGA reactor. Geol. Surv. Prof. Pap. 1176(1-29), 32-55 (1981).

- 102. Kuiper, K. F. et al. Synchronizing rock clocks of earth history. Science 320, 500-504 (2008).
- Min, K., Mundil, R., Renne, P. R. & Ludwig, K. R. A test for systematic errors in 40Ar/39Ar geochronology through comparison with U/Pb analysis of a 1.1-Ga rhyolite. *Geochim. Cosmochim. Ac.* 64, 73–98 (2000).
- Deschamps, C. M. & Tomassini, R. L. Late Cenozoic vertebrates from the southern Pampean Region: Systematic and biochronostratigraphic update. *PeAPA* 16, 202–225 (2016).
- Hammer, Ø., Harper, D. A. & Ryan, P. D. PAST: Paleontological statistics software package for education and data analysis. Palaeontol. Electron. 4, 9 (2001). https://www.nhm.uio.no/english/research/infrastructure/past/
- 106. Legendre, P. & Legendre, L. Numerical Ecology (Elsevier, 1998).
- 107. Alroy, J. A new twist on a very old binary similarity coefficient. Ecology 96, 575-586 (2015).
- 108. Carrillo, J. D., Forasiepi, A., Jaramillo, C. & Sánchez-Villagra, M. R. Neotropical mammal diversity and the Great American Biotic Interchange: Spatial and temporal variation in South America's fossil record. *Front. Genet.* **5**, 451 (2015).
- Goloboff, P. A. & Catalano, S. A. TNT version 1.5, including a full implementation of phylogenetic morphometrics. *Cladistics* 32, 221–238 (2016).
- 110. Koenker, R. Package "Quantreg". Available at https://cran.r-project.org/web/packages/quantreg/quantreg.pdf, 2019.
- 111. Van Valkenburgh, B. Skeletal and dental predictors of body mass in carnivores. In Body Size in Mammalian Paleobiology: Estima-
- tion and Biological Implication (eds Damuth, J. & MacFadden, B. J.) 181–205 (Cambridge University Press, 1990).
 R Core Team, R: A Language and Environment for Statistical Computing. Software. Available at http://www.r-project.org/index. html, 2019.
- Kocsis, A. T., Reddin, C. J., Alroy, J. & Kiessling, W. The R package divDyn for quantifying diversity dynamics using fossil sampling data. *Methods. Ecol. Evol.* 10, 735–743 (2019).
- Montalvo, C. I. et al. A Chasicoan (late Miocene) vertebrate assemblage from Cerro Azul Formation, central Argentina. Geomorphological and biochronological considerations. J. S. Am. Earth Sci. 95, 102218 (2019).
- 115. Alroy, J. The shifting balance of diversity among major marine animal groups. Science 329, 1191–1194 (2010).
- 116. Janis, C. M. An estimation of tooth volume and hypsodonty indices in ungulate mammals, and the correlation of these factors with dietary preference. In *Teeth Revisited. Proc. 7th Internacional Symposium on Dental Morphology* (eds. Russell, D. E., Santoro, J. P. & Sigogneau-Russell, D.) *Mém. Mus. Nat. Hist. naturelle, Sér. C.* 53, 367–387 (1988).
- 117. Contreras, V. H., Bracco, A. I. & Baraldo, J. A. Estratigrafía, bioestratigrafía y cronología del Mioceno superior de la provincia de San Juan (Argentina). In *Mioceno al Pleistoceno del Centro y Norte de Argentina* (eds. Nasif, N., Esteban, G. I., Chiesa, J., Zurita, A. & Georgieff, S.) Op. Lilloana 52, 177–206 (2019).
- Zimicz, N., Payrola, P. & del Papa, C. New Late Miocene mammalian assemblage from the Palo Pintado Formation (Northwestern Argentina). J. S. Am. Earth Sci. 81, 31–44 (2018).
- Tauber, A. A. Mamíferos fósiles y edad de la Formación Salicas (Mioceno tardío) de la sierra de Velasco, La Rioja Argentina. Ameghiniana 42, 443-460 (2005).
- Brizuela, R. R. & Tauber, A. A. Estratigrafía y mamíferos fósiles de la Formación Toro Negro (Neógeno), Departamento Vinchina, noroeste de la provincia de La Rioja Argentina. Ameghiniana 43, 257–272 (2006).
- 121. Amidon, W. H. *et al.* U-Pb ages of detrital and volcanic zircons of the Toro Negro formation, northwestern Argentina: Age, provenance and sedimentation rates. *J. S. Am. Earth Sci.* **70**, 237–250 (2016).

Acknowledgements

To M. T. Alberdi, D. Croft, A. Boscaini, C. Tambussi, and M. Cenizo for sharing and providing bibliography or give useful comments, and to D. Voglino for the elaboration of Fig. 1. S. Tarquini and F. Barbière participated in the field works. Thanks to Tanzhuo Liu for help with the ⁴⁰Ar/³⁹Ar analyses at Lamont-Doherty Earth Observatory. This work was partially supported by the Consejo Nacional de Investigaciones Científicas y Técnicas (CONICET) and the Agencia Nacional de Promoción Científica y Tecnológica (PICT 2015-966). To Willi Hennig Society to sponsored TNT software, making it free for individual usuaries.

Author contributions

F.J.P., C.O.R., A.M.F., U.F.J.P., S.H., R.D.E.M.: wrote and corrected the original Ms; R.B., P.O., E.C., F.P., G.I.S., A.M.C., M.C.M.J., L.R.: corrected the original Ms; F.J.P., C.O.R.: designed and performed research; F.J.P., A.M.F., U.F.J.P., C.O.R., R.B., P.O., E.C., F.P., G.I.S., A.M.C., M.C.M.J., L.R., M.T.: contributed with data; S.H.: performed radioisotopic datation.

Competing interests

The authors declare no competing interests.

Additional information

Supplementary Information The online version contains supplementary material available at https://doi.org/10.1038/s41598-021-89135-1.

Correspondence and requests for materials should be addressed to F.J.P.

Reprints and permissions information is available at www.nature.com/reprints.

Publisher's note Springer Nature remains neutral with regard to jurisdictional claims in published maps and institutional affiliations.

Open Access This article is licensed under a Creative Commons Attribution 4.0 International License, which permits use, sharing, adaptation, distribution and reproduction in any medium or format, as long as you give appropriate credit to the original author(s) and the source, provide a link to the Creative Commons licence, and indicate if changes were made. The images or other third party material in this article are included in the article's Creative Commons licence, unless indicated otherwise in a credit line to the material. If material is not included in the article's Creative Commons licence and your intended use is not permitted by statutory regulation or exceeds the permitted use, you will need to obtain permission directly from the copyright holder. To view a copy of this licence, visit http://creativecommons.org/licenses/by/4.0/.

© The Author(s) 2021