SCIENTIFIC REPORTS

Received: 26 October 2018 Accepted: 1 April 2019 Published online: 20 May 2019

OPEN Static and dynamical isomerization of Cu₃₈ cluster

Chuanchuan Zhang¹, Haiming Duan¹, Xin Lv¹, Biaobing Cao¹, Ablat Abliz¹, Zhaofeng Wu¹ & Mengaiu Long^{1,2}

The lowest-energy geometrical and electronic structures of Cu₃₈ cluster are investigated by densityfunctional calculations combined with a genetic algorithm based on a many body semi-empirical interatomic potential, the traditional FCC-truncated Octahedron (OH) and an incomplete-Mackay icosahedron (IMI) are recognized as the two lowest energy structures (energetically degenerate isomers) but with different electronic structures: a semiconductor-type with the energy-gap of 0.356 eV for the IMI and a metallic-type with negligible gap for the OH, which is in good agreement with the experimental results. The electron affinity and ionization potential of Cu₃₈ are also discussed and compared with the observations of the ultraviolet photoelectron spectroscopy experiments. The dynamical isomerization of the OH-like and IMI-like structures of Cu₃₈ is revealed to dominate the premelting stage through the investigation by the molecular dynamics annealing simulations.

Clusters exhibit novel physical and chemical properties and have been expected to exhibit large applications in many fields such as in catalyst, magnetism and nanoelectronics^{1,2}. The size dependent properties characterize atomic cluster especially in small size range where its geometrical and electronic properties may be significantly altered with removing or adding only one atom³. For a given size of a cluster, its electronic structure may also be quite different for the different isomers^{4,5}. Since geometrical configurations of free clusters cannot be derived directly from experimental observations, combination with theoretical calculations could be useful to identify the lowest energy geometry of a cluster from a series of candidates.

Noble-metal (Cu, Ag, and Au) clusters have attracted much attention in scientific and technological fields because of their thermodynamic, electronic, optical and catalytic properties in nano-materials⁶. Determination of cluster geometry is essential to understand its electronic properties. Structural assignment has been carried out for the small clusters of Ag_n^+ (n < 12)⁷ and Au_n^- (n < 13)⁸ by combination with ion mobility measurements and ab initio calculations, and the critical point (size) of structural transition from planar to three dimensional is found to be considerably larger for Au_n than for Ag_n^- . And for larger clusters of Ag_n^+ (n = 19-79)⁹, by comparison of the experimental scattering intensity with density functional calculations, the authors conclude that those clusters studied prefer icosahedral motif. The photoelectron spectroscopy (PES) measurements on Cu_n⁻, Ag_n⁻, and Au_n^- (n = 53–58)¹⁰ clusters show that the icosahedral symmetry is adopted for the Cu_n⁻ and Ag_n⁻ clusters but much low symmetry structures are identified for the Au_n^- clusters and such conclusionare further confirmed by the density-functional theory (DFT) calculations in the case of n = 55 in the same paper, and similar conclusions are also deduced from the theoretical calculations based on semi-empirical interatomic many-body potentials^{11,12}.

Many theoretical and experimental studies have shown that icosahedral-like structures with five-fold symmetry have significant advantages for small-sized clusters (containing less than 100 atoms). For example, the icosahedral geometries dominate the ground-state structures of the 13- and 55-atom clusters in most cases. However, when the number of atoms is 38, it becomes more special. It is generally believed that the ground-state of 38-atom cluster has octahedral (OH) symmetry (as like a fragment of the FCC crystal), rather than an incomplete-Mackay icosahedron (IMI). The IMI may be highly competitive at finite temperatures, which may have a significant impact on the dynamic behavior of clusters, such as the melting properties.

Experimental measurements of the ionization potentials of Cu_n (n < 150) clusters have been done by laser photoionization¹³, and a number of copper cluster anions have been widely studied by photoelectron spectroscopy (PES)¹⁴⁻²⁰ to explore their electronic and structural properties. It is interesting to focus on the case of 38-atom cluster. The early PES measurements on Cu_n^- (n = 6-41)¹⁸ give a semiconductor-type with an energy

¹College of Physics Science and Technology Xinjiang University, Urumgi, 830046, People's Republic of China. ²Hunan Key laboratory of Super Micro-structure and Ultrafast Process, Central South University, Changsha, 410083, People's Republic of China. Correspondence and requests for materials should be addressed to H.D. (email: dhm@xju.edu.cn) or Z.W. (email: wzf911@mail.ustc.edu.cn)

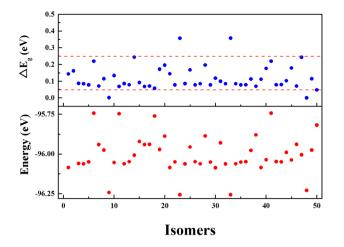


Figure 1. Energies and HOMO-LUMO energy gaps of the fifty isomers of Cu₃₈.

gap between the highest-occupied molecular orbital (HOMO) and the lowest-unoccupied molecular orbital (LUMO) of about 0.33 eV for Cu_{38} cluster, and the shortly performed PES measurements on Cu_n^- (n = 1–411), Ag_n^- (n = 1–60) and Au_n^- (n = 1–233)¹⁹ give Cu_{38} a metallic-type with none HOMO-LUMO energy gap. Recent PES study on Na_n^- and Cu_n^- (n = 20–40) clusters reproduces the early PES contour¹⁸ of Cu_{38} cluster with a higher resolution and the authors deduce that it should not be a high symmetric cuboctahedral structure but an oblate (Mackay-type) structure of Cu_{38} cluster from analyzing the PES feature²⁰.

Several theoretical investigations have been performed to explore the structural and electronic properties of Cu_{38} clusters. Most calculations based on interatomic many body potential give an cuboctahedral structure as the global minimum geometry^{21–23} of Cu_{38} except §. Erkoç who adopts a potential developed by himself and finds a global minimum structure with five-fold symmetry for Cu_{38} cluster²⁴. Few first-principles investigations can be found of Cu_{38} cluster to our knowledge. Recently, M. Itoh and his co-workers studied the Na_n, Cu_n and Ag_n (n = 2-75) clusters by DFT calculations with the generalized gradient approximation (GGA) of the PW91 form and an ultrasoft pseudopotential. They found the most stable Cu_{38} should be the OH structure, and with 0.143 eV higher in total energy as the IMI holds²⁵. I.A. Hijazi and Y.H. Park investigated the Cu_n and Au_n (n = 21-56) clusters using an effective Monte Carlo simulated annealing method incorporated with an embedded atom method (EAM) potential, and followed by DFT calculations with PBE GGA and pseudopotential for Cu_{38} , Au_{38} and Au_{56} clusters and they also denote the OH structure as the most stable one, and with 0.26 eV lower in total energy as compared with the IMI²⁶.

In this study, we first adopt a genetic algorithm combined with the Gupta interatomic many-body potential to get a number of initial structures of Cu_{38} cluster, and followed by DFT calculations on these structures. The FCC-truncated octahedron (OH) and an incomplete-Mackay icosahedron (IMI) are recognized as the two lowest energy structures with only 0.014 eV difference in total binding energy. The calculated HOMO-LUMO energy gaps of the two structures are in good agreement with the experimental results. The electron affinity and ionization potential of Cu_{38} are also calculated and compared with the observations of the ultraviolet photoelectron spectroscopy experiments. To reveal the finite temperature influence as having effects on experiments, the dynamical properties of Cu_{38} with temperature are also investigated by using classical molecular dynamics simulations, and the dynamic stabilities of the IMI-like and the OH-like structures are found to be dominant in the pre-melting stage of Cu_{38} .

The computational details are given in section 4, and section 2 focuses on the analysis and discussion of the results, and the conclusions are summarized in section 3.

Results and Discussion

The global optimization of Cu_{38} is performed considering a genetic evolution group consisting fifty individuals (isomers). After 5000 iteration of evolution on the basis of the Gupta potential, the fifty individuals (structural motifs) in the final group are taken as the initial candidate structures to the DFT calculations.

Figure 1 gives the energies and HOMO-LUMO energy gaps of the fifty geometries under the DFT level (the relative energies of 50 isomers are listed in Supplementary Table S1). One should notice that after DFT relaxation two or more structures from the genetic algorithm with the Gupta potential may correspond to one structure. As show in Fig. 1, the lowest energy geometry is assigned as the IMI one, and the next nearly degenerate geometry is the OH one, and each of the two typical geometries is presented twice.

One may conclude that, at least for Cu_{38} , the structural global optimization can be achieved by combing the DFT calculations with the genetic algorithm based on the Gupta potential. The genetic algorithm can afford a lot of candidate structures, by combining the first-principles calculation, which may afford an efficient way to find the lowest energy and the low-lying structures.

In this study, although 50 isomers of Cu_{38} are re-optimized within the DFT calculations, Fig. 2 displays only the two isomers of the FCC-truncated Octahedron (OH) structure and an incomplete-Mackay icosahedra (IMI) structure which are the two lowest energy structures of Cu_{38} clusters. Most of the others low energy isomers are

Isomer of		Total Binding energy (eV)		
Cu ₃₈	Symmetry	cationic	neutral	anionic
OH	O _h	-91.198	-96.242	-98.520
IMI	C _{5v}	-91.146	-96.256	-98.379

Table 1. Symmetries and total binding energies of the OH and IMI structures of Cu_{38} cluster in neutral and charged states.

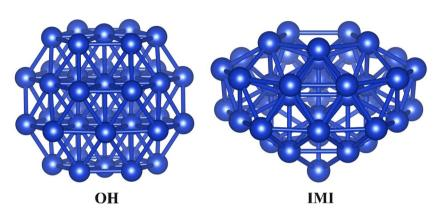


Figure 2. The two lowest energy geometrical structures of Cu_{38} cluster, the OH structure in left and the IMI in right.

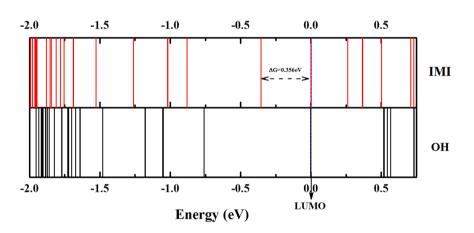
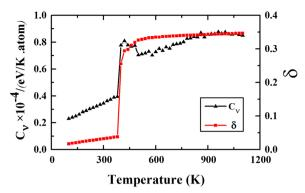


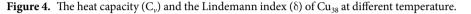
Figure 3. The energy levels of the IMI (upper) and OH (lower) structures of Cu_{38} cluster, and for comparison the LUMO energy lines of the two isomers are all shifted to zero as the dashed line denotes. All the energy level labels are in eV.

come from the distorted IMI structure, and the binding energies of these structures are all higher than that of the OH and IMI structures.

Cluster symmetries and the total binding energies of the OH and IMI structures of Cu_{38} cluster in neutral and charged (cationic and anionic) states are listed in Table 1. For the neutral Cu_{38} cluster, total binding energies of both structures are very close with the difference of 0.014 eV, and if considering the average binding energy per atom, such difference ($\sim 4 \times 10^{-4}$ eV/atom) is too small to be considerable, the two structures can be recognized as the energetically degenerate isomers of the ground-state of Cu_{38} cluster. For the cationic cluster of Cu_{38} , the total binding energy difference between the OH and IMI is also small (~ 0.052 eV), and similar to the case of neutral cluster, this difference (~ 0.14 eV) between the OH and IMI structures is still closer to that in neutral or cationic states, and such an energy difference is still quite small (< 0.01 eV/atom) if considering the relatively high temperature (for example, the room temperature).

Although the binding energies of both structures of Cu_{38} are very close, their electronic structures are quite different. Distributions of energy levels of the two isomers (OH and IMI) of Cu_{38} cluster are presented in Fig. 3 (the IMI in top and the OH in bottom), and for comparison the LUMO energy lines of the two isomers are all shifted to a same value (in zero point) as the dashed line denotes in Fig. 3. From Fig. 3 we can see that the energy





.....

level distributions of the OH and the IMI are quite different, the significant differences are the HOMO-LUMO energy gaps, an energy gap of 0.356 eV is found for the IMI structure, while for the OH structure, the gap is too small that can be negligible.

As stated above, several experimental PES investigations on copper clusters have been done to explore the electronic structures of those clusters. A semiconductor-type with a HOMO-LUMO energy gap of about 0.33 eV of Cu_{38} cluster is found from the early PES measurements on Cu_n^{-} $(n=6-41)^{18}$, and this energy gap is quite closer to the calculated value of the IMI structure (0.356 eV), and so we assign this PES feature to an IMI structure of Cu_{38} cluster. The recent PES studies on copper and sodium cluster anions by O. Kostko *et al.*²⁰ give a high resolution PES picture of Cu_{38}^{-} cluster but the substantial features are same with the early PES study¹⁸, and from analyzing the 2p shell distributions, O. Kostko *et al.* deduced that it should not be an OH structure of Cu_{38} , and predicted an oblate (Mackay-type) structure of Cu_{38} cluster, and this structural assignment is also agreement with the IMI structure we emphasized above. The another PES measurements on Cu_n^{-} (n=1-411), Ag_n^{-} (n=1-60) and Au_n^{-} (n=1-233)¹⁹ give Cu_{38} cluster a metallic-type with none energy gap, and we assign this PES feature to that of the OH structure with a negligible HOMO-LUMO energy gap as shown in Fig. 3.

It is interesting to note that, though the energies of the two typical geometries are not quite different from those of the other isomers, the energy gaps of the two typical structures are distinctive. The OH has a negligible gap and the IMI has a gap of 0.356 eV, and the gaps of all the other isomers are between 0.05 to 0.25 eV (as represented by two dashed lines in Fig. 1). The energy gaps of the OH and IMI are in good agreement with the experimental observations (a zero gap for the OH and a gap of about 0.33 eV for the IMI).

Table 1 shows that all those energies are quite closer for the two isomers (OH and IMI) of Cu_{38} cluster in both neutral and charged states. If ignoring the occurrence of structural transition between the OH and IMI structures for the possibly relatively high energy barrier in the process of obtaining or losing one electron, we can obtain directly the electron affinity (EA) and ionization potential (IP) for the two isomers of Cu_{38} cluster: the EA is about 2.123 eV in IMI structure, while its 2.278 eV in OH structure. These calculated EAs are all less than the experimental results obtained from the PES investigations as stated above for Cu_{38} cluster: 2.82 eV in the previous experiment¹⁸ (we assign to the IMI structure) and about 3.0 eV in the subsequent experiment¹⁹ (we assign to the OH structure). Such underestimations (0.2–1.7 eV lower) between the theoretical (generally DFT-based methods) and experimental results about the EAs are also found in theoretical calculations of the copper clusters in small size^{27,28}. From Table 1 the calculated IPs are 5.04 and 5.11 eV, for the OH and IMI structures, respectively, and these calculated IPs are closer to but all less than the experimental result (5.61 eV).

Considering that the experiments have been done at finite temperature (e.g., the room temperature), the molecular dynamics (MD) annealing simulations are performed to reveal the dynamical properties especially the energetic and structural variations of Cu_{38} with the temperature. Many different MD annealing simulations of Cu_{38} are performed in order to satisfy the statistical convergence. The heat capacity and the Lindemann index of a typical MD annealing process are shown in Fig. 4. The heat capacity curve looks more irregular as comparing with the Lindemann index. There is no clear regular peak in the heat capacity curve which can be due to the structural competitions between the two typical series (IMI-like and OH-like) which will be discussed below. The Lindemann index are all quite small and Cu_{38} maintains in a solid-like state (a slightly distorted OH structure); From 380 K to nearly 520 K, the Lindemann index increases rapidly, especially an abrupt jump occurs from 380 K to 400 K which may correspond to a distinct structural variation of Cu_{38} . After 520 K, variation of the Lindemann index becomes small and tends to saturation (~0.35), and Cu_{38} is totally in a liquid-like state.

To investigate the dynamical structural variations of Cu_{38} with temperature and especially the dynamical stability of the two typical geometrical motifs: the OH structure and the IMI one, the dynamical structure of Cu_{38} at each given time and temperature can be compared to the ideal OH and IMI structures and the similarity between them can be described by the similarity function. Figure 5 gives the similarity functions between the dynamical structures of Cu_{38} and the two typical ideal structures (OH and IMI) at several different temperatures. The snapshots of Cu_{38} at different temperatures are shown in Supplementary Fig. S1.

As stated above, Cu_{38} is in a solid-like state at the temperature of 380 K and before, and all the snapshots of the dynamical structures of Cu_{38} in this temperature scope correspond to the OH structure with only slight

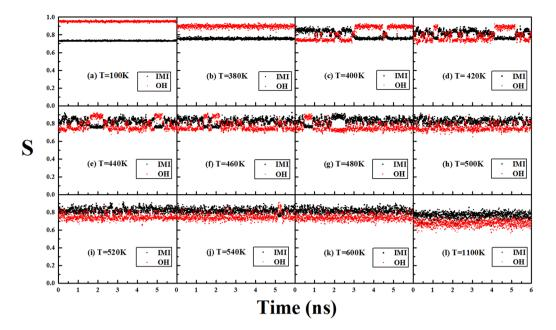


Figure 5. The similarity functions of between the ideal structures (OH and IMI) and the dynamical structures at different temperature of Cu_{38} .

distortions (a perfect OH structure can be obtained through relaxation of each of these structures). As shown in Fig. 5(a,b) at the temperature of 100 K and 380 K, the value of similarity function with the ideal OH geometry tends to about 0.95 and 0.9, respectively, and the values of the similarity function with the ideal IMI geometry are all less than 0.8 (around 0.75), which is consistent with the snapshots of the OH-like dynamical structures of Cu_{38} at these temperatures.

At 400 K, variation of the similarity function is substantially different from that at 380 K, and strong structural competition between the OH-like structures and the IMI-like ones begins to dominate the process. Generallythe IMI-like structures dominate the first half time and the OH-like ones dominate the rest time. The abrupt structural variation from the OH-like ones at the end of 380 K to the IMI-like ones at the beginning of 400 K and the strong structural competition between the two typical structural motifs cause the abrupt jump of the Lindemann index from 380 K to 400 K, as shown in Fig. 4

From 400 K to 520 K, as can be seen from Fig. 5(c-i), the IMI-like and OH-like structures still dominate the dynamical structural process of Cu₃₈ in general, and the structural competition becomes more complicated with increasing the temperature. Such a temperature scope just corresponds to the pre-melting stage of Cu₃₈, which implies that at the pre-melting stage of Cu₃₈ the dynamical structural variations is mainly determined by the competition between the two typical structural motifs (the IMI and the OH). It is this strong structural competition between the OH-like geometrical motifs and the IMI-like ones of Cu₃₈, causing the irregular variation of the heat capacity around the pre-melting stage, as shown in Fig. 4.

At 540 K and higher temperatures, as shown in Fig. 5(j-l), variations of the similarity functions with the two typical ideal structures become indistinguishable, and Cu₃₈ can undergo many different structures and the cluster is overall melt, which is consistent with the nearly saturated Lindemann index, as shown in Fig. 4.

To address the reliability of the SA MD with the Gupta potential, the SA MD from the first-principles are also performed. For the huge DFT computational efforts, the DFT SA MD processes are performed only at four temperatures from 600 K to 300 K, and the temperature interval is 100 K, and 1×10^4 MD steps are propagated with the time step of 5 fs at each temperature. Similar to the process of the SA MD with the Gupta potential, the initial geometry at the lower temperature is originated from the final structure at the neighboring higher temperature in process of the DFT MD.

Figure 6 gives the similarity functions to the OH and IMI of Cu_{38} under the DFT level, one can clearly find the distinct structural characteristics of Cu_{38} at different temperatures. The structural variations are quite complex and neither IMI nor OH is commonly ergodic at 600 K and 500 K, and Cu_{38} sustains in a liquid-like state at these higher temperatures. From 500 K to 400 K, a substantial structural transition occurs, and the structures become distinctly relatively monotonous and IMI-like geometries become dominant at 400 K, and Cu_{38} sustains in a solid-like state at 400 K and the lower temperatures.

The correlation of the phase (solid-like or liquid-like state) of Cu_{38} and the temperature is further investigated by analyzing the fluctuations of the radial distribution function (RDF). The RDF can be calculated as an ensemble average over atomic pairs: $g(r) \propto V \langle \sum_{i} \sum_{j \neq i} \delta(r - r_{ij}) \rangle$ (where V is the volume and r_{ij} is the distance between the ith and jth atoms). Figure 7 gives the radial distribution functions (RDFs) of Cu_{38} at two different temperatures (600 K and 300 K). At 600 K, the RDF shows typical liquid-like nature: the curve changes gently and the distribution tends to be relatively uniform. The RDF is quite different at 300 K as comparing to that at 600 K; variation of the RDF becomes relatively sharp and two peaks emerge distinctively around $4 \sim 5$ Å at 300 K, which reflects a

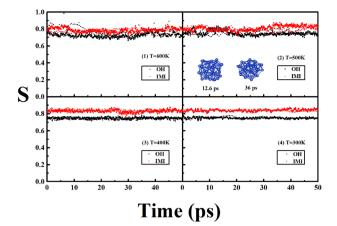


Figure 6. The similarity functions between the ideal structures (OH and IMI) and the dynamical structures at different temperature of Cu_{38} under the DFT level. Two snapshots at different time are shown at 500 K, as corresponding to distorted OH-like and IMI-like geometries.

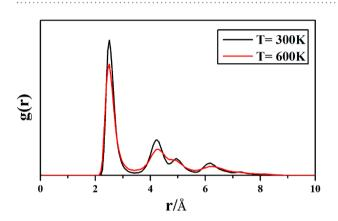


Figure 7. The radial distribution function (RDF) of Cu38 at 600 K and 300 K. Each RDF is obtained by averaging over 1000 structural samples.

solid-like characteristics of Cu_{38} . From 500 K to 400 K, the RDF changes from liquid-like to solid-like as corresponding to the pre-melting stage of Cu_{38} , and as an example, two snapshots (a distorted OH-like geometry and an IMI-like one) of the dynamic structures of Cu_{38} at 500 K are shown in Fig. 6.

From Fig. 6, the typical transition stage with the temperatures from the solid-like to the liquid-like of Cu_{38} can be figured out, which implies that the pre-melting stage of Cu_{38} occurs around 400 K–500 K from the first-principles calculations, which is in well agreement with results of the SA MD under the Gupta potential (as shown in Fig. 5).

Conclusions

The static and dynamical structural properties of Cu_{38} cluster are systematically investigated through the combination of the first-principles calculations and the classical molecular dynamics simulations based on a semi-empirical many-body potential (the Gupta potential). The lowest energy geometrical and electronic structures of Cu₃₈ cluster are investigated using density-functional calculations within the general gradient approximation, with a previous process of obtaining initial structures from the combination of the genetic algorithm and the Gupta potential. The high symmetric octahedron (OH) and the incomplete-Mackay icosahedron (IMI) with five-fold symmetry are recognized as the energetically degenerate isomers of the ground-state of Cu₁₈ cluster, with a difference of only about 0.014 eV in total binding energy. The electronic structures of the IMI and the OH structures of Cu₃₈ are substantially different and the calculated HOMO-LUMO energy gaps of the two isomers are in good agreement with the different experimental observations: the IMI shows a semiconductor nature with a finite energy gap of about 0.356 eV, and the OH shows a metallic-type with a negligible energy gap. The calculated ionization potentials and electron affinities of the two typical geometries (IMI and OH) of Cu₃₈ are also closer to the experimental results. The thermal stabilities of the IMI-like and OH-like structures of Cu₃₈ are revealed to play an important role at the pre-melting stage of Cu₃₈, and the irregular variation of the heat capacity of Cu₃₈ can be due to the complicated competition between the OH-like structures and the IMI-like ones. The above results all stress the occurrence and importance of both the static and the dynamical isomerization in the case of Cu_{38} cluster.

Computational Methods

As the number of stable geometrical configurations (the local minima on energy surface) increase very rapidly with the cluster size, it is hardly to explore all possible configurations. In this study, a two-step method is applied to identify the global minimum structure of Cu_{38} cluster. At first, mass initial structures are generated by combination of a genetic algorithm (GA)²⁹ with the Gupta-type many-body interatomic potential³⁰, and then the 50 lower-energy isomers are chosen and optimized further by the density functional theory (DFT) calculations, and finally the lowest energy one among these structures within the DFT calculations is taken to be the ground state geometry (the cartesian coordinates of the 50 isomers are shown in Supplementary Table S2).

All first-principles calculations are carried out using DFT with the Dmol3 software^{31,32} in Materials Studio from Accelrys Inc. The exchange correlation interaction is treated within the general gradient approximation (GGA) using Perdew-Burke-Emzerhoff (PBE)³³ functional. Non relativistic all electron calculations and double numerical basis with polarized functions (DNP) are adopted. The convergence threshold in self-consistent field electronic calculations is set as $10^{-6}a.u$ on total energy. In the process of geometry optimization, the convergence criteria are set as 10^{-5} Ha for total energy, 0.005 Å for the displacement, and 0.002 Ha/Å for the forces. All clusters are fully optimized without symmetry and spin constraints.

For the finite temperature observation of the behaviors of Cu_{38} clusters, the dynamical properties of Cu_{38} with temperature may also be important. As it's still a hard task from the first-principle dynamical simulations of Cu_{38} for the huge computational efforts, the classical molecular dynamics (MD) simulation is used to investigate the annealing behaviors of Cu_{38} from a relatively high temperature of 1100 K (the cluster is in a liquid-like state) to a relatively low temperature of 100 K (the cluster is in a solid-like state).

The semi-empirical many-body Gupta potential³³ is used in the MD simulation. The Gupta potential can be written as the sum of a Born-Mayer type repulsive part and a many-body attractive part, as shown below:

$$\mathbf{V} = \sum_{i} \left(\sum_{j(\neq i)} Aexp \left[-p \left(\frac{r_{ij}}{r_0} - 1 \right) \right] - \sqrt{\sum_{j(\neq i)} B^2 exp \left[-2q \left(\frac{r_{ij}}{r_0} - 1 \right) \right]} \right)$$
(1)

Where r_0 is the nearest-neighbor distance, and r_{ij} is the distance between the ith and jth atoms. The parameters of Gupta potential for copper are chosen as A = 0.0855 eV, B = 1.224 eV, p = 10.960, q = 1.867 and $r_0 = 2.56 \text{ Å}^{34}$.

The Simulated annealing (SA) method is adopted to reveal the dynamical properties especially the structural variations of Cu_{38} . The SA process of Cu_{38} is as follow: Firstly, for any chosen stable structure (for example, this can be achieved by using the stochastic method combined with the steepest descent method), it is heated directly up to 1100 K, and then it is slowly cooled down to 100 K. The intervals of time and temperature are 1 fs and 20 K separately, and 6×10^6 MD steps are propagated at each temperature point.

The Lindemann index (δ) (i.e., the root-mean-square bond-length fluctuation) and the heat capacity (C_v) of Cu_{38} are calculated as follows:

$$\delta = \frac{1}{N} \sum_{i} \delta_{i}$$
⁽²⁾

$$\delta_{i} = \frac{1}{N} \sum_{j(\neq i)} \frac{\left(\left\langle r_{ij}^{2} \right\rangle - \left\langle r_{ij} \right\rangle_{T}^{2}\right)^{1/2}}{\left\langle r_{ij} \right\rangle_{T}}$$
(3)

$$C_{\nu} = \frac{\left\langle E_{t}^{2} \right\rangle_{T} - \left\langle E_{t} \right\rangle_{T}^{2}}{2NK_{b}T^{2}}$$

$$\tag{4}$$

where k_b is the Boltzmann constant, and E_t is the total energy of the cluster. N is the total number of atoms in the cluster, and denotes the ensemble average.

The similarity function $(S)^{35}$ between two different structures is also used to reveal the structural characteristics of Cu₃₈ at different temperatures.

$$S = \frac{1}{1+q}$$
(5)

$$q = \left[\frac{1}{N}\sum_{n=1}^{N} (r_n - r'_n)^2\right]^{1/2}$$
(6)

$$\mathbf{r}_{\mathrm{n}} = \left| \mathbf{R}_{\mathrm{n}} - \mathbf{R}_{\mathrm{0}} \right| \tag{7}$$

where N is the cluster size (N = 38) and \mathbf{R}_0 is the geometrical center of the cluster ($\mathbf{R}_0 = \frac{1}{N} \sum_{i=1}^{N} \mathbf{R}_i$, and \mathbf{R}_i is the position vector of the ith atom), and \mathbf{r}_n (\mathbf{r}'_n) is the distance from the nth atom to the geometrical center of the cluster. For a given cluster all the distances are sorted in increasing order. The more similar the two clusters are, the more closer to 1 the S value is.

References

- Baletto, F. & Ferrando, R. Structural properties of nanoclusters: Energetic, thermodynamic, and kinetic effects. *Rev. Mod. Phys.* 77, 371–423 (2005).
- Jena, P. & Castleman, A. W. Clusters: A bridge across the disciplines of physics and chemistry. Proceedings of the National Academy of Sciences. 103, 10560, https://doi.org/10.1073/pnas.0601782103 (2006).
- Schmidt, M., Kusche, R., von Issendorff, B. & Haberland, H. Irregular variations in the melting point of size-selected atomic clusters. Nature. 393, 238, https://doi.org/10.1038/30415 (1998).
- Sun, J., Xie, X., Cao, B. & Duan, H. A density-functional theory study of Au₁₃, Pt₁₃, Au₁₂Pt and Pt₁₂Au clusters. Computational and Theoretical Chemistry. 1107, 127–135, https://doi.org/10.1016/j.comptc.2017.02.002 (2017).
- Xie, X., Sun, J., Cao, B. & Duan, H. Geometrical and electronic structures of small Co-Mo nanoclusters. RSC Advances. 7, 4933-4940, https://doi.org/10.1039/C6RA26647A (2017).
- Li, J., Liu, Y., Zhang, J., Liang, X. & Duan, H. Density functional theory study of the adsorption of hydrogen atoms on Cu₂X (X = 3d) clusters. *Chem. Phys. Lett.* 651, 137–143, https://doi.org/10.1016/j.cplett.2016.03.035 (2016).
- 7. Weis, P., Bierweiler, T., Gilb, S. & Kappes, M. M. Structures of small silver cluster cations (Ag_n^+ , n < 12): ion mobility measurements versus density functional and MP2 calculations. *Chem. Phys. Lett.* **355**, 355–364, https://doi.org/10.1016/S0009-2614(02)00277-4 (2002).
- Furche, F. et al. The structures of small gold cluster anions as determined by a combination of ion mobility measurements and density functional calculations. The Journal of Chemical Physics. 117, 6982–6990, https://doi.org/10.1063/1.1507582 (2002).
- Blom, M. N., Schooss, D., Stairs, J. & Kappes, M. M. Experimental structure determination of silver cluster ions (Ag_n⁺,19≤n≤79). The Journal of Chemical Physics. 124, 244308, https://doi.org/10.1063/1.2208610 (2006).
- Häkkinen, H. et al. Symmetry and Electronic Structure of Noble-Metal Nanoparticles and the Role of Relativity. Phys. Rev. Lett. 93, 093401, https://doi.org/10.1103/PhysRevLett.93.093401 (2004).
- Garzón, I. L. et al. Structure and thermal stability of gold nanoclusters: The Au38 case. The European Physical Journal D Atomic, Molecular, Optical and Plasma Physics. 9, 211–215, https://doi.org/10.1007/s100530050428 (1999).
- 12. Michaelian, K., Rendón, N. & Garzón, I. L. Structure and energetics of Ni, Ag, and Au nanoclusters. *Physical Review B.* **60**, 2000–2010, https://doi.org/10.1103/PhysRevB.60.2000 (1999).
- Knickelbein, M. B. Electronic shell structure in the ionization potentials of copper clusters. Chem. Phys. Lett. 192, 129–134, https:// doi.org/10.1016/0009-2614(92)85440-L (1992).
- Leopold, D. G., Ho, J. & Lineberger, W. C. Photoelectron spectroscopy of mass-selected metal cluster anions. I. Cu_n⁻, n = 1-10. The Journal of Chemical Physics. 86, 1715–1726, https://doi.org/10.1063/1.452170 (1987).
- Ho, J., Ervin, K. M. & Lineberger, W. C. Photoelectron spectroscopy of metal cluster anions: Cu_n⁻, Ag_n⁻, and Au_n⁻. *The Journal of Chemical Physics*. 93, 6987–7002, https://doi.org/10.1063/1.459475 (1990).
- Cha, C. Y., Ganteför, G. & Eberhardt, W. Photoelectron spectroscopy of Cu_n clusters: Comparison with jellium model predictions. *The Journal of Chemical Physics*. 99, 6308–6312, https://doi.org/10.1063/1.465868 (1993).
- Cheshnovsky, O., Taylor, K. J., Conceicao, J. & Smalley, R. E. Ultraviolet photoelectron spectra of mass-selected copper clusters: Evolution of the 3d band. *Phys. Rev. Lett.* 64, 1785–1788, https://doi.org/10.1103/PhysRevLett.64.1785 (1990).
- Pettiette, C. L. et al. Ultraviolet photoelectron spectroscopy of copper clusters. The Journal of Chemical Physics. 88, 5377–5382, https://doi.org/10.1063/1.454575 (1988).
- Taylor, K. J., Pettiette-Hall, C. L., Cheshnovsky, O. & Smalley, R. E. Ultraviolet photoelectron spectra of coinage metal clusters. *The Journal of Chemical Physics*. 96, 3319–3329, https://doi.org/10.1063/1.461927 (1992).
- Kostko, O., Morgner, N., Astruc Hoffmann, M. & von Issendorff, B. Photoelectron spectra of Nan- and Cu_n with n = 20-40: observation of surprising similarities. *The European Physical Journal D - Atomic, Molecular, Optical and Plasma Physics.* 34, 133–137, https://doi.org/10.1140/epjd/e2005-00099-3 (2005).
- Doye, J. P. K. & Wales, D. J. Global minima for transition metal clusters described by Sutton-Chen potentials. New Journal of Chemistry. 22, 733-744, https://doi.org/10.1039/A709249K (1998).
- Grigoryan, V. G., Alamanova, D. & Springborg, M. Structure and energetics of nickel, copper, and gold clusters. *The European Physical Journal D Atomic, Molecular, Optical and Plasma Physics.* 34, 187–190, https://doi.org/10.1140/epjd/e2005-00141-6 (2005).
- Grigoryan, V. G., Alamanova, D. & Springborg, M. Structure and energetics of Cu_N clusters with (2≤N≤150): An embedded-atommethod study. *Physical Review B.* 73, 115415, https://doi.org/10.1103/PhysRevB.73.115415 (2006).
- Erkoç, Ş. & Shaltaf, R. Monte Carlo computer simulation of copper clusters. *Phys. Rev. A.* 60, 3053–3057, https://doi.org/10.1103/ PhysRevA.60.3053 (1999).
- 25. Itoh, M., Kumar, V., Adschiri, T. & Kawazoe, Y. Comprehensive study of sodium, copper, and silver clusters over a wide range of sizes 2 ≤ N ≤ 75. *The Journal of Chemical Physics.* **131**, 174510, https://doi.org/10.1063/1.3187934 (2009).
- Hijazi, I. A. & Park, Y. H. Structure of pure metallic nanoclusters: Monte Carlo simulation and ab initio study. *The European Physical Journal D.* 59, 215–221, https://doi.org/10.1140/epjd/e2010-00133-5 (2010).
- Jaque, P. & Toro-Labbé, A. Characterization of copper clusters through the use of density functional theory reactivity descriptors. The Journal of Chemical Physics. 117, 3208–3218, https://doi.org/10.1063/1.1493178 (2002).
- Guvelioglu, G. H., Ma, P., He, X., Forrey, R. C. & Cheng, H. Evolution of Small Copper Clusters and Dissociative Chemisorption of Hydrogen. Phys. Rev. Lett. 94, 026103, https://doi.org/10.1103/PhysRevLett.94.026103 (2005).
- Deaven, D. M. & Ho, K. M. Molecular Geometry Optimization with a Genetic Algorithm. *Phys. Rev. Lett.* 75, 288–291, https://doi. org/10.1103/PhysRevLett.75.288 (1995).
- Gupta, R. P. Lattice relaxation at a metal surface. *Physical Review B.* 23, 6265–6270, https://doi.org/10.1103/PhysRevB.23.6265 (1981).
- Delley, B. An all-electron numerical method for solving the local density functional for polyatomic molecules. *The Journal of Chemical Physics*. 92, 508–517, https://doi.org/10.1063/1.458452 (1990).
- 32. Delley, B. From molecules to solids with the DMol3 approach. *The Journal of Chemical Physics.* 113, 7756–7764, https://doi.org/10.1063/1.1316015 (2000).
- Perdew, J. P., Burke, K. & Ernzerhof, M. Generalized Gradient Approximation Made Simple. *Physical Review Letters*. 77, 3865–3868, https://doi.org/10.1103/PhysRevLett.77.3865 (1996).
- Cleri, F. & Rosato, V. Tight-binding potentials for transition metals and alloys. *Physical Review B.* 48, 22–33, https://doi.org/10.1103/ PhysRevB.48.22 (1993).
- Hristova, E., Grigoryan, V. G. & Springborg, M. Structure and energetics of equiatomic K–Cs and Rb–Cs binary clusters. *The Journal of Chemical Physics*. 128, 244513, https://doi.org/10.1063/1.2944244 (2008).

Acknowledgements

This work was supported by the National Natural Science Foundation of China (Grant No. 11664038).

Author Contributions

H.D. and Z.W. conceived the concept and co-wrote the paper. C.Z., X.L., B.C. and A.A. performed the calculations. M.L. discussed and analyzed the data of simulations. All authors read and approved the final manuscript.

Additional Information

Supplementary information accompanies this paper at https://doi.org/10.1038/s41598-019-44055-z.

Competing Interests: The authors declare no competing interests.

Publisher's note: Springer Nature remains neutral with regard to jurisdictional claims in published maps and institutional affiliations.

Open Access This article is licensed under a Creative Commons Attribution 4.0 International License, which permits use, sharing, adaptation, distribution and reproduction in any medium or format, as long as you give appropriate credit to the original author(s) and the source, provide a link to the Creative Commons license, and indicate if changes were made. The images or other third party material in this article are included in the article's Creative Commons license, unless indicated otherwise in a credit line to the material. If material is not included in the article's Creative Commons license and your intended use is not permitted by statutory regulation or exceeds the permitted use, you will need to obtain permission directly from the copyright holder. To view a copy of this license, visit http://creativecommons.org/licenses/by/4.0/.

© The Author(s) 2019