

Received: 12 October 2017 Accepted: 18 December 2017 Published online: 02 February 2018

OPEN Third-order transport coefficients for localised and delocalised charged-particle transport

Peter W. Stokes¹, Ilija Simonović², Bronson Philippa³, Daniel Cocks¹, Saša Dujko² & Ronald D. White¹

We derive third-order transport coefficients of skewness for a phase-space kinetic model that considers the processes of scattering collisions, trapping, detrapping and recombination losses. The resulting expression for the skewness tensor provides an extension to Fick's law which is in turn applied to yield a corresponding generalised advection-diffusion-skewness equation. A physical interpretation of trap-induced skewness is presented and used to describe an observed negative skewness due to traps. A relationship between skewness, diffusion, mobility and temperature is formed by analogy with Einstein's relation. Fractional transport is explored and its effects on the flux transport coefficients are also outlined.

Very little data regarding third-order transport coefficients (the skewness tensor) can be found in the literature. This is understandable, since they have not been included in the interpretations of traditional swarm experiments. There is, however, a growing interest regarding these transport coefficients, partially due to estimations that third-order transport coefficients could be measured in the present or near future^{1,2}. It is also considered that third-order transport coefficients would be very useful, in combination with transport coefficients of a lower order, for determination of cross section sets, by means of inverse swarm procedure^{1,2}. Third-order transport coefficients are also required for the conversion of the hydrodynamic transport coefficients into transport data measured in steady state Townsend and arrival time spectra experiments^{3,4}. The skewness tensor can also be employed in fluid models of discharges, by pairing a generalised diffusion equation, which includes the contributions of the third-order transport coefficients, with Poisson's equation. This could be particularly important for discharges where ions play an important role⁵, or in situations where the hydrodynamic approximation is at the limit of applicability, as in the presence of sources and sinks of particles or in the close vicinity of physical

In this study, we are concerned with the form of the skewness tensor for charged-particle transport in the presence of trapped (localised) states. In particular, we are interested in the scenario where transport is dispersive. Dispersive transport is characterised by a mean squared displacement that increases sublinearly with time⁶. Due to this non-integer power-law dependence, we refer to dispersive transport as fractional transport throughout this study. Some examples of fractional transport include the trapping of charge carriers in local imperfections in semiconductors⁷⁻¹¹ and both electron¹²⁻¹⁴ and positronium¹⁵⁻¹⁷ trapping in bubble states within liquids. Third-order transport coefficients are expected to be more sensitive to the influence of non-conservative collisions than those of lower order, suggesting that the presence of such trapped states would significantly influence the skewness tensor. Indeed, skewness and other higher order transport coefficients are used to characterise fractional transport in a variety of contexts, including transport in biological cells¹⁸⁻²¹. Consider also Fig. 1, which plots the solution of the Caputo fractional advection-diffusion equation, a common model for fractional transport. This solution exhibits a large skewness in comparison to the accompanying Gaussian solution of the corresponding classical advection-diffusion equation.

In the following, we describe charged particle transport using a full phase-space kinetic model as defined by a generalised Boltzmann equation with a corresponding trapping and detrapping operator. In our previous papers^{22–24}, we introduced and studied such a generalised Boltzmann equation, deriving lower-order transport

¹College of Science and Engineering, James Cook University, Townsville, QLD 4811, Australia. ²Institute of Physics, University of Belgrade, PO Box 68, 11080, Zemun, Belgrade, Serbia. 3College of Science and Engineering, James Cook University, Cairns, QLD 4870, Australia. Correspondence and requests for materials should be addressed to P.W.S. (email: peter.stokes@my.jcu.edu.au)

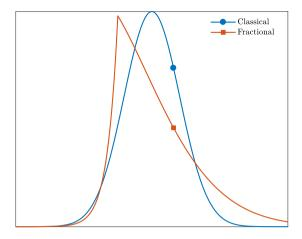


Figure 1. Skewed solution of the Caputo fractional advection-diffusion equation alongside the corresponding Gaussian solution of the classical advection-diffusion equation. Both pulses have evolved from an impulse initial condition. The cusp in the fractional solution denotes the location of this initial impulse.

coefficients (up to diffusion) and generalisations of the Einstein relation. We will extend the results of these papers to determine the skewness tensor. Calculations of the skewness tensor for the Boltzmann equation have been performed previously by a number of authors^{2,25–28}. We will use these earlier studies to confirm the structure of the skewness tensor and to benchmark our results in the trap-free case.

In Sec. 2 of this study, we outline a general phase-space kinetic model²³ for charged-particle transport via localised and delocalised states. This model is capable of describing both normal and fractional transport. We follow in Sec. 3 with a derivation of the flux transport coefficients for this model up to third order. Sec. 4 explores the structure of these transport coefficients and their symmetries under parity transformation. The transport coefficients are used to extend Fick's law, which leads to a generalised advection-diffusion-skewness equation, presented in Sec. 5. In this section, we also provide a physical interpretation of trap-induced skewness. By analogy with Einstein's relation, Sec. 6 provides a relation between skewness, diffusion, mobility and temperature. Sec. 7 looks at the case of fractional transport and its effects on the flux transport coefficients. Finally, Sec. 8 lists conclusions along with possible avenues for future work.

Phase-space kinetic model

We previously reported $^{22-24}$ the development of a phase-space kinetic model wherein charged particles scatter due to collisions, enter and leave traps and undergo recombination. In this model, free particles are described by a phase-space distribution function $f(t, \mathbf{r}, \mathbf{v})$, defined by the generalised Boltzmann equation

$$\left(\frac{\partial}{\partial t} + \mathbf{v} \cdot \frac{\partial}{\partial \mathbf{r}} + \frac{e\mathbf{E}}{m} \cdot \frac{\partial}{\partial \mathbf{v}}\right) f(t, \mathbf{r}, \mathbf{v}) = -\nu_{\text{coll}} [f(t, \mathbf{r}, \mathbf{v}) - n(t, \mathbf{r}) w(T_{\text{coll}}, \nu)] - \nu_{\text{trap}} [f(t, \mathbf{r}, \mathbf{v}) - \Phi(t) * n(t, \mathbf{r}) w(T_{\text{detrap}}, \nu)] - \nu_{\text{loss}}^{(\text{free})} f(t, \mathbf{r}, \mathbf{v}), \tag{1}$$

where **E** is the applied electric field and particles have charge e, mass m and number density $n(t, \mathbf{r}) \equiv \int \mathbf{d}\mathbf{v} f(t, \mathbf{r}, \mathbf{v})$. Here, collisions, trapping and free particle recombination occur at the constant frequencies ν_{coll} , ν_{trap} and $\nu_{\text{loss}}^{\text{(free)}}$, respectively. For collisions, the Bhatnagar—Gross—Krook (BGK) collision operator²⁹ has been used, which scatters particles isotropically according to a Maxwellian velocity distribution of background temperature T_{coll} . We define the Maxwellian velocity distribution of temperature T as

$$w(T, v) \equiv \left(\frac{m}{2\pi k_{\rm B}T}\right)^{\frac{3}{2}} \exp\left(-\frac{mv^2}{2k_{\rm B}T}\right),\tag{2}$$

where $k_{\rm B}$ is the Boltzmann constant. Similarly, we use the BGK-type operator introduced by Philippa *et al.*²² to describe the processes of trapping and detrapping. This operator specifies that particles leave traps with a Maxwellian distribution of velocities of temperature $T_{\rm detrap}$ after a delay that is governed by the distribution of trapping times $\phi(t)$. That is, trapping events are described mathematically as delayed scattering events. This distribution appears in Eq. (1) through the effective waiting time distribution

$$\Phi(t) \equiv e^{-\nu_{\text{loss}}^{(\text{trap})}t} \phi(t), \tag{3}$$

that takes into account trapped particle recombination at the frequency $\nu_{\rm loss}^{\rm (trap)}$.

Transport coefficients to third order

By integrating the generalised Boltzmann equation (1) throughout all of velocity space, we find the equation of continuity for the number density $n(t, \mathbf{r})$:

$$\left[\frac{\partial}{\partial t} + \nu_{\text{trap}}(1 - \Phi(t) *) + \nu_{\text{loss}}^{\text{(free)}}\right] n(t, \mathbf{r}) + \frac{\partial}{\partial \mathbf{r}} \cdot \mathbf{\Gamma}(t, \mathbf{r}) = 0, \tag{4}$$

where the particle flux is

$$\mathbf{\Gamma}(t, \mathbf{r}) \equiv \int d\mathbf{v} \mathbf{v} f(t, \mathbf{r}, \mathbf{v}). \tag{5}$$

In the weak-gradient hydrodynamic regime, physical quantities can be written as an infinite series of spatial gradients of the number density $n(t, \mathbf{r})^{30,31}$. In the case of the flux $\Gamma(t, \mathbf{r})$, such a density gradient expansion provides a generalisation of Fick's law:

$$\Gamma = Wn - D \cdot \frac{\partial n}{\partial \mathbf{r}} + Q \cdot \frac{\partial^2 n}{\partial \mathbf{r} \partial \mathbf{r}} - \cdots, \tag{6}$$

where W is the drift velocity vector, D is the rank-2 diffusion tensor and Q is the rank-3 skewness tensor. To determine these flux transport coefficients it is simply a matter of writing the solution of the generalised Boltzmann equation (1) itself as a density gradient expansion

$$f(t, \mathbf{r}, \mathbf{v}) = f^{(0)}(\mathbf{v})n + \mathbf{f}^{(1)}(\mathbf{v}) \cdot \frac{\partial n}{\partial \mathbf{r}} + \mathbf{f}^{(2)}(\mathbf{v}) : \frac{\partial^2 n}{\partial \mathbf{r} \partial \mathbf{r}} + \cdots,$$
(7)

and then evaluating the flux using Eq. (5), resulting in the transport coefficients

$$\mathbf{W} \equiv \int \mathrm{d}\mathbf{v} \mathbf{v} f^{(0)}(\mathbf{v}),\tag{8}$$

$$\mathbf{D} \equiv \int \! \mathrm{d}\mathbf{v} \mathbf{v} \mathbf{f}^{(1)}(\mathbf{v}),\tag{9}$$

$$\mathbf{Q} \equiv \int \! \mathrm{d}\mathbf{v} \, \mathbf{v} \mathbf{f}^{(2)}(\mathbf{v}). \tag{10}$$

Substituting the density gradient expansion of $f(t, \mathbf{r}, \mathbf{v})$ into the Boltzmann equation (1) and equating coefficients of spatial gradients, as done in Sec. IV of ref.²³, gives the following coefficients

$$f^{(0)}(\mathbf{s}) = \frac{\nu_{\text{coll}} w \left(\alpha_{\text{coll}}, s\right) + R \nu_{\text{trap}} w \left(\alpha_{\text{detrap}}, s\right)}{\nu_{\text{coll}} + R \nu_{\text{trap}} + \frac{e\mathbf{E}}{m} \cdot i\mathbf{s}},$$
(11)

$$\mathbf{f}^{(1)}(\mathbf{s}) = \frac{\nu_{\text{trap}} \mathbf{R}^{(1)} w \left(\alpha_{\text{detrap}}, \mathbf{s}\right) + f^{(0)}(\mathbf{s}) \left(\mathbf{W} - \nu_{\text{trap}} \mathbf{R}^{(1)}\right) - \iota \frac{\partial f^{(0)}}{\partial \mathbf{s}}}{\nu_{\text{coll}} + R \nu_{\text{trap}} + \frac{e\mathbf{E}}{m} \cdot \iota \mathbf{s}},$$
(12)

$$\mathbf{f}^{(2)}(\mathbf{s}) = \frac{\nu_{\text{trap}} \mathbf{R}^{(2)} w(\alpha_{\text{detrap}}, \mathbf{s}) - f^{(0)}(\mathbf{s}) \left(\mathbf{D} + \nu_{\text{trap}} \mathbf{R}^{(2)}\right) + \mathbf{f}^{(1)}(\mathbf{s}) \left(\mathbf{W} - \nu_{\text{trap}} \mathbf{R}^{(1)}\right) - \iota \frac{\partial \mathbf{f}^{(1)}}{\partial \mathbf{s}}}{\nu_{\text{coll}} + R \nu_{\text{trap}} + \frac{e\mathbf{E}}{m} \cdot \iota \mathbf{s}},$$
(13)

where a Fourier transform has been performed in velocity space, $f(\mathbf{s}) \equiv \int d\mathbf{v} e^{-\mathbf{t}\mathbf{s} \cdot \mathbf{v}} f(\mathbf{v})$. As in ref.²³, we have used the density gradient expansion of the concentration of particles leaving traps:

$$\Phi(t) * n(t, \mathbf{r}) = Rn + \mathbf{R}^{(1)} \cdot \frac{\partial n}{\partial \mathbf{r}} + \mathbf{R}^{(2)} \cdot \frac{\partial^2 n}{\partial \mathbf{r} \partial \mathbf{r}} + \cdots, \tag{14}$$

the coefficients of which are related to the flux transport coefficients through

$$\mathbf{R}^{(1)} \equiv \frac{R\langle t \rangle}{1 + \nu_{\text{trap}} R\langle t \rangle} \mathbf{W},\tag{15}$$

$$\mathbf{R}^{(2)} \equiv \frac{R\langle t^2 \rangle}{2(1 + \nu_{\text{trap}}R\langle t \rangle)^3} \mathbf{W} \mathbf{W} - \frac{R\langle t \rangle}{1 + \nu_{\text{trap}}R\langle t \rangle} \mathbf{D}, \tag{16}$$

where the time averages are defined

$$\langle \eta(t) \rangle \equiv \frac{1}{R} \int_0^\infty dt \Phi(t) e^{\left[\nu_{\text{loss}}^{(\text{free})} + \nu_{\text{trap}}(1-R)\right]t} \eta(t). \tag{17}$$

Applying this time average to unity results in an implicit definition for the initial coefficient R:

$$R \equiv \int_0^\infty \mathrm{d}t \Phi(t) e^{\left[\nu_{\text{loss}}^{\text{(free)}} + \nu_{\text{trap}}(1-R)\right]t}.$$
 (18)

Thus, for every trapping time distribution $\phi(t)$ there corresponds a value of R. Some values are tabulated in Appendix A of ref.²³.

Proceeding to evaluate Eqs (8-10) for the transport coefficients, we find

$$\mathbf{W} \equiv \frac{e\mathbf{E}}{m\nu_{\text{eff}}},\tag{19}$$

$$\mathbf{D} \equiv \frac{1}{\nu_{\text{eff}}} \left(\frac{k_{\text{B}} T_{\text{eff}}}{m} \mathbf{I} + \frac{1 + 2\nu_{\text{trap}} R \langle t \rangle}{1 + \nu_{\text{trap}} R \langle t \rangle} \mathbf{W} \mathbf{W} \right), \tag{20}$$

$$Q \equiv \left[1 + \left(\frac{1 + 2\nu_{\text{trap}}R\langle t\rangle}{1 + \nu_{\text{trap}}R\langle t\rangle}\right)^{2} - \frac{\nu_{\text{trap}}R\langle t^{2}\rangle}{4(1 + \nu_{\text{trap}}R\langle t\rangle)^{3}}\nu_{\text{eff}}\right] \frac{2\mathbf{WWW}}{\nu_{\text{eff}}^{2}}$$

$$+ \frac{1 + 2\nu_{\text{trap}}R\langle t\rangle}{1 + \nu_{\text{trap}}R\langle t\rangle} \frac{k_{\text{B}}T_{\text{eff}}}{m\nu_{\text{eff}}^{2}} (\mathbf{IW} + \mathbf{e}_{1}\mathbf{W}\mathbf{e}_{1} + \mathbf{e}_{2}\mathbf{W}\mathbf{e}_{2} + \mathbf{e}_{3}\mathbf{W}\mathbf{e}_{3})$$

$$+ \frac{\nu_{\text{trap}}R\langle t\rangle}{1 + \nu_{\text{trap}}R\langle t\rangle} \frac{\nu_{\text{coll}}}{\nu_{\text{eff}}} \frac{k_{\text{B}}(T_{\text{coll}} - T_{\text{detrap}})}{m\nu_{\text{eff}}} \frac{\mathbf{WI}}{\nu_{\text{eff}}}, \tag{21}$$

where \mathbf{e}_1 , \mathbf{e}_2 and \mathbf{e}_3 are standard orthonormal basis vectors and we have introduced the effective frequency and temperature:

$$\nu_{\rm eff} \equiv \nu_{\rm coll} + R\nu_{\rm trap},$$
 (22)

$$T_{\rm eff} \equiv \frac{\nu_{\rm coll} T_{\rm coll} + R\nu_{\rm trap} T_{\rm detrap}}{\nu_{\rm coll} + R\nu_{\rm trap}}.$$
(23)

We confirm that when there are no traps present, $\nu_{\rm trap} = 0$, the transport coefficients agree with those of the BGK collision model, previously found by Robson²⁶:

$$\mathbf{W} \equiv \frac{e\mathbf{E}}{m\nu_{\text{coll}}},\tag{24}$$

$$\mathbf{D} \equiv \frac{1}{\nu_{\text{coll}}} \left(\frac{k_{\text{B}} T_{\text{coll}}}{m} \mathbf{I} + \mathbf{W} \mathbf{W} \right), \tag{25}$$

$$\mathbf{Q} \equiv \frac{1}{\nu_{\text{coll}}^2} \left[\frac{k_{\text{B}} T_{\text{coll}}}{m} (\mathbf{IW} + \mathbf{e}_1 \mathbf{W} \mathbf{e}_1 + \mathbf{e}_2 \mathbf{W} \mathbf{e}_2 + \mathbf{e}_3 \mathbf{W} \mathbf{e}_3) + 4 \mathbf{W} \mathbf{W} \mathbf{W} \right]. \tag{26}$$

Structure and Symmetry of Transport Coefficients

If we align the basis vector \mathbf{e}_3 parallel to the applied electric field \mathbf{E} , the transport coefficients (19–21) take on the known tensor structure^{2,25,28,30,31}:

$$\mathbf{W} \equiv \begin{bmatrix} 0 \\ 0 \\ W \end{bmatrix}, \tag{27}$$

$$\mathbf{D} \equiv \begin{bmatrix} D_{\perp} & 0 & 0 \\ 0 & D_{\perp} & 0 \\ 0 & 0 & D_{\parallel} \end{bmatrix}$$
 (28)

$$\mathbf{Q}_{xab} \equiv \begin{bmatrix} 0 & 0 & Q_1 \\ 0 & 0 & 0 \\ Q_1 & 0 & 0 \end{bmatrix}, \tag{29}$$

$$\mathbf{Q}_{yab} \equiv \begin{bmatrix} 0 & 0 & 0 \\ 0 & 0 & Q_1 \\ 0 & Q_1 & 0 \end{bmatrix},\tag{30}$$

$$\mathbf{Q}_{zab} \equiv \begin{bmatrix} Q_2 & 0 & 0 \\ 0 & Q_2 & 0 \\ 0 & 0 & 2Q_1 + Q_2 + Q_3 \end{bmatrix},\tag{31}$$

where $a, b \in \{x, y, z\}$. Here, the drift velocity is defined by the speed

$$W \equiv \frac{eE}{m\nu_{\rm eff}},\tag{32}$$

the diffusion coefficient is defined by two components perpendicular and parallel to the field

$$D_{\perp} \equiv \frac{k_{\rm B} T_{\rm eff}}{m \nu_{\rm eff}},\tag{33}$$

$$D_{\parallel} \equiv D_{\perp} + \frac{1 + 2\nu_{\text{trap}}R\langle t \rangle}{1 + \nu_{\text{trap}}R\langle t \rangle} \frac{W^2}{\nu_{\text{eff}}},\tag{34}$$

and the skewness is defined by the three independent components

$$Q_{\rm l} \equiv \frac{1 + 2\nu_{\rm trap}R\langle t \rangle}{1 + \nu_{\rm trap}R\langle t \rangle} \frac{k_{\rm B}T_{\rm eff}}{m\nu_{\rm eff}} \frac{W}{\nu_{\rm eff}},\tag{35}$$

$$Q_{2} \equiv \frac{\nu_{\text{trap}}R\langle t \rangle}{1 + \nu_{\text{trap}}R\langle t \rangle} \frac{\nu_{\text{coll}}}{\nu_{\text{eff}}} \frac{k_{\text{B}} \left(T_{\text{coll}} - T_{\text{detrap}}\right)}{m\nu_{\text{eff}}} \frac{W}{\nu_{\text{eff}}},\tag{36}$$

$$Q_{3} \equiv \left[1 + \left(\frac{1 + 2\nu_{\text{trap}}R\langle t \rangle}{1 + \nu_{\text{trap}}R\langle t \rangle} \right)^{2} - \frac{\nu_{\text{trap}}R\langle t^{2} \rangle}{4(1 + \nu_{\text{trap}}R\langle t \rangle)^{3}} \nu_{\text{eff}} \right] \frac{2W^{3}}{\nu_{\text{eff}}^{2}}.$$
(37)

Although this is the case in general, there are situations where the skewness can be defined using fewer than three components. Indeed, this is the case for the BGK model as studied by Robson²⁶ where the skewness given by Eq. (26) is defined using only the components Q_1 and Q_3 , with $Q_2 = 0$. The component Q_2 vanishes in this case due to the simple Maxwellian source term used to describe scattered particles. For Q_2 to arise, it is necessary that this source term has some spatial dependence, as occurs for our model through the concentration of particles leaving traps, $\varphi(t) * n(t, \mathbf{r})$, and its density gradient expansion (14).

Lastly, we also confirm that the symmetry of transport coefficients with respect to the parity transformation $E \rightarrow -E$ depends on the parity of the order of each transport coefficient^{25,32}:

$$\mathbf{W} \to -\mathbf{W},$$
 (38)

$$\mathbf{D} \to \mathbf{D},$$
 (39)

$$\mathbf{Q} \to -\mathbf{Q}$$
. (40)

Generalised Advection-diffusion-skewness Equation

Using the density gradient expansion (6) for the flux $\Gamma(t, \mathbf{r})$ up to second spatial order in conjunction with the continuity equation (4) results in the generalised advection-diffusion-skewness equation

$$\left[\frac{\partial}{\partial t} + \nu_{\text{trap}}(1 - \Phi(t)*) + \nu_{\text{loss}}^{\text{(free)}}\right] n(t, \mathbf{r}) + \mathbf{W} \cdot \frac{\partial n}{\partial \mathbf{r}} - \mathbf{D}: \frac{\partial^2 n}{\partial \mathbf{r} \partial \mathbf{r}} + \mathbf{Q}: \frac{\partial^3 n}{\partial \mathbf{r} \partial \mathbf{r} \partial \mathbf{r}} = 0, \tag{41}$$

valid in the weak-gradient hydrodynamic regime. In Cartesian coordinates (x, y, z) with the electric field **E** aligned in the *z*-direction, the transport coefficients take the form of Eqs (27–31) and the advection-diffusion-skewness equation becomes

$$\left[\frac{\partial}{\partial t} + \nu_{\text{trap}}(1 - \Phi(t)*) + \nu_{\text{loss}}^{(\text{free})}\right] n(t, x, y, z) + W \frac{\partial n}{\partial z} - D_{\perp} \left(\frac{\partial^{2} n}{\partial x^{2}} + \frac{\partial^{2} n}{\partial y^{2}}\right) - D_{\parallel} \frac{\partial^{2} n}{\partial z^{2}} + 3Q_{\perp} \left(\frac{\partial^{2}}{\partial x^{2}} + \frac{\partial^{2}}{\partial y^{2}}\right) \frac{\partial n}{\partial z} + Q_{\parallel} \frac{\partial^{3} n}{\partial z^{3}} = 0,$$
(42)

where the skewness manifests as components perpendicular and parallel to the applied field^{2,5,28}:

$$Q_{\perp} \equiv \frac{Q_{\text{zxx}} + Q_{\text{xzx}} + Q_{\text{xxz}}}{3},\tag{43}$$

$$Q_{\parallel} \equiv Q_{zzz},\tag{44}$$

which in terms of the independent components (35-37) are

$$Q_{\perp} = \frac{2Q_1 + Q_2}{3},\tag{45}$$

$$Q_{\parallel} = 2Q_1 + Q_2 + Q_3. \tag{46}$$

Written in full, the perpendicular and parallel skewnesses are

$$Q_{\perp} = \frac{2D_{\perp}W}{3\nu_{\text{eff}}} + \frac{\nu_{\text{trap}}R\langle t \rangle}{1 + \nu_{\text{trap}}R\langle t \rangle} \left(D_{\perp} - \frac{k_{\text{B}}T_{\text{detrap}}}{3m\nu_{\text{eff}}}\right) \frac{W}{\nu_{\text{eff}}}, \tag{47}$$

$$Q_{\parallel} = 3Q_{\perp} + \frac{4W^{3}}{\nu_{\text{eff}}^{2}} + \frac{\nu_{\text{trap}}R\langle t \rangle}{1 + \nu_{\text{trap}}R\langle t \rangle} \left[6 - \frac{2}{1 + \nu_{\text{trap}}R\langle t \rangle} - \frac{\nu_{\text{eff}}\langle t^{2} \rangle}{2\langle t \rangle(1 + \nu_{\text{trap}}R\langle t \rangle)^{2}} \right] \frac{W^{3}}{\nu_{\text{eff}}^{2}}, \tag{48}$$

where terms present due to trapping have been grouped separately and the lower-order transport coefficients (32–34) have been used to simplify. An alternative form of the skewness tensor that makes use of these components explicitly is

$$\tilde{\mathbf{Q}}_{xab} \equiv \begin{bmatrix} 0 & 0 & 0 \\ 0 & 0 & 0 \\ 0 & 0 & 0 \end{bmatrix},\tag{49}$$

$$\tilde{\mathbf{Q}}_{yab} \equiv \begin{bmatrix} 0 & 0 & 0 \\ 0 & 0 & 0 \\ 0 & 0 & 0 \end{bmatrix}, \tag{50}$$

$$\tilde{\mathbf{Q}}_{zab} \equiv \begin{bmatrix} 3Q_{\perp} & 0 & 0 \\ 0 & 3Q_{\perp} & 0 \\ 0 & 0 & Q_{\parallel} \end{bmatrix},$$
(51)

where $a, b \in \{x, y, z\}$. This form was used by Robson²⁶ when expressing the BGK model skewness (26) and is valid only when the skewness is triple-contracted with a symmetric tensor, as occurs in the advection-diffusion-skewness equation (41).

To provide some physical intuition regarding the perpendicular and parallel skewness coefficients, Q_{\perp} and Q_{\parallel} we solve the advection-diffusion-skewness equation (42) for an impulse initial condition and perform contour plots of the resulting pulse in Fig. 2. Figure 2(a) considers the case of no skewness, $Q_{\perp} = Q_{\parallel} = 0$, and displays the expected Gaussian solution with elliptical contours due to anisotropic diffusion. Figure 2(b) and (c) consider positive perpendicular and parallel skewnesses, respectively. In both cases, it can be seen that skewness introduces asymmetry in the pulse in the direction of the field. In general, positive skewness can be seen to reduce the spread of particles behind the pulse, while enhancing the spread toward the front of the pulse. In Fig. 2(b) for positive perpendicular skewness, this change in particle spread primarily occurs transverse to the field, resulting in a

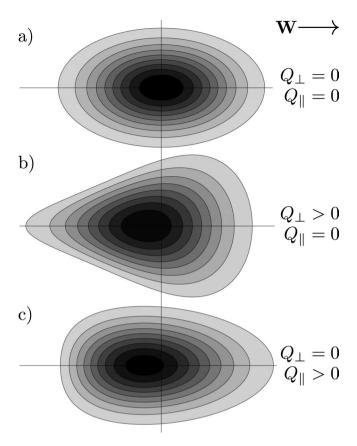


Figure 2. Contours of constant number density as defined by the advection-diffusion-skewness equation (42) with drift velocity **W** and anisotropic diffusion $D_{\parallel} > D_{\perp} > 0$ for no skewness, (**a**), positive perpendicular skewness, (**b**), and positive parallel skewness, (**c**). Each profile has evolved from an impulse initial condition. As the skewness tensor is odd under parity transformation, Eq. (40), the case of negative skewness can be considered by reflecting the above profiles horizontally across the vertical axis.

vaguely triangular pulse profile. In Fig. 2(c) for positive parallel skewness, this change in particle spread occurs longitudinally which, in the language of statistics, results in a distribution with positive skew.

In our previous paper²³, we interpreted the trap-induced anisotropic diffusion present in Eq. (34) as a consequence of the physical separation between trapped particles and free particles moving with the field. In a similar fashion, we can interpret the trap-induced skewness present in the perpendicular and parallel skewness coefficients (47) and (48). To achieve this, we plot the skewness against the detrapping temperature $T_{\rm detrap}$ for various mean trapping times in Fig. 3. The resulting plots are linear with gradients that characterise of the type of skewness caused by traps. That is, positive or negative gradients correspond respectively to positive or negative trap-based skewness.

When the mean trapping time is zero, the gradients in Fig. 3 are positive and traps cause positive skewness. This is to be expected as, in this case, trapping and detrapping simply act as an elastic scattering process with a positive skewness akin to Eq. (26) for the BGK collision model. As the mean trapping time increases, the nature of the skewness caused by traps changes, ultimately becoming negative for the parameters considered in Fig. 3. As illustrated in Fig. 2, negative skewness corresponds to an increased spread of particles behind the pulse. We interpret the increased spread here as being due to particles returning from traps. This interpretation implies that the skewness coefficients could become overall negative if particles remain trapped for a sufficient length of time before returning with a sufficiently large temperature. Indeed, these are the conditions for which the skewness coefficients become negative in Fig. 3.

This phenomenon of negative skewness has been observed previously by Petrović *et al.*⁵ in the calculation of the perpendicular skewness of electrons in methane. Only collisions were considered in this study and so trapping is evidently not a necessary condition for negative skewness to occur. However, it should be emphasised that the skewness is strictly positive when collisions are described by the simple BGK collision operator, as is seen in Eq. (26).

Relating skewness, mobility and temperature

The classical Einstein relation between diffusion, mobility and temperature is³³

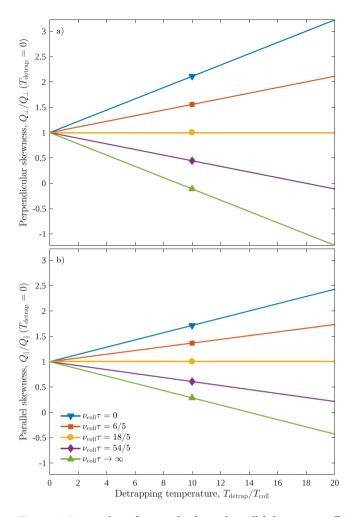


Figure 3. Linear plots of perpendicular and parallel skewness coefficients, Q_{\perp} and Q_{\parallel} versus the detrapping temperature $T_{\rm detrap}$. Here, traps are described by an exponential distribution of trapping times $\phi(t) = \frac{1}{\tau} \exp(-\frac{t}{\tau})$, and no recombination is considered, $\nu_{\rm loss}^{\rm (free)} = \nu_{\rm loss}^{\rm (trap)} = 0$. To perform these plots, we choose a trapping frequency of $\nu_{\rm trap}/\nu_{\rm coll} = 1/9$, while (b) also requires that we specify a drift velocity W, which we choose such that $mW^2/k_{\rm B}T_{\rm coll} = 1/4$. The gradients in (b) are of smaller magnitude than (a) due to the greater dependence of the parallel skewness (48) on the drift speed W as compared to the perpendicular skewness (47). Thus, as the drift speed decreases, the plots in (b) coincide with those in (a). When detrapping is instantaneous, $\tau=0$, the skewness gradients are positive, implying that the skewness caused by traps is also positive. As the mean trapping time τ increases, the skewness gradients decrease, becoming negative and implying a corresponding negative skewness due to traps. The limiting case of an infinite mean trapping time, $\tau\to\infty$, corresponds to fractional transport, which is the subject of Sec. 7. We observe from this figure that the skewness coefficients become overall negative when particles leave traps with a sufficiently large temperature $T_{\rm detrap}$ after a sufficiently long amount of time τ . This observation coincides with the illustration of skewness in Fig. 2 where negative skewness is characterised by an increased particle spread behind the pulse, which we attribute here to particles returning from traps.

$$\frac{\mathbf{D}}{K} = \frac{k_{\mathrm{B}}\mathbf{T}}{e},\tag{52}$$

where K is the mobility defined as satisfying $\mathbf{W} \equiv K\mathbf{E}$ and \mathbf{T} is the rank-2 temperature tensor. As seen by Eq. (20) for the diffusion coefficient, the phase-space model described by Eq. (1) has an enhanced diffusivity in the direction of the field due to trapping and detrapping. This enhancement manifests as the following generalised Einstein relation²⁴

$$\frac{\mathbf{D}}{K} = \frac{k_{\rm B}\mathbf{T}}{e} + \frac{\nu_{\rm trap}R\langle t \rangle}{1 + \nu_{\rm trap}R\langle t \rangle} \frac{m\mathbf{W}\mathbf{W}}{e}.$$
 (53)

By relating the skewness to the temperature tensor though this diffusion coefficient, we find a skewness analogue to the Einstein relation:

$$\mathbf{Q} \equiv \left[1 - \frac{\nu_{\text{trap}}R\langle t^{2}\rangle}{4(1 + \nu_{\text{trap}}R\langle t\rangle)^{3}}\nu_{\text{eff}}\right]^{2}\mathbf{W}\mathbf{W}\mathbf{W}$$

$$+ \frac{1 + 2\nu_{\text{trap}}R\langle t\rangle}{1 + \nu_{\text{trap}}R\langle t\rangle}\mathbf{D}\mathbf{W} + D_{\perp}\mathbf{e}_{1}\mathbf{W}\mathbf{e}_{1} + D_{\perp}\mathbf{e}_{2}\mathbf{W}\mathbf{e}_{2} + D_{\parallel}\mathbf{e}_{3}\mathbf{W}\mathbf{e}_{3}$$

$$+ \frac{\nu_{\text{trap}}R\langle t\rangle}{1 + \nu_{\text{trap}}R\langle t\rangle}\frac{\nu_{\text{coll}}}{\nu_{\text{eff}}}\frac{k_{\text{B}}(T_{\text{coll}} - T_{\text{detrap}})}{m\nu_{\text{eff}}}\mathbf{W}\mathbf{I}$$

$$+ \frac{\nu_{\text{trap}}R\langle t\rangle}{1 + \nu_{\text{trap}}R\langle t\rangle}\frac{\nu_{\text{coll}}}{\nu_{\text{eff}}}\frac{k_{\text{B}}(T_{\text{coll}} - T_{\text{detrap}})}{m\nu_{\text{eff}}}\frac{\mathbf{W}\mathbf{I}}{\nu_{\text{eff}}}.$$
(54)

Koutselos³⁴ has presented a similar relationship between the skewness tensor and lower-order transport coefficients for the case of the classical Boltzmann equation.

The case of Fractional Transport

For the phase-space kinetic model described by Eq. (1), fractional transport can occur when the distribution of trapping times has a heavy power-law tail of the form²³

$$\phi(t) \sim t^{-(1+\alpha)}. (55)$$

Note that, as transport here is dispersive in nature, the mean trapping time diverges:

$$\int_0^\infty \mathrm{d}t \phi(t)t \to \infty. \tag{56}$$

Consequently, the time averages defined by Eq. (17) also diverge, correspondingly affecting the transport coefficients. Thus, for fractional transport, the transport coefficients (19-21) take on the simpler form²³

$$\mathbf{W} = \frac{e\mathbf{E}}{m\nu_{\text{eff}}},\tag{57}$$

$$\mathbf{D} = \frac{1}{\nu_{\text{eff}}} \left(\frac{k_{\text{B}} T_{\text{eff}}}{m} \mathbf{I} + 2\mathbf{W} \mathbf{W} \right), \tag{58}$$

$$Q = \frac{2\mathbf{W}\mathbf{W}}{\nu_{\text{eff}}^{2}} + \frac{2(\mathbf{D}\mathbf{W} + D_{\perp}\mathbf{e}_{1}\mathbf{W}\mathbf{e}_{1} + D_{\perp}\mathbf{e}_{2}\mathbf{W}\mathbf{e}_{2} + D_{\parallel}\mathbf{e}_{3}\mathbf{W}\mathbf{e}_{3})}{\nu_{\text{eff}}} + \frac{\nu_{\text{coll}}}{\nu_{\text{eff}}} \frac{k_{B}(T_{\text{coll}} - T_{\text{detrap}})}{m\nu_{\text{eff}}} \frac{\mathbf{W}\mathbf{I}}{\nu_{\text{eff}}},$$
(59)

where the effective frequency is now defined

$$\nu_{\rm eff} \equiv \nu_{\rm coll} + \nu_{\rm trap} + \nu_{\rm loss}^{\rm (free)}$$
 (60)

Note that transport coefficients are now independent of the specific choice of the trapping time distribution $\phi(t)$, so long as the condition (55) for fractional transport is satisfied.

Knowledge of the skewness coefficient (59), as well as other higher-order transport coefficients, is useful for characterising fractional transport. For example, Norregaard *et al.*¹⁸ use higher-order moments to analyse the motion of biological particles.

Conclusion

We have explored the transport coefficients of a phase-space kinetic model (1) for both localised and delocalised transport. In particular, we have considered up to the third-order transport coefficient of skewness *bfQ*, which takes the form of a rank-3 tensor. The structure of the skewness tensor and its symmetry under parity transformation was found to be in agreement with previous studies. These transport coefficients provide an extension to Fick's law, Eq. (6), which we used to form a generalised advection-diffusion-skewness equation (41) with a non-local time operator. We observed trap-induced negative skewness and provided a corresponding physical interpretation. In addition, by analogy with Einstein's relation, the skewness was related to the mobility and temperature through Eq. (54). Lastly, the form of the transport coefficients for the particular case of fractional transport were outlined in Eqs (57–59).

There exist a number of possibilities for future work. The focus of this paper was on constant transport coefficients that define the flux in the hydrodynamic regime as the density gradient expansion (6). Transient transport coefficients and transport coefficients of the bulk were not considered. Ref.²³ outlines an analytical solution of the kinetic model (1) that could be used to compute such transport coefficients through time-varying velocity and spatial moments of the phase-space distribution function $f(t, \mathbf{r}, \mathbf{v})$.

Another extension to this work could be to explore what consequences energy-dependent collision, trapping and recombination frequencies have on the skewness. Such a generalisation for Eq. (1) was the focus of ref. 24 . This would allow for the derivation of a skewness analogue of Einstein's relation that would also take into account the field dependence of mobility 24 . This may also shed light on the recent results of Petrović *et al.*⁵, that suggest a correlation between the energy-dependent phenomenon of negative differential conductivity and skewness.

Lastly, it is important to note that the extension to Fick's law described in this paper is only useful when an electric field is present. Without an applied field, the drift velocity, skewness and all other odd-ordered transport coefficients would vanish. If we wish to extend Fick's law in such a situation, we must also consider the kurtosis coefficient, the next even-ordered transport coefficient beyond diffusion. The kurtosis can be found in a straightforward fashion from the rank-3 tensorial coefficient $\mathbf{f}^{(3)}(\mathbf{v})$ in the density gradient expansion (7) of the phase-space distribution function $f(t, \mathbf{r}, \mathbf{v})$, in the same way drift velocity, diffusion and skewness were found using Eqs (8–10).

Data availability statement. No datasets were generated or analysed during the current study.

References

- Pitchford, L. C., Boeuf, J. P. & Segur, P. Nonequilibrium Effects in Ion and Electron Transport, https://doi.org/10.1007/978-1-4613-0661-0 (Springer US, Boston, MA, 1990).
- Vrhovac, S. B., Petrović, Z. L., Viehland, L. A. & Santhanam, T. S. Third-order transport coefficients for charged particle swarms. The Journal of Chemical Physics 110, 2423–2430 (1999).
- 3. Dujko, S., White, R. D. & Petrović, Z. L. Monte Carlo studies of non-conservative electron transport in the steady-state Townsend experiment. *Journal of Physics D: Applied Physics* 41, 245205 (2008).
- 4. Kondo, K. & Tagashira, H. Nonequilibrium Effects in Ion and Electron Transport, vol. 23, http://stacks.iop.org/0022-3727/23/i=9/a=007?key=crossref.fbac2ae31a8a6e5eb9c110f88b4104cb, https://doi.org/10.1007/978-1-4613-0661-0 (Springer US, Boston, MA, 1990).
- Petrović, Z. L. et al. Non-equilibrium of charged particles in swarms and plasmas—from binary collisions to plasma effects. Plasma Physics and Controlled Fusion 59, 014026 (2017).
- Metzler, R., Barkai, E. & Klafter, J. Anomalous Diffusion and Relaxation Close to Thermal Equilibrium: A Fractional Fokker-Planck Equation Approach. *Physical Review Letters* 82, 3563–3567 (1999).
- 7. Scher, H. & Montroll, E. W. Anomalous transit-time dispersion in amorphous solids. Physical Review B 12, 2455-2477 (1975).
- Sibatov, R. T. & Uchaikin, V. V. Fractional differential kinetics of charge transport in unordered semiconductors. Semiconductors 41, 335–340 (2007).
- 9. Schubert, M. et al. Mobility relaxation and electron trapping in a donor/acceptor copolymer. Physical Review B 87, 024203 (2013).
- 10. Krüsemann, H., Godec, A. & Metzler, R. First-passage statistics for aging diffusion in systems with annealed and quenched disorder. *Physical Review E* **89**, 040101 (2014).
- 11. Krüsemann, H., Schwarzl, R. & Metzler, R. Ageing Scher-Montroll Transport. Transport in Porous Media 115, 327-344 (2016).
- 12. Mauracher, A. *et al.* Detection of Negative Charge Carriers in Superfluid Helium Droplets: The Metastable Anions He *- and He 2 *-. *The Journal of Physical Chemistry Letters* **5**, 2444–2449 (2014).
- 13. Borghesani, A. F. & Santini, M. High-temperature electron localization in dense He gas. Physical Review E 65, 056403 (2002).
- 14. Sakai, Y., Schmidt, W. F. & Khrapak, A. High- and low-mobility electrons in liquid neon. Chemical Physics 164, 139-152 (1992)
- 15. Stepanov, S. V. et al. Positronium in a Liquid Phase: Formation, Bubble State and Chemical Reactions. Advances in Physical Chemistry 2012, 1–17 (2012).
- 16. Stepanov, S. V. et al. A molecular basis of the bubble model of positronium annihilation in liquids. *Physica B: Condensed Matter* **322**, 68–79 (2002).
- Charlton, M. & Humberston, J. W. Positron Physics, https://www.cambridge.org/core/product/identifier/9780511535208/type/book (Cambridge University Press, Cambridge, 2000).
- Norregaard, K., Metzler, R., Ritter, C. M., Berg-Sørensen, K. & Oddershede, L. B. Manipulation and Motion of Organelles and Single Molecules in Living Cells. Chemical Reviews 117, 4342–4375 (2017).
- 19. Schwarzl, M., Godec, A. & Metzler, R. Quantifying non-ergodicity of anomalous diffusion with higher order moments. *Scientific Reports* 7, 3878 (2017).
- 20. Höfling, F. & Franosch, T. Anomalous transport in the crowded world of biological cells. *Reports on Progress in Physics* **76**, 046602 (2013)
- Magdziarz, M., Weron, A., Burnecki, K. & Klafter, J. Fractional Brownian Motion Versus the Continuous-Time Random Walk: A Simple Test for Subdiffusive Dynamics. *Physical Review Letters* 103, 180602 (2009).
- 22. Philippa, B., Robson, R. E. & White, R. D. Generalized phase-space kinetic and diffusion equations for classical and dispersive transport. *New Journal of Physics* 16, 073040 (2014).
- Stokes, P. W., Philippa, B., Cocks, D. & White, R. D. Solution of a generalized Boltzmann's equation for nonequilibrium charged-particle transport via localized and delocalized states. *Physical Review E* 93, 032119 (2016).
- 24. Stokes, P. W., Philippa, B., Cocks, D. & White, R. D. Generalized balance equations for charged particle transport via localized and delocalized states: Mobility, generalized Einstein relations, and fractional transport. *Physical Review E* **95**, 042119 (2017).
- 25. Whealton, J. H. & Mason, E. A. Transport coefficients of gaseous ions in an electric field. Annals of Physics 84, 8-38 (1974).
- 26. Robson, R. Nonlinear Diffusion of Ions in a Gas. *Australian Journal of Physics* **28**, 523 (1975).
- 27. Larsen, P. H., Skullerud, H. R., Lovaas, T. H. & Stefansson, T. Transport coefficients and interaction potentials for lithium ions in helium and argon. *Journal of Physics B: Atomic, Molecular and Optical Physics* 21, 2519–2538 (1988).
- 28. Koutselos, A. D. Third-order transport properties of ions in electrostatic fields. Chemical Physics 270, 165-175 (2001).
- 29. Bhatnagar, P. L., Gross, E. P. & Krook, M. A Model for Collision Processes in Gases. I. Small Amplitude Processes in Charged and Neutral One-Component Systems. *Physical Review* **94**, 511–525 (1954).
- 30. Robson, R. E. Introductory Transport Theory for Charged Particles in Gases, http://www.worldscientific.com/worldscibooks/10.1142/6225 (WORLD SCIENTIFIC, 2006).
- 31. Robson, R., White, R. & Hildebrandt, M. Fundamentals of Charged Particle Transport in Gases and Condensed Matter (CRC Press, 2017)
- 32. White, R. D., Ness, K. F., Robson, R. E. & Li, B. Charged-particle transport in gases in electric and magnetic fields crossed at arbitrary angles: Multiterm solution of Boltzmann's equation. *Physical Review E* 60, 2231–2249 (1999).
- 33. Einstein, A. Über die von der molekularkinetischen Theorie der Wärme geforderte Bewegung von in ruhenden Flüssigkeiten suspendierten Teilchen. *Annalen der Physik* 322, 549–560 (1905).
- 34. Koutselos, A. D. Third-order transport properties of ion-swarms from mobility and diffusion coefficients. *Chemical Physics* **315**, 193–200 (2005).

Acknowledgements

The authors gratefully acknowledge the useful discussions with Prof. Robert Robson and the financial support of the Australian Research Council. IS and SD are supported by the Grants No. ON171037 and III41011 from the Ministry of Education, Science and Technological Development of the Republic of Serbia. PS is supported by an Australian Government Research Training Program Scholarship.

Author Contributions

Section I was written by P.S., I.S., S.D. and R.W. Section II was written by P.S., B.P. and R.W. Section III was written by P.S., I.S., S.D. and R.W. Section IV was written by P.S., I.S. and S.D. Section V was written by P.S., B.P. and D.C. Section VI was written by P.S., B.P. and R.W. Section VIII was written by P.S., I.S., S.D., D.C. and R.W. Figure 1 was prepared by P.S. and B.P. Figure 2 was prepared by P.S. Figure 3 was prepared by P.S. and D.C.

Additional Information

Competing Interests: The authors declare that they have no competing interests.

Publisher's note: Springer Nature remains neutral with regard to jurisdictional claims in published maps and institutional affiliations.

Open Access This article is licensed under a Creative Commons Attribution 4.0 International License, which permits use, sharing, adaptation, distribution and reproduction in any medium or format, as long as you give appropriate credit to the original author(s) and the source, provide a link to the Creative Commons license, and indicate if changes were made. The images or other third party material in this article are included in the article's Creative Commons license, unless indicated otherwise in a credit line to the material. If material is not included in the article's Creative Commons license and your intended use is not permitted by statutory regulation or exceeds the permitted use, you will need to obtain permission directly from the copyright holder. To view a copy of this license, visit http://creativecommons.org/licenses/by/4.0/.

© The Author(s) 2018