SCIENTIFIC REPORTS

Received: 17 November 2016 Accepted: 16 November 2017 Published online: 04 December 2017

OPEN CO₂ fixation in above-ground biomass of summer maize under different tillage and straw management treatments

Qianqian Feng¹, Jing Xu¹, Yayun Zhang¹, Xiaosha Li¹, Jiaojiao Xu¹, Huifang Han¹, Tangyuan Ning¹, Rattal Lal² & Zengjia Li¹

This study was conducted to quantify the potential for CO₂ fixation in the above-ground biomass of summer maize (Zea mays L.) under different tillage and residue retention treatments. The treatments were paired and included conventional tillage with straw removed (CT₀), conventional tillage with straw retained (CT_s), no-till with straw removed (NT₀), no-till with straw retention (NT_s), subsoiling with straw removed (SS₀), and subsoiling with straw retained (SS_c). The results indicated that NT_c and SS_c can enhance translocation of photosynthates to grains during the post-anthesis stage. SS_s showed the highest total production (average of 7.8 Mg ha⁻¹), carbon absorption by crop (Cd) (average of 9.2 Mg C ha⁻¹), and total C absorption (Ct) (average of 40.4 Mg C ha⁻¹); and NT_s showed the highest contribution of post-anthesis dry matter translocation to grain yield (average of 74%). Higher CO₂ emission intensity and CO₂ fixation efficiency (CFE) were observed for straw retention treatments. In comparison with CT_s, the mean CFE (%) over four years increased by 26.3, 19.0, 16.5, and 9.4 for NT₀, SS₀, NT_s, and SS_s, respectively. Thus, SSs and NTs systems offer the best options for removing CO2 from the atmosphere while enhancing crop productivity of summer maize in the North China Plain.

The rising atmospheric CO₂ concentration is recognized as the primary cause of global climate change. In general, agricultural ecosystems have the potential to enhance carbon sequestration in the soil^{1,2}. A significant part of soil C is present in cultivated soils that occupy about 35% of the global land surface, and agricultural management has the potential to be a powerful tool for climate change mitigation and to increase soil fertility through soil organic carbon (SOC) sequestration³. Thus, adopting agricultural best management practices (BMPs) can change SOC decomposition and CO₂ emission^{4,5}. Tillage is one of the most important agricultural management practices to impact crop production⁶ and alter SOC sequestration² along with changing CO₂ emission⁷. A primary management option to increase SOC storage therefore is to increase inputs of biomass-carbon (C) into the soil (i.e., retention of crop residues on the soil)².

The global demand for food production is increasing because of an increase in world population. Therefore, a strong increase in crop yield is needed to feed the world⁸. Grain yield of maize (Zea mays L.) is affected by a complex interaction of CO₂ absorption from the atmosphere through photosynthesis, use efficiency of radiation for the above-ground (shoot) biomass production, and the harvest index (Hi). Higher the CO₂-use efficiency of a cropping system, greater is the C resource that can be captured into the above-ground biomass resulting in a higher grain yield. The C stored in the stem is the most important, especially at the post-anthesis stage because of its translocation from dry matter into the grain yield^{9,10}. The natural capacity of crop growth being an important factor that affects CO₂ fixation per plant, any increase in CO₂ fixation by agricultural crops occurs through increase in dry weight of the biomass produced¹¹. Therefore, a strategy of removing CO₂ from the atmosphere is to grow plants thereby sequestering CO_2 into biomass through photosynthesis, and converting it into $SOC^{12,13}$.

Hence, traditional agricultural systems must adopt BMPs to enhance the potential of C sequestration in agricultural ecosystems. Most research has thus far been focused on SOC sequestration and change in SOC stocks.

¹College of Agronomy, State Key Laboratory of Crop Biology, Shandong Key Laboratory of Crop Biology, Shandong Agricultural University, Tai'an, 271018, Shandong, P.R. China. ²Carbon Management and Sequestration Center, School of Environment and Natural Resources, The Ohio State University, Columbus, OH, 43210, USA. Correspondence and requests for materials should be addressed to H.H. (email: hhf@sdau.edu.cn)

SOC sequestration in the crop production system provides a good indicator to evaluate C sequestration. While prior research has focused on enhancing C sequestration in soil, C stocks in the above-ground biomass of crops (e.g., maize, rice, wheat, and other grasses) is another pathway of C storage which has not been given the attention it deserves. Thus far, potential contribution of the above-ground biomass associated with agricultural practices has largely been overlooked^{14,15}. Further, it is critical to find effective measures to increase C sequestration rate in the biomass of agro-ecosystems. While, a notable progress has been made in quantifying C stocks in forests^{16,17}, knowledge of C stocks in agricultural ecosystems is scanty, and any empirical relationship between above-ground biomass allocation and C stocks is mostly unknown^{18,19}.

Therefore, this research was designed on the hypothesis that the efficiency of CO_2 fixation (CFE) in the above-ground biomass of summer maize can be manipulated through controlled tillage methods and residue retention. The overall aims of this study were to: (1) quantify changes in C stock in the above-ground dry matter as influenced by different soil tillage and straw management treatments, and (2) calculate CFE in the above-ground biomass as affected by tillage methods and straw retention. This study is designed to provide valuable information on choosing best conservation agricultural practices based on crop establishment and efficient C management systems, and for achieving sustainable and high productivity, C stocks, and improved soil health and quality.

Methods

Site description. The experiment was conducted on a brown loam soil, classified as an Udoll according to the U.S. soil taxonomy²⁰, at the Agronomy Station of Shandong Agricultural University ($36^{\circ}10'19''$ N, $117^{\circ}9'03''E$) located in the North China Plain (NCP). The current experiment was conducted from 2011 to 2014 during the summer maize-growing seasons. During these years, the summer maize (Zhengdan 958) was planted at a rate of 66600 seeds ha⁻¹ after the winter wheat (*Triticum aestivum* L) was harvested. The summer maize was planted at a spacing of 27 cm within and 60 cm between the rows. The characteristics of the surface soil (0–20 cm) were as follows: SOM content: 1.35%, total concentration of N: 1.3 g kg⁻¹, total P: 13.6 g kg⁻¹, rapidly available N: 91.6 mg kg⁻¹, and rapidly available P: 15.1 mg kg⁻¹. Summer maize was seeded on June 6, 8, 13, and 20, and was harvested on October 15, 18, 15, and 15 in 2011, 2012, 2013, and 2014, respectively. Base fertilizer applied at the seeding included N, P₂O₅, and K₂O at the rates of 120, 120, and 100 kg ha⁻¹, respectively. In addition, 120 kg ha⁻¹ of N was top-dressed during the jointing stage. The fertilizers were banded over the rows, and no irrigation was used during the summer maize-growing seasons.

Experimental design. The experimental site was prepared using a randomized block design with three replications. Three tillage treatments were initiated in 2002 and included: no-till (NT), subsoiling (SS), and conventional tillage (CT). The designated tillage practices were performed each autumn after the harvest of maize. Each tillage system involved two straw management treatments. The straw retained (S) treatment involved mechanically chopping straw into 3–5 cm long pieces and mulched on the soil surface, shallowly incorporating it under NT_s, incorporated into the soil by moldboard ploughing to a depth of 20 cm under CT_s, and buried to a depth of 40 cm by subsoiling under SS_s treatment; The straw removed (0) treatment involved removing the above-ground part of plants is removed and leaving a stubble height of 5–10 cm. The NT₀ plots did not undergo any disturbance, except for seeding drill, while CT₀ plots underwent moldboard ploughing to a depth of 20 cm, and the SS₀ plots underwent subsoiling to a depth of 40 cm. The plots were disked twice before planting. An NT planter was used to plant summer maize in all the treatments. The plot size for the main plots and subplots was 60×15 m and 15×15 m, respectively.

Measurements. *Yield and yield component.* The grain yields of maize were determined in late September after maturity every year with samples from an area of 8 m^2 in the central rows of each plot. Yield components were measured from each sample, including numbers of productive ear, grains per ear, and one thousand grain weight.

Dry matter accumulation and translocation. In the later growing stage of anthesis and maturity in 2013 and 2014, samples of 5 plants per plot were selected randomly and cut manually at the ground level to determine the above-ground dry matter accumulation every year. In the laboratory, samples were divided into vegetative organs (including leaves, stems, leaf sheaths, cobs, and bracts) and ears, and their weight noted after first exposing the samples to 105 °C for 0.5 h and thereafter to 85 °C until constant weight. Various parameters related to dry matter measurements were calculated according to Liu *et al.* (2016)¹⁰:

$$DMR = DM - DM^*$$
(1)

where, DMR is the dry matter translocation (kg ha⁻¹); DM is the dry matter of the vegetative organs at anthesis stage (kg ha⁻¹); and DM* is the dry matter of the vegetative organs (excluding grains) at maturity stage (kg ha⁻¹). The respiration and root dry matter translocation were not taken into account in this equation.

$$DMRE = (DMR/DM) \times 100$$
(2)

where, DMRE is the efficiency of dry matter translocation (%).

$$CDMRG = (DMR/GY) \times 100$$
 (3)

where, CDMRG is the contribution of post-anthesis dry matter translocation to grain yield (%); GY is the grain yield (kg ha^{-1}).

Plant carbon translocation. The C absorption rate at specific growing stages of the summer maize was calculated according to Li *et al.* (2000)²¹:

$$C_{d} = C_{f} \times D_{w} = C_{f} \times Y_{w}/H_{i}$$
(4)

where, C_d is the C absorption by summer maize at the specific growing stage; C_f is the C source efficiency for synthesizing dry matter (0.4709); Y_w is the economical yield; D_w is the organic yield; H_i is the index (0.40).

Following the summer maize assimilation of CO_2 and release of O_2 into the air through photosynthesis, carbohydrates were synthesized during the growth. Therefore, the amount of the absorbed C can be calculated with the increase in the weight of dry matter. The total C stock for the summer maize growth (Ct) was calculated by using Eq. 5:

$$Ct = \sum Cd$$
 (5)

where, Ct is the total C stock during the entire summer maize growth season; and Cd is the C absorption of the summer maize at specific growing stage.

 CO_2 emission. The rate of soil respiration was measured using an LI-8100 soil CO_2 flux system with static chambers made of polyvinyl pipe for obtaining samples of soil air. The gas chamber was 15.7 cm in height and 25.0 cm in diameter, and was inserted tightly into the ground between the rows without removing any of the surface soil. A sample of the CO_2 evolved was obtained and analyzed five times during each growing period. Each sampling lasted for less than 2 min on a sunny day between 09:00 and 10:00 am.

The intensity of CO_2 emission per grain yield (Mg CE Mg⁻¹) was calculated based on the relationship of grain yield per cumulative CO_2 emission at maturity. The cumulative CO_2 emission was calculated by using the method of Liu¹⁵ as shown in Eq. 6:

$$M = (F_{i+1} + F_i)/2 \times (t_{i+1} - t_i) \times 24$$
(6)

where, M is the cumulative emission of CO_2 (mg cm⁻²); F is the soil surface CO_2 flux (kg CO_2 ha⁻¹ h⁻¹); i is the sample number; and t is the number of days after sowing.

 CO_2 fixation efficiency. CO_2 fixation efficiency (CFE; Mg yield CE Mg⁻¹) is evaluated by CO_2 use efficiency per grain yield that is equivalent to the emitted CO_2 that was fixed by grain yield and is calculated as:

$$CFE = Y/CF$$
 (7)

where, Y is the grain yield of the maize (Mg), which was measured at maturity on an area of 8 m^2 corresponding to the central rows of each plot; and CF is the CO₂ flux per unit (Mg CE ha⁻¹).

Data analysis. The experimental results are presented as means and standard deviations. Multiple comparisons were made using the least significant difference (LSD) test at p = 0.05 level. The data were statistically analyzed using analysis of variance (ANOVA) through the SPSS statistical analysis package (Version 13.0) at p = 0.05 level of significance.

Results

Yield and yield compositions. Tillage methods and straw retention significantly influenced the summer maize ear grain number (p < 0.05), which under NT_s treatment was less than that under CT_s and SS_s treatments (Table 1). Straw retention increased summer maize 1000-grain weight and the ear grain number. However, no significant difference in the number of productive ears was observed among different treatments. During the four years, SS_s had the highest production (average: 7.8 Mg ha⁻¹). The grain yield under different treatments in 2011 followed the order of SS_s > CT_s > NT_s, wherein the grain yield under the SS_s treatment was 5.1% more, and that under NT_s was significantly decreased by 2.1% lower (p < 0.01) than that under CT_s treatment. Analyses of the data for 2011 and 2012 for tillage methods showed that the production for CT_s, NT_s, and SS_s treatments were 6.0, 6.0, and 6.2 Mg ha⁻¹, respectively. The SS_s treatment significantly increased the yield of summer maize (p < 0.05), and the ratio of yield increase was 2.2%. There was no significant difference in maize yield between NT_s and CT_s (p > 0.05). In addition, the crop production in treatments without and with residue retention. The production under NT₀ treatment was the lowest in all the four years of the study. It was 7.0 and 6.9 Mg ha⁻¹ in 2011 and 2012, respectively, and declined further in 2013 and 2014.

Based on the production under CT_0 in 2011, the relative production was calculated for the other years. Results showed that most treatments with straw retention had a ratio of >1. In comparison with the yield under CT_0 treatment in 2011, relative production under SS_S was increased by 13.0, 14.0, 14.0, and 6.0% in 2011, 2012, 2013, and 2014, respectively.

Dry matter translocated from vegetative organs to grain after anthesis. After the anthesis of summer maize, translocation efficiency of dry matter from the vegetative organs ranged from 8.0–32.9% in 2013, and 8.0–37.8% in 2014 (Table 2). The contribution of dry matter translocation to grain yield ranged from 15.3–58.9% in 2013 to 14.0–89.4% in 2014.

The amount (DMR), efficiency (DMRE), and contribution to grain yield (CDMRG) of dry matter translocation from the vegetative organs to grains was the highest under NT_s and the lowest under SS_s . However, dry

Year	Treatment	1000-grain weight (g)	Grain number per ear (grain ear ⁻¹)	Number of productive ear $(10^4 \text{ ear ha}^{-1})$	Yield (Mg ha ⁻¹)	Relative yield (%)
2011	CT ₀	312.6d	521.8b	6.7a	7.0d	1.0
	CTs	321.0a	525.5a	6.7a	7.8b	1.1
	NT ₀	311.3d	513.3d	6.7a	7.0d	1.0
	NTs	319.9ab	518.0c	6.7a	7.7b	1.1
	SS ₀	317.3c	519.9c	6.7a	7.2c	1.0
	SSs	320.5a	525.5a	6.7a	7.9a	1.1
2012	CT ₀	313.7d	529.0b	6.7a	7.1c	1.0
	CTs	319.0ab	533.6a	6.7a	7.8ab	1.1
	NT ₀	309.5e	514.3d	6.7a	6.9d	1.0
2012	NTs	317.4b	529.9b	6.7a	7.9a	1.1
	SS ₀	316.0c	529.0b	6.7a	7.1c	1.0
	SSs	319.8a	528.1b	6.7a	7.9a	1.1
	CT ₀	298.8g	549.0a	6.7a	6.4e	0.9
	CTs	327.4b	514.1b	6.7a	7.4c	1.1
2013	NT ₀	326.8b	468.2d	6.7a	7.1d	1.0
2013	NTs	327.7b	482.2d	6.7a	7.4c	1.1
	SS ₀	311.0f	513.1b	6.7a	7.7b	1.1
	SSs	330.0a	499.3c	6.7a	8.0a	1.1
	CT ₀	312.7d	387.2f	6.7a	5.5e	0.8
2014	CTs	359.7b	481.1b	6.7a	7.0c	1.0
	NT ₀	329.9c	487.3a	6.7a	6.4d	0.9
	NTs	334.4c	446.2c	6.7a	7.0c	1.0
	SS ₀	310.8d	442.9c	6.7a	7.3b	1.1
	SS _S	349.1a	384.4f	6.7a	7.4a	1.1

Table 1. Effects of tillage methods and straw retention on grain yield and yield components for summer maize (2011–2014). CT_0 represent conventional tillage with straw removed, CT_S represent conventional tillage with straw retained, NT_0 represent no-till with straw removed, NT_S represent no-till with straw retained, SS_0 represent subsoiling with straw removed, and SS_S represent subsoiling with straw retained. a, b, and c are \pm standard errors of means (n = 3).

Year	Treatment	DM (g)	DM*(g)	DMR (g)	DMRE (%)	CDMRG (%)
	CT ₀	119.7bc	89.3c	30.4b	25.0b	47.7b
	CTs	114.4c	99.3b	15.1d	13.1d	20.4d
2013	NT ₀	126.1b	84.6c	14.0d	12.4d	19.0e
2013	NTs	115.0c	101.0b	41.5a	32.9a	58.9a
	SS ₀	122.8b	100.1b	22.8c	18.7c	29.5c
	SSs	137.3a	125.1a	12.2d	8.0e	15.3e
	CT ₀	125.4c	94.6c	30.8c	24.6c	56.3c
	CTs	141.5b	111.2a	30.3c	21.4c	43.6d
2014	NT ₀	137.3b	92.9c	44.5b	32.4b	69.7b
2014	NTs	164.6a	102.3b	62.2a	37.8a	89.4a
	SS ₀	124.7c	100.1b	24.7d	19.8d	33.7e
	SSs	128.8c	118.5a	10.4e	8.0e	14.0f

.....

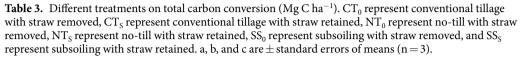
Table 2. The amount of dry matter translocation from vegetative organs to grain and the accumulation amount after anthesis. CT_0 represent conventional tillage with straw removed, CT_S represent conventional tillage with straw retained, NT_0 represent no-till with straw removed, NT_S represent no-till with straw retained, SS_0 represent subsoiling with straw removed, and SS_S represent subsoiling with straw retained. DM represent dry matter at post-anthesis period, DM* represent dry matter at maturity, DMR represent dry matter translocation, DMRE represent dry matter translocation efficiency, CDMRG represent contribution of dry matter translocation to grain yield. (1) Means of 5 stem per pot; (2) Different letters of a-e mean significant differences at 5% level.

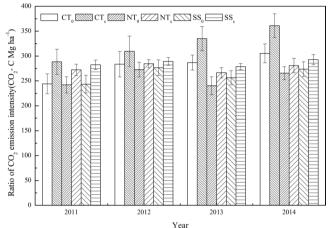
.....

matter after the anthesis and maturity stage of aerial parts per unit area in two years was the highest under SS_S treatment, indicating the high potential to improve the transport efficiency under SS_S .

Carbon absorption. The data in Table 3 show the significant effects of tillage methods and straw retention on C absorption by maize and total carbon absorption during the summer maize growing season.

Treatment Year	CT ₀	CTs	NT ₀	NTs	SS ₀	SSs	
Cd_m (2011–2014) Carbon absorption of summer maize at mature stage							
2011	8.2e	9.1b	8.2e	9.0c	8.4d	9.3a	
2012	8.4c	9.2b	8.1d	9.3a	8.4c	9.3a	
2013	7.5e	8.7c	8.3d	8.7c	9.1b	9.4a	
2014	6.4e	8.2c	7.5d	8.2c	8.6b	8.7a	
Ct (2013–2014) Total Carbon absorption							
2013	31.0d	36.6c	39.9b	36.3c	36.8c	41.5a	
2014	32.9e	39.1a	37.4b	36.0cd	36.7c	39.3a	





.....

Figure 1. Effects of tillage methods and straw retention on the ratio of CO_2 emission intensity per grain yield in summer maize growing seasons 2011–2014 (CO_2 -C Mg ha⁻¹). CT_0 represent conventional tillage with straw removed, CT_S represent conventional tillage with straw retained, NT_0 represent no-till with straw removed, NT_S represent no-till with straw retained, SS_0 represent subsoiling with straw removed, and SS_S represent subsoiling with straw retained. Bars are \pm standard errors of means (n = 3).

The C absorption by summer maize at maturity stage (Cd_m) in four years from 2011 to 2014 and total C absorption (Ct) in two years were the highest under SS_0 and SS_s treatments, and the average absorption increased by 20.3% compared to the lowest under CT_0 treatment. The total C absorption was increased by 33.8% and 19.5% under SS_s compared to CT_0 in 2013 and 2014, respectively. Our results indicate that under the SS_s treatment, not only was the absorption of C high, but translocation of C from stem to grain was more, implying that this treatment was efficient for carbon transfer contributing to efficient C management.

Carbon dioxide (CO₂) emission intensity. CO_2 emissions intensity can be estimated with the CO_2 emission per unit of maize grain yield, a high value of which depends almost exclusively on soil management (Fig. 1). The CO_2 emission intensity under CT_5 treatment was the highest, and was significantly higher under straw retention treatments than under straw removed treatments. These results indicate that straw retention treatments significantly increased C emission, which significantly enhanced soil respiration intensity. Among the three methods of tillage, CO_2 emission intensity was the lowest under NT_5 , medium under SS_5 , and the highest under CT_5 .

CO₂ fixation efficiency per grain yield (CFE). CFE was significantly higher under straw removed than under the straw retained treatments, and was significantly higher under NT_s and SS_s than under CT_s treatment (Fig. 2). Thus, the CFE under NT_0 (average of 39.3 Mg yield Mg^{-1} CE) was the highest among all treatments. The average CFE was 34.1 Mg yield Mg^{-1} CE under SS_s , and 36.3 Mg yield Mg^{-1} CE under NT_s . While the straw retention significantly increased soil C emission and the CO₂ fixation efficiency, the use of NT and SS with straw retention is a priority for in-depth research.

Discussion

In cereals and particularly in maize production, post-anthesis assimilation can enhance and stabilize crop yield. C assimilates available for grain production is determined by the C assimilated during the grain-filling period plus the assimilated reserves stored in the stem and leaves. The effects of conservation tillage and straw retention

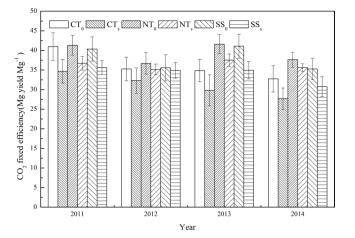


Figure 2. Effects of tillage methods and straw retention on CO_2 fixation efficiency (CFE) per grain yield during the summer maize growing seasons 2011–2014 (Mg yield Mg⁻¹ CE). CT_0 represent conventional tillage with straw removed, CT_S represent conventional tillage with straw retained, NT_0 represent no-till with straw retained, SS_0 represent subsoiling with straw removed, and SS_S represent subsoiling with straw retained. Bars are \pm standard errors of means (n = 3).

.....

on dry matter accumulation have been widely researched. For example, Huang *et al.* $(2009)^{22}$ showed that SS and straw mulching increased the total dry matter accumulation after anthesis, and enhanced the translocation of dry matter into the grains. However, it is well established that tillage methods can modify the soil environment, improve porosity, exacerbate disintegration of aggregates, mix plant materials deeper into the soil, and thereby increase crop biomass and soil contact. The data presented herein shows that the rate of contribution of vegetative organs to grain yield after the anthesis increased by 22.1% under NT with residue retention when compared with that under CT_0 . The DMR, DMRE, and CDMRG were highest under NT_S and lowest under SS_S in 2013 and 2014. However, the DM and DM* were highest under SS_S , indicating that there exists a large potential for dry matter transport efficiency under SS_S treatment.

Lal land Kimble²³ argued that conservation tillage is a recommended measure to improve SOC in agricultural ecosystems. In the surface soil layer, SOC content under NT is higher than that under CT and reduced tillage²⁴. Straw retention can also increase the rate of soil CO₂ emission, which also increases the proportion of CO₂ emission per grain yield. The data presented herein show that NT could significantly reduce the CO₂ emission per grain yield^{7,14}. Further, the analysis of Cd and Ct showed that SS₅ treatment not only absorbed a large amount of C, but also transported more C into the grain yield. Several studies have suggested that, Maize [Zea mays L.], a C_4 plant, is less sensitive to elevated CO_2 than C_3 plants^{25–27}; however, there are also some research evidenced that elevated CO_2 increases both above- and below ground biomass in maize, showing increases in yield^{19,28}, one possible result of summer maize grain yield stimulation by elevated CO₂ is maybe "air-fertilizer" effect of an enhancement of plant height, leaf area and above ground biomass^{29,30}. Under water stress, crop responses to CO₂ were not sensitive probably because high CO₂ reduced stomata conductance²⁵, which resulted in low photosynthetic rate. However, in North China, summer maize growing season is right the rainy season, water is not a limited factor for the crops growth, this maybe one reason why the absolute increase in summer maize grain yield in response to elevated CO2. However, further studies are still needed. In our study, with different tillage and straw treatments, the CO₂ concentrations were different, and hence, CO₂ fixation in the summer maize above-ground biomass was different. As a result, grain yield of summer maize was different, and among them SSs had the highest total production during the four years.

While comparing CFE values across the amount of CO_2 fixed, differences between treatments were small; the largest difference in CFE values was observed for the NT₀ which was significantly higher and the CT₅ which was significantly lower than that for other treatments. Thus, CFE is affected by various biotic and abiotic factors^{31,32}. Future studies should be conducted to simultaneously measure the effects on both C stock and the turnover rate of microbial biomass by using ¹³C labeling methods, to better understand and predict the effects of tillage methods and straw retention on CFE under a long-term soil C sequestration. Such studies will contribute to meeting the challenges of global climate change.

The net anthropogenic CO₂ emissions must be reduced to mitigate climate change. One of the solutions to mitigate climate change depends on conserving as much crop biomass as possible¹¹. The large production of agricultural above-ground biomass not only offers an opportunity to mitigate anthropogenic climate change but also improves food security while improving the environment.

Photosynthesizing atmospheric CO_2 into maize dry matter comprising of the above-ground biomass and grain yield is a viable option to address the global priorities of ensuring food security and counteracting CO_2 emission into the atmosphere.

The data presented herein indicate that SS and NT along with retaining crop residues can optimize the CO_2 fixation capacity of above-ground biomass and could be the preferred BMPs for mitigating anthropogenic climate change. Thus, with reference to food demand and climatic scenarios⁸, adopting such BMPs in agro-ecosystems

is a triple-win option. And experiments conducted in various kinds of soils and different regions are needed to confirm our findings at a larger spatial scale.

Conclusion

There is no simple solution to improve atmospheric chemistry and increase crop productivity while enhancing resource use efficiency and protecting environmental quality. The present study shows that SS_s and NT_s treatments not only absorb a large amount of C, but also transport more C into summer maize grains. The mean summer maize grain yield for SS_s and NT_s were the highest over four years. Overall, our results indicate that SS_s and NT_s optimized summer maize grain yield and Cd in the brown soil in the North China Plain.

References

- 1. Watson, R.T. et al. Land Use, Land-Use Changes, and Forestry. A Special Report of the Intergovernmental Panel on Climate Change. Cambridge University Press, Cambridge, 23–51 (2000).
- 2. Lal, R. Soil carbon sequestration impacts on global climate change and food security. Science 304, 1623-1627 (2004).
- 3. Haddaway, N. R. *et al.* What are the effects of agricultural management on soil organic carbon in boreo-temperate systems? *Environ. Evid.* **4**, 1–29 (2015).
- Paustian, K., Six, J., Elliott, E. T. & Hunt, H. W. Management options for reducing CO₂ emission from agricultural soils. Biogeochemistry 48, 147–163 (2000).
- West, T. O. & Marland, G. A synthesis of carbon sequestration, carbon emission, and net carbon flux in agriculture: comparing tillage practices in the United States. Agric. Ecosyst. Environ. 91, 217–232 (2002).
- Brenna, J. et al. The effect of tillage system and residue management on grain yield and nitrogen use efficiency in winter wheat in a cool Atlantic climate. Eur. J. Agron. 54, 61–69 (2014).
- Han, H. F., Ning, T. Y., Li, Z. J. & Cao, H. M. The ratio of CO₂-C emission to grain yield in summer maize cultivated under different soil tillage and straw application conditions. *Exp. Agr.* https://doi.org/10.1017/S0014479716000119 (2016).
- Long, S., Marshall-Colon, A. & Zhu, X. Meeting the global food demand of the future by engineering crop photosynthesis and yield potential. *Cell* 161, 56–66 (2015).
- Przulj, N. & Momčilović, V. Dry matter and nitrogen accumulation and use in spring barley. *Plant Soil Environ.* 49, 36–47 (2003).
 Liu, E. K. *et al.* Effects of water stress on photosynthetic characteristics, dry matter translocation and WUE in two winter wheat
- genotypes. Agr. Water Manage. 167, 75–85 (2016).
 Carvajal M. Investigation into CO₂ absorption of the most representative agricultural crops of the region of murcia. CSIC (Consejo Superior de Investigaciones Cientificas), Madrid, Spain http://www.lessCO2.es/pdfs/noticiST0/ponencia_cisc_ingles.pdf (Last accessed: 19.07.15).
- 12. Cox, M. C., Qualset, C. O. & Rains, D. W. Genetic variation for nitrogen assimilation and translocation in wheat: I. Dry matter and nitrogen accumulation. *Crop Sci.* 25, 430–435 (1985).
- Cuellar A.D. Plant power: The cost of using biomass for power generation and potential for decreased greenhouse gas emission, Master of Science in Technology and Policy. *Massachusetts Institute of Technology* (2012).
- 14. Douglas, B. K. Large-scale sequestration of atmospheric carbon via plant roots in natural and agricultural ecosystems: why and how, Philos. *Trans. R. SocLond B Biol. Sci.* **6**, 1589–1597 (2012).
- 15. Liu, Q. R. *et al.* Response of soil CO₂ emission and summer maize yield to plant density and straw mulching in the North China Plain. *Sci. world J.*, 1–8 (2014).
- 16. Parihar, C. M., Jat, S. L., Singh, A. K. & Jat, M. L. Energy scenario and water and productivity of maize based cropping system under conservation agriculture practices in South Asia. In: *Proceeding of 5th World Congress on Conservation Agriculture*, Incorporating the 3rd Farming systems Design Conference held at Brisbane, Australia from 26th to 29th September, 144–145 (2011).
- Henry, M. et al. Biodiversity, carbon stocks and sequestration potential in aboveground biomass in smallholder farming systems of western Kenya. Agric. Ecosyst. Environ. 129, 1–3 (2009).
- Doetterl, S. et al. Correction: above ground vs. belowground carbon stocks in African tropical lowland rainforest: drivers and implications. Plos one 11(2), e0150681 (2016).
- Kukal, M. A. et al. Conservation tillage impacts on soil, crop and the environment Busaria. Int. Soil Water Conserv. Res. 3, 119–129 (2015).
- 20. Soil Survey Staff. Keys to Soil Taxonomy. 8th ed. USDA/NRCS, Washington, DC (1998).
- Li K.R. Land use change and net emission of greenhouse gases and the terrestrial ecosystem carbon cycle, Beijing, Beijing meteorological press, 260-261 (2000).
- 22. Huang, M. et al. Effects of different tillage management on production and yield of winter wheat in dry land. Trans. CSAE 25, 50–54 (2009).
- 23. Lal, R. & Kimble, J. M. Conservation tillage for carbon sequestration. Nutr. Cycl. Agroeco. 49, 243-253 (1997).
- 24. Cure, J. D. & Aycock, B. Crop responses to carbon dioxide doubling: a literature survey. Agr. Forest Meteorol. 38, 127–145 (1986).
- Lawlor, D. W. & Mitchell, R. A. C. The effects of increasing CO₂ on crop photosynthesis and productivity, a review of field studies. *Plant, Cell Environ.* 14, 807–818 (1991).
- Barbehenn, R. V., Chen, Z., Karowe, D. N. & Spickard, A. C₃ grasses have higher nutritional quality than C₄ grasses under ambient and elevated atmospheric CO₂. Global Change Biol. 10, 1565–1575 (2004).
- Xie, H. *et al.* A field experiment with elevated atmospheric CO₂- mediated changes to C₄ crop-herbivore interactions. *Sci. Rep.* 5, 13923 (2015).
- Abebe, A. et al. Growth, yield and quality of maize with elevated atmospheric carbon dioxide and temperature in north-west India. Agr., Ecosyst. & Environ. 218, 66–72 (2016).
- Zavalloni, C. et al. Exposure to warming and CO₂ enrichment promotes greater above-ground biomass, nitrogen, phosphorus and arbuscular mycorrhizal colonization in newly established grasslands. *Plant Soil* 359, 121–136 (2012).
- Meng, F., Zhang, J., Yao, F. & Hao, C. Interactive effects of elevated CO₂ concentration and irrigation on photosynthetic parameters and yield of maize in northeast China. *Plos One*, 9(5), https://doi.org/10.1371/journal.pone.0098318 (2014).
- Frey, S. D., Gupta, V. V. S. R., Elliott, E. T. & Paustian, K. Protozoan grazing affects estimates of carbon utilization efficiency of the soil microbial community. Soil Bio. and Biochem. 33, 1759–1768 (2001).
- 32. Manzoni, S. *et al.* Environmental and stoichiometric controls on microbial carbon-use efficiency in soils. *New Phytol.* **196**, 79–91 (2012).

Acknowledgements

This work was financially supported in part by the Special Fund for Agro-scientific Research in the Public Interest of China (No. 201503117), by the National Nature Science Foundation of China (No. 31471453, 31771737), by the Science and Technology Development Plan of Shandong (No. 2014GNC111007), and by funds of Shandong "Double Tops" Program (No. SYL2017XTTD10).

Author Contributions

Conceived and designed the experiments: Huifang Han, Tangyuan Ning and Zengjia Li. Performed the experiments: Xiaosha Li, Qianqian Feng, Jing Xu, Jiaojiao Xu and Yayun Zhang. Analyzed the data: Qianqian Feng, Xiaosha Li, Yayun Zhang and Jiaojiao Xu. Contributed reagents/materials/analysis tools: Qianqian Feng, Xiaosha Li and Tangyuan Ning. Wrote the paper: Qianqian Feng, Huifang Han and Rattal Lal. All authors discussed the results and commented on the contents of the manuscript.

Additional Information

Competing Interests: The authors declare that they have no competing interests.

Publisher's note: Springer Nature remains neutral with regard to jurisdictional claims in published maps and institutional affiliations.

Open Access This article is licensed under a Creative Commons Attribution 4.0 International License, which permits use, sharing, adaptation, distribution and reproduction in any medium or format, as long as you give appropriate credit to the original author(s) and the source, provide a link to the Creative Commons license, and indicate if changes were made. The images or other third party material in this article are included in the article's Creative Commons license, unless indicated otherwise in a credit line to the material. If material is not included in the article's Creative Commons license and your intended use is not permitted by statutory regulation or exceeds the permitted use, you will need to obtain permission directly from the copyright holder. To view a copy of this license, visit http://creativecommons.org/licenses/by/4.0/.

© The Author(s) 2017