www.bjcancer.com



Cost-effectiveness of oxaliplatin and capecitabine in the adjuvant treatment of stage III colon cancer

S Eggington¹, P Tappenden¹, A Pandor^{*,1}, S Paisley¹, M Saunders², M Seymour³, P Sutcliffe¹ and J Chilcott¹

¹School of Health and Related Research, University of Sheffield, Regent Court, 30 Regent Street, Sheffield, S1 4DA, UK; ²Department of Clinical Oncology, Christie Hospital, Wilmslow Road, Manchester, M20 4BX, UK; ³Cancer Research UK Clinical Centre, Cookridge Hospital, Leeds, LS16 6QB, UK

For many years, the standard treatment for stage III colon cancer has been surgical resection followed by 5-fluorouracil in combination with folinic acid (5-FU/LV). Ongoing clinical trial evidence suggests that capecitabine and oxaliplatin (in combination with 5-FU/LV) may improve disease-free survival and overall survival when compared against 5-FU/LV alone in the adjuvant setting. This study evaluates the cost-effectiveness profiles of these two regimens in comparison to standard chemotherapy, using evidence from two international randomised controlled trials. Survival modelling techniques were employed to extrapolate survival curves from the two trials in order to estimate the long-term benefits of alternative treatment options over the remaining lifetime of patients. The health economic analysis suggests that capecitabine is expected to produce greater health gains at a lower cost than 5-FU/LV. Oxaliplatin in combination with 5-FU/LV is estimated to cost £2970 per additional QALY gained when compared to 5-FU/LV alone. Future research should attempt to elucidate uncertainties concerning the optimal roles of capecitabine and/or oxaliplatin in the adjuvant setting in order to achieve the maximum level of clinical benefit.

British Journal of Cancer (2006) **95,** 1195–1201. doi:10.1038/sj.bjc.6603348 www.bjcancer.com Published online 10 October 2006

© 2006 Cancer Research UK

Keywords: oxaliplatin; capecitabine; adjuvant chemotherapy; colonic neoplasms; economic evaluation

Cancer of the large bowel is the third most common cancer in the UK, after breast and lung cancer. In 2002, there were 29 547 new cases registered in England and Wales, which represents over 12% of all new cancers in the UK (Cooper *et al*, 2005; Welsh Cancer Intelligence and Surveillance Unit, 2005). Approximately two thirds of all newly diagnosed cases of colorectal cancer (CRC) occur within the colon, and around 26% of these are classified as stage III (Dukes' C), in which the cancer has spread to at least one lymph node (South West Cancer Intelligence Service, 1995). Approximately 50–60% of patients will suffer a recurrence of their disease (Benson *et al*, 2004).

Evidence suggests that patients with stage III colon cancer have a 5-year survival rate of between 25 and 60% (van Cutsem and Kataja, 2005). Until recently, the current standard treatment for patients with stage III colon cancer was surgical resection (with curative intent) followed by a 6-month course of adjuvant intravenous 5-fluorouracil in combination with folinic acid (5-FU/LV) for those patients deemed sufficiently fit to tolerate the adverse effects of chemotherapy (National Institute for Clinical Excellence, 2004a). Several 5-FU/LV regimens exist, each of which may vary in terms of efficacy and adverse event profiles. The onceweekly bolus QUASAR regimen is most commonly used in England and Wales, although there is variation between cancer centres.

More recently, treatment using oxaliplatin (in combination with 5-FU/LV) and capecitabine has been trialled in the adjuvant treatment of patients with stage III colon cancer. Oxaliplatin is

*Correspondence: A Pandor, E-mail: a.pandor@sheffield.ac.uk Received I June 2006; revised 7 August 2006; accepted 7 August 2006; published online 10 October 2006 an intravenously administered, water soluble, platinum-based cytotoxic compound that forms intra- and inter-strand adducts with deoxyribose nucleic acid (DNA) leading to cell damage. Oxaliplatin, in combination with 5-FU/LV, is licensed in the EU for the adjuvant treatment of stage III colon cancer after complete resection of the primary tumour, and for the treatment of metastatic CRC. Capecitabine is an orally administered, noncytotoxic fluoropyrimidine carbamate, and is a precursor of 5-FU. Capecitabine is currently licensed in the EU for the adjuvant treatment of patients with stage III colon cancer following surgery and for first-line monotherapy in patients with metastatic CRC.

Within this study, we developed a health economic model to estimate the marginal cost-effectiveness of oxaliplatin plus 5-FU/LV and capecitabine in comparison to standard chemotherapy (5-FU/LV alone) in the treatment of patients with completely resected stage III colon cancer in England and Wales. The model synthesises the best available evidence on the costs and consequences resulting from the use of oxaliplatin and capecitabine to inform whether these therapies represent value for money for the NHS in England and Wales. This study was undertaken to inform the National Institute for Health and Clinical Excellence's (NICE) technology appraisal of oxaliplatin and capecitabine for the adjuvant treatment of stage III colon cancer (National Institute for Health and Clinical Excellence, 2006).

METHODS

Model structure and scope

We undertook a systematic review of evidence relating to the clinical effectiveness of capecitabine and oxaliplatin plus 5-FU/LV

The time-dependent probability of relapse was modelled by fitting parametric Weibull survivor functions to empirical DFS curves observed within the MOSAIC (André et al, 2004; de Gramont et al, 2005) and X-ACT (Cassidy et al, 2004; Twelves et al, 2005) studies using regression analysis. This form of extrapolative modelling was used to predict time-to-event outcomes where empirical trial data were censored. The model assumes that all relapses occur within five years following complete resection of the primary tumour, based upon evidence on the long-term follow-up of patients with stage III colon cancer undergoing adjuvant chemotherapy (Moertel et al, 1995). The expected survival of patients following relapse was modelled using a parametric Weibull survival model based on the experience of patients enrolled in the FOCUS trial (Maughan et al, 2005). The long-term survival of patients who do not relapse was modelled using a UK life table model (Government Actuary's Department, 2005); the model thus assumes that these patients have the same life expectancy as an age-matched population of individuals with no history of colon cancer.

in comparison to 5-FU/LV in the adjuvant treatment of stage III colon cancer (Pandor et al, 2005). Three relevant trials were identified: (1) the Multi-Centre International Study of Oxaliplatin/ 5-FU and leucovorin in the Adjuvant Treatment of Colon Cancer (MOSAIC) (André et al, 2004), (2) The Xeloda[™] Adjuvant Chemotherapy Trial (X-ACT) (Scheithauer et al, 2003; Twelves et al, 2005) and (3) the National Surgical Adjuvant Breast and Bowel Project (NSABP C-07) (Wolmark et al, 2005). Efficacy data from the NSABP C-07 trial were not mature at the time of writing and were presented only in abstract form, hence only clinical and resource use evidence from the MOSAIC and X-ACT studies were included in the health economic analysis. Both studies were multicentre, international randomised controlled trials (RCTs). The MOSAIC study was designed to evaluate the adjuvant use of oxaliplatin in combination with infusional 5-FU/LV (FOLFOX4), compared with infusional 5-FU/LV alone (the LV5FU2 or de Gramont regimen) in patients with both stage II and stage III colon cancer. The primary efficacy end point within the MOSAIC trial was disease-free survival (DFS), whilst secondary end points included overall survival (OS), safety and long term adverse effects (André et al, 2004). The X-ACT study was designed to demonstrate that capecitabine monotherapy was at least equivalent to 5-FU/LV (Mayo Clinic regimen) in terms of DFS when administered as adjuvant treatment following surgery for stage III colon cancer. Secondary end points included relapse-free survival, OS, safety (including treatment toxicity), and quality of life (Scheithauer et al, 2003; Twelves et al, 2005). Table 1 details the four treatment regimens included in the health economic analysis.

A state transition model was developed using empirical DFS and OS curves reported within the MOSAIC trial (André et al, 2004; de Gramont et al, 2005) and the X-ACT trial (Cassidy et al, 2004; Twelves et al, 2005) to estimate the clinical and cost consequences of FOLFOX4 and capecitabine over the remaining lifetime of patients. State transition models are particularly useful for diseases or conditions whereby risk is ongoing over time, where events may occur more than once, and where the timing of events is important (Sonnenberg and Beck, 1993; Briggs and Sculpher, 1998). Clinically important events such as disease progression and death are modelled as transitions between health states. The primary health economic outcomes are the marginal cost per life-year gained (LYG) and the marginal cost per quality-adjusted life-year (QALY) gained for FOLFOX4 versus 5-FU/LV (de Gramont regimen), and for capecitabine vs 5-FU/LV (Mayo Clinic regimen). A simple schematic of the health economic model is presented in Figure 1.

The model is centred around three health states: alive without relapse, alive following relapse, and dead. Transitions between health states were derived from published survival curves using a 4-weekly cycle length. Costs and health outcomes were modelled according to the number of patients residing within each health state and the number of patients transiting between health states. The assumptions which underpin the health economic analysis are presented in Box 1.

Valuation of health outcomes

Health utility scores were not collected within either the X-ACT or MOSAIC trials. Modelled survival estimates were adjusted to account for the patient's level of health-related quality of life using published colorectal cancer utility estimates. A utility score of 0.7 was assigned to patients receiving adjuvant treatment who experienced no significant serious adverse effects (Ness *et al*, 1999), while patients who suffered significant adverse events were assigned a utility score of 0.63 for the duration of the treatment course (Ness *et al*, 1999). Patients who remained disease-free following adjuvant treatment were assigned a utility score of 0.92 (Ramsey *et al*, 2000), while patients who relapsed were assigned a utility score of 0.24 (Ness *et al*, 1999). In line with recommendations from NICE at the time of the analysis, health outcomes were discounted at a rate of 1.5%.

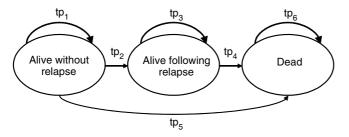
Resource use and costs

The health economic analysis was undertaken from the perspective of the UK National Health Service (NHS) and Personal Social Services (PSS). The model includes costs associated with drug acquisition and administration, pharmacy handling and dispensing, infusor pumps, examinations and tests, as well as hospitalisation resource use for the management of treatment-related toxicities. Data concerning chemotherapy usage, dose intensity and the costs of managing chemotherapy-related toxicities within the MOSAIC and X-ACT trials were made available by Sanofi-Synthelabo and Roche Pharmaceuticals. Drug acquisition costs were obtained from the British National Formulary (Joint Formulary Committee, 2005). The costs of hospital attendances and follow-up tests were derived from the NHS Reference Costs

Table I Chemotherapy regimens included in the health economic model

Trial	Regimen	Cycle length (weeks)	Cycles per treatment course	Total protocol dose per cycle
MOSAIC	Oxaliplatin+5-FU/LV	2	12	$800 \mathrm{mg}\mathrm{m}^{-2}$ bolus 5-FU 1200 $\mathrm{mg}\mathrm{m}^{-2}$ infusional 5-FU 400 $\mathrm{mg}\mathrm{m}^{-2}$ leucovorin $85 \mathrm{mg/m}^2$ oxaliplatin
	5-FU/LV (de Gramont regimen)	2	12	800 mg m ⁻² bolus 5-FU 1200 mg m ⁻² infusional 5-FU 400 mg m ⁻² leucovorin
X-ACT	Capecitabine	3	8	35 000 mg m ⁻² capecitabine
	5-FU/LV (Mayo Clinic regimen)	4	6	$2125 \mathrm{mgm}^{-2}$ bolus 5-FU $100 \mathrm{mgm}^{-2}$ leucovorin

FU, fluorouracil; LV, leucovorin.



tp=transition probability of progression.

tp, and tp₂ were estimated using fitted DFS curves from the MOSAIC (de Gramont et al, 2005; André et al, 2004) and X-ACT (Twelves et al, 2005; Cassidy et al, 2004) trials.

tp3 and tp4 were estimated from fitted Weibull functions based on OS data from the FOCUS trial (Medical Research Council, 2003) within the base-case analysis. The impact of using OS and cost estimates based on a trial of FOLFOX/FOLFIRI and FOLFIRI/FOLFOX (Tournigand et al, 2004) was assessed within the sensitivity analysis.

tps was estimated from a Gompertz regression model of OS in the general UK population (Government Actuary's Department, 2005).

 $tp_6 = 1.$

Figure I Schematic of health economic model.

Box I Key assumptions of the health economic model

- Survival following relapse is assumed to be independent of time of relapse and adjuvant treatment received (e.g. patients relapsing after FOLFOX4 are assumed to still have the same treatment options and expected survival as those relapsing after 5-FU/LV). While earlier relapse may indicate more aggressive disease and a poorer prognosis, without patient-level data this assumption is inevitable
- The survival of patients following relapse is assumed to be equivalent to survival of patients enrolled within the FOCUS trial
- All relapses are assumed to occur within five years following resection of the primary tumour. Clinical evidence from long-term follow-up of patients undergoing adjuvant chemotherapy supports this assumption (Moertel et al. 1995). The impact of this assumption on the central estimates of cost-effectiveness was tested within the sensitivity analysis
- Patients with subsequent metastatic disease are assumed to receive first-line 5-FU/LV followed upon progression by single-agent irinotecan
- In line with the administration schedule used in the MOSAIC trial (André et al, 2004), patients receiving 5-FU/LV via the de Gramont regimen are assumed to receive their treatment on an outpatient basis

(Department of Health, 2005). Pharmacy costs were obtained through personal communication (Michelle Rowe, The Christie Hospital NHS Trust, 2005). The costs of diagnostic tests and imaging were obtained from the literature (Mant and Primrose, 2004; Renehan et al, 2004).

The costs associated with relapse were taken from a recent health economic evaluation of irinotecan and oxaliplatin for the treatment of metastatic CRC undertaken on behalf of NICE (Hind et al, 2005). In line with NICE guidance at the time of the analysis, the model assumes that patients who relapse would be offered first-line 5-FU/LV, followed upon progression by second-line single-agent irinotecan (National Institute for Clinical Excellence, 2002). The impact of the expected costs and health outcomes resulting from the use of more recently recommended regimens of irinotecan, oxaliplatin and 5-FU/LV (based on our analysis of data from the GERCOR trial by Tournigand et al, 2004) for the treatment of metastatic CRC were explored within the sensitivity analysis. Further details of all cost parameters are available within the full study report (Pandor et al, 2005). All costs were valued at 2004 prices and discounted at a rate of 6%.

Sensitivity analysis

A number of one-way sensitivity analyses were undertaken to explore the impact of alternative parametric assumptions on the central estimates of cost-effectiveness. These included alternative assumptions concerning discount rates for costs and health outcomes, alternative utility scores for patients who suffer a relapse and for those who remain disease-free, and assumptions concerning the impact of recent changes to guidance on the use of cytotoxic regimens for metastatic disease. Structural sensitivity analyses were also undertaken to explore the impact of alternative durations over which patients may relapse on cost-effectiveness estimates, as well as the impact of assuming a 5-year time horizon for the evaluation of costs and health outcomes.

Probabilistic sensitivity analysis was undertaken to generate information on the probability that each intervention produces the greatest level of net benefit (Claxton et al, 2005). Each model parameter was assigned a unique probability distribution based upon published estimates of uncertainty. This joint uncertainty was then propagated through the model using Monte Carlo sampling techniques to generate distributions of lifetime costs and health outcomes for patients receiving each treatment regimen. The results of the probabilistic sensitivity analysis are presented as marginal cost-effectiveness planes. Further details of the modelling methods and data sources used within this study are available from the full study report (Pandor et al, 2005).

RESULTS

Central estimates of cost-effectiveness

Table 2 presents the expected costs and health outcomes for each of the four interventions. Estimates of discounted LYGs are shown in parentheses.

Table 2 suggests that capecitabine is expected to result in costsavings of approximately £3320 per patient in comparison with the Mayo Clinic 5-FU/LV regimen, while also providing an additional 0.98 QALYs over the 50-year model time horizon; in other words, capecitabine is expected to dominate 5-FU/LV. FOLFOX4 is



1198

estimated to produce an additional 1.32 QALYs at an additional cost of £3941 in comparison with the de Gramont 5-FU/LV regimen; the marginal cost-effectiveness of FOLFOX4 versus the de Gramont 5-FU/LV regimen is estimated to be £2970 per additional QALY gained.

Importantly, the MOSAIC trial used the de Gramont 5-FU/LV regimen as the control arm. While this regimen is not commonly used in the adjuvant treatment of colon cancer in the UK, direct evidence suggests that bolus and infusional 5-FU/LV are similar in terms of overall survival, albeit with fewer adverse events associated with the infusional regimens. If the Mayo Clinic regimen is assumed to have the same efficacy as the De Gramont regimen, the mean incremental cost-effectiveness of FOLFOX4 compared with the Mayo Clinic regimen would be around £10 000 per QALY gained. Similarly, such indirect comparisons suggest that FOLFOX4 vs capecitabine is expected to cost approximately £12 874 per additional QALY gained. However, as there are no RCTs, which have included either of these comparisons in the adjuvant treatment of stage III colon cancer, conclusions based upon such indirect comparisons should be approached tentatively.

Table 2 Summary of cost-effectiveness results

Adjuvant treatment option	Mean discounted QALYs (LYGs)	Mean discounted costs
5-FU/LV (Mayo Clinic) Capecitabine Difference Marginal cost per QALY gained (capecitabine versus Mayo Clinic regimen)	8.47 (9.87) 9.45 (10.88) 0.98 (1.02) Dominatin	£13239 £9919 -£3320
5-FU/LV (de Gramont) FOLFOX4 Difference Marginal cost per QALY gained (FOLFOX4 versus de Gramont regimen)	9.39 (10.80) 10.71 (12.15) 1.33 (1.36) £2970	£22 261 £26 202 £3940

FU = fluorouracil; LV = leucovorin; QALY = quality adjusted life year; LYG = life year gained.

Uncertainty analysis

One-way and structural sensitivity analysis Table 3 presents the results of the one-way and structural sensitivity analysis.

The sensitivity analysis suggests that the central estimates of cost-effectiveness are robust to changes in individual parameter values. The model suggests that capecitabine is consistently expected to dominate 5-FU/LV (Mayo Clinic regimen), and that the marginal cost-effectiveness of FOLFOX4 versus 5-FU/LV (de Gramont regimen) is no higher than approximately £17 000 per QALY gained, even when no further benefits are assumed to accrue beyond the duration of the MOSAIC trial.

Probabilistic sensitivity analysis Figure 2 presents a cost-effectiveness plane showing the marginal costs and QALYs associated with capecitabine in comparison to the Mayo Clinic 5-FU/LV regimen.

Figure 2 suggests that capecitabine is consistently expected to result in cost-savings and provide additional health gains when compared to bolus 5-FU/LV. The uncertainty analysis suggests that the probability that capecitabine has a marginal cost-effectiveness that is better than £20 000 per QALY gained is estimated to be approximately 0.998 when compared to 5-FU/LV.

Figure 3 presents a marginal cost-effectiveness plane describing the marginal costs and QALYs gained for FOLFOX4 vs the de Gramont 5-FU/LV regimen.

Figure 3 suggests that FOLFOX is expected to produce greater health gains than 5-FU/LV albeit at a greater cost. The probability that FOLFOX has a marginal cost-effectiveness that is better than £20 000 per QALY gained is estimated to be approximately 0.997 when compared to 5-FU/LV.

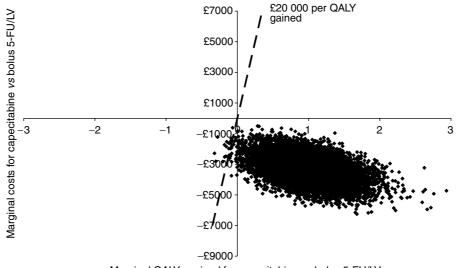
DISCUSSION

The health economic analysis presented within this study suggests that both capecitabine and FOLFOX4 are expected produce health gains at a cost which is currently considered acceptable to the NHS in England and Wales (NICE, 2004b; NICE, 2006). The health economic model suggests that capecitabine is expected to be more effective and less expensive than 5-FU/LV, while the marginal cost-effectiveness of FOLFOX4 versus 5-FU/LV is estimated to be below £3000 per QALY gained. As with any health economic model,

Table 3 Sensitivity analysis results

Parameter	Value in base-case analysis	Value in sensitivity analysis	Cost per QALY gained (capecitabine versus bolus 5-FU/LV)	Cost per QALY gained (FOLFOX4 versus infusional 5-FU/LV)
Base case	_	_	Dominating	£2970
Discount rates for costs and health outcomes	6% for costs, 1.5% for health outcomes	3.5% for costs and health outcomes (NICE, 2004b)	Dominating	£3723
Discount rates for costs and health outcomes	6% for costs, 1.5% for health outcomes	Undiscounted	Dominating	£2364
Utility for patients with relapse	0.24 (Ness et al, 1999)	0.575 (Petrou and Campbell, 1997)	Dominating	£3069
Utility for patients with relapse	0.24 (Ness et al, 1999)	0.1 (Petrou and Campbell, 1997)	Dominating	£2930
Utility for patients without relapse	0.92 (Ramsey et al, 2000)	0.5 (assumption)	Dominating	£5584
Costs and outcomes for relapsers based on FOLFOX/FOLFIRI sequence	,	Cost = £21 742 (Hind et al, 2005) QALYs = 2.28 (Hind et al, 2005)	Dominating	£1679
Costs and outcomes for relapsers based on FOLFIRI/FOLFOX sequence	,	Cost = £22 746 (Hind et al, 2005) QALYs = 2.14 (Hind et al, 2005)	Dominating	£1565
Assumed duration over which relapses may occur ^a	5-years	10-years	Dominating	£1963
Time horizon ^a	50-years	Within-trial analysis (5-year horizon)	Dominating	£17115

 $FU = fluorouracil; \ LV = leucovorin; \ QALY = quality \ adjusted \ life \ year. \ ^aStructural \ sensitivity \ analysis.$



Marginal QALYs gained for capecitabine vs bolus 5-FU/LV

Figure 2 Cost-effectiveness plane for capecitabine vs 5-FU/LV (Mayo clinic regimen).

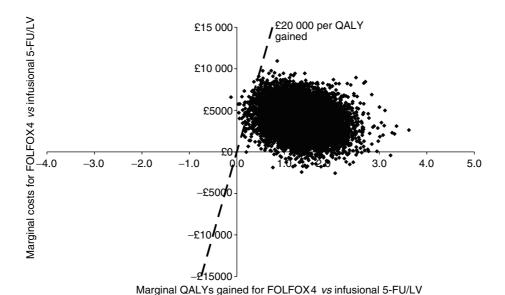


Figure 3 Cost-effectiveness plane for FOLFOX4 vs 5-FU/LV (de Gramont regimen).

the data used to inform the analysis is subject to uncertainty and assumptions are required in the absence of empirical clinical evidence. However, the sensitivity analyses demonstrate that capecitabine is consistently expected to dominate the Mayo 5-FU/LV regimen, irrespective of assumptions concerning discount rates, utility scores as well as structural assumptions concerning the natural history of the disease (see Table 3). The marginal cost-effectiveness of FOLFOX4 *vs* 5-FU/LV also remains favourable when conservative parameter values are assumed.

Very few previous studies have attempted to estimate the cost-effectiveness of capecitabine and oxaliplatin plus 5-FU/LV in the adjuvant setting. Douillard *et al* (2004) conducted an economic analysis of capecitabine using data from the X-ACT study, and concluded that capecitabine would save an average of £1864 per patient compared with 5-FU/LV, and would offer a survival benefit of 8.7 additional quality-adjusted life-months (approximately 0.73 additional QALYs). This study used different assumptions concerning relapse-free and OS benefits beyond the duration of the trial. Koperna and Semmler (2003) reported a cost per LYG of $\ensuremath{\epsilon}$ 12 (approximately £8500) per LYG for oxaliplatin in

combination with 5-FU/LV vs 5-FU/LV. However, this study used data from trials of oxaliplatin in patients with metastatic colorectal cancer as the basis for estimating survival outcomes for patients with stage III disease in the adjuvant setting. Aballea et al (2005) conducted an economic analysis of FOLFOX4 and 5-FU/LV using data from the MOSAIC trial, and reported a cost per LYG of US \$27 300 (approximately £14 560). As this study has been published only in abstract form, it is difficult to pinpoint the key differences between our model and the economic analysis reported by Aballea et al. It is reasonable to suggest that these differences are a result of the omission of health-related quality of life information, the use of equivalent discount rates for both costs and health outcomes, and the adoption of a US Medicare perspective.

Importantly, there are limitations surrounding the use of evidence from the MOSAIC and X-ACT studies to inform policy decisions concerning clinically effective and cost-effective treatment options for patients with colon cancer in England and Wales. Notably, patients enrolled within these trials were comparatively younger than the typical CRC population treated on the NHS; patients in both studies had a mean age of around 60 years, while



1200

the median age of diagnosis of colon cancer is over 70 years (Cooper et al, 2005; Rowan et al, 2005; Welsh Cancer Intelligence and Surveillance Unit, 2005), hence the long-term survival benefits associated with each intervention may have been overestimated within the model. This bias may potentially result in optimistic marginal cost-effectiveness estimates for both FOLFOX4 and capecitabine. Evidence from a meta-analysis of trials in the adjuvant setting (Matasar et al, 2004), which conducted separate analyses for patients aged 70 years or under and those aged above 70 years, suggests that there is no significant difference in either OS or DFS at 8 years post-randomisation. However, the distribution of patient ages within each group was not reported, and it is unclear whether the survival curves presented in the Matasar et al (2004) study included all-cause mortality within the DFS curves. It is also noteworthy that the long term impact of oxaliplatin plus 5-FU/LV on neuropathy and its associated relationship with healthrelated quality of life is not currently known; given the absence of evidence, this economic analysis dues not explicitly address this issue.

The key assumption employed within the health economic model is that the short-term survival benefits of capecitabine and FOLFOX4 translate into long-term health gains; in other words, benefits accrued in the short-term are assumed to be sustained in the long-term. The absence of empirical long-term evidence makes this assumption difficult to validate, hence survival modelling methods were required to estimate long-term disease outcomes. The accuracy of these methods will only become clear once long-term survival data from the X-ACT and MOSAIC studies becomes available. A recent analysis of data from over 20 000 patients in 18 randomised trials of FU-based adjuvant therapy concluded that a difference in 3-year DFS is a strong predictor of 5-year OS benefit,

which would broadly support the assumptions made in our model (Sargent *et al*, 2005). However, it is possible that the incremental benefit of oxaliplatin could be lessened if oxaliplatin pretreatment affects subsequent treatment choices and/or efficacy in relapsed patients. Similarly, long-term neurotoxicity following oxaliplatin therapy could impact upon a patient's health-related quality of life and profoundly affect QALY gains, but this can only be assessed using long-term follow-up data.

The implications of the X-ACT and MOSAIC data for clinical decision-making are complex. In particular, while each trial has demonstrated clinical and cost benefit for the intervention under assessment (the substitution of capecitabine in place of 5-FU/LV; addition of oxaliplatin) the trials do not clarify whether one or other of the two, or both, interventions should be adopted for maximum benefit. Evidence from further trials, including trials using oxaliplatin/capecitabine combinations may help to clarify these issues. Meanwhile, since oxaliplatin plus capecitabine is not currently licensed in the adjuvant setting, oncologists will need to evaluate the costs and benefits of the available treatment options for individual patients.

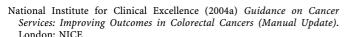
ACKNOWLEDGEMENTS

The UK National Coordinating Centre for Health Technology Assessment (NCCHTA) funded this study on behalf of the National Institute for Health and Clinical Excellence (NICE). The opinions and views expressed are of the authors and are not necessarily those of NICE or the NCCHTA.

REFERENCES

- Aballea S, Chancellor J, Raikou M, Drummond M, Weinstein M, Brouard R, Jourdan S, Bridgewater JA (2005) Cost-effectiveness analysis of oxaliplatin/5-FU/LV in adjuvant treatment of colon cancer in the US. ASCO Annual Meeting, Abstract No: 194
- André T, Boni C, Mounedji-Boudiaf L, Navarro M, Tabernero J, Hickish T, Topham C, Zaninelli M, Clingan P, Bridgewater J, Tabah-Fisch I, de Gramont A (2004) Oxaliplatin, fluorouracil, and leucovorin as adjuvant treatment for colon cancer. N Engl J Med 350: 2343 2351
- Benson 3rd AB, Schrag D, Somerfield MR, Cohen AM, Figueredo AT, Flynn PJ, Krzyzanowska MK, Maroun J, McAllister P, Van Cutsem E, Brouwers M, Charette M, Haller DG (2004) American Society of Clinical Oncology recommendations on adjuvant chemotherapy for stage II cancer. J Clin Oncol 22: 3408 3419
- Briggs A, Sculpher M (1998) Introducing Markov models for economic evaluation. *PharmacoEconomics* 13: 397 409
- Cassidy J, Scheithauer W, McKendrick J, Kröning H, Nowacki MP, Seitz JF, Twelves C, Van Hazel G, Wong A, Diaz-Rubio E (2004) Capecitabine versus bolus 5-FU/leucovorin as adjuvant therapy for colon cancer (the X-ACT study): positive efficacy results of a phase III trial. ASCO Annual Meeting, Abstract No: 3509
- Claxton K, Sculpher M, McCabe C, Briggs A, Akehurst R, Buxton M, Brazier J, O'Hagan A (2005) Probabilistic sensitivity analysis for NICE technology assessment: not an optional extra. *Health Econom* 14: 339-347
- Cooper N, Gautrey M, Quinn M (2005) Cancer registrations in England, 2002. London: Office for National Statistics
- de Gramont A, Boni C, Navarro M, Tabernero J, Hickish T, Topham C, Bonetti A, Clingan P, Marceau-Suissa J, Lorenzato C, André T (2005) Oxaliplatin/5-FU/LV in the adjuvant treatment of stage II and stage III colon cancer: efficacy results with a median follow-up of 4 years. ASCO Annual Meeting, Abstract No: 3501
- Department of Health (2005) NHS Reference Costs 2004. http://www.dh.gov.uk/Home/fs/en
- Douillard JY, Twelves C, McKendrick J, Bertetto O, Coxon F, Diaz-Rubio E, Dufour P, Maughan T, Scheithauer W, Burris H (2004) Pharmacoeconomic analysis of capecitabine in the adjuvant setting. Results from the

- X-ACT trial comparing capecitabine with 5-FU/LV in patients with Dukes' C colon cancer. Ann Oncol 15: 274PD
- Government Actuary's Department (2005) Interim Life Tables for England and Wales (2001–2003). http://www.gad.gov.uk
- Hind D, Tappenden P, Tumur I, Eggington S, Sutcliffe P, Ryan A (2005) The use of irinotecan, oxaliplatin and raltitrexed for the treatment of advanced colorectal cancer: Systematic review and economic evaluation (addendum). Technology Assessment Report submitted to the NICE. http://www.nice.nhs.uk/page.aspx?o = 250581
- Joint Formulary Committee (2005) British National Formulary [49] ed. London: British Medical Association and Royal Pharmaceutical Society of Great Britain
- Koperna T, Semmler D (2003) Innovative chemotherapies for stage III colon cancer: A cost- effectiveness study. Hepatogastroenterology 50: 1903 1909
- Mant D, Primrose J (2004) FACS Trial Protocol: A randomised controlled trial to assess the cost-effectiveness of intensive versus no scheduled follow-up in patients who have undergone resection for colorectal cancer with curative intent. Southampton: National Cancer Research Network Trials Portfolio
- Matasar MJ, Sundararajan V, Grann VR, Neugut AI (2004) Management of colorectal cancer in elderly patients: focus on the cost of chemotherapy. Drugs Aging 21: 113-133
- Maughan T, on behalf of the NCRI colorectal group (2005) Fluorouracil (FU), Oxaliplatin (Ox), CPT-11 (irinotecan, Ir), Use and Sequencing, in advanced colorectal cancer (ACRC): the UK MRC FOCUS (CR08) Trial. ASCO Gastrointestinal Cancers Symposium, Abstract No: 165
- Medical Research Council (2003) Fluorouracil, oxaliplatin and irinotecan: use and sequencing (FOCUS): Clinical Protocol CR08. Unpublished data submitted as academic in confidence
- Moertel CG, Fleming TR, Macdonald JS, Haller DG, Laurie JA, Tangen CM, Ungerleider JS, Emerson WA, Tormey DC, Glick JH, Veeder MH, Mailliard JA (1995) Fluorouracil plus levimasole as effective adjuvant therapy after resection of stage III colon carcinoma. *Ann Intern Med* 122: 321 326
- National Institute for Clinical Excellence (2002) Technology Appraisal No. 33 Guidance: Irinotecan, oxaliplatin and raltitrexed for the treatment of advanced colorectal cancer. London: NICE



- National Institute for Clinical Excellence (2004b) Guide to the methods of technology appraisal. London: NICE
- National Institute for Health and Clinical Excellence (2006) Technology Appraisal No. 100 Guidance: Capecitabine and oxaliplatin in the adjuvant treatment of stage III (Dukes' C) colon cancer. London: NICE
- Ness RM, Holmes AM, Klein R, Dittus R (1999) Utility valuations for outcome states of colorectal cancer. Am J Gastroenterol 94: 1650–1657
- Pandor A, Eggington S, Paisley S, Tappenden P, Sutcliffe P (2005) The use of oxaliplatin and capecitabine for the adjuvant treatment of colon cancer. Technology Assessment Report submitted to the NICE. http://www.nice.nhs.uk/page.aspx?o = 277090
- Petrou S, Campbell N (1997) Stabilisation in colorectal cancer. *Int J of Pall Nurs* 3: 275 280
- Ramsey SD, Andresen MR, Etzioni R, Moinpour C, Peacock S, Potosky A, Urban N (2000) Quality of life in survivors of colorectal carcinoma. *Cancer* 88: 1294-1303
- Renehan AG, O'Dwyer ST, Whynes DK (2004) Cost effectiveness analysis of intensive versus conventional follow up after curative resection for colorectal cancer. *BMJ* 328: 81
- Rowan S, Wood H, Cooper N, Quinn M (2005) Update to cancer trends in England and Wales 1950-1999. London: Office for National Statistics
- Sargent DJ, Wieand HS, Haller DG, Gray R, Benedetti JK, Buyse M, Labianca R, Seitz JF, O'Callaghan CJ, Francini G, Grothey A, O'Connell M, Catalano PJ, Blanke CD, Kerr D, Green E, Wolmark N, Andre T, Goldberg RM, De Gramont A (2005) Disease-free survival versus overall survival as a primary end point for adjuvant colon cancer studies: individual patient data from 20 898 patients on 18 randomized trials. *J Clin Oncol* 23: 8664–8670

- Scheithauer W, McKendrick J, Begbie S (2003) Oral capecitabine as an alternative to i.v. 5-fluorouracil- based adjuvant therapy for colon cancer: safety results of a randomized, phase III trial. *Ann Oncol* 14: 1735-1743
- Sonnenberg FA, Beck JR (1993) Markov models in medical decision making: a practical guide. *Med Decis Making* 13: 322-338
- South West Cancer Intelligence Service (1995) Data held on file: Audit study of patients with colorectal cancer undertaken in the Wessex region 1991 1995. South West Cancer Intelligence Service, Bristol
- Tournigand C, André T, Achille E, Lledo G, Flesh M, Mery-Mignard D, Quinaux E, Couteau C, Buyse M, Ganem G, Landi B, Colin P, Louvet C, de Gramont A (2004) FOLFIRI followed by FOLFOX6 or the reverse sequence in advanced colorectal cancer: A randomized GERCOR study. *J Clin Oncol* 22: 229–237
- Twelves C, Wong A, Nowacki MP, Abt M, Burris 3rd H, Carrato A, Cassidy J, Cervantes A, Fagerberg J, Georgoulias V, Husseini F, Jodrell D, Koralewski P, Kroning H, Maroun J, Marschner N, McKendrick J, Pawlicki M, Rosso R, Schuller J, Seitz JF, Stabuc B, Tujakowski J, Van Hazel G, Zaluski J, Scheithauer W (2005) Capecitabine as adjuvant treatment for stage III colon cancer. *N Engl J Med* 352: 2696–2704
- Van Cutsem EJD, Kataja W (2005) ESMO Minimum Clinical Recommendations for diagnosis, adjuvant treatment and follow-up of colon cancer. *Ann Oncol* 16: 16–17
- Welsh Cancer Intelligence and Surveillance Unit (2005) Triennial Report: Cancer incidence, mortality and survival in Wales. http://www.wales. nhs.uk/sites3/documents/242/ACF68D.pdf
- Wolmark N, Wieand HS, Kuebler JP, Colangelo L, Smith RE (2005) A phase III trial comparing FULV to FULV + oxaliplatin in stage II or III carcinoma of the colon: Results of NSABP Protocol C-07. ASCO Annual Meeting, Abstract No: LBA3500